




MONTHLY BULLETIN OF STATISTICS




April

2015

**Government of Pakistan
Statistics Division
Pakistan Bureau of Statistics**



MONTHLY BULLETIN OF STATISTICS



April

2015

**Government of Pakistan
Statistics Division
Pakistan Bureau of Statistics**

Price Rs. 600.00

P R E F A C E

The Bulletin of Statistics, Monthly Publication of the Pakistan Bureau of Statistics provide important statistics in respect of social, economic and financial sectors of the economy at aggregate as well as sectoral levels. The Bulletin contains data relating to Population, National Accounts, Agriculture, Manufacturing, Prices, Balance of Payments, Public Finance, Education, Energy & Mining, Foreign Economic Assistance, Foreign Trade, Health, Insurance, Labour, Transport & Communication, Social & Culture ect. It also provides different types of indices on agriculture, manufacturing, prices, trade and labour productivity. Charts and graphs have also been provided to selected tables to make the data readily intelligible.

2. The Bulletin contains data on monthly and in some instances on annual basis. The annual data series are on fiscal year basis i.e. from July to June unless otherwise specified. Monthly data series of trade and industry are published with a time lag of 45 days required for data collection, compilation, cleaning, processing, tabulating and printing. Figures may not add up to the totals owing to rounding. Statistics that are compiled in the Pakistan Bureau of Statistics are presented without citation whereas those compiled by other agencies carry a source note below the tables.

3. Efforts have been made to produce this Bulletin as a comprehensive, informative and useful document for decision makers, researchers, planners, economists and other groups of beneficiaries. It is hoped that the users will find this Bulletin useful.

4. Suggestions for further improvement will be highly appreciated and welcomed.

ASIF BAJWA
Chief Statistician

Malik Asrar Hussain

Secretary

Government of Pakistan
Ministry of Finance, Economic Affairs, Revenue,
Statistics & Privatization,
Statistics Division

Statistics House
21-Mauve Area,
G-9/1, Islamabad.

Tel : 051-9106500
Fax: 051-9106502
E-mail: secretary@pbs.gov.pk

Asif Bajwa

Chief Statistician
Government of Pakistan
Pakistan Bureau of Statistics

Statistics House
21-Mauve Area,
G-9/1, Islamabad.

Tel : 051-9106514 - 051-9106515
Fax: 051-9106561
E-mail: pbs@pbs.gov.pk

**PAKISTAN BUREAU OF STATISTICS
STATISTICS HOUSE, 21-MAUVE AREA
G-9/1 - ISLAMABAD
Website: www.pbs.gov.pk**

		<u>Office</u>	<u>Residence</u>
Mr. Munir Ahmed Aslam	Deputy Director General	051-9106555 Fax:051-9106556	051-4447403 051-2275892
Dr. Bahrawar Jan	Deputy Director General	051-9106550 Fax:051-9106577	051-9101294
Mr. Ayazuddin	Deputy Director General	051-9106552	051-9242232
Mr. Ismail Khan	Deputy Director General	051-9106558 Fax:051-9106556	051-9101162
Mr. Mumtaz-ud-Din	Director	051-9106570	051-2822630
Mr. Ghulam Muhammad	Director	051-9106559	051-4448702
Mr. Muhammad Akram Assi	Director	051-9106573	051-2101198
Mr. Fazil Mehmood Baig	Director	051-9106575	0333-5159850
Mr. Shuakat Ali Khan	Director	051-9106557	--
Mr. Attiq-ur-Rehman	Director	051-9106553	0346-9579700
Mr. Munwar Ali Ghanghro	Director	051-9106554	0333-7145366
Mrs. Rabia Awan	Director	051-9106581	051-4444696

TRAINING WING

Mr. Innocent Dilbar Feroz	Director	051-9205390 Fax:051-9205390	--
---------------------------	----------	--------------------------------	----

**PAKISTAN BUREAU OF STATISTICS
1-B, SINDHI MUSLIM COOPERATIVE HOUSING SOCIETY
KARACHI – 74400
E-mail: khifbs@khi.comsats.net.pk**

Mr. Iqbal Ahmed Bablani	Provincial Census Commissioner	Ph: 021-99225201 Fax:021-99225202	021-99250900
Mr. Farooq Ahmed	Joint Census Commissioner	Ph:021-99225203	--
Mr. Muhammad Ali Shaikh	Director	021-99225205	--
Mrs. Farhat Moosa	Director	021-99225209	021-34984687

**PAKISTAN BUREAU OF STATISTICS
USAID BUILDING GURU MANGAT ROAD
GULBERG-III, LAHORE
E-mail: lhrfbs@lhr.comsats.net.pk**

Mr. Rana Iqbal	Director	042-99263267 Fax:042-99263267	--
----------------	----------	----------------------------------	----

(Regional Office) LAHORE

Mr. Muhammad Shahid	Chief Statistical Officer	042-99263266 Fax:042-99263266	0345-4169987
---------------------	---------------------------	----------------------------------	--------------

(Regional Office) KARACHI

Mr. Inayatullah Baloch	Chief Statistical Officer	021-99225214 Fax:021-99225214	--
------------------------	---------------------------	----------------------------------	----

(Regional Office) PESHAWAR

Mr. Sher Rahman	Chief Statistical Officer	091-9213097 Fax:091-9213098	0333-9365032
-----------------	---------------------------	--------------------------------	--------------

(Regional Office) QUETTA

Mr. Ghulam Rasool	Chief Statistical Officer	081-9239804 Fax:081-9239804	--
-------------------	---------------------------	--------------------------------	----

(Presentation, Reproduction & Printing) KARACHI

Mr. Shakeel Qadeer	Chief System Analyst (Printing)	021-99225220	021-35836029
Ms. Azra Khatoon	Deputy Census Commissioner (Publication)	021-99225215	--

CONTENTS

**	KEY INDICATORS	III
1.	BALANCE OF PAYMENT	
	1.1 Country wise Workers Remittances	01
	1.2 Month wise Workers Remittances	04
	1.3 Exchange Rates Pak. Rupees in Terms of one Unit of Foreign Currency	05
2.	CLIMATE	
	2.1 Temperature at Selected Stations	07
	2.2 Rainfall at Selected Stations	09
3.	ENERGY & MINING	
	3.1 Production of Crude Oil	11
	3.2 Production of Natural Gas	14
	3.3 Company Wise Production of Crude Oil and Natural Gas	18
	3.4 Province Wise Production of Crude Oil and Natural Gas	18
	3.5 Production of Crude Oil, Natural Gas and Electricity	19
	3.6 Mineral Production	20
4.	HEALTH	
	4.1(a) Monthly Immunization Coverage Number of Doses Administered (0-11 month) Children	23
	4.1(b) Monthly Immunization Coverage Number of Doses Administered (12-23 months) Children	24
	4.1(c) Monthly Immunization Coverage Number of T.T Doses Administered to Women	25
	4.2 Monthly Report of HIV Treatment Centre	26
	4.3(a) Registered Veterinary Medical Practitioner with PVMC	27
	4.3(b) Registered Animal Husbandry Graduate with PVMC	27
	4.4 Tuberculosis Report (FTI)	28
5.	MANUFACTURING	
	5.1 Quantum Index Numbers of Large-scale Manufacturing Industries	29
	5.2 Production of Manufacturing Items	31
6.	MONEY & CREDIT	
	6.1 Reserve Money	45
7.	PRICE	
	7.1 Price Indices (General) with Percentage Change	49
	7.2 Combined Sensitive Price Indicator (SPI) by Quantile	50
	7.3 Combined Consumer Price Index Numbers by Commodity Groups	51
	7.4 Consumer Price Index Numbers by Major Groups and Selected Commodities	52
	7.5 Combined Consumer Price Index Numbers by Quantile and Major Commodity Groups	54
	7.6 Combined Consumer Price Index Numbers by Quantile, Major Commodity Group for Selected Cities	55
	7.7 Combined Consumer Price Index Numbers by Income Group/City and Commodity Group for all Centres Covered in CPI	58
	7.8 Index Numbers of Wholesale Prices by Commodity Groups	59
	7.9 Index Numbers of Wholesale Prices by Commodities	60
	7.10 Intercity Wholesale Prices of Selected Commodities	70
	7.11 Intercity Consumer Prices	119

Contd.

8.	PUBLIC FINANCE	
8.1	Customs Revenue Receipts	176
9.	SOCIAL	
9.1	Data on Traffic Accidents	180
9.2	Data on Telecommunication	183
9.3	Visitors at Archaeological Museums in Pakistan	184
9.4	Visitors at Heritage Sites in Pakistan	185
10.	TRADE	
10.1	Value of Foreign Trade	186
10.2	Exports by Commodity/Group	187
10.3	Imports by Commodity/Group	189
10.4	Exports of Selected Commodities in Dollars	190
10.5	Exports of Selected Commodities in Rupees	192
10.6	Imports of Selected Commodities in Dollars	194
10.7	Imports of Selected Commodities in Rupees	196
10.8	Exports by Economic Categories (Summary)	198
10.9	Exports by Economic Categories (Details)	199
10.10	Imports by Economic Categories (Summary)	200
10.11	Imports by Economic Categories (Details)	201
10.12	Exports by Areas and Countries/Territories	288
10.13	Re-exports by Areas and Countries/Territories	292
10.14	Imports by Areas and Countries/Territories	294
10.15	Re-imports by Areas and Countries/Territories	299
10.16	Annual and Quarterly Terms of Trade and Unit Value Indices of Exports and Imports (1990-91=100)	301
10.17	Index Numbers of Unit Value of Exports by Groups (1990-91=100)	302
10.18	Index numbers of unit value of imports by groups (1990-91=100)	303
0.19	Index Numbers of Quantum of Exports by Groups (1990-91=100)	304
10.20	Index Numbers of Quantum of Imports by Groups (1990-91=100)	305
10.21	Trade in Services (Summary)	306
10.22	Export of Services by Sector (Detail) Monthly	307
10.23	Export of Services by Sector (Detail) (Cumulative)	309
10.24	Import of Services by Sector (Detail) Monthly	311
10.25	Import of Services by Sector (Detail) (Cumulative)	313

Regional and Field Offices of Pakistan Bureau of Statistics

Symbols, Abbreviations and Conversions

Selected Publications of Pakistan Bureau of Statistics

Sale Centres where PBS Publications are available

KEY INDICATORS

YEARLY

ECONOMIC INDICATORS

(2013- 2014)

1	Inflation	8.66%
2	Balance of Trade	(-) \$ 19.963 billion
3	Value of Exports	\$ 25.110 billion
4	Value of Imports	\$ 45.073 billion
5	Total Workers Remittances	Rs.15832.25 million
6	Reserve Money	Rs.2861256 million
7	Currency in Circulation	Rs.2177873 million
8	Consumer Price Index (CPI with Base 2007-2008)	189.58%
9	Agricultural Sector Growth	2.12%
10	Industrial Sector Growth	5.84%
11	Services Sector Growth	4.29%
12	GDP Growth Rate at Constant Basic Prices (Real)	4.14%
13	GNI Growth Rate at Constant Prices	5.78%
14	Per Capita Income	\$ 1387
15	Large Scale Manufacturing Sector (LSMI) Growth	3.92%
16	Quantum Index Number (LSMI with Base 2005-2006)	121.60
17	Imports Duty	Rs.233783.87 million
18	Exports Duty	Rs.475.78 million
19	Foreign Exchange Reserves	\$ 10047 million
20	* Overall Balance of Payment Surplus/Deficit	\$ -3843 million

SOCIAL INDICATORS

1	** Population (2014)	188.02 million
	Male	97.16 million
	Female	90.86 million
2	Natural Growth Rate (PDS- 2007)	1.88%
3	** Population Growth Rate (2014)	1.95%
4	Dependency Ratio (PDS-2007)	81.5
5	*** Mean Size of Household (2012-13)	6.3

* BOP as per BPM6 in million USD.

** Economic Survey

*** PSLM Survey

IV

MONTHLY

ECONOMIC INDICATORS

February, 2015

1	Value of Exports	\$ 1879.643 million
2	Value of Imports	\$ 3298.327 million
3	Balance of Trade	(-)\$ 1418.684 million

March, 2015

1	Growth in Quantum Index Manufacturing (LSMI)	-1.01%
2	Quantum Index of Manufacturing (LSMI with Base 2005-2006)	141.56
3	Consumer Price Index (CPI with Base 2007-08)	195.57
4	Wholesale Price Index (WPI with Base 2007-08)	203.89
5	Sensitive Price Indicator (SPI with Base 2007-08)	199.92
6	Growth Rate	
	A. CPI	0.23%
	B. WPI	0.01%
	C. SPI	0.00%
7	Exports Duty	Rs.43.23 million
8	Imports Duty	Rs.25285.22 million
9	Reserve Money	Rs.3000090 million
10	Currency in Circulation	Rs.2411394 million
11	Exchange Rate of Pak Rupees in terms of one unit US Dollar	1 \$ =Rs.101.7597
12	Country Wise Workers Remittances(including Hajj & War Compensation)	1576.97

Source: i) Pakistan Bureau of Statistics.
ii) State Bank of Pakistan.
iii) Economic Survey of Pakistan.

1. BALANCE OF PAYMENT

1.1 Country Wise Workers Remittances (Including Hajj and War Compensation)

(Provisional)
(Million US Dollars)

Item	Mar, 2014	Apr, 2014	May, 2014	Jun, 2014
I. Cash	1337.25	1311.83	1438.36	1499.28
1 USA	194.82	206.15	214.74	222.34
2 UK	166.46	166.07	181.04	200.82
3 Saudi Arabia	425.53	415.09	451.14	471.88
4 UAE	262.00	233.97	290.91	295.63
Dubai	132.08	107.00	148.90	153.31
Abu Dhabi	126.44	124.17	138.79	138.66
Sharjah	3.35	2.68	3.07	3.57
Other	0.13	0.12	0.15	0.09
5 Other GCC Countries	164.03	169.67	164.01	168.62
Bahrain	30.33	35.60	28.79	23.83
Kwait	58.95	56.57	58.02	65.12
Qatar	27.76	28.50	26.80	27.84
Oman	46.99	49.00	50.40	51.83
6 EU Countries	34.93	36.37	39.06	37.42
Germany	7.40	7.03	8.55	6.45
France	2.68	2.83	2.74	2.62
Netherland	0.40	0.42	0.33	0.31
Spain	5.60	5.74	6.60	7.36
Italy	2.57	2.66	2.83	3.08
Greece	1.17	1.27	1.37	1.46
Sweden	1.17	1.14	1.12	1.10
Denmark	1.62	1.89	1.79	1.81
Ireland	12.05	13.09	13.34	12.86
Belgium	0.27	0.30	0.39	0.37
7 Norway	2.22	2.07	2.49	3.12
8 Switzerland	1.98	2.29	2.59	1.92
9 Australia	11.47	14.18	14.66	14.84
10 Canada	10.91	11.72	12.53	12.64
11 Japan	0.75	0.65	0.74	1.02
12 Other Countries	62.15	53.60	64.45	69.03
II. Encashment and Profit in Pak. Rs. Of Foreign Exchange Bearer Certificates(FEBCs) and Foreign Currency Bearer Certificate(FCBCs)	0.00	0.00	0.00	0.00
TOTAL (I + II)	1337.25	1311.83	1438.36	1499.28

Contd.

1.1 Country Wise Workers Remittances (Including Hajj and War Compensation)

(Provisional)
(Million US Dollars)

Item	Jul, 2014	Aug, 2014	Sep, 2014	Oct, 2014	Nov, 2014
I. Cash	1649.39	1328.71	1716.59	1383.13	1320.62
1 USA	257.08	199.01	235.99	213.39	178.75
2 UK	247.96	172.71	218.38	185.55	156.66
3 Saudi Arabia	454.47	396.90	495.63	374.65	429.09
4 UAE	352.89	284.90	394.10	318.59	271.17
Dubai	174.65	150.91	210.42	174.40	141.57
Abu Dhabi	174.57	129.35	175.10	138.42	125.08
Sharjah	3.56	4.35	8.47	5.68	4.46
Other	0.11	0.11	0.11	0.09	0.06
5 Other GCC Countries	179.76	152.17	213.11	153.09	150.51
Bahrain	30.00	25.63	34.87	28.61	25.71
Kawait	65.83	57.89	76.88	54.58	55.56
Qatar	29.28	21.97	37.08	23.23	21.99
Oman	54.65	46.68	64.28	46.67	47.25
6 EU Countries	44.32	33.14	34.05	30.28	24.29
Germany	7.69	6.44	7.53	6.70	6.09
France	3.09	2.54	2.71	2.86	1.84
Netherland	0.39	0.28	0.31	0.27	0.21
Spain	8.47	5.93	3.90	3.23	2.90
Italy	3.80	3.19	3.02	2.51	2.06
Greece	1.70	1.27	1.51	1.25	1.22
Sweden	1.36	1.09	1.20	1.10	0.82
Denmark	2.17	1.77	1.65	0.84	0.61
Ireland	15.17	10.20	11.83	11.03	8.26
Belgium	0.48	0.43	0.39	0.49	0.28
7 Norway	3.47	2.41	3.18	2.49	1.96
8 Switzerland	2.47	2.13	2.63	4.11	1.85
9 Australia	17.58	14.63	15.86	14.32	11.71
10 Canada	18.00	11.52	24.38	14.94	12.58
11 Japan	0.73	0.57	0.83	0.63	0.47
12 Other Countries	70.66	58.62	78.45	71.09	81.58
II. Encashment and Profit in Pak. Rs. Of Foreign Exchange Bearer Certificates(FEBCs) and Foreign Currency Bearer Certificate(FCBCs)	0.00	0.00	0.00	0.00	0.00
TOTAL (I + II)	1328.71	1328.71	1716.59	1383.13	1320.62

Contd

1.1 Country Wise Workers Remittances (Including Hajj and War Compensation)

(Provisional)
(Million US Dollars)

Item	Dec, 2014	Jan, 2015	Feb, 2015	Mar, 2015
I. Cash	1583.23	1377.14	1391.69	1576.97
1 USA	222.45	186.15	179.03	199.24
2 UK	188.34	169.44	167.42	164.28
3 Saudi Arabia	499.08	452.81	453.40	489.70
4 UAE	352.37	246.79	316.51	411.24
Dubai	176.55	161.89	189.15	228.04
Abu Dhabi	169.90	78.86	121.38	177.03
Sharjah	5.84	5.84	5.90	6.09
Other	0.08	0.20	0.08	0.08
5 Other GCC Countries	189.22	160.44	166.26	196.07
Bahrain	32.48	29.27	29.18	36.59
Kawait	67.68	56.80	56.20	62.17
Qatar	28.93	22.22	29.62	36.05
Oman	60.13	52.15	51.26	61.26
6 EU Countries	30.34	65.45	23.99	25.96
Germany	8.02	5.29	6.07	4.92
France	2.00	1.02	1.42	1.60
Netherland	0.25	0.22	0.24	0.27
Spain	3.27	3.18	2.43	2.79
Italy	2.40	2.37	1.99	2.18
Greece	1.24	1.07	0.85	0.82
Sweden	0.94	0.99	0.62	0.77
Denmark	0.86	40.50	0.50	1.16
Ireland	11.02	10.39	9.62	11.07
Belgium	0.34	0.42	0.25	0.38
7 Norway	2.16	1.85	1.78	1.66
8 Switzerland	2.69	3.66	2.27	1.91
9 Australia	15.68	14.11	12.79	13.31
10 Canada	12.93	10.25	8.65	10.49
11 Japan	0.60	0.41	0.57	0.71
12 Other Countries	67.37	65.78	59.02	62.40
II. Encashment and Profit in Pak. Rs. of Foreign Exchange Bearer Certificates(FEBCs) and Foreign Currency Bearer Certificate(FCBCs)	0.00	0.00	0.00	0.00
TOTAL (I + II)	1583.23	1377.14	1391.69	1576.97

Note: Item has been revised / extended by the State Bank of Pakistan.

1.2 Month Wise Workers Remittances

(Million US \$)

Monthly Cash Inflow (Including Foreign Exchange Bearer Certificates & Foreign Currency Bearer Certificates)	2013-2014	2012-2013	YOY growth (percent)	
			2013-14	2012-13
Jul.	1404.39	1204.71	16.57	9.89
Aug.	1240.14	1258.98	-1.50	-3.93
Sep.	1283.41	1135.42	13.03	27.52
Oct.	1347.67	1365.10	-1.28	34.11
Nov.	1129.70	1017.83	10.99	10.05
Dec.	1384.71	1134.70	22.03	4.55
Jan.	1245.97	1089.64	14.35	-1.89
Feb.	1209.54	1028.38	17.62	-11.10
Mar.	1337.25	1119.15	19.49	-2.10
Apr.	1311.83	1215.90	7.89	6.56
May.	1438.36	1185.65	21.31	-0.54
Jun.	1499.28	1166.19	28.56	4.36
Monthly average for period Jul.-Jun.	1319.35	1160.14	13.72	5.57
Monthly Cash Inflow (Including Foreign Exchange Bearer Certificates & Foreign Currency Bearer Certificates)	2014-2015	2013-2014	YOY growth (percent)	
			2014-15	2013-14
July.	1649.39	1404.69	17.42	16.60
Aug.	1328.71	1240.14	7.14	-1.50
Sep.	1716.59	1284.22	33.67	13.11
Oct.	1383.13	1348.03	2.60	-1.25
Nov.	1,320.62	1,130.41	16.83	11.06
Dec.	1,583.23	1,384.94	14.32	22.05
Jan.	1,378.19	1,245.97	10.61	14.35
Feb.	1,391.76	1,209.77	15.04	17.64
Mar.	1,577.46	1,337.89	17.91	19.55
Jul-Mar	13329.08	11586.06	15.04	11.90
Monthly average for period Jul. -Mar.	1481.01	1287.34	15.04	11.90

Source: State Bank of Pakistan.

1.3 Exchange Rates Pak. Rupees in Terms of One Unit of Foreign Currency

S. No.	Country/ Organization	Currency	Mar. 2014	Apr. 2014	May 2014	Jun. 2014	Jul. 2014	Aug. 2014	Sep. 2014
1	Australia	Dollar	90.6857	90.7979	91.7598	92.1739	92.6105	93.1544	92.7943
2	Bahrain	Dinar	265.1355	258.9241	261.7292	261.2900	261.8930	266.0866	271.8155
3	Canada	Dollar	90.0225	88.6796	90.5474	90.8801	92.0946	91.6475	93.0727
4	China	Yuan	16.1882	15.6531	15.7929	15.7856	15.8840	16.2515	16.6639
5	Denmark	Krone	18.5207	18.0304	18.1428	17.9406	17.9355	17.8815	17.7605
6	E.M.U.	Euro	138.1241	134.5193	145.3693	133.7878	133.7113	133.2126	132.1073
7	Hong Kong	Dollar	12.8843	12.5762	12.7174	12.6985	12.7245	12.9217	13.2087
8	I.M.F.	SDR	154.9027	151.1245	152.7428	151.9282	152.2646	153.0040	153.7461
9	India	Rupee	1.6407	1.6179	1.6618	1.6505	1.6447	1.6466	1.6844
10	Japan	Yen	0.9772	0.9507	0.9682	0.9645	0.9704	0.9720	0.9549
11	Kuwait	Dinar	355.1901	346.7845	350.5609	349.5088	349.9097	353.6401	357.7824
12	Malaysia	Ringgit	30.4454	29.9075	30.5113	30.5613	30.9624	31.5156	31.8403
13	Newzeland	Dollar	85.1932	83.9800	84.8648	84.8537	85.9952	84.3928	83.5295
14	Norway	Krone	16.6606	16.3013	16.5906	16.3080	15.9290	16.1499	16.1540
15	Oman	Riyal	259.6259	253.5559	256.3050	255.8793	256.4505	260.5614	266.1697
16	Qatar	Riyal	27.4690	26.8231	27.1080	27.0735	27.1242	27.5627	28.1551
17	Singapore	Dollar	78.8879	77.6694	78.7566	78.6521	79.3490	80.1959	81.0648
18	Sweden	Krona	15.6037	14.9075	15.0044	14.7260	14.4839	14.5123	14.3815
19	Switzerland	Franc	113.5311	110.3955	110.9855	109.8656	110.0846	109.9802	109.4509
20	Saudi Arabia	Riyal	26.6656	26.0031	26.2872	26.2470	26.2976	26.7017	27.2987
21	U.A.E.	Dirham	27.2225	26.5481	26.8420	26.8017	26.8516	27.2560	27.8701
22	U.K.	Sterling (Pound)	166.1010	163.0982	166.0195	166.2752	168.5664	167.0683	166.9160
23	U.S.A.	Dollar	99.9777	97.4928	98.5947	98.4679	98.6543	100.0897	102.3424

Contd.

1.3 Exchange Rates Pak. Rupees in Terms of One Unit of Foreign Currency

S. No.	Country/ Organization	Currency	Oct, 2014	Nov, 2014	Dec, 2014	Jan, 2015	Feb, 2015	Mar, 2015
1	Australia	Dollar	90.2264	87.9250	83.1334	81.3465	78.9003	78.5801
2	Bahrain	Dinar	272.8432	270.1091	267.5589	267.3446	269.1468	270.1113
3	Canada	Dollar	91.6443	89.8610	87.4636	83.4048	81.0219	80.6988
4	China	Yuan	16.7696	16.6038	16.2792	16.1850	16.1915	16.3008
5	Denmark	Krone	17.5258	17.0685	16.7028	15.7483	15.4500	14.7874
6	E.M.U.	Euro	130.4007	126.9196	124.2046	117.0922	115.0470	110.1936
7	Hong Kong	Dollar	13.2472	13.1275	13.0020	12.9880	13.0605	13.1185
8	I.M.F.	SDR	152.8985	149.7642	147.0766	143.2795	...	141.0700
9	India	Rupee	1.6755	1.6563	1.6101	1.6242
10	Japan	Yen	0.9531	0.8741	0.8449	0.8507	0.8539	0.8454
11	Kuwait	Dinar	356.2795	350.1075	345.5934	342.6563	343.6149	341.0843
12	Malaysia	Ringgit	31.4291	30.4018	28.9648	28.0866	28.1219	27.6728
13	Newzeland	Dollar	81.0694	79.7754	78.2086	76.9837	75.5010	75.8800
14	Norway	Krone	15.6933	14.9430	13.8512	13.1036	13.3432	12.7618
15	Oman	Riyal	267.1820	264.5024	262.0115	261.8129	263.5757	264.5088
16	Qatar	Riyal	28.2558	27.9803	27.7192	27.6921	27.8779	27.9761
17	Singapore	Dollar	80.7105	78.5090	76.6558	75.2834	74.7578	73.9032
18	Sweden	Krona	14.2137	13.7339	13.2260	12.4218	12.1410	11.9339
19	Switzerland	Franc	108.0606	105.5734	103.3284	106.9918	108.3337	103.8239
20	Saudi Arabia	Riyal	27.3946	27.1324	26.8668	26.8142	26.9963	27.1305
21	U.A.E.	Dirham	27.9786	27.7128	27.4498	27.4116	27.5806	27.705
22	U.K.	Sterling (Pound)	165.2493	160.3856	157.5266	152.5333	155.2163	152.4451
23	U.S.A.	Dollar	102.7536	101.7874	100.8234	100.6834	101.3651	101.7597

Note: Euro, a common currency of the 11 member countries of European Economic and Monetary Union (EMU) was introduced with effect from 1st January, 1999.

Source: State Bank of Pakistan.

2. CLIMATE

2.1 Temperature at Selected Stations

(In centigrade)

Stations	Murree		Rawalpindi/Islamabad		Jhelum		Lahore		Sargodha	
Height in meters above sea level	2167		507		232		213		187	
	Max.	Min.	Max.	Min.	Max.	Min.	Max.	Min.	Max.	Min.

Month:

Oct. 2013	20.2	11.7	30.5	17.0	32.9	19.8	32.1	20.5	33.4	22.0
Nov. 2013	15.5	5.0	24.4	7.1	26.6	9.7	26.5	11.3	27.2	12.3
Dec. 2013	12.2	1.3	20.6	3.7	21.8	5.8	20.9	7.3	21.7	8.3
Jan. 2014	9.6	-1.0	18.8	2.0	20.6	4.1	19.2	6.2	20.4	6.2
Feb. 2014	7.6	0.9	19.3	5.7	20.9	7.7	20.3	8.0	21.1	7.2
Mar. 2014	10.6	3.1	21.9	10.5	25.5	23.5	25.2	12.5	25.4	13.9
Oct. 2014	19.4	10.4	28.7	15.9	31.4	18.1	31.8	19.4	32.5	20.2
Nov. 2014	17.1	6.9	25.0	7.1	27.1	9.8	26.5	13.0	27.0	12.4
Dec. 2014	12.9	0.8	20.8	3.8	20.8	-4.9	18.6	7.5	18.6	5.5
Jan. 2015	10.6	-0.2	18.6	3.0	18.6	6.8	16.6	7.7	16.8	6.2
Feb. 2015	10.3	1.7	20.3	7.2	22.9	9.2	22.6	11.6	22.7	11.0
Mar. 2015	12.5	4.5	22.5	10.4	N.R	N.R	25.1	14.4	24.7	14.0

Stations	Faisalabad		Multan		Bahawalpur		Hyderabad		Nawabshah	
Height in meters above sea level	183		122		116		40		37	
	Max.	Min.	Max.	Min.	Max.	Min.	Max.	Min.	Max.	Min.

Month:

Oct. 2013	33.8	21.1	34.5	22.9	35.3	21.7	29.5	24.5	38.5	22.7
Nov. 2013	26.5	10.8	27.3	13.1	28.7	12.8	30.6	17.3	31.4	13.7
Dec. 2013	21.5	7.1	21.7	8.1	22.9	8.5	25.8	12.4	26.2	8.6
Jan. 2014	19.9	4.4	20.6	5.5	20.4	5.6	22.6	9.2	23.5	5.5
Feb. 2014	19.8	7.3	21.9	8.9	22.5	8.5	25.2	13.0	24.3	9.6
Mar. 2014	25.5	13.0	26.8	14.3	27.5	13.7	40.0	18.0	31.9	15.1
Oct. 2014	31.8	19.4	32.7	21.3	33.8	20.1	36.6	22.2	38.1	19.9
Nov. 2014	26.5	10.8	27.7	12.7	29.4	12.7	32.0	18.4	32.4	14.5
Dec. 2014	18.7	5.4	19.4	6.9	21.1	7.2	25.4	12.1	25.7	8.3
Jan. 2015	16.9	6.9	18.0	6.5	17.9	6.3	24.0	10.7	23.8	7.9
Feb. 2015	22.3	10.0	23.4	10.8	23.9	10.7	28.5	15.0	28.8	11.5
Mar. 2015	24.6	13.0	26.3	14.5	26.7	14.1	32.3	13.0	32.2	14.7

Contd.

2.1 Temperature at Selected Stations

(In centigrade)

Stations	Jacobabad		Karachi A.P.		Peshawar		D.I.Khan		Saidu Sharif		Gilgit	
Height in meters above sea level	55		21		359		173		961		1459	
	Max.	Min.	Max.	Min.	Max.	Min.	Max.	Min.	Max.	Min.	Max.	Min.

Month:

Oct. 2013	35.7	23.2	34.5	24.7	31.0	20.0	33.8	19.2	27.8	14.8	28.4	7.8
Nov.2013	29.6	14.9	32.5	18.1	23.7	10.6	26.9	10.1	19.9	6.0	18.1	0.5
Dec.2013	25.0	9.0	28.9	13.0	20.4	7.0	21.9	6.0	17.1	3.6	13.2	-2.0
Jan. 2014	22.6	6.5	25.5	9.9	19.5	5.3	21.3	3.7	15.7	2.5	10.4	-3.4
Feb. 2014	24.1	9.5	28.0	13.1	19.4	8.0	21.9	6.6	14.9	3.8	13.7	0.3
Mar. 2014	29.7	14.8	31.7	18.9	21.6	11.2	24.8	11.1	17.8	7.5	12.1	1.0
Oct. 2014	34.9	20.0	33.6	23.3	28.9	18.1	32.8	17.9	26.5	13.3	24.6	8.7
Nov.2014	30.1	12.9	32.9	19.5	N.R	N.R	27.8	8.7	21.2	6.2	18.5	0.7
Dec. 2014	23.5	7.4	28.5	13.3	20.8	4.9	19.5	3.0	17.0	2.1	12.6	-3.8
Jan. 2015	21.0	6.5	28.7	12.6	18.8	5.2	17.9	3.4	15.0	2.1	12.1	-2.7
Feb. 2015	23.7	11.7	27.9	15.9	20.7	8.9	22.5	8.0	16.1	5.2	14.6	0.7
Mar 2015	29.2	14.9	31.5	19.2	22.4	12.0	25.0	11.6	20.3	8.5	18.7	4.9

Stations	Quetta (Samungli)		Zhub (Fortsandeman)		Khuzdar		Punjur		Dalbadin	
Height in meters above sea level	1600		1405		1231		980		848	
	Max.	Min.	Max.	Min.	Max.	Min.	Max.	Min.	Max.	Min.

Month:

Oct. 2013	N.R	N.R	28.6	15.5	31.4	19.3	34.0	18.0	N.R	N.R
Nov.2013	19.0	1.9	24.5	2.5	23.4	12.5	25.2	10.1	34.5	3.5
Dec.2013	14.4	3.8	16.8	1.2	19.3	6.3	19.0	4.3	19.3	2.3
Jan. 2014	12.5	4.3	14.6	2.5	15.0	2.5	10.0	2.0	18.1	2.5
Feb. 2014	7.2	-0.7	14.4	1.1	17.3	3.0	16.3	3.0	17.1	2.1
Mar. 2014	18.0	3.1	19.5	6.8	24.0	9.3	24.0	10.2	26.3	8.1
Oct. 2014	27.1	10.2	28.6	13.8	31.0	17.3	36.0	17.1	35.0	16.0
Nov.2014	19.1	5.0	21.8	4.9	24.9	12.0	22.2	12.0	26.4	7.4
Dec.2014	14.8	-2.5	18.1	0.5	21.5	5.1	18.2	3.4	21.5	0.0
Jan. 2015	14.1	-1.6	15.5	0.3	20.1	4.0	19.0	3.2	20.0	3.2
Feb. 2015	16.1	4.3	17.8	4.1	22.4	8.5	22.4	8.5	22.0	8.5
Mar. 2015	18.0	6.0	20.7	7.1	24.0	11.1	26.0	9.4	26.0	10.0

N.R = Not received

Source: Pakistan Meteorological Department, Karachi.

2.2 Rainfall at Selected Stations

Stations	(In millimeters)										
	Murree	Rawalpindi/ Islamabad	Jhelum	Lahore	Sargodha	Faisal- abad	Multan	Bahawal- pur	Hyder- abad	Nawab- shah	Jaco- abad
Height in meters above sea level	2167	507	232	213	187	183	122	116	40	37	55

Year/month

2010	1681.6	849.0	771.0	541.0	602.0	545.0	285.0	226.0	214.0	343.0	152.0
2011	1442.2	1079.0	748.0	903.0	710.0	544.0	180.0	164.0	404.1	309.0	293.3
2012	1515.0	1076.0	717.0	527.0	368.0	366.0	239.0	183.0	121.0	182.0	486.0
2013	1451.0	1732.0	924.0	1109.0	362.0	378.0	157.0	148.0	74.0	86.0	345.0
2014	1509.2	1139.8	939.3	800.6	401.3	401.8	247.3	67.9	25.4	69.7	21.3
Oct. 2013	33.7	38.6	1.8	18.4	21.9	13.0	4.7	0.0	Nil	2.3	Nil
Nov. 2013	13.7	7.6	32.6	4.5	3.3	3.3	1.0	TR	0.0	0.0	0.0
Dec. 2013	1.2	3.0	0.2	7.0	TR	0.0	0.0	0.0	0.0	0.0	0.0
Jan.2014	33.8	6.0	2.2	4.0	TR	0.0	0.6	TR	0.0	0.0	TR
Feb. 2014	104.8	50.4	27.6	22.6	7.0	16.2	22.9	7.2	0.0	0.0	3.0
Mar. 2014	280.5	282.4	148.8	50.3	37.2	38.7	32.4	4.9	0.0	7.4	8.1
Oct. 2014	41.0	23.0	54.8	0.8	25.6	6.8	23.0	4.0	3.2	Tr.	0.0
Nov. 2014	18.0	9.0	1.5	29.2	7.8	17.4	0.1	0.0	0.0	0.0	0.0
Dec. 2014	0.0	0.0	0.0	0.0	0.0	0.0	0.0	0.0	0.0	0.0	0.0
Jan.2015	42.0	33.2	30.6	19.9	14.5	16.2	1.4	TR	0.0	0.0	0.0
Feb. 2015	154.7	94.7	38.6	61.0	16.8	30.3	5.9	15.0	0.0	TR	1.0
Mar. 2015	235.3	286.1	N.R	141.8	145.9	67.8	67.0	46.9	TR	2.0	46.0

Contd.

2.2 Rainfall at Selected Stations

(In millimeters)										
Stations	Karachi Airport	Peshawar	D.I. Khan	Saidu Sharif	Gilgit	Quetta (Samungli)	Zhob (Fortsandeman)	Khuzdar	Punjab-goor	Dalbadin
Height in meters above sea level	21	359	173	961	1459	1600	1405	1231	980	848
Year/month										
2010	373.0	839.0	756.0	1465.1	214.6	102.0	279.0	159.0	54.0	20.0
2011	290.6	568.0	281.0	853.7	158.7	246.5	40.5	286.6	138.0	64.9
2012	152.0	480.0	450.0	803.0	110.0	410.0	47.0	167.0	33.0	160.0
2013	169.0	551.0	327.0	954.0	153.0	53.0	66.0	479.0	101.0	23.0
2014	30.7	326.3	249.7	658.1	78.2	97.0	173.7	201.9	61.8	17.3
Oct. 2013	1.2	48.0	28.5	45.7	1.5	N.R	Nil	Nil	Nil	N.R
Nov. 2013	0.0	36.0	7.0	33.3	14.0	4.0	7.5	13.5	11.6	11.0
Dec. 2013	0.0	1.0	0.3	1.2	0.0	0.0	0.0	0.0	0.0	0.0
Jan.2014	TR	3.0	TR	9.0	1.8	1.0	0.0	0.0	30.0	13.6
Feb. 2014	0.0	32.0	27.2	121.7	0.4	31.0	25.0	75.5	0.0	8.0
Mar. 2014	12.4	111.0	68.5	215.9	3.6	73.0	66.5	60.1	9.0	16.0
Oct. 2014	0.0	46.0	8.0	96.2	33.7	0.0	2.5	0.0	0.0	0.0
Nov. 2014	4.6	1.0	6.0	4.0	3.8	6.0	9.5	0.0	0.0	0.0
Dec. 2014	0.0	0.0	0.0	0.0	0.0	0.0	0.0	0.0	0.0	0.0
Jan.2015	0.3	42.0	9.7	65.3	TR	11.0	26.0	9.8	13.0	6.0
Feb. 2015	2.1	72.0	17.2	148.8	13.2	32.8	33.2	9.6	16.0	11.0
Mar. 2015	2.8	111.0	69.8	135.5	6.1	55.1	21.0	29.0	6.0	11.0

Source: Pakistan Meteorological Department, Karachi.

N.R = Not received
 TR = Trace (Rainfall less than 0.1 mm)
 0.0 = No rainfall

3. ENERGY & MINING

3.1 Production of Crude Oil

Unit: Barrels

S. NO	Company	Field	JUL,14	AUG,14	Sep ,14	Oct,14	Nov,14	Dec,14	Jan,15	Feb,15	Mar,15	Cummulative Total July 2014
PUNJAB												
1	OGDCL	BHALSYEDAN	352	337	308	347	355	390	477	534	650	3750
2		CHAK NAURANG	8215	8710	9040	8884	8720	8990	5370	4265	4680	66874
3		DAKHNI	27185	22015	12110	7220	29080	24675	20645	20105	31690	194725
4		DHODAK	1136	54	412	1201	1579	1701	1563	1432	1613	10691
5		FIMKASSAR	3379	3379	3270	3379	3270	3235	3193	2884	3193	29182
6		KAL	8041	7595	7581	3420	3801	3726	3747	3422	3299	44632
7		MISSAKISWAL	666	926	940	1447	5496	1895	892	869	937	14068
8		RAJIAN	64350	55770	47265	60390	56850	58475	56630	52420	48155	500305
9		SADKAL	1358	1449	1400	1415	1350	1709	1579	1459	1588	13307
10		TOOT	10634	10288	9945	10330	9988	10321	10550	9215	10168	91439
		Sub Total	125316	110523	92271	98033	120489	115117	104646	96605	105973	968973
11	OPL	DHURNAL	3075	3093	3201	3281	3246	3496	3471	2813	3266	28942
12		RATANA	18761	18131	16880	16809	15746	15246	13597	11293	11104	137567
		Sub Total	21836	21224	20081	20090	18992	18742	17068	14106	14370	166509
13	POL	BALKASSAR	9960	10709	11178	11252	11588	12973	11835	11343	12542	103380
14		BELA	0	1011	85	0	0	0	0	0	0	1096
15		DHULIAN	4916	4800	4330	4922	4649	4586	4424	4161	4373	41161
16		KHAUR	158	149	152	159	152	184	193	164	182	1493
17		JOYAMIR	1135	1267	766	0	0	0	0	0	15	3183
18		MINWAL	0	0	0	2037	2413	2286	2363	1869	2137	13105
19		MEYAL	9501	9877	9079	10190	9381	10262	10088	8933	10121	87432
20		PARIWALI	15863	15830	15105	15861	14643	16199	15465	13610	15510	138086
21		PINDORI	8111	7598	7126	9059	10571	8095	7899	7213	7500	73172
22		TURKWAL	976	870	799	849	816	820	793	715	805	7443
		Sub Total	50620	52111	48620	54329	54213	55405	53060	48008	53185	469551
23	MPCL	GHAURI	40905	26035	11992	36500	29117	21349	20694	18117	24825	229534
24		HALINI	0	24914	28267	35269	40943	43320	41593	36675	40124	291105
		Sub Total	40905	50949	40259	71769	70060	64669	62287	54792	64949	520639
25	PPL	ADHI	205611	201552	136735	202257	194250	206090	199727	179364	195749	1721335
		Sub Total	205611	201552	136735	202257	194250	206090	199727	179364	195749	1721335
26	Dewan	RODHO SALSABIL	3645	3572	3396	3512	3441	3324	3417	2991	3234	30532
		Sub Total	3645	3572	3396	3512	3441	3324	3417	2991	3234	30532
		TOTAL	447933	439931	341362	449990	461445	463347	440205	395866	437460	3877539
SINDH												
1	BHP	ZAMZAMA	30692	29742	26757	29759	24323	28952	24573	22075	23642	240515
		Sub Total	30692	29742	26757	29759	24323	28952	24573	22075	23642	240515
2	UEPL	AASSU	137074	129259	135284	140418	141459	161588	136023	145572	204319	1330996
3		ALI	433	635	195	212	262	345	371	363	399	3215
4		BIJORO	12118	9725	7833	6702	5251	4957	2583	1363	1783	52315
5		BHATI / NAKURJI	11	2	77	3	10	4	0	12	45	164
6		BUKHARI DEEP	70	39	0	0	0	14	7	27	10	167
7		BACHAL	2376	1792	1858	1452	1510	1407	1426	913	1511	14245
8		BAKSH DEEP	3788	3780	2744	2638	1939	1901	2118	1294	1217	21419
9		DHANI	0	0	810	7378	3643	1957	395	3344	2683	20210
10		DABHI (South)	2240	1943	1823	1977	1667	1395	1517	3055	399	16016
11		DABHI (North)	4351	4069	3602	3865	3467	3578	3666	1643	3509	31750
12		DUPHRI	273	618	301	155	326	1423	918	572	57	4643
13		GHUNGRO	2605	1715	3670	3951	3177	3479	3763	3381	3166	28907
14		GHARO	4931	7371	5643	5364	5798	4667	4945	4047	2805	45571
15		GOLARCHI							3			3
16		HALIPOTA	5278	4880	5080	4964	4584	4516	2644	3316	2798	38060
17		JABO	6215	6629	6437	6579	6005	5939	5760	6771	5838	56173
18		JAGIR	1856	2359	2388	1980	3118	1322	1133	1999	1790	17945
19		JARAR DEEP	6112	7171	8391	4748	5278	6661	10636	7787	9807	66591
20		JOGWANI	70	147	44	389	476	744	940	350	331	3491
21		JHABERI SOUTH	2093	1445	1697	1269	2112	1454	1491	1074	1037	13672
22		JAN	0	0	0	0	0	0	0	0	710	710
23		KAMAL NORTH 1	7414	8211	8092	8310	7112	13144	8651	5345	11571	77850

Contd.

3.1 Production of Crude Oil

Unit: Barrels

S. NO	Company	Field	JUL,14	AUG,14	Sep ,14	Oct,14	Nov,14	Dec,14	Jan,15	Feb,15	Mar,15	Cummulative Total July 2014
24		KHASKELI	6634	6152	5856	5416	6104	5770	6299	4916	7001	54148
25		KHASKELI DOWN THRI	709	776	743	667	535	645	787	644	874	6380
26		KHOREWAH	2584	2865	2886	2920	4222	2586	2791	2544	2691	26089
27		KOLI	3612	3341	2913	3619	4043	646	796	2049	1958	22977
28		KORAI	0	0	0	0	1029	21983	21018	14098	12988	71116
29		LAGHARI	3292	3371	3350	3451	3388	3323	3197	2646	2554	28572
30		LODANO	6412	6194	4806	2929	2571	2857	2278	2039	2366	32452
31		LODANO DEEP	20312	16492	13228	12697	12092	11144	9142	7386	8493	110986
32		LIARI DEEP							150		0	150
33		LIMU	0	0	0	0	0	0	0	609	47	656
34		MAZARI	9485	9439	8851	8630	9100	9745	9339	8987	9559	83135
35		MALAH	174	0	64	0	0	0	0	0		238
36		MAKDUMPUR	3307	1847	1660	821	921	1695	1462	1280	1417	14410
37		MEYUN ISMAIL DEEP	200	265	156	195	297	80	110	212	159	1674
38		MEYUN ISMAIL	1070	894	832	828	1339	563	546	994	820	7886
39		MANSOORA DEEP	0	0	0	0	0	77	0	0	0	77
40		MOHANO	2559	2360	2256	2100	2291	2091	2272	1601	2696	20226
41		MURID	60722	57562	57544	47040	36498	32817	31385	25715	20941	370224
42		MUBAN	9031	8920	8501	8380	9268	7646	9016	8154	4939	73855
43		MISSRI	1873	1949	2090	1481	1667	1441	2001	1737	1908	16147
44		NAIMAT BASAL	0	0	0	0	0	5360	13599	12119	5329	36407
45		NAIMAT WEST	14177	16146	13627	10752	11048	10185	10589	7970	9639	104133
46		NORTH AKRI	2273	2533	2610	4177	1990	2438	2008	1658	1609	21296
47		NANDO	0	0	0	0	0	0	0		26	26
48		PANIRO	3489	4915	3718	2468	2441	3068	3464	3039	1465	28067
49		PIARO DEEP	185	129	129	128	191	468	562	137	335	2264
50		RAHIM NORTH	41984	32337	25934	26124	24889	22718	21509	19097	19936	234528
51		SAKHI	3729	4380	3919	4136	5293	2000	2360	3295	3182	32294
52		SAKHI DEEP	152	149	293	216	152	20	55	104	68	1209
53		SAKHI SOUTH DEEP	143	199	81	47	132	64	63	70	35	834
54		SONRO	43656	40833	46131	70492	59005	56385	52901	54292	58184	481879
55		SOUTH BUZDAR	507	578	563	439	356	271	229	49	0	2992
56		SOUTH BUZDAR DEEP	13705	17736	19183	17146	18201	15429	15505	13553	16070	146528
57		SOUTH MAZARI	10403	10979	10304	10204	9558	9678	9443	8642	9622	88833
58		SOHRAB DEEP	3929	7753	11691	12560	13807	16307	15647	13048	13487	108229
59		SOUTH MAZARI DEEP	17035	17104	14976	15661	14558	14720	14701	14173	16152	139080
60		SHEIKHANO	7515	6337	5629	5352	4643	4489	4109	3457	3373	44904
61		SHEIKHANO DEEP	4710	4220	4255	3708	2608	2069	2303	1747	2184	27804
62		SUMAR DEEP	14162	19518	24562	23465	24793	25667	25419	19198	22313	199097
63		SUTIARI DEEP	4170	1573	220	430	1267	1674	6391	6326	5654	27705
64		SUHRAT	0	0	481	320	155	0	28	0	0	984
65		SALEH	0	0	0	33900	30412	24013	20316	31637	38034	178312
66		THEBO	13805	10721	8696	6879	4886	5837	4911	4663	4740	65138
67		TAJEDI	2609	2884	2289	27	0	1763	2634	1994	1867	16067
68		TANDO GHULAM ALI	644	598	512	617	600	606	653	594	633	5457
69		TANGRI	2798	2712	2722	2762	3398	1130	1501	2368	2016	21407
70		TANGRI DEEP	283	387	407	297	760	136	253	582	126	3231
71		TURK DEEP	1408	1414	1065	1470	1970	2191	1930	3778	3438	18664
72		TURK	2936	2251	2376	2750	686	2466	2560	2140	1596	19761
73		UMER	0	0	0	0	0	0	0	0	19658	19658
74		ZAUR	6327	6385	5024	5430	3975	6827	4828	4487	5431	48714
Sub Total			548018	528988	523102	565485	534333	563583	532050	512056	603398	4911013

Contd.

3.1 Production of Crude Oil

Unit: Barrels

S. NO	Company	Field	JUL,14	AUG,14	Sep ,14	Oct,14	Nov,14	Dec,14	Jan,15	Feb,15	Mar,15	Cummulative Total July 2014
75	OGDCL	BOBI	37865	37670	28910	29615	35040	34540	34720	28580	27600	294540
76		BALUCH	11171	10920	3121	7060	6835	2670	0	0	0	41777
77		CHAK 2	8710	9560	5690	10280	11465	10715	10410	5370	1464	73664
78		CHAK 7A	1240	1240	1767	1895	1950	1725	1705	1190	1500	14212
79		CHAK 66 NE	0	0	0	0	0	9200	17160	9895	3660	39915
80		CHAK 63	0	0	0	0	0	0	0	0	7840	7840
81		HAKEEM DAHO	0	0	0	0	0	0	0	0	10570	10570
82		NIM	0	0	0	0	0	1095	5260	3225	3005	12585
83		NUR BAGHLA	2880	2986	2690	2717	2655	2750	2695	2265	2375	24013
84		JAKHRO	7800	8960	4325	7185	6344	5390	5100	4680	5800	55584
85		JARWAR	0	0	0	0	690	0	0	0	0	690
86		KUNNAR	100885	93765	95052	101315	106970	109549	105654	93617	101166	907973
87		KUNNAR PASAKHI DEEP	35085	33973	29250	30483	32825	33585	29906	27775	30234	283116
88		LASHARI CENTRE	18295	18370	18005	19285	17835	20490	22500	20645	22715	178140
89		MISSAN	4530	4610	4420	4570	4420	4570	4610	4120	4570	40420
90		MOLLAN N	2460	2440	2380	2440	2380	2440	2460	2205	2440	21645
91		PASAKI	104390	104245	97570	86460	96560	100105	99850	91110	106490	886780
92		PASAKI N	23440	8935	21675	20740	9850	8115	0	3785	11545	108085
93		PASAKI NORTH EAST	9085	24485	8785	8985	8635	9060	8995	8100	8935	95065
94		QADIR PUR	21100	21390	21310	16745	20255	19795	20195	18920	22575	182285
95		SONO	31770	31665	29580	29100	23920	18700	21975	20670	22870	230250
96		TANDO ALAM	21305	21345	20675	19080	16550	17215	17940	16565	18220	168895
97		THORA	21515	21410	19745	19255	18875	19280	15790	12495	13570	161935
		Sub Total	463526	457969	414950	417210	424054	430989	426925	375212	429144	3839979
98	PPL	ADAM	5077	5329	4032	4867	4634	4789	4891	4404	5359	43382
99		KANDH KOT	221	268	246	598	504	592	1186	779	422	4816
100		MAZARANI	369	626	452	459	358	513	646	370	344	4137
		Sub Total	5667	6223	4730	5924	5496	5894	6723	5553	6125	52335
101	OMV	LATIF	956	1125	1235	1287	1407	1701	1561	1318	1502	12092
102		MIANO	902	923	482	758	665	387	771	752	1012	6652
		Sub Total	1858	2048	1717	2045	2072	2088	2332	2070	2514	18744
103	MPCL	MARI	2261	2110	1572	1530	1944	1539	1575	1786	1803	16120
104		SUJAWAL	2173	1966	2070	2063	1887	1970	2364	2704	2889	20086
		Sub Total	4434	4076	3642	3593	3831	3509	3939	4490	4692	36206
105	Eni(Pak)	BHIT	9087	9739	7624	10246	8279	9586	9778	10243	12188	86770
106		BADHRA	0	0	0	0	654	1455	1530	1519	1629	6787
107		KADANWARI	932	912	438	1079	880	540	540	790	1139	7250
		Sub Total	10019	10651	8062	11325	9813	11581	11848	12552	14956	100807
108	OMV Maurice	MEHAR	86320	84790	90348	90077	76098	70865	68083	59541	55931	682053
109		SAQIB	377	441	361	412	451	588	534	98	337	3599
		Sub Total	86697	85231	90709	90489	76549	71453	68617	59639	56268	685652
		TOTAL	1150911	1124928	1073669	1125830	1080471	1118049	1077007	993647	1140739	9885251
	KHYBER .P.K											
1	OGDCL	CHANDA	62695	61510	57835	54551	60450	63675	55500	52790	51595	520601
2		NASPHA	600701	598222	586779	661265	659621	677464	669096	595345	649595	5698088
3		MELA	55340	59875	59865	66075	61380	62010	64890	62090	60180	551705
		Sub Total	718736	719607	704479	781891	781451	803149	789486	710225	761370	6770394
4	MOL	MANZALAI	25135	25437	22549	28256	26355	23172	29315	21383	26000	227602
5		MAMIKHEL	43649	44032	37361	36904	39716	41710	32242	29887	32526	338027
6		MARAMZAI	117298	118933	116146	116435	110714	110503	111541	100954	109562	1012086
7		MAKORI	2674	2182	2100	1960	1800	1771	2942	2697	2588	20714
8		MAKORI EAST	456767	470596	470281	384830	465451	450987	464093	416104	431241	4010350
		Sub Total	645523	661180	648437	568385	644036	628143	640133	571025	601917	5608779
		TOTAL	1364259	1380787	1352916	1350276	1425487	1431292	1429619	1281250	1363287	12379173
	BALUCHISTAN											
1	OGDCL	UCH	1349	1069	970	791	1071	1376	1102	914	1365	10007
		Sub Total	1349	1069	970	791	1071	1376	1102	914	1365	10007
2	MPCL	ZARGHUN SOUTH	0	0	0	325	472	240	771	778	675	3261
		Sub Total	0	0	0	325	472	240	771	778	675	3261
3	PPL	SUI	595	744	1194	1602	1611	2531	3305	1974	1932	15488
		Sub Total	595	744	1194	1602	1611	2531	3305	1974	1932	15488
		TOTAL	1944	1813	2164	2718	3154	4147	5178	3666	3972	28756
		GRAND TOTAL	2965047.00	2947459	2770111	2928814	2970557	3016835	2952009	2674429	2945458	26170719

3.2 Production of Natural Gas

(MCFT)

S. NO	COMPANY	Field	JUL,14	AUG,14	Sep ,14	Oct,14	Nov,14	Dec,14	Jan,15	Feb,15	Mar,15	Cummulative Total from July 2014
PUNJAB												
1	OGDCL	DAKHNI	1252.09	1202.51	677.66	597.15	907.65	1092.85	1055.19	981.60	1026.19	8792.89
2		BAHU	652.20	601.63	486.97	447.12	415.00	365.03	340.12	308.76	326.45	3943.28
3		FIMKASSAR	3.41	3.41	3.30	3.41	3.30	3.29	3.26	2.94	3.26	29.58
4		DHODAK	125.70	118.50	105.00	114.30	111.00	114.70	114.70	103.60	114.70	1022.20
5		KAL	2.26	2.10	2.10	1.00	0.00	0.00	0.00	0.00	0.00	7.46
6		MISSAKISWAL	3.62	3.61	3.38	4.85	11.74	5.91	3.35	2.89	3.14	42.49
7		NANDPUR/PANJPIR	267.62	260.55	255.97	262.16	172.55	266.40	278.60	254.58	286.24	2304.67
8		RAJIN	23.98	23.10	19.67	20.16	18.34	20.07	21.79	20.66	23.20	190.97
9		SOGHRI	0	0	0	0	0	0	0	0	111.69	111.69
10		TOOT	25.13	24.11	23.53	23.85	20.84	24.81	24.87	23.84	26.05	217.03
11		SADKAL	52.62	53.68	50.22	45.17	50.07	52.92	54.27	49.22	55.15	463.32
		SUB TOTAL	2408.63	2293.20	1627.80	1519.17	1710.49	1945.98	1896.15	1748.09	1976.07	17125.58
12	OPL	DHURNAL	16.36	14.07	14.37	14.03	13.54	13.82	13.12	11.14	12.89	123.34
13		RATANA	297.91	284.38	264.00	258.79	236.72	226.85	206.23	173.55	172.04	2120.47
		SUB TOTAL	314.27	298.45	278.37	272.82	250.26	240.67	219.35	184.69	184.93	2243.81
14	POL	BALKASSAR	1.42	1.75	1.86	1.95	2.00	2.20	2.01	1.89	2.10	17.18
15		BELA	39.66	13.70	9.23	0.00	0.00	0.00	0.00	0.00	0.00	62.59
16		DHULIAN	72.85	72.85	61.86	72.85	70.24	72.77	72.46	65.80	72.78	634.46
17		MEYAL	83.68	83.76	71.82	84.66	82.18	85.38	83.77	75.32	83.01	733.58
18		PARIWALI	202.49	202.66	187.46	203.32	182.61	182.02	182.80	164.94	181.94	1690.24
19		PINDORI	20.96	19.96	18.44	24.10	32.24	26.04	20.44	21.14	21.47	204.79
20		TURKWAL	1.55	1.55	1.50	1.55	1.50	1.55	1.55	1.40	1.55	13.70
		SUB TOTAL	422.61	396.23	352.17	388.43	370.77	369.96	363.03	330.49	362.85	3356.54
21	PPL	ADHI	1291.49	1293.51	934.35	1315.00	1284.00	1336.48	1330.22	1183.00	1326.98	11295.03
		SUB TOTAL	1291.49	1293.51	934.35	1315.00	1284.00	1336.48	1330.22	1183.00	1326.98	11295.03
22	MPCL	HALINI	0.00	21.97	27.10	32.95	37.01	39.96	38.01	25.98	24.50	247.48
		SUB TOTAL	0.00	21.97	27.10	32.95	37.01	39.96	38.01	25.98	24.50	247.48
23	DEWAN	RODHO(SALSABIL)	517.79	503.01	485.77	487.84	461.09	456.89	446.10	412.59	448.87	4219.95
		SUB TOTAL	517.79	503.01	485.77	487.84	461.09	456.89	446.10	412.59	448.87	4219.95
		TOTAL	4954.79	4806.37	3705.56	4016.21	4113.62	4389.94	4292.86	3884.84	4324.20	38488.39
SINDH												
1	BHP	ZAMZAMA	6423.00	6209.00	5550.00	6229.00	5924.00	5537.00	5530.00	4716.00	5029.00	51147.00
		SUB TOTAL	6423.00	6209.00	5550.00	6229.00	5924.00	5537.00	5530.00	4716.00	5029.00	51147.00
2	UEPL	ALI	86.53	87.62	82.92	85.28	84.11	86.35	85.17	74.92	82.18	755.08
3		AASSU	14.66	13.28	13.62	12.88	13.24	17.54	14.82	15.15	20.85	136.04
4		BHATTI/NAKURJI	24.22	22.44	22.11	22.18	20.68	22.42	28.05	31.63	25.12	218.85
5		BAQAR DEEP	0.31	0.00	0.00	0.00	0.00	0.00	0.00	0.00	0.00	0.31
6		BUKHARI DEEP	60.64	56.61	40.51	42.77	37.89	36.75	35.73	28.83	25.57	365.30
7		BACHAL	9.93	5.31	6.71	7.75	8.74	6.21	3.49	2.06	3.10	53.30
8		BAKSH DEEP	638.68	687.12	550.56	447.44	405.68	357.43	358.20	319.56	327.49	4092.16
9		BIJORO	1.89	1.89	1.52	1.39	1.27	1.11	0.96	0.72	0.98	11.73
10		DABHI SOUTH	8.82	11.35	15.74	18.23	17.98	14.12	13.81	10.41	17.41	127.87
11		DABHI NORTH	2.07	2.28	1.95	0.89	1.89	1.65	1.65	0.77	0.26	13.41
12		DHANI	0.00	0.00	0.84	12.52	14.96	9.25	3.56	3.43	4.23	48.79
13		DUPHRI	57.05	69.03	62.91	60.80	55.75	53.62	44.48	29.17	20.88	453.69
14		FATEH SHAH NORTH	40.38	35.15	30.64	27.17	22.51	15.77	22.09	16.19	6.28	216.18
15		GHUNGRO	2.41	1.29	3.05	3.29	2.75	2.67	2.62	2.24	2.55	22.87
16		GHARO	0.75	0.98	0.75	0.84	0.86	0.85	0.82	0.76	0.83	7.44
17		GOLARCHI	12.46	12.67	12.26	13.09	12.09	12.25	8.28	8.73	8.09	99.92
18		HALIPOTA	19.87	16.53	19.96	21.67	20.39	17.51	9.18	8.10	6.70	139.91
19		HAIDER DEEP	3.19	0.65	8.19	0.00	7.20	6.95	3.18	6.00	2.61	37.97
20		JABO	11.67	11.34	12.78	11.01	8.41	9.12	8.38	7.45	8.10	88.26

Contd.

3.2 Production of Natural Gas

(MCFT)

S. NO	COMPANY	Field	JUL,14	AUG,14	Sep ,14	Oct,14	Nov,14	Dec,14	Jan,15	Feb,15	Mar,15	Cummulative Total from July 2014
21		JARAR DEEP	290.90	290.04	280.81	288.27	263.67	296.78	417.38	377.35	421.92	2927.12
22		JHABERI SOUTH	1.83	1.70	1.32	1.25	0.97	0.93	1.05	0.87	1.19	11.11
23		JOGWANI	50.67	41.58	33.99	32.54	27.04	21.03	21.44	21.77	18.81	268.87
24		JAGIR	1.18	1.10	0.96	1.45	1.33	1.27	1.56	1.50	1.85	12.20
25		JALAL	0.00	0.04	0.00	0.00	0.00	0.00	0.00	0.00	0.00	0.04
26		KATO	2.53	1.87	0.91	0.82	0.59	0.51	0.54	0.56	0.96	9.29
27		KAMAL NORTH -1	38.34	32.83	27.96	31.45	30.70	44.00	45.07	41.04	47.90	Contd.
28		KAUSAR	80.31	75.01	75.29	75.50	75.79	83.27	74.37	55.85	59.96	655.35
29		KHASKHELI	6.60	6.20	5.98	6.58	6.48	6.93	6.72	5.59	6.36	57.44
30		KHASKHELI DOWN THROWN	0.66	0.65	0.46	0.45	0.44	0.50	0.71	0.62	0.70	5.19
31		KHOREWAH	212.78	214.17	186.69	204.58	193.36	182.92	176.05	174.79	191.26	1736.60
32		KHOREWAH DEEP	24.66	14.30	22.57	29.07	22.85	21.48	15.16	8.34	0.50	158.93
33		KOLI	5.33	0.64	6.11	8.32	7.34	4.94	3.84	7.72	6.74	50.98
34		KORAI	0.00	0.00	0.00	0.00	204.24	822.27	931.36	789.41	750.04	3497.32
35		LAGHARI	5.02	5.28	5.07	5.16	4.95	4.61	4.33	3.45	2.62	40.49
36		LODANO	53.75	52.33	40.92	35.47	30.68	23.55	19.80	20.73	23.72	300.95
37		LODANO DEEP	41.64	27.19	23.19	25.83	22.24	22.20	15.39	13.92	15.56	207.16
38		LIARI	3619.00	0.00	0.00	0.00	0.00	0.00	0.00	0.00	0.00	3619.00
39		LIARI DEEP	0.00	1.04	0.00	0.00	0.00	0.00	14.37	0.00	11.18	26.59
40		LIMU							0.00	101.79	171.17	272.96
41		MAKHDUM PUR	24.93	26.94	26.24	34.36	37.03	27.01	29.95	24.69	17.45	248.60
42		MAKHDUM PUR DEEP	7.75	8.28	6.88	5.57	5.04	6.07	6.08	6.64	4.88	57.19
43		MAZARI	5.26	7.77	6.32	3.24	8.77	5.83	7.61	3.27	4.96	53.03
44		MATLI	3.18	3.21	0.00	0.00	0.00	0.00	0.00	4.68	2.68	13.75
45		MALAH	0.30	0.02	0.00	0.00	0.00	0.00	0.00	0.00	0.00	0.32
46		MEWA	11.47	11.35	6.18	8.13	6.38	2.54	0.00	0.00	0.00	46.05
47		MEYUN ISMAIL DEEP	25.24	24.10	22.15	22.80	18.07	10.74	11.70	11.23	19.09	165.12
48		MISSRI	3.72	3.65	3.35	3.64	3.49	3.65	3.60	3.50	4.42	33.02
49		MOHANO	1.27	1.23	1.23	1.27	1.12	1.04	1.25	1.05	1.28	10.74
50		MUBAN	1.89	2.48	2.48	3.26	2.68	3.08	2.82	2.57	2.17	23.43
51		MURID	28.79	22.30	15.00	11.97	9.50	8.82	8.45	8.02	8.96	121.81
52		NAIMAT BASAL	157.45	133.85	132.76	122.95	118.54	83.72	190.44	174.16	162.36	1276.23
53		NAIMAT WEST	1416.54	1746.97	1464.45	1218.48	964.73	1076.27	1166.55	1127.27	1336.18	11517.44
54		NANDO	33.63	31.48	17.31	15.13	14.48	14.72	13.25	9.52	7.04	156.56
55		NURPUR DEEP	36.98	34.76	31.47	36.14	33.98	32.25	30.06	28.28	29.87	293.79
56		NORTH AKRI	0.83	0.80	0.79	0.87	0.81	0.76	0.64	0.46	0.26	6.22
57		PANIRO	4.45	3.72	3.82	3.42	3.77	4.57	4.54	3.37	2.38	34.04
58		PIARO DEEP	26.50	24.93	21.73	21.68	16.78	17.18	16.21	11.98	12.12	169.11
59		PIR	0.00	0.03	0.06	0.08	0.00	0.21	0.00	0.00	0.00	0.38
60		QASIM DEEP	145.03	147.30	154.66	147.14	142.87	142.27	136.46	116.71	121.38	1253.82
61		RAHIM NORTH	108.77	108.34	120.62	124.41	122.21	118.89	123.19	101.78	115.93	1044.14
62		RAJANI	0.00	0.00	0.00	0.00	0.00	5.08	0.00	0.00	0.00	5.08
63		RAGNI DEEP	18.07	18.80	18.96	19.83	19.27	19.83	20.06	17.89	19.81	172.52
64		SALEH	0.00	0.00	0.00	32.25	24.95	18.40	18.68	23.25	62.50	180.03
65		SAKHI DEEP	31.61	31.80	29.70	31.53	22.73	24.34	23.62	22.51	28.83	246.67
66		SAKHI SOUTH DEEP	26.00	22.16	12.95	9.67	5.81	5.28	6.63	5.47	4.59	98.56
67		SONRO	33.02	25.97	27.25	36.35	55.44	57.59	54.66	47.95	45.82	384.05
68		SOUTH MAZARI	6.46	9.01	6.70	3.34	6.40	5.06	7.98	3.43	5.12	53.50
69		SOUTH MAZARI DEEP	114.18	85.09	36.50	8.85	17.21	22.69	23.75	22.09	28.05	358.41
70		SOHRAB DEEP	1197.01	1680.71	3641.68	4484.43	5011.13	4771.23	4293.57	3558.97	3739.42	32378.15
71		SUMAR DEEP	684.03	636.07	508.11	407.32	302.89	344.11	309.55	254.84	213.52	3660.44
72		BUZDAR SOUTH	6.54	6.64	6.99	8.01	7.68	6.56	7.12	2.83	0.00	52.37

Contd.

3.2 Production of Natural Gas

(MCFT)

S. NO	COMPANY	Field	JUL,14	AUG,14	Sep ,14	Oct,14	Nov,14	Dec,14	Jan,15	Feb,15	Mar,15	Cummulative Total from July 2014
73		BUZDAR SOUTH DEEP	344.82	396.79	388.14	375.71	322.72	287.21	318.30	274.95	300.49	3009.13
74		SHEIKHANO	8.47	5.09	6.65	8.61	6.89	4.48	4.66	22.06	23.02	89.93
75		SHEIKHANO DEEP	3.45	2.15	1.40	1.75	0.85	0.43	0.44	0.38	0.41	11.26
76		SUTIARI DEEP	1134.77	797.19	131.45	358.61	701.10	1009.99	1249.12	1026.30	969.95	7378.48
77		SUHRAT	0.00	15.35	61.90	11.21	19.75	0.99	47.18	38.81	36.03	231.22
78		TANDO GHULAM ALI	61.48	65.97	62.65	62.18	58.25	58.07	57.80	52.34	55.05	533.79
79		TANGRI	2.55	2.45	2.26	2.33	2.19	1.89	1.89	1.75	2.04	Contd.
80		TANGRI DEEP	55.64	52.29	32.53	45.58	42.05	10.36	32.53	41.27	28.44	340.69
81		TAJEDI	0.41	0.37	0.36	0.17		0.15	0.27	0.23	0.14	2.10
82		THEBO	129.85	101.82	106.97	118.58	97.43	94.76	105.29	79.61	79.58	913.89
83		TURK	54.39	51.47	52.45	49.38	47.76	35.63	48.91	47.09	54.04	441.12
84		TURK DEEP	307.89	292.44	270.46	287.09	285.62	332.31	324.20	288.25	299.14	2687.40
85		UMER	0.00	0.00	0.00	0.00	0.00	0.00	0.00	0.00	31.88	31.88
86		USMAN	114.13	111.13	110.99	116.32	114.83	124.78	115.31	92.16	99.69	999.34
87		ZAUR	17.90	19.59	18.82	17.55	10.82	4.36	5.35	10.56	18.36	123.31
88		ZAUR DEEP	5.19	6.44	6.13	5.39	4.44	3.76	4.07	3.63	3.25	42.30
		SUB TOTAL	11832.57	8581.81	9178.75	9822.52	10327.53	11017.72	11227.35	9769.22	10298.25	92055.72
89	ENI(PAK)	BHIT	10068.00	9765.00	9366.00	9223.00	6205.21	6303.48	6451.31	5964.21	6687.09	70033.30
90		BADHRA	0.00	0.00	0.00	0.00	2398.83	3254.47	4345.41	4100.46	4338.05	18437.22
91		LUNDALI	45.00	0.00	0.00	0.00	0.00	0.00	0.00	0.00	0.00	45.00
92		KADANWARI	4837.00	4478.00	3923.00	4484.00	3210.36	3160.71	2441.26	2121.93	2659.33	31315.59
		SUB TOTAL	14950.00	14243.00	13289.00	13707.00	11814.40	12718.66	13237.98	12186.60	13684.47	119831.11
93	MPCL	KOONJ-1A	47.58	47.39	43.98	43.35	44.35	44.54	43.35	39.25	42.71	396.50
94		SUJAWAL	304.85	308.39	287.98	289.57	275.98	302.98	312.23	337.08	374.92	2793.98
95		ZARGHUN SOUTH	0.00	0.00	0.00	167.72	0.00	0.00	0.00	0.00		167.72
96		MARI	18989.32	18991.40	17100.53	18361.90	18063.41	18147.08	18280.87	15854.83	18484.10	162273.44
		SUB TOTAL	19341.75	19347.18	17432.49	18862.54	18383.74	18494.60	18636.45	16231.16	18901.73	165631.64
97	OGDCL	BOBI	534.30	524.10	389.50	410.93	480.00	478.60	477.40	404.80	411.40	4111.03
98		BALUCH	48.45	42.23	23.01	43.56	54.62	22.03	0.00	0.00	0.00	233.90
99		CHAK 2	258.29	263.90	168.73	251.10	244.58	257.67	226.25	157.48	46.45	1874.45
100		GOPANG	12.00	12.00	8.00	4.00	2.42	0.00	0.00	0.00	0.00	38.42
101		CHAK 66NE	0.00	0.00	0.00	0.00	0.00	138.83	230.60	131.78	53.62	554.83
102		CHAK 63									94.61	94.61
103		HAKEEM DAHO									209.07	209.07
104		DACHRAPUR	357.89	358.80	347.14	360.38	336.67	323.03	312.80	275.72	299.74	2972.17
105		CHAK 7A	18.60	18.60	37.91	37.82	36.60	37.38	37.82	31.20	10.27	266.20
106		JAKHRO	136.79	141.20	77.40	137.50	125.45	137.30	136.04	124.91	144.65	1161.24
107		NUR BAGHLA	196.58	198.48	180.50	176.88	169.90	170.58	168.68	146.14	144.78	1552.52
108		NIM	0.00	0.00	0.00	0.00	0.00	8.42	63.31	52.02	53.03	176.78
109		KUNNAR	453.13	442.99	454.47	528.51	560.72	583.80	571.72	510.72	561.95	4668.01
110		KUNNAR PASAKHI DEEP	3769.72	3735.71	3096.36	3512.55	3420.36	3549.32	3453.08	3191.20	3454.82	31183.12
111		SARI HUNDI	56.82	51.31	36.23	44.59	59.14	60.36	56.88	42.88	50.89	459.10
112		PAKHRO	4.59	0.00	2.96	20.72	12.98	0.00	0.00	0.00	0.00	41.25
113		QADIRPUR	14425.66	14151.23	13679.33	11355.94	13175.66	13413.74	13219.18	11951.70	13147.82	118520.26
114		PASAKHI	20.62	20.62	19.95	20.62	19.95	20.72	20.62	18.62	20.58	182.30
115		MARU-RETI	383.13	371.05	349.00	352.23	333.39	339.05	335.06	298.25	331.30	3092.46
		SUB TOTAL	20676.57	20332.22	18870.49	17257.33	19032.44	19540.83	19309.44	17337.42	19034.98	171391.72
116	OMV	MIANO	2089.00	2056.00	1927.53	2079.00	1984.00	1992.00	1984.00	1697.00	1939.00	17747.53
117		LATIF	3006.00	3150.00	2979.20	2896.00	3153.00	3718.00	3652.00	3072.00	3295.00	28921.20
118		SAWAN	0.00	3395.00	3210.10	3465.00	3259.00	3278.00	3148.00	2824.00	3044.00	25623.10
119		TAJJAL	224.00	224.00	207.60	208.00	143.00	203.00	238.00	182.00	217.00	1846.60
		SUB TOTAL	5319.00	8825.00	8324.43	8648.00	8539.00	9191.00	9022.00	7775.00	8495.00	74138.43

Contd.

3.2 Production of Natural Gas

(MCFT)

S. NO	COMPANY	Field	JUL,14	AUG,14	Sep ,14	Oct,14	Nov,14	Dec,14	Jan,15	Feb,15	Mar,15	Cummulative Total from July 2014
120	PPL	CHACHAR	27.00	26.93	17.00	10.00	16.00	39.22	70.54	105.00	108.74	420.43
121		ADAM	357.00	361.82	282.00	348.00	340.00	347.65	348.99	312.00	352.27	3049.73
122		KANDHKOT	5423.00	5226.81	4526.00	4304.00	4372.00	4760.79	4888.66	4546.00	5232.48	43279.74
123		MAZRANI	158.00	155.71	150.00	151.00	145.00	145.84	148.83	132.00	143.69	1330.07
		SUB TOTAL	5965.00	5771.27	4975.00	4813.00	4873.00	5293.50	5457.02	5095.00	5837.18	48079.97
124	PEL	BADAR	384.85	383.93	345.94	382.46	374.85	383.92	381.87	342.78	344.57	3325.17
125		BLOCK-22	187.58	187.84	152.25	130.42	142.51	144.06	229.22	234.49	264.66	1673.03
		SUB TOTAL	572.43	571.77	498.19	512.88	517.36	527.98	611.09	577.27	609.23	4998.20
126	HYCARBEX	HASEEB	359.11	270.37	141.25	94.19	147.51	128.42	78.65	47.83	15.06	1282.39
		SUB TOTAL	359.11	270.37	141.25	94.19	147.51	128.42	78.65	47.83	15.06	1282.39
127	POGC	REHMAN	313.24	312.12	300.66	317.84	293.42	301.20	299.22	265.85	293.64	2697.19
		SUB TOTAL	313.24	312.12	300.66	317.84	293.42	301.20	299.22	265.85	293.64	2697.19
128	OMV MAURICE	SAQIB	157.98	152.45	139.42	135.88	140.00	138.92	129.87	59.87	135.24	1189.63
129		MEHAR	970.91	1009.04	1067.59	1119.87	978.99	944.53	902.83	815.69	788.81	8598.26
		SUB TOTAL	1128.89	1161.49	1207.01	1255.75	1118.99	1083.45	1032.70	875.56	924.05	9787.89
		TOTAL	86881.56	85625.23	79767.27	81520.05	80971.39	83834.36	84441.90	74876.91	83122.59	741041.26
BALOCHISTAN												
1	OGDCL	LOTI	714.37	715.75	675.61	688.58	650.95	672.87	645.63	563.95	632.63	5960.34
2		PIRKOH	443.20	424.14	438.95	423.25	435.40	501.10	477.00	408.00	462.00	4013.04
3		UCH	11912.40	11435.00	11720.50	7748.60	11081.50	12135.70	10474.70	7282.40	10007.50	93798.30
		SUB TOTAL	13069.97	12574.89	12835.06	8860.43	12167.85	13309.67	11597.33	8254.35	11102.13	103771.68
4	MPCL	ZARGHUM SOUTH			0.00	0.00	456.69	214.56	361.21	407.48	441.05	1880.99
		SUB TOTAL	0.00	0.00	0.00	0.00	456.69	214.56	361.21	407.48	441.05	1880.99
5	PPL	SUI	13105.00	13081.27	12639.00	13057.00	12656.00	11848.26	13333.15	11927.00	13080.03	114726.71
		SUB TOTAL	13105.00	13081.27	12639.00	13057.00	12656.00	11848.26	13333.15	11927.00	13080.03	114726.71
		TOTAL	26174.97	25656.16	25474.06	21917.43	25280.54	25372.49	25291.69	20588.83	24623.21	220379.38
K.P.K												
1	OGDCL	CHANDA	127.65	127.98	115.28	121.40	132.00	116.61	116.32	102.43	108.71	1068.38
2		NASHPA	2253.35	2225.12	2200.60	2472.40	2497.32	2609.70	2602.65	2339.34	2584.51	21784.99
3		MELA	314.14	317.23	327.09	323.53	312.14	311.47	328.38	275.57	294.06	2803.61
		SUB TOTAL	2695.14	2670.33	2642.97	2917.33	2941.46	3037.78	3047.35	2717.34	2987.28	25656.98
4	MOL	MAKORI	86.60	86.23	69.58	62.75	61.37	62.90	64.31	58.73	60.76	613.23
5		MAKORI EAST	1817.07	1700.48	1959.65	1662.00	1990.14	2010.28	2155.71	1960.86	2040.98	17297.17
6		MAMIKHEL	1089.01	1091.44	1160.20	989.46	1004.59	1046.42	1035.00	959.16	1051.42	9426.70
7		MANZALAI	1964.34	1957.21	1792.75	2263.49	2408.22	2348.83	2284.00	1962.63	2161.40	19142.87
8		MARAMZAI	3170.23	3212.94	3049.18	3046.82	2846.86	2940.30	2969.68	2674.23	2911.47	26821.71
		SUB TOTAL	8127.25	8048.30	8031.36	8024.52	8311.18	8408.73	8508.70	7615.61	8226.03	73301.68
		TOTAL	10822.39	10718.63	10674.33	10941.85	11252.64	11446.51	11556.05	10332.95	11213.31	98958.66
		GRAND TOTAL	128833.71	126806.39	119621.22	118395.54	121618.19	125043.30	125582.50	109683.53	123283.31	1098867.69

3.3 Company wise Production of Crude Oil and Natural Gas for the month of March,2015

Name of Company	Crude Oil (US Barrel)	Number of Oil Fields	% Share in Total Production	Natural Gas (MCFt)	Number of Gas Fields	% Share in Total Production
OGDCL	1297852	35	44.06	35100.46	32	28.47
PPL	203806	5	6.92	20244.19	6	16.42
MPCL	70316	5	2.39	19367.28	5	15.71
UEPL	603398	67	20.49	10298.25	79	8.35
OMV	2514	2	0.09	8495	4	6.89
BHP	23642	1	0.80	5029	1	4.08
Eni(Pak)	14956	3	0.51	13684.47	3	11.10
OMV Maurice	56268	2	1.91	924.05	2	0.75
OPL	14370	2	0.49	184.93	2	0.15
POL	53185	9	1.81	362.85	6	0.29
Dewan	3234	1	0.11	448.87	1	0.36
MOL	601917	5	20.44	8226.03	5	6.67
Hycarbex	-			15.06	1	0.01
POGC	-			293.64	1	0.24
PEL	-			609.23	2	0.49
Total	2945458	137	100.00	123283.31	150	100.00

3.4 Province wise Production of Crude Oil and Natural Gas for the month of March,2015

Province	Crude Oil (US Barrel)	Number of Oil Fields	Natural Gas (MCFt)	Number of Gas Fields
Punjab	437460	25	4324.2	21
Sindh	1140739	101	83122.59	116
KPK	1363287	8	11213.31	8
Balochistan	3972	3	24623.21	5
Total	2945458	137	123283.31	150

Source: Directorate General of Petroleum concession
M/O Petroleum & Natural Resources Islamabad

3.5 Production Of Crude Oil, Natural Gas And Electricity

Year / Month	Crude Oil (000 Barrels)	Natural Gas (MCFT)	Total (Elec. Gen. Mn.Kwh)	Hydel	Thermal	Nuclear	
2009-10	23706	1482846	94222	27927	63504	2791	
2010-11	24041	1471590	86873	31781	52376	2716	
2011-12	24573	1558960	67272	28431	53571	5270	
2012-13	27841	1505839	86190	29687	51950	4553	
2013-14	31585	149368	101524	31698	64924	4902	
2014	Jul	2965	128833	11016*	3807	6789	420
	Aug	2947	126806	10909*	4196	6202	511
	Sep	2770	119621	9476*	3505	5478	493
	Oct	2929	118396	8658*	3187	5169	302
	Nov	2971	121618	7008*	2882	3627	499
	Dec	3017	125043	6709*	1894	4370	445
2015	Jan	2952	125583	6067*	803	4861	403
	Feb	2674	109684	6255*	1935	3841	479
	Mar	2945	123283	6806*	1336	4936	534

*= Provisional
r = Revised

Source i) Directorate General of Petroleum concession
M/O Petroleum & Natural Resources Islamabad
ii) Electricity Generating Establishments

3.6 Mineral Production

(Thousand Tonnes)

Year / Month	Marble	Arg Clay	Silica Sand	Gypsum	Lime Stone	Ordinary Stone(MT)	Rock Salt	Coal	Copper (MT)	Copper Blister (MT)	
2009-10	1065	4304	411	854	37137	6715	1944	3536	-	18121	
2010-11	1133	4484	301	885	32021	6685	1954	3292	-	15672	
2011-12	1751	4562	270	1260	35016	6540	2136	3179	-	17931	
2012-13	2360	4513	356	1250	38932	4890	2160	2813	-	12285	
2013-14	2591	4935	268	1322	36460	2895	2220	3140	430	8933	
2014	Jul	119	229	17	143	3001	260	195	189	-	2231
	Aug	170	297	11	113	2795	260	142	182	-	2155
	Sep	227	480	12	141	3042	200	202	284	-	87
	Oct	181	487	15	103	3302	260	144	176	-	-
	Nov	266*	536	21	113	3532*	205	196	294*	-	-
	Dec	201*	326	27	112	3167*	160r	214	266*	-	-
2015	Jan	138*	283	27	105	3153*	150	209	286*	52	-
	Feb	117*	331	39	118	3148*	160	139	259*	-	-
	Mar	371*	633	27	86	3642*	150	119	261*		275443

*= Provisional
r=Revised

Source: Provincial Directorates of Mines & Minerals Punjab,
Sindh, KPK, Balochistan & FATA.

3.6 Mineral Production

(Tonnes)											
Year / Month	Iron ore	Bauxite	Barytes	Bentonite	Celestite	China Clay	Chalk	Chromite	Dolomite	Laterite	
2009-10	447541	9031	57166	34596	160	22769	2939	257148	130408	181046	
2010-11	329100	9033	31836	30840	-	16055	1100	148034	240111	298994	
2011-12	384893	30223	48510	16520	-	21555	2749	179203	198392	293625	
2012-13	408604	25288	118471	26077	-	22917	810	136443	335819	328067	
2013-14	192749	31156	132379	40650	-	16191	1005	83507	673042	380166	
2014	Jul	35518	1303	2226	2208	-	772	-	9205	75120	27199
	Aug	25058	636	50	2648	-	911	-	7064	8567	55673
	Sep	38635	539	29354r	3204	-	863	200	8743	12521	28785
	Oct	24070	4671	11636	3523	-	660	100	5528	13128	24774
	Nov	28090	3367	800	1615	-	2590	109	7064*	38426	24467r
	Dec	22057	1060	22583	1585	-	973	106	4323*	26521	36880
2015	Jan	37690	2603	28134	1437	-	2348	-	12010*	6882	26340
	Feb	32358	1930	9784	1286	-	3088	-	9131*	7289	27368
	Mar	13701	2605	3699	1753	-	773	-	5647*	7660	30460

*= Provisional
r=Revised
-- Not Reported

Source: Provincial Directorates of Mines & Minerals Punjab,
Sindh, KPK, Balochistan & FATA.

3.6 Mineral Production

Year / Month	Feldspar	Fire Clay	Flourite	Fullers Earth	Magnesite	Magnese	Ocher	Ord Sand/Bajri Sand	Soap Stone	Sulphur	
2009-10	54198	329055	290	11219	5159	1655	55352	-	53991	26641	
2010-11	23254	274042	3156	4180	4908	785	36078	-	47561	27645	
2011-12	53235	408187	6859	6906	5444	345	42107	-	55515	25560	
2012-13	38218	454645	13344	4259	6705	290	37769	2141	93214	20610	
2013-14	81858	458037	7500	6397	3725	3945	32634	3500	72234	35672	
2014	Jul	3834	36148	537	1966	224	-	2036	-	11214	3125
	Aug	3048	23310	648	2326	210	400	403	-	7955	3018
	Sep	2348	32292	809	442	266	780	402	-	7552	1723
	Oct	6092	29342	443	311	1024	320	3424	-	4974	81
	Nov	4199	36603	626*	491	1059	380	2843	1745	9458*	251
	Dec	1692	31665	638*	675	160	950	2482	745	7562*	2137
2015	Jan	3254	30851	888*	767	240	680	2938	-	6510*	2265
	Feb	2500	33344	817*	821	256	300	5985	-	8148*	2157
	Mar	1159	27704	947*	897	320	200	3143	-	3574*	2356

*= Provisional
 -= Not Reported

Source: Provincial Directorates of Mines & Minerals Punjab,
 Sindh, KPK, Balochistan & FATA.

4. HEALTH

4.1(a) Monthly Immunization Coverage Number of doses administered (0-11 months)children during 2015

Month(s)	BCG	OPV-0	OPV-1	OPV-2	OPV-3	Pentava- lent-1	Pentava- lent-2	Pentava- lent-3	Pneumo-1	Pneumo-2	Pneumo-3	Measles-1
Jan	492,088	399,360	497,739	462,067	450,975	496,658	461,981	450,849	483,497	450,312	439,866	403,246
Feb	291,415	342,850	462,762	431,138	423,328	462,726	431,054	422,711	456,096	425,168	416,810	302,349
Mar	494,778	397,446	492,141	463,689	448,364	491,239	463,038	448,222	482,756	457,041	444,869	448,543
Apr												
May												
Jun												
Jul												
Aug												
Sep												
Oct												
Nov												
Dec												
Total	1,278,281	1,139,656	1,452,642	1,356,894	1,322,667	1,450,623	1,356,073	1,321,782	1,422,349	1,332,521	1,301,545	1,154,138

Source : National Institute of Health, Islamabad.

4.1(b) Monthly Immunization Coverage
Number of doses administered (12-23 Months) children during 2015

MONTH	BCG	OPV-1	OPV-2	OPV-3	Pentavalent-1	Pentavalent-2	Pentavalent-3	Pneumo-1	Pneumo-2	Pneumo-3	Measles-2
Jan	1,152	933	824	709	1,786	790	673				340,489
Feb	480	1,722	988	821	1,722	988	821				245,220
Mar	2,212	1,148	899	872	1,146	899	785	54	49	33	388,593
Apr											
May											
Jun											
Jul											
Aug											
Sep											
Oct											
Nov											
Dec											
Total	3,844	3,803	2,711	2,402	4,654	2,677	2,279	54	49	33	974,302

BCG = Bacillus of Chalmette and Guerin
 OPV = Oral Polio Vaccine

Source : National Institute of Health, Islamabad.

**4.1(c) Monthly Immunization Coverage
Number of TT doses administered to women during 2015**

MONTH	Pregnant Women					Childbearing age women				
	TT1	TT2	TT3	TT4	TT5	TT1	TT2	TT3	TT4	TT5
Jan	348,520	248,486	25,180	6,731	3,945	26,610	20,013	13,693	4,122	2,028
Feb	341,561	269,748	25,680	7,319	4,358	28,013	19,047	12,303	4,012	1,923
Mar	376,362	307,591	28,381	7,924	5,444	31,565	22,615	12,969	4,213	2,150
Apr										
May										
Jun										
Jul										
Aug										
Sep										
Oct										
Nov										
Dec										
Total	1,066,443	825,825	79,241	21,974	13,747	86,188	61,675	38,965	12,347	6,101

TT = Tetanus Toxioid

Source : National Institute of Health, Islamabad.

4.2 Monthly Report on HIV Treatment Centres January, 2015

S. No	Centre Name	Male		Female		Children		Transgender		Total	Total on ART
		Total	On ART	Total	On ART	Total	On ART	Total	On ART		
Federal											
1	PIMS, Islamabad	1652	714	306	166	31	11	3	3	1992	894
Punjab											
2	Mayo Hospital, Lahore	390	177	59	37	6	1	13	2	468	217
3	Services Hospital, Lahore	251	156	86	64	32	8	1	1	370	229
4	Peaditric Unit, Services Hospital, Lahore	0	0	0	0	179	90	0	0	179	90
5	Shaukat Khanum Hospital, Lahore	225	206	165	143	16	1	0	0	406	350
6	Jinnah Hospital, Lahore	754	373	223	129	30	16	0	0	1007	518
7	DHQ Hospital, Sargodha	389	72	41	16	5	1	0	0	435	89
8	DHQ Hospital, D.G Khan	787	510	215	141	25	7	1	1	1028	659
9	Allied Hospital, Faisalabad	501	346	41	30	0	0	0	0	542	376
10	Aziz Bhatti Hospital, Gujrat	420	276	242	180	0	0	0	0	662	456
Sindh											
11	Civil Hospital, Karachi	2345	757	223	153	27	0	32	12	2627	922
12	Peaditric Unit, Civil Hospital, Karachi	0	0	0	0	37	21	0	0	37	21
13	Indus Hospital, Karachi	297	153	78	40	0	0	0	0	375	193
14	Aga Khan Hospital, Karachi	0	0	0	0	29	24	0	0	29	24
15	Chandka Medical College Hospital, Larkana	612	311	120	74	14	4	0	0	746	389
Khyber Pakhtunkhwa											
16	Hayatabad Medical Complex, Peshawar	1144	838	374	281	69	30	0	0	1587	1149
17	KDA Hospital, Kohat	171	115	82	61	14	9	0	0	267	185
Balochistan											
18	Bolan Medical Complex, Quetta	207	111	41	29	16	8	0	0	264	148
Total		10145	5115	2296	1544	530	231	50	19	13021	6909

Source:- National Aids Control Programme, NIH, Islamabad.

4.3(a) Register Veterinary Medical Practitioner With PVMC- 2015

RVMP Registration for the year of 2015	Male	Female	D.V.M	M.Sc	M.Phil	Ph.D	Total
Jan	185	17	202	Nil	Nil	Nil	202
Feb	311	6	317	Nil	Nil	Nil	317
Mar	59	5	64	Nil	Nil	Nil	64
Apr							
May							
Jun							
Jul							
Aug							
Sep							
Oct							
Nov							
Dec							
Total	555	28	583	Nil	Nil	Nil	583

Total RVMP Registered since 1st January 2015 to 31st March 2015=583
 Total RVMP Registered since 30th May 2000 to 31st March 2015= 9394

Source:- Pakistan Veterinary Medical Council, Islamabad.

4.3(b) Registered Animal Husbandry Graduate With PVMC- 2015

RVMP Registration for the year of 2015	Male	Female	B.Sc. (Hons) A.H	M.Sc.	Ph.D	Total
Jan	Nil	Nil	Nil	Nil	Nil	Nil
Feb	2	Nil	1	1	Nil	2
Mar	Nil	Nil	Nil	Nil	Nil	Nil
Apr						
May						
Jun						
Jul						
Aug						
Sep						
Oct						
Nov						
Dec						
Total	2	Nil	1	1	Nil	2

Total RAHG Registered since 1st January 2015 to 31st March 2015=02
 Total RAHG Registered since 30th May 2000 31st March 2015= 477

Source:- Pakistan Veterinary Medical Council, Islamabad.

4.4 Tuberculosis Report (FTI) (Jan - Mar, 2015)

Provinces/Regions	TB Cases NSS+	CDR SS+**	TB All Types			CDR Total	% Treatment Success Rate* (TSR)
			Male	Female	Total		
Punjab	20382	57	24655	24445	49100	73	NA
Sindh	6853	46	7071	6887	13958	53	NA
K.P.K	4114	46	4868	5555	10423	62	NA
Balochistan	826	24	817	1096	1913	30	NA
F.A.T.A	281	18	358	422	780	28	NA
Gilgit Baltistan	40	9	166	228	394	50	NA
AJK	470	30	629	654	1283	45	NA
ICT	84	21	190	184	374	52	NA
Pakistan	33050	45	38754	39471	78225	57	NA

CDR : Case Deduction Rate

Source: National TB Control Programme NIH, Islamabad.

SS+ Sputum Smear Positive

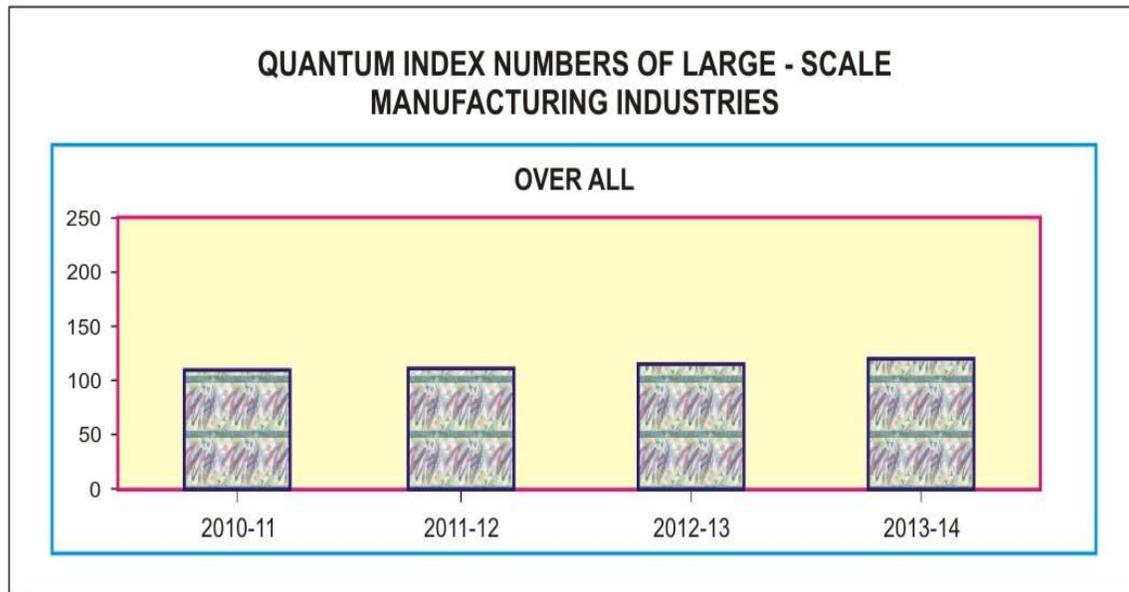
* Available One Year Lag

** Based on revised WHO estimates.

5. MANUFACTURING

5.1 Quantum Index Numbers of Large-Scale Manufacturing Industries

Year/month	Manufacturing (Over all)	Selected Items						
		Vegetable Ghee	Tea Blended	Cigarettes	Cotton Yarn	Cotton Cloth	Jute Goods	Paper & Board
(2005-06=100)								
2010-11	111.14	94.81	103.43	101.97	115.43	112.89	89.16	95.79
2011-12	112.44	95.76	118.91	96.60	116.03	113.23	90.03	116.64
2012-13	117.04	98.88	141.83	105.05	118.51	113.86	98.39	135.35
2013-14	121.66	102.52	160.93	100.54	120.40	114.64	97.34	150.24
2014 Mar	135.35	105.64	183.64	126.27	121.20	114.85	103.91	152.84
Apr	124.13	100.71	153.53	128.44	121.15	114.45	95.46	159.52
May	118.43	104.44	147.02	134.21	121.57	115.25	87.29	165.69
Jun	115.18	102.09	148.13	62.30	121.43	114.95	81.80	157.26
Jul	110.78	103.48	171.74	81.18	121.48	115.05	81.22	172.90
Aug	113.54	102.39	177.06	84.83	121.34	114.71	85.23	185.03
Sep	116.75	108.73	184.98	90.31	120.96	114.45	93.31	183.60
Oct	114.92	100.50	179.13	85.26	120.02	114.18	83.25	173.71
Nov	115.48	105.19	190.04	83.56	119.97	114.32	90.43	157.88
Dec	135.10	102.91	212.06	92.69	112.54	114.31	96.70	114.00
2015 Jan	140.42	98.48	214.91	119.84	120.65	115.05	99.84	90.27
Feb	139.10	98.71	194.57	111.04	119.31	114.25	95.59	107.89
Mar	141.56	98.63	199.09	126.72	121.67	114.98	97.41	113.04



Contd.

5.1 Quantum Index Numbers of Large-Scale Manufacturing Industries

Year/month	Selected Items				
	Cement	Auto Mobile	Fertilizers		
			Nit Fertilizer	Phos Fertilizer	Total
(2005-2006=100)					
2010-11	154.69	103.80	126.93	93.26	96.29
2011-12	159.22	107.31	121.21	93.91	96.37
2012-13	167.29	93.54	133.94	88.40	92.49
2013-14	168.62	91.15	137.52	104.81	107.75
2014 Mar	190.11	104.11	101.32	168.11	107.33
Apr	183.90	96.27	97.74	136.83	101.26
May	178.09	99.76	95.53	159.01	101.25
Jun	188.49	89.15	101.84	149.22	106.10
Jul	113.16	76.41	107.43	147.60	111.04
Aug	154.62	100.73	112.84	155.77	116.70
Sep	180.74	115.30	103.18	156.67	108.00
Oct	167.29	99.28	111.65	158.41	115.86
Nov	178.41	100.20	111.26	151.26	114.86
Dec	180.22	95.66	108.88	163.94	113.83
2015 Jan	168.97	114.02	106.65	80.65	104.31
Feb	168.26	108.41	94.26	106.71	95.38
Mar	172.01	135.51	109.29	159.16	113.78

Contd.

5.2 Production of Manufacturing Items

Year/month	Vegetable Ghee (i)		Sugar (i)		Tea Blended (ii)		
	No. of reporting factories	Production (Tonnes)	No. of reporting factories	Production (Tonnes)	No. of reporting factories	Production (Tonnes)	
(2005-06=100)							
2010-11	87	1091810	78	4168721	5	65782	
2011-12	87	1102861	78	4634093	5	75628	
2012-13	87	1138754	78	5073501	5	90201	
2013-14	87	1180619	78	5582353	5	102352	
2014	Mar	87	101386	78	904594	5	9733
	Apr	87	96650	78	398546	5	8137
	May	87	100232	78	27388	5	7792
	Jun	87	97978	78	31879	5	7851
	Jul	87	97996	78	0	5	8816
	Aug	87	90903	78	0	5	9384
	Sep	87	104347	78	0	5	9957
	Oct	87	96449	78	0	5	9494
	Nov	87	100949	78	11620	5	10072
	Dec	87	98761	78	1066293	5	11239
2015	Jan	87	94510	78	1330881	5	11390
	Feb	87	94729	78	1329408	5	10312
	Mar	87	94656	78	1074206	5	10552

Contd.

5.2 Production of Manufacturing Items

Year/month	Beverages (iii) *		Cigarettes (ii)	
	No. of reporting factories	Production (000 litres)	No. of reporting factories	Production (Million Nos.)
2010-11	...	1490983	14	65403
2011-12	...	1812430	14	61954
2012-13	...	2077729	14	67377
2013-14	...	2510288	14	64482
2014 Mar	...	227109	14	6749
Apr	...	233995	14	6865
May	...	262614	14	7173
Jun	...	252283	14	3330
Jul	...	274080	14	4339
Aug	...	326267	14	4534
Sep	...	296258	14	4827
Oct	...	287898	14	4557
Nov	...	295503	14	4466
Dec	...	207354	14	4954
2015 Jan	...	191230	14	6404
Feb	...	226561	14	5935
Mar	...	252036	14	6773

*** Not available

* In the new base 2005-06 Beverages has been replaced by soft drinks, juices, syrups and squashes and liquors.

Source: (i) Ministry of Industries & Production.

(ii) Provincial Bureaus of Statistics.

(iii) Central Board of Revenue.

Contd.

5.2 Production of Manufacturing Items

Year/ month	No. of reporting factories	Cotton Textiles (Mills sector)													
		Capacity installed			Capacity worked				Spindle hours worked (Mn. No.)	Looms hours worked (Mn.No.)	Rotors hours worked (Mn.No.)	Consumption of Raw Cotton (Tonnes)	Total Yarn Production (Tonnes)	Surplus Yarn (Tonnes)	Total Production of Cloth(000) (Sq.m)
		No. of Spindles (000)	No. of Looms (000)	No. of Rotors (000)	No. of Spindles (000)	No. of Looms (000)	No. of Rotors (000)								
2007-08	427	11834	8	203	9960	4	124	76400	21	512	3159170	2809383	2700283	1016390	
2008-09	369	10514	9	153	9406	4	71	75408	24	485	2638235	2274347	2327217	1019183	
2009-10	439	11392	7	195	10632	5	140	6221	2	40	3372364	2880970	2768071	1004587	
2010-11	433	11421	7	195	10757	5	143	6903	2	40	3405727	2956972	1006567	1029672	
2011-12	--	10994	7	161	9885	--	100	--	--	--	--	--	--	--	
2012 Jan	373	10994	7	161	9963	5	103	6498	2	40	231500	201000	82283	85250	
Feb	373	10994	7	161	9925	5	103	6300	2	40	230575	200500	88197	85000	
Mar	373	10994	7	161	9887	5	103	6382	2	40	231380	201200	88304	85350	
Apr	373	10994	7	161	9906	5	104	6400	2	41	228850	199000	89483	85050	
May	373	10994	7	161	9806	5	104	6491	2	41	222080	198000	89766	84500	
Jun	373	10994	7	161	9893	5	103	6401	2	40	223070	198200	88626	84200	
Jul	373	10994	7	161	9906	5	104	6301	2	42	236841	217900	82358	85520	
Aug	373	10994	7	161	9893	5	104	6398	2	41	236640	218263	81553	85500	
Sep	373	10994	7	161	9809	5	104	6400	2	40	238548	156904	81600	85600	
Oct	373	10994	7	161	9893	5	109	6491	2	41	238290	219111	85590	85750	
Nov	373	10994	7	161	9886	5	111	6401	2	40	237899	218935	83431	85500	
Dec	373	10995	8	171	9892	5	120	6491	2	41	238456	219669	82792	85458	

Contd.

5.2 Production of Manufacturing Items

Year / month	Cotton Cloth (Mills Sector) (Thousand square metres)															Grand Total
	Fine					Medium					Coarse					
	Grey	Blea- ched	Dyed & Printed	Blen-ded	Total	Grey	Blea- ched	Dyed & Printed	Blended	Total	Grey	Blea- ched	Dyed & Printed	Blended	Total	
2007-08	318397	17800	80925	41347	458469	97785	38207	212153	6803	354948	130590	18053	47859	6588	193090	1006507
2008-09	323350	20706	80446	42402	466904	101250	38695	204411	6839	351195	130882	17981	45775	6946	201584	1019683
2009-10	323595	31995	61290	44402	451282	101895	39541	204656	7839	353931	131728	18826	46620	7200	204374	1009587
2010-11	324931	23331	62626	45202	491745	103231	40877	205992	8239	351655	133064	20162	47956	7228	186272	1029672
2011-12	28205	2966	6454	4228	431006	9729	3341	14382	580	343794	19832	822	7292	686	183902	1018702
2012 Jan	--	--	--	--	40810	--	--	--	--	28843	--	--	--	--	15597	85250
Feb	--	--	--	--	40710	--	--	--	--	28768	--	--	--	--	15522	85000
Mar	--	--	--	--	10860	--	--	--	--	28868	--	--	--	--	15622	85350
Apr	--	--	--	--	40760	--	--	--	--	28768	--	--	--	--	15522	85050
May	--	--	--	--	40510	--	--	--	--	28618	--	--	--	--	15372	84500
Jun	28205	2966	6454	4228	41853	9729	3341	14382	580	28032	9916	411	3646	343	14316	84201
Jul	--	--	--	--	40920	--	--	--	--	28923	--	--	--	--	15677	85520
Aug	--	--	--	--	40710	--	--	--	--	28768	--	--	--	--	15522	85000
Sep	--	--	--	--	40895	--	--	--	--	29475	--	--	--	--	12530	85600
Oct	--	--	--	--	40926	--	--	--	--	28985	--	--	--	--	15839	85750
Nov	--	--	--	--	40910	--	--	--	--	28918	--	--	--	--	15672	85500
Dec	--	--	--	--	43110	--	--	--	--	28032	--	--	--	--	14316	85458

Source: Textile Commissioner's Organization.

Contd.

5.2 Production of Manufacturing Items

Year / month	No. of reporting factories	Jute Textiles								Raw Jute consumed (Bales)
		Capacity installed		Capacity worked		Production (Tonnes)				
		No. of Spindles	No. of Looms	No. of Spindles	No. of Looms	Total	Hessian	Sacking	Others	

(2005-2006=100)

2010-11	10	36076	1851	25327	1044	93174	18218	62630	12326	571874
2011-12	94087	15960	67138	10989	...
2012-13	102820	12748	77188	12884	...
2013-14	101722	15142	71339	15241	...
2014 Jan	10	36392	1755	23476	1021	9482	1467	6644	1371	...
Feb	10	36392	1755	23476	1021	8410	1349	5953	1108	...
Mar	10	36392	1755	23476	1021	9049	1421	6206	1422	...
Apr	10	36392	1755	23476	1021	8313	1047	6077	1189	...
May	10	36392	1755	23476	1021	7602	992	5225	1385	...
Jun	10	36392	1755	23476	1021	7124	987	4876	1261	...
Jul	10	36392	1755	23476	1021	7073	968	4883	1222	...
Aug	10	36392	1755	23476	1021	7422	1044	5200	1178	...
Sep	10	36392	1755	23476	1021	7422	1043	5619	1464	...
Oct	10	36392	1755	23476	1021	7422	871	4697	1682	...
Nov	10	36392	1755	23476	1021	7875	1111	5259	1505	...

Contd.

5.2 Production of Manufacturing Items

Year/month	Paper		Paper Board	
	No. of reporting factories	Production (Tonnes)	No. of reporting factories	Production (Tonnes)
2010-11	19	228675	26	206065
2011-12	19	246342	26	283025
2012-13	19	232361	26	381938
2013-14	19	214298	26	467541
2014 Mar	19	18042	26	39764
Apr	19	19918	26	40414
May	19	17600	26	45065
Jun	19	16596	26	42882
Jul	19	20490	26	41221
Aug	19	16782	26	43092
Sep	19	18398	26	43773
Oct	19	18796	26	41415
Nov	19	20106	26	37640
Dec	19	13933	26	27178
2015 Jan	19	14437	26	21522
Feb	19	16546	26	25723
Mar	19	16814	26	26951

Contd.

5.2 Production of Manufacturing Items

Year / month	Chemicals (Tonnes)				
	No. of reporting factories	Soda Ash (i)	Caustic Soda (i)	Sulphuric Acid (ii)	Chlorine Gas (ii)
(2005-2006=100)					
2010-11	12	378048	172031	114773	15157
2011-12	12	370743	179097	100403	15770
2012-13	12	366238	182869	89431	15495
2013-14	12	409148	167465	85773	14902
2014 Mar	12	35034	14068	7868	1291
Apr	12	38225	13995	6362	1302
May	12	40138	15087	6176	1110
Jun	12	33788	13613	6171	1099
Jul	12	37942	14146	6491	1176
Aug	12	37603	15203	6143	1052
Sep	12	37030	15033	10997	1154
Oct	12	37988	15214	7021	1199
Nov	12	37325	14715	6287	1425
Dec	12	36446	12184	8912	1354
2015 Jan	12	32396	11385	3507	3143
Feb	12	29797	12626	3217	1386
Mar	12	16595	16595	4618	1314

Contd.

5.2 Production of Manufacturing Items

Year/month	Chemical Fertilizers (Tonnes) (i)						Paints & Varnishes Solid(iii)		Paints & Varnishes Liquid (iii)	
	No. of reporting factories	Urea	Super Phosphate	Ammonium Nitrate	Nitro Phosphate	DI.Amm. Phosphate	No. of reporting factories	Production (Tonnes)	No. of reporting factories	Production (000 Ltrs.)

(2005-2006=100)

2010-11	11	4552068	173250	275061	252335	663782	102	25673	169	48924
2011-12	11	4470662	114727	432290	337624	622649	102	23026	169	38371
2012-13	11	4215088	79304	401270	291922	729917	102	28048	169	40528
2013-14	11	4930283	87754	519104	447168	693142	102	36714	169	43908
2014 Mar	11	384791	9283	54016	43333	70699	102	3003	169	3449
Apr	11	382988	8557	45422	28230	60142	102	3805	169	3636
May	11	375283	8805	37416	37673	70514	102	3428	169	4124
Jun	11	404825	6006	35530	31123	66555	102	3485	169	3705
Jul	11	428831	6384	36104	33064	65480	102	3618	169	4391
Aug	11	451284	6050	35857	34109	69156	102	3476	169	3652
Sep	11	406817	5829	35302	34704	67786	102	3441	169	4705
Oct	11	438275	5136	43575	37856	68333	102	3610	169	4833
Nov	11	431597	8410	48085	42390	61576	102	3432	169	4629
Dec	11	429939	9040	40666	33517	71846	102	3153	169	4345
2015 Jan	11	420147	3900	40475	35817	26818	102	3019	169	4124
Feb	11	368407	930	39387	32009	43511	102	3520	169	4345
Mar	11	430642	1580	42453	34228	71277		3249	169	3992

Contd.

Source: (i) M/o. Industries & Production.
(ii) Provincial Bureau of Statistics.

Contd.

5.2 Production of Manufacturing Items

Year/ Month	No. of Reporting Refineries	Petroleum Products (000 Ltrs.)											
		Jet Fuel	Kerosene	Motor Spirit	High Speed Diesel	Diesel Oil N.O.S.	Furnace Oil	Lubri- cating Oil	Jute Batching Oil	Solvent- Neptha	L.P.G.	Petroleum Products N.O.S.	Total Petroleum Products
(2005-2006=100)													
2010-11	4	1054216	143637	1695852	3851414	51700	2566930	221456	3356	1052751	343250	289826	11274387
2011-12	4	890346	156877	1687118	3828574	30230	2282991	234177	3526	923630	341611	264025	10643104
2012-13	4	936028	179871	2056737	4583975	40041	2777820	224823	3489	898671	420457	272492	12394404
2013-14	4	995514	175699	2171499	5088237	60893	3041178	224608	2789	1008195	380597	279584	13428792
2014 Mar	4	91623	24148	18569	418888	7283	256768	18947	219	90270	33236	22323	1150274
Apr	4	85369	14765	178814	397713	3229	219221	14657	161	80408	33942	23429	1050707
May	4	89272	14103	185150	463937	5423	262438	18825	210	102845	28378	26641	1197222
Jun	4	83665	13610	176693	447409	6833	255248	18448	219	111836	30599	29835	1184394
Jul	4	83904	14512	192238	440777	3302	256875	18337	175	91045	33593	21029	1155787
Aug	4	81008	15494	193424	424952	5136	248923	15888	144	84769	28993	19408	1118140
Sep	4	84429	17143	168826	391629	6281	235241	19587	255	84411	28699	22454	1058959
Oct	4	88180	17121	199730	457889	4630	273367	18668	44	92582	33054	15504	1200768
Nov	4	67680	20220	176376	388537	5420	213528	18728	325	82578	30545	24284	1028222
Dec	4	81866	15804	163166	367386	4984	202784	16339	207	85123	28576	22636	994871
2015 Jan	4	75438	13303	179911	420442	3047	252893	13546	196	111543	32202	20723	1123244
Feb	4	74965	13931	162833	397166	3146	241420	13062	293	95310	30355	21258	1053739
Mar	4	106019	16010	190592	446868	5992	Contd.	15864	219	136218	33547	30251	1265397

Contd.

5.2 Production of Manufacturing Items

Year/month	Manufacture/Assembly of Automobiles (Nos.) (i)							Bicycles (ii)	
	Cars	Jeeps (4x4)	Light commercial vehicles	Trucks	Buses	Motor Cycles	Tractors	No. of reporting factories	Production (Nos.)

(2005-2006=100)

2010-11	133972	883	19142	2810	490	1638457	70855	5	345272
2011-12	154255	451	20929	2597	568	1649532	48152	5	262096
2012-13	120332	1475	14517	1923	522	1675071	50871	5	232979
2013-14	116281	1217	17477	2674	559	1728137	34524	5	205448
2014 Mar	11480	112	1628	303	35	156607	3401	5	16436
Apr	10726	79	1349	256	26	138110	4007	5	16018
May	10561	181	1308	253	30	155374	4025	5	18012
Jun	9637	127	1465	358	57	137521	1775	5	17881
Jul	7056	70	1257	216	45	144011	2062	5	12226
Aug	11170	120	1441	374	51	146905	3204	5	18178
Sep	12464	143	1671	430	49	140955	6630	5	20912
Oct	11155	117	1476	246	26	144541	3721	5	21064
Nov	10392	96	1351	227	60	145666	4957	5	21110
Dec	10252	105	1563	272	70	13282	3575	5	14723
2015 Jan	13971	64	2082	333	37	146644	3152	5	15089
Feb	11980	75	2589	269	36	142662	Contd.	5	14840
Mar	16826	78	4091	414	36	145155	3956	5	13995

Contd.

5.2 Production of Manufacturing Items

Year/month	Steel Products (Tonnes) (i)					
	Coke	Pig iron	Billets	H.R. sheets/ strips/plates/ coils	C.R. sheets/ strips/plates/ coils	Galvanized sheets
(2005-2006=100)						
2010-11	301701	433104	3913	358597	87946	5440
2011-12	192876	249135	1403	180087	25910	0
2012-13	203359	201489	0	14969	2383	0
2013-14	31924	89433	0	11605	2484	0
2014 Mar	0	4800	0	2440	898	0
Apr	0	2176	0	0	0	0
May	0	9420	0	8388	0	0
Jun	0	9676	0	2086	1155	0
Jul	15930	10398	36	7675	0	0
Aug	14345	14191	0	9269	1427	0
Sep	23090	25486	1113	17876	0	0
Oct	17977	3333	76	620	0	0
Nov	15880	20842	0	11791	0	0
Dec	26169	29960	493	20388	0	0
2015 Jan	29979	26756	911	3846	0	0
Feb	14450	20455	768	Contd.	1421	0
Mar	32974	44326	464	11124	0	0

Contd.

5.2 Production of Manufacturing Items

Year/month	Cycle Tyres (i)		Cycle Tubes (i)		Motor tyres (ii)		Motor tubes (ii)		Cement (ii)	
	No. of reporting factories	Production (000 Nos.)	No. of reporting factories	Production (000 Nos.)	No. of reporting factories	Production (000 Nos.)	No. of reporting factories	Production (000 Nos.)	No. of reporting factories	Production (000 MT)

(2005-2006=100)

2010-11	9	2879	9	6534	4	9222	4	19108	21	28716
2011-12	9	3431	9	6846	4	7011	4	20338	21	29557
2012-13	9	3429	9	7746	4	7864	4	20269	21	31055
2013-14	9	4067	9	8033	4	8770	4	20837	21	31303
2014 Mar	9	338	9	675	4	748	4	1739	21	2941
Apr	9	343	9	655	4	730	4	1738	21	2845
May	9	327	9	679	4	771	4	1763	21	2755
Jun	9	352	9	641	4	715	4	1755	21	2916
Jul	9	339	9	684	4	772	4	1766	21	2060
Aug	9	380	9	752	4	709	4	1730	21	2392
Sep	9	326	9	706	4	722	4	1731	21	2792
Oct	9	406	9	753	4	726	4	1747	21	2588
Nov	9	428	9	817	4	753	4	1834	21	2760
Dec	9	413	9	745	4	729	4	1753	21	2788
2015 Jan	9	417	9	743	4	730	4	773	21	2614
Feb	9	423	9	745	Contd.	594	4	1774	21	2602
Mar	9	301	9	630	4	747	4	1741	21	2661

Source:(i) Provincial Bureaus' of Statistics. Contd.

(ii) M/o. Industries & Production.

5.2 Production of Manufacturing Items

Year/month	No. of reporting factories	Electric Bulbs (iii) Production (000 Nos.)	No. of reporting factories	Electric Tubes (iii) Production (000 Metres)
2010-11	6	79610	2	1180
2011-12	6	78981	2	1266
2012-13	6	79743	2	0
2013-14	6	75528	2	0
2014 Mar	6	6053	2	0
Apr	6	5777	2	0
May	6	5254	2	0
Jun	6	5311	2	0
Jul	6	4353	2	3
Aug	6	5344	2	4
Sep	6	5825	2	5
Oct	6	7850	2	6
Nov	6	6515	2	7
Dec	6	6867	2	8
2015 Jan	6	4938	2	9
Feb	6	4681	2	10
Mar	6	4673	2	11

Contd.

5.2 Production of Manufacturing Items

Year/month	Sewing Machines (ii)		Electric Motors (ii)		Electric Transformers (ii)		T.V. Sets (iii)	
	No. of reporting factories	Production (Nos.)	No. of reporting factories	Production (Nos.)	No. of reporting factories	Production (Nos.)	No. of reporting factories	Production (Nos.)
(2005-2006=100)								
2010-11	7	47026	23	10469	10	13691	14	425592
2011-12	7	39603	23	9126	10	23683	14	268801
2012-13	7	32876	23	7539	10	26411	14	462938
2013-14	7	19845	23	9891	10	11363	14	426374
2014 Mar	7	1600	23	874	10	772	14	39931
Apr	7	707	23	877	10	1106	14	34491
May	7	2692	23	879	10	1247	14	34997
Jun	7	2595	23	847	10	1366	14	34718
Jul	7	2032	23	752	10	1939	14	34375
Aug	7	1551	23	814	10	2548	14	36024
Sep	7	583	23	807	10	2822	14	36447
Oct	7	1377	23	810	10	2800	14	37869
Nov	7	1298	23	756	10	2607	14	37037
Dec	7	1536	23	767	10	2164	14	37927
2015 Jan	7	1881	23	766 td.	10	1440	14	36948
Feb	7	1839	23	765	10	1461	14	36093
Mar	7	824	23	834	10	954	14	38464

Source: (i) M/o. Industries & Production
(ii) Provincial Bureaus of Statistics
(iii) Pakistan Electronic Manufacturer Association(PEMA)

6. MONEY & CREDIT

6.1 Reserve Money

(Million Rupees)

Components	2009-10	2010-11	2011-12	2012-13	2013-14
A. Currency in Circulation	1295385	1501411	1673746	1,939,267	2177873
B. Cash in Tills	87673	104852	110055	110,867	139490
C. Other Deposits with SBP	6663	10145	8899	10,523	13147
D. Bank Deposits	289566	349434	396172	475,648	530746
Reserve Money (A+B+C+D)	1679287	1965842	2188872	2,536,305	2861256
Factor affecting Reserve Money (RM)					
A. Government Sector(1+2)	1224942	1222060	1727905	2235863	2432250
1. Budgetary Borrowings	1208651	1200660	1706008	2,212,823	2409794
2. Others	16291	21400	21897	23,040	22456
B. Non-Govt. Sector (1+2+3)	306625	309342	284061	295,111	494563
1. Claims on Scheduled Banks					
(a+b+c+d+e)	312680	315182	288789	300,649	500041
a. Agriculture Sector	55483	53228	52131	52,278	51923
b. Industrial Sector	42107	41943	42336	41,057	42833
c. Export Sector	185541	190460	164768	177,756	160553
d. Housing Sector	--	--	--	-	-
e. Others	29549	29551	29554	29,557	244731
2. Claims on NBFIs	17628	18075	19187	18,537	18597
3. Special a/c debt Repayment	-23683	-23915	-23915	-24,075	-24075
C. Other Items (Net)	-231152	-179695	-211666	-128,620	-555023
D. Net Domestic Assets (A+B+C)	1300415	1351707	1800300	2,402,354	2371790
E. Net Foreign Assets	378872	614134	388572	133,951	489467
F. Reserve Money (D+E)	1679287	1965841	2188872	2,536,305	2861256

Contd.

6.1 Reserve Money

(Million Rupees)

Components	2014			
	Mar.	Apr.	May	Jun.
A. Currency in Circulation	2116884	2125530	2158947	2177873
B. Cash in Tills	137143	116883	119786	139490
C. Other Deposits with SBP1	10726	12839	13623	13147
D. Bank Deposits	472541	466687	439916	530746
Reserve Money (A+B+C+D)	2737295	2721939	2732272	2861256
Factor Affecting Reserve Money (RM)				
A. Government Sector(1+2)	2300997	2189790	2298976	2432250
1. Budgetary Borrowings	2277916	2175773	2276278	2409794
2. Others	23081	23017	22699	22456
B. Non-Govt. Sector (1+2+3)	525673	521265	510926	494563
1. Claims on Scheduled Banks(a+b+c+d+e)	531310	526799	516432	500041
a. Agriculture Sector	51977	51935	51974	51923
b. Industrial Sector	44146	43802	43544	42833
c. Export Sector	181190	177065	166915	160553
d. Housing Sector	--	--	--	--
e. Others	253998	253998	253998	244731
2. Claims on NBFIs	18438	18541	18569	18597
3. Special a/c debt Repayment	-24075	-24075	-24075	-24075
C. Other Items (Net)	-163359	-250992	-507600	-555023
D. Net Domestic Assets (A+B+C)	2663312	2469064	2302303	2371790
E. Net Foreign Assets	73983	252875	429969	489467
F. Reserve Money (D+E)	2737295	2721939	2732272	2861256

Contd.

6.1 Reserve Money

(Million Rupees)

Components	2014			
	Jul.	Aug.	Sept.	Oct.
A. Currency in Circulation	2312992	2205677	2261802	2328532
B. Cash in Tills	163246	129155	135383	134652
C. Other Deposits with SBP1	13198	13316	13851	13078
D. Bank Deposits	449947	514821	380463	514917
Reserve Money (A+B+C+D)	2939383	2862969	2791499	2991180
Factor Affecting Reserve Money (RM)				
A. Government Sector(1+2)	2559021	2539392	2358827	2503978
1. Budgetary Borrowings	2537861	2520413	2338664	2483292
2. Others	21160	18979	20163	20686
B. Non-Govt. Sector (1+2+3)	501903	465227	499753	531869
1. Claims on Scheduled Banks(a+b+c+d+e)	507774	471067	505393	537484
a. Agriculture Sector	51820	51792	51752	51709
b. Industrial Sector	42733	42109	42260	43819
c. Export Sector	168491	132434	163057	193633
d. Housing Sector	--	--	--	--
e. Others	244731	244731	248324	248324
2. Claims on NBFIs	18204	18235	18436	18460
3. Special a/c debt Repayment	-24075	-24075	-24075	-24075
C. Other Items (Net)	-576268	-575867	-548711	-496969
D. Net Domestic Assets (A+B+C)	2484656	2428751	2309869	2538878
E. Net Foreign Assets	454727	434217	481629	452302
F. Reserve Money (D+E)	2939383	2862969	2791499	2991180

Contd.

6.1 Reserve Money

(Million Rupees)

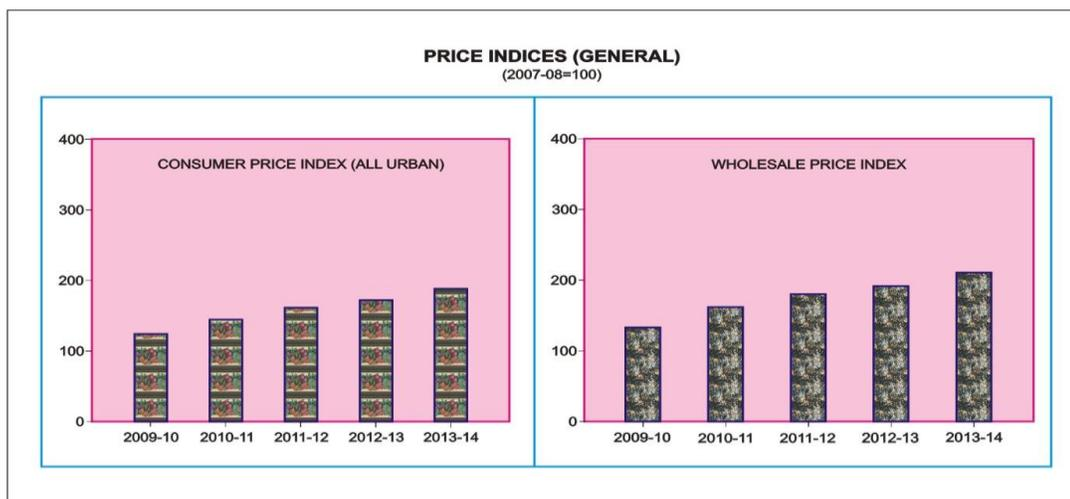
Components	2014		2015		
	Nov.	Dec.	Jan.	Feb.	Mar.
A. Currency in Circulation	2338976	2301599	2370898	2404755	2411394
B. Cash in Tills	134601	137995	120390	126356	145140
C. Other Deposits with SBP1	13007	12904	12959	13059	13027
D. Bank Deposits	417680	328786	541019	483713	430530
Reserve Money (A+B+C+D)	2904264	2781284	3045265	3027882	3000090
Factor Affecting Reserve Money (RM)					
A. Government Sector(1+2)	2163013	2008988	2019199	1861005	1717831
1. Budgetary Borrowings	2142385	1988544	1997308	1839305	1695843
2. Others	20627	20444	21890	21699	21989
B. Non-Govt. Sector (1+2+3)	544453	555116	556558	551848	493377
1. Claims on Scheduled Banks(a+b+c+d+e)	550139	560850	562193	557418	499065
a. Agriculture Sector	51636	51597	51500	51495	51467
b. Industrial Sector	43427	43143	43140	41976	42451
c. Export Sector	206752	212267	213710	210103	204373
d. Housing Sector	--	--	--	--	--
e. Others	248324	253843	253843	253843	200774
2. Claims on NBFIs	18389	18340	18440	18505	18387
3. Special a/c debt Repayment	-24075	-24075	-24075	-24075	-24075
C. Other Items (Net)	-223768	-337829	-81935	-37175	138307
D. Net Domestic Assets (A+B+C)	2483698	2226275	2493821	2375677	2349516
E. Net Foreign Assets	420565	555009	551444	652205	650574
F. Reserve Money (D+E)	2904263	2781284	3045265	3027882	3000090

Note: 1) Excluding IMP A/c Nos. 1,2 & SAF A/c loan, counterpart funds and deposits of foreign, government, Central Bank, international organizations and deposit money banks
2) Source agency has made some changes in table Monetary Statistics and renamed as Reserve Money
3) P = Provisional

7. PRICE

7.1 Price Indices (General) with Percentage Change

Year / month	Consumer price index (all urban)		Wholesale Price Index	
	index	Annual/monthly rate of change (%)	index	Annual/monthly rate of change (%)
(2007-08 = 100)				
2009-10	128.85	10.10	135.40	13.85
2010-11	146.45	13.66	164.17	21.25
2011-12	162.57	11.01	181.29	10.42
2012-13	174.53	7.36	194.61	7.35
2013-14	189.58	8.62	210.48	8.15
2014 Mar	190.82	0.96	211.66	0.34
Apr	194.06	1.70	211.88	0.10
May	193.55	-0.26	211.71	-0.08
Jun	194.74	0.61	214.60	1.37
Jul	198.05	1.70	215.76	0.54
Aug	198.70	0.33	214.73	-0.48
Sep	199.40	0.35	215.06	0.15
Oct	199.81	0.21	214.39	-0.31
Nov	198.80	-0.51	212.26	-0.99
Dec	196.79	-1.01	208.25	-1.89
2015 Jan	217.10	0.08	206.11	-1.03
Feb	213.15	-0.92	203.86	-1.09
Mar	214.25	0.23	203.89	0.01



7.2 Combined Sensitive Price Indicator (SPI) by Quantile

Year/Month	Quantile					
	Q.1	Q.2	Q.3	Q.4	Q.5	Q.6
(2007-08=100)						
2009 - 10	136.80	138.05	140.26	140.03	142.54	139.84
2010 - 11	159.47	161.21	160.54	166.27	168.82	164.03
2011 - 12	170.77	174.11	173.67	181.09	185.59	178.67
2012 - 13	184.04	190.29	189.05	190.39	190.78	189.61
2013 - 14	201.15	206.95	208.93	210.70	209.74	208.66
2014 Mar	203.77	209.24	212.77	214.60	213.12	212.08
Apr	203.91	209.58	212.44	214.15	212.68	211.78
May	200.84	207.07	209.95	212.12	211.34	209.80
Jun	203.07	209.47	212.49	214.79	214.05	212.40
Jul	207.04	213.40	216.40	218.64	217.57	216.14
Aug	208.76	214.85	217.62	219.57	218.08	217.08
Sep	209.27	215.18	217.82	219.55	217.76	217.06
Oct	209.21	215.07	217.61	219.21	217.14	216.67
Nov	206.84	212.73	215.65	217.17	214.69	214.45
Dec	203.70	209.85	213.06	214.64	212.03	211.76
2015 Jan	201.92	208.09	211.30	212.83	210.03	209.89
Feb	199.92	205.79	208.78	209.92	206.59	206.98
Mar	199.92	205.81	208.83	209.99	206.70	207.05

7.3 Combined Consumer Price Index Numbers by Commodity Groups

Year/month	General	Food & Non - Alcoholic Beverages	Alcoholic Beverages Tobacco	Clothing & Footwear	Housing water, Elec, Gas Fuels	H.hold Equip & Repair, Maintenance	Health	Trans- port	Communi- cation	Recre- ation & Culture	Educa- tion	Restau- and Hotels	Miscellne- ous goods & services
(2007-08=100)													
2009-10	128.85	139.10	136.71	119.22	122.14	123.93	114.33	132.79	109.65	127.87	119.39	140.36	133.63
2010-11	146.45	164.61	151.64	133.35	135.27	135.59	123.79	149.01	122.47	134.62	128.17	164.04	152.45
2011-12	162.57	182.77	165.01	153.45	146.17	160.28	137.97	171.39	122.94	145.35	143.83	185.82	181.47
2012-13	174.53	195.05	191.02	175.58	151.34	179.87	156.56	186.43	126.16	169.07	156.69	203.63	199.49
2013-14	189.58	211.75	223.38	198.01	164.60	195.85	167.15	195.15	129.76	183.77	172.57	228.61	210.15
2014 Mar	190.82	211.97	221.82	200.29	166.99	198.85	169.93	196.22	129.85	183.72	168.53	235.52	214.42
Apr	194.06	216.45	221.91	202.73	169.46	200.99	170.58	195.61	129.80	187.95	184.84	236.98	213.15
May	193.55	213.57	223.66	205.01	169.51	202.02	172.45	195.03	129.81	188.47	188.73	238.05	215.29
Jun	194.74	214.50	259.28	206.96	169.53	204.09	172.75	195.27	129.88	188.74	190.90	238.76	215.12
Jul	198.05	220.48	265.82	209.51	171.62	204.42	173.40	198.38	129.85	188.76	191.33	239.23	216.98
Aug	198.70	221.77	266.59	210.19	171.65	205.48	173.42	198.70	129.83	189.02	191.45	239.85	218.63
Sep	199.40	221.77	266.59	210.97	171.70	207.21	174.47	205.10	129.85	189.34	191.93	242.00	219.39
Oct	199.81	221.33	266.62	211.10	173.39	207.48	174.95	204.84	129.85	189.39	192.41	242.78	220.36
Nov	198.80	220.25	266.65	213.01	174.01	208.26	175.37	190.59	129.99	189.55	192.41	242.78	220.35
Dec	196.79	215.18	266.63	213.88	174.04	208.8	176.31	185.17	130.13	189.6	192.41	244.59	220.73
2015 Jan	196.95	214.11	266.62	214.32	176.51	209.37	176.97	181.22	130.13	189.63	192.41	244.90	221.30
Feb	195.13	209.81	266.63	214.49	176.51	209.72	177.16	175.39	130.27	189.67	192.41	246.22	222.81
Mar	195.57	210.96	266.63	215.06	176.51	209.89	177.26	175.14	130.27	189.80	192.50	247.22	222.57

**7.4: Consumer Price Index Numbers by Major Groups
and Selected Commodities
(2007-2008=100)**

Item and Specification	Weight	Index Numbers			% Change in Mar.,2015 over	
		Mar., 2015	Feb., 2015	Mar., 2014	Feb., 2015	Mar., 2014
<u>General</u>	100.0000	195.57	195.13	190.82	+ 0.23	+ 2.49
<u>Food and non-alcoholic Beverages</u>	34.8343	210.96	209.81	211.97	+ 0.55	- 0.48
1 Wheat	0.3477	206.08	207.57	238.50	- 0.72	- 13.59
2 Wheat Flour	4.1648	216.38	217.05	235.61	- 0.31	- 8.16
3 Wheat Product	0.0959	214.46	215.48	224.47	- 0.47	- 4.46
4 Besan	0.1500	174.98	178.51	172.71	- 1.98	+ 1.31
5 Rice	1.5821	180.14	182.50	194.31	- 1.29	- 7.29
6 Cereals	0.1563	239.89	239.75	233.06	+ 0.06	+ 2.93
7 Bakery & Confectionary	1.1550	207.63	206.90	201.00	+ 0.35	+ 3.30
8 Nimco	0.4574	238.99	238.91	224.39	+ 0.03	+ 6.51
9 Meat	2.4303	245.19	245.12	235.42	+ 0.03	+ 4.15
10 Chicken	1.3596	170.28	167.07	203.37	+ 1.92	- 16.27
11 Fish	0.2970	218.38	220.88	218.54	- 1.13	- 0.07
12 Milk Fresh	6.6800	249.65	249.59	234.51	+ 0.02	+ 6.46
13 Milk Products	0.6338	242.74	242.74	229.24	+ 0.00	+ 5.89
14 Milk Powder	0.1129	226.26	225.79	208.19	+ 0.21	+ 8.68
15 Eggs	0.4555	188.93	205.49	238.24	- 8.06	- 20.70
16 Mustard Oil	0.0952	156.03	157.49	159.32	- 0.93	- 2.07
17 Cooking Oil	1.7538	152.09	153.35	162.30	- 0.82	- 6.29
18 Vegetable Ghee	2.0714	149.30	149.70	160.38	- 0.27	- 6.91
19 Dry Fruits	0.2543	251.60	252.44	232.50	- 0.33	+ 8.22
20 Fresh Fruits	1.8649	211.26	199.36	192.09	+ 5.97	+ 9.98
21 Pulse Masoor	0.2712	188.43	191.16	178.99	- 1.43	+ 5.27
22 Pulse Moong	0.2336	311.95	313.75	278.78	- 0.57	+ 11.90
23 Pulse Mash (Washed)	0.2098	226.61	228.22	195.09	- 0.71	+ 16.16
24 Pulse Gram	0.2361	175.56	179.36	171.73	- 2.12	+ 2.23
25 Gram Whole	0.1616	179.08	180.95	178.82	- 1.03	+ 0.15
26 Beans	0.0269	235.83	236.81	247.84	- 0.41	- 4.85
27 Potatoes	0.4914	153.49	163.90	270.62	- 6.35	- 43.28
28 Onion	0.5555	173.43	139.95	203.21	+ 23.92	- 14.65
29 Tomatoes	0.4634	185.55	171.50	166.63	+ 8.19	+ 11.35
30 Fresh Vegetables	1.6157	197.16	189.11	192.85	+ 4.26	+ 2.23
31 Sugar	1.0445	194.18	194.97	192.40	- 0.41	+ 0.93
32 Gur	0.0220	252.22	253.51	242.61	- 0.51	+ 3.96
33 Honey	0.0446	303.39	303.39	277.48	+ 0.00	+ 9.34
34 SweetMeat	0.2483	234.31	233.47	224.66	+ 0.36	+ 4.30
35 Beverages	1.1990	206.84	206.46	189.90	+ 0.18	+ 8.92
36 Jam, Tomato Ketchup & Pickles	0.2454	207.58	205.02	192.31	+ 1.25	+ 7.94
37 Condiments	0.2656	256.81	255.89	235.12	+ 0.36	+ 9.23
38 Spices	0.5441	235.06	234.85	219.45	+ 0.09	+ 7.11
39 Tea	0.8377	219.24	217.22	227.06	+ 0.93	- 3.44
<u>Alcoholic Beverages, Tobacco</u>	1.4135	266.63	266.63	221.82	+ 0.00	+ 20.20
40 Cigarettes	1.3906	267.63	267.63	222.30	+ 0.00	+ 20.39
41 Betel Leaves & Nuts	0.0229	206.03	206.10	192.37	- 0.03	+ 7.10
<u>Clothing and footwear</u>	7.5708	215.06	214.49	200.29	+ 0.27	+ 7.37
42 Cotton Cloth	1.7286	209.30	207.71	187.29	+ 0.77	+ 11.75
43 Woolen Cloth	0.8759	233.69	233.21	223.23	+ 0.21	+ 4.69
44 Readymade Garments	0.9739	213.98	213.47	199.09	+ 0.24	+ 7.48
45 Woolen Readymade Garments	0.3964	240.87	240.93	218.34	- 0.02	+ 10.32
46 Hosiery	0.5094	226.43	225.91	210.64	+ 0.23	+ 7.50
47 Dopatta	0.4412	231.21	231.18	218.65	+ 0.01	+ 5.74
48 Cleaning and Laundry	0.2110	237.64	236.38	222.23	+ 0.53	+ 6.93

Contd.

**7.4: Consumer Price Index Numbers by Major Groups
and Selected Commodities
(2007-2008=100)**

Item and Specification	Weight	Index Numbers			% Change in Mar., 2015 over	
		Mar., 2015	Feb., 2015	Mar., 2014	Feb., 2015	Mar., 2014
49 Tailoring	0.8840	266.24	266.17	240.93	+ 0.03	+ 10.51
50 Footwear	1.5504	164.45	164.41	163.18	+ 0.02	+ 0.78
<u>Housing, water, Elec., Gas and other fuels</u>	29.4149	176.51	176.51	166.99	+ 0.00	+ 5.70
51 House Rent	21.8149	165.29	165.29	153.82	+ 0.00	+ 7.46
52 Construction Input Items	0.5623	237.12	236.82	227.61	+ 0.13	+ 4.18
53 Construction Wage Rates	0.3331	208.81	208.81	193.88	+ 0.00	+ 7.70
54 Water Supply	0.4971	149.92	149.92	149.92	+ 0.00	+ 0.00
55 Electricity	4.3985	231.52	231.52	227.44	+ 0.00	+ 1.79
56 Gas	1.5756	143.81	143.81	143.81	+ 0.00	+ 0.00
57 Kerosene Oil	0.0057	205.81	207.40	295.11	- 0.77	- 30.26
58 Firewood Whole	0.2277	275.22	276.56	266.51	- 0.48	+ 3.27
<u>Furnishing and household equipment maintenance</u>	4.2082	209.89	209.72	198.85	+ 0.08	+ 5.55
59 Furniture	0.3315	202.15	202.10	190.75	+ 0.02	+ 5.98
60 Household Textiles	0.6489	207.67	207.67	197.21	+ 0.00	+ 5.30
61 Household Equipment	0.5936	172.55	172.53	167.61	+ 0.01	+ 2.95
62 Utensils	0.3212	212.69	212.31	200.51	+ 0.18	+ 6.07
63 Plastic Products	0.2547	201.40	201.01	192.33	+ 0.19	+ 4.72
64 Washing Soaps & Detergents	0.7893	224.64	224.05	216.51	+ 0.26	+ 3.76
65 Sewing Needle & Dr Cell	0.1496	184.21	184.21	176.49	+ 0.00	+ 4.37
66 Household Servant	1.0432	227.11	227.11	210.10	+ 0.00	+ 8.10
67 Marriage Hall Charges	0.0762	231.83	231.83	213.24	+ 0.00	+ 8.72
<u>Health</u>	2.1868	177.26	177.16	169.93	+ 0.06	+ 4.31
68 Drugs & Medicines	1.2667	148.33	148.15	144.13	+ 0.12	+ 2.91
69 Medical Equipments	0.0080	222.66	222.66	210.51	+ 0.00	+ 5.77
70 Doctor (MBBS) Clinic Fee	0.5904	238.49	238.49	226.12	+ 0.00	+ 5.47
71 Medical Tests	0.3217	177.69	177.69	167.41	+ 0.00	+ 6.14
<u>Transport</u>	7.2023	175.14	175.39	196.22	- 0.14	- 10.74
72 Motor Vehicles	0.6630	163.87	163.87	162.83	+ 0.00	+ 0.64
73 Motor Vehicle Accessories	0.2439	230.17	230.17	223.52	+ 0.00	+ 2.98
74 Motor Fuel	3.0269	146.52	146.87	190.67	- 0.24	- 23.16
75 Mechanical Service	0.4552	212.42	212.34	201.85	+ 0.04	+ 5.24
76 Motor Vehicle Tax	0.1099	210.18	210.18	153.74	+ 0.00	+ 36.71
77 Transport Services	2.7034	197.28	197.55	208.93	- 0.14	- 5.58
<u>Communication</u>	3.2198	130.27	130.27	129.85	+ 0.00	+ 0.32
78 Postal Services	0.0662	227.44	227.44	215.89	+ 0.00	+ 5.35
79 Communication & Apparatus	3.1536	128.23	128.23	128.04	+ 0.00	+ 0.15
<u>Recreation and culture</u>	2.0227	189.80	189.67	183.72	+ 0.07	+ 3.31
80 Recreation & Culture	0.8634	128.25	128.09	126.95	+ 0.12	+ 1.02
81 Text Books	0.5706	280.89	280.89	267.10	+ 0.00	+ 5.16
82 Newspapers	0.1934	175.42	175.42	175.42	+ 0.00	+ 0.00
83 Stationery	0.3953	199.80	199.45	191.42	+ 0.18	+ 4.38
<u>Education</u>	3.9431	192.50	192.41	168.53	+ 0.05	+ 14.22
84 Education	3.9431	192.50	192.41	168.53	+ 0.05	+ 14.22
<u>Restaurants and hotels</u>	1.2286	247.22	246.22	235.52	+ 0.41	+ 4.97
85 Readymade Food	1.2286	247.22	246.22	235.52	+ 0.41	+ 4.97
<u>Misc. goods and services</u>	2.7550	222.57	222.81	214.42	- 0.11	+ 3.80
86 Personal Care	1.4935	206.71	205.72	196.15	+ 0.48	+ 5.38
87 Cosmetics	0.3853	190.30	190.14	180.22	+ 0.08	+ 5.59
88 Blades	0.0322	185.88	185.88	182.56	+ 0.00	+ 1.82
89 Personal Equipments	0.8440	266.75	269.38	263.58	- 0.98	+ 1.20

**7.5 Combined Consumer Price Index Numbers by Quintiles
and Major Commodity Groups
March, 2015
(2007-2008=100)**

Income Quintiles	General	Food and non-alcoholic Beverages	Alcoholic Beverages, Tobacco	Clothing and footwear	Housing, water, Elec., Gas and other fuels	Furnishing and household equipment maintenance	Health	Transport	Communication	Recreation and culture	Education	Restaurants and hotels	Misc. goods and services
------------------	---------	----------------------------------	------------------------------	-----------------------	--	--	--------	-----------	---------------	------------------------	-----------	------------------------	--------------------------

All Urban Combined

Aggregate	195.57	210.96	266.63	215.06	176.51	209.89	177.26	175.14	130.27	189.80	192.50	247.22	222.57
Income Quintile 1	196.44	208.82	275.19	213.20	164.51	211.79	170.53	187.80	118.51	203.36	201.17	246.59	220.82
Income Quintile 2	198.13	209.86	274.74	213.34	174.39	210.44	173.03	180.80	118.56	201.07	199.23	247.48	219.84
Income Quintile 3	198.44	210.27	273.63	213.80	178.62	208.27	174.79	177.30	120.57	197.65	195.40	247.26	220.51
Income Quintile 4	197.92	210.75	272.62	214.58	180.70	206.62	177.34	172.65	124.92	192.48	195.61	247.10	220.66
Income Quintile 5	193.53	212.17	257.32	216.47	176.93	210.76	179.74	174.82	135.70	183.70	190.63	247.28	224.56

**7.6 Combined Consumer Price Index Numbers by Quintile,
Major Commodity Groups for Selected Cities
March, 2015
(2007-2008=100)**

Cities	General	Food and non-alcoholic Beverages	Alcoholic Beverages, Tobacco	Clothing and footwear	Housing, water, Elec., Gas and other fuels	Furnishing and household equipment maintenance	Health	Transport	Communication	Recreation and culture	Education	Restaurants and hotels	Misc. goods and services
--------	---------	----------------------------------	------------------------------	-----------------------	--	--	--------	-----------	---------------	------------------------	-----------	------------------------	--------------------------

Income Quintile 1

Rawalpindi	205.41	216.22	281.25	227.04	185.18	221.07	199.87	197.95	104.44	216.90	246.99	241.66	218.29
Islamabad	208.57	215.27	275.37	223.30	166.40	224.90	200.14	202.33	111.29	303.20	654.39	225.22	224.34
Lahore	189.78	215.92	270.11	197.43	144.38	234.75	186.90	174.70	104.42	215.26	187.24	233.61	257.00
Gujranwala	191.36	205.86	272.76	206.08	162.27	221.52	155.60	172.49	111.41	220.70	157.20	237.05	208.17
Sialkot	184.99	200.90	286.78	171.33	160.73	177.66	141.40	189.51	115.82	302.05	157.25	208.25	192.48
Faisalabad	192.39	202.57	272.04	191.83	174.05	190.87	162.65	185.00	124.07	235.63	147.70	258.87	203.44
Multan	193.43	204.16	263.74	197.87	170.96	204.25	161.51	176.67	137.90	224.74	156.28	248.60	203.01
Sargodha	204.60	201.50	278.73	209.00	205.41	247.91	168.78	229.25	111.88	248.02	158.84	312.81	217.92
Bahawalpur	206.44	202.71	278.76	243.66	200.61	224.99	157.96	173.13	175.92	261.99	208.59	195.98	205.52
Karachi	186.77	202.57	271.72	206.57	147.03	231.88	160.09	154.86	117.33	183.69	158.95	249.70	249.65
Hyderabad	184.39	207.14	276.02	180.29	143.83	184.33	163.76	175.04	112.36	163.01	198.01	230.31	196.46
Sukkur	195.24	201.87	256.90	234.02	163.49	212.85	152.63	160.95	111.36	165.71	223.15	263.05	200.64
Larkana	203.24	204.05	282.82	210.76	195.41	218.48	258.98	164.13	125.28	177.97	164.18	263.19	258.42
Peshawar	202.32	201.57	271.53	261.36	170.38	236.98	191.09	196.95	113.13	265.98	277.77	254.04	293.16
Bannu	204.76	210.98	277.56	194.99	204.66	235.52	152.52	168.34	109.98	233.39	181.03	288.97	224.71
Quetta	189.49	203.47	291.91	171.82	168.17	180.19	164.02	210.65	124.60	176.72	243.72	235.73	197.41
Khuzdar	200.47	214.60	280.32	200.90	163.60	206.21	174.34	206.20	131.06	165.64	183.07	352.50	191.55

Income Quintile 2

Rawalpindi	208.24	217.53	279.69	226.45	189.54	220.46	202.84	216.49	106.14	250.81	256.99	241.79	218.42
Islamabad	205.14	216.47	282.08	230.52	162.19	221.54	188.09	181.62	108.89	227.53	547.22	230.84	215.94
Lahore	188.85	216.36	274.28	196.21	145.80	239.23	179.41	163.50	104.02	215.40	192.75	235.07	251.14
Gujranwala	190.94	206.44	275.38	202.19	165.07	215.04	154.36	167.20	112.28	235.96	146.54	254.13	208.00
Sialkot	182.98	199.20	286.46	175.03	163.20	175.01	145.35	174.38	121.63	329.59	155.96	209.17	179.56
Faisalabad	191.00	202.95	274.12	193.35	176.45	196.84	161.34	174.66	118.84	228.77	138.83	248.05	203.34
Multan	192.89	205.40	263.56	197.55	173.87	200.48	158.08	167.05	130.84	231.07	156.16	245.22	201.82
Sargodha	204.82	201.73	274.26	209.20	208.86	249.37	173.65	201.95	105.24	258.75	169.15	300.53	220.66
Bahawalpur	204.76	203.22	277.58	237.70	201.60	230.43	163.27	154.50	175.25	253.10	184.62	203.92	205.93
Karachi	188.08	205.17	270.16	203.35	150.44	222.83	158.93	156.97	121.22	181.28	165.13	251.10	236.07
Hyderabad	184.75	207.60	274.98	180.83	146.99	186.85	167.72	175.31	113.66	159.42	226.74	231.58	196.65
Sukkur	195.20	203.06	250.13	233.55	167.06	208.07	155.40	162.41	108.78	167.17	218.01	263.35	199.02
Larkana	206.78	208.16	282.02	213.52	198.80	213.07	268.30	168.63	131.60	176.88	166.06	264.43	255.75
Peshawar	202.20	202.59	276.97	263.49	173.29	233.70	185.75	186.44	120.58	244.42	253.56	253.57	286.89
Bannu	201.93	209.91	270.71	194.55	201.33	229.66	152.40	166.98	114.97	219.98	191.38	278.24	237.72
Quetta	189.53	204.96	285.81	172.29	171.71	181.39	164.95	182.17	119.60	178.95	219.37	235.24	197.08
Khuzdar	199.75	215.29	273.77	199.45	156.77	217.81	181.22	195.33	134.13	176.56	178.97	348.06	188.01

Contd.

**7.6 Combined Consumer Price Index Numbers by Quintile,
Major Commodity Groups for Selected Cities
March, 2015
(2007-2008=100)**

Cities	General	Food and non-alcoholic Beverages	Alcoholic Beverages, Tobacco	Clothing and footwear	Housing, water, Elec., Gas and other fuels	Furnishing and household equipment maintenance	Health	Transport	Communication	Recreation and culture	Education	Restaurants and hotels	Misc. goods and services
--------	---------	----------------------------------	------------------------------	-----------------------	--	--	--------	-----------	---------------	------------------------	-----------	------------------------	--------------------------

Income Quintile 3

Rawalpindi	207.27	216.16	275.28	229.37	187.36	218.24	212.00	191.62	110.45	237.12	255.09	244.19	222.76
Islamabad	205.64	217.68	262.66	224.83	156.29	219.13	182.40	182.92	113.01	216.22	707.37	222.92	230.23
Lahore	187.56	217.96	272.22	197.30	136.65	239.39	180.39	160.91	107.06	216.01	183.93	232.88	251.76
Gujranwala	188.89	207.13	274.02	206.13	156.04	209.97	153.53	157.94	116.83	211.78	146.91	236.99	207.66
Sialkot	182.10	199.65	266.89	176.00	157.27	180.55	144.61	161.81	128.72	303.27	150.38	203.58	181.80
Faisalabad	188.81	203.53	269.83	193.04	169.93	196.81	161.52	167.98	120.17	226.86	141.39	236.88	204.07
Multan	191.05	205.45	262.75	196.01	167.84	193.05	159.60	164.45	133.88	221.55	151.19	240.96	201.84
Sargodha	202.63	199.86	272.47	209.38	210.96	248.55	167.26	184.77	110.50	251.48	154.55	307.39	219.37
Bahawalpur	204.51	203.48	283.36	240.96	198.99	233.72	157.07	152.07	175.76	239.54	188.58	205.15	208.22
Karachi	187.86	206.12	272.24	200.98	142.53	217.32	157.19	157.51	123.08	180.69	170.36	253.41	233.65
Hyderabad	182.35	207.68	274.49	181.91	135.78	188.20	166.37	170.81	123.08	162.93	222.19	233.76	198.72
Sukkur	192.10	202.50	251.19	234.33	156.13	210.08	148.75	158.10	110.30	168.65	223.86	258.52	199.69
Larkana	206.69	210.43	272.57	211.41	197.58	211.19	255.05	167.40	132.87	175.38	161.82	261.94	272.74
Peshawar	199.96	201.51	267.85	264.28	166.51	234.24	183.25	190.86	119.17	226.14	266.09	254.60	276.48
Bannu	200.42	210.29	276.64	201.13	197.39	217.90	154.68	158.10	117.65	209.83	176.67	278.13	236.16
Quetta	186.89	204.53	272.81	172.09	166.96	181.21	165.45	166.15	118.98	176.01	232.66	229.31	194.10
Khuzdar	196.81	217.37	268.98	194.78	147.69	215.07	187.97	179.93	136.42	172.28	177.92	340.97	189.53

Income Quintile 4

Rawalpindi	207.83	215.79	272.52	232.66	193.39	221.64	214.02	190.24	112.67	214.92	233.04	246.59	227.70
Islamabad	207.52	217.76	260.13	224.51	162.79	218.65	193.45	185.66	123.81	203.30	628.66	225.83	226.44
Lahore	187.57	219.13	268.76	196.78	150.63	237.56	176.81	155.62	111.81	206.45	182.53	230.62	249.96
Gujranwala	189.29	206.76	267.50	208.24	167.76	198.57	157.52	153.03	122.28	210.34	147.14	237.91	202.45
Sialkot	183.90	200.68	270.30	176.96	171.52	175.29	144.59	161.10	136.20	271.47	150.14	199.80	178.70
Faisalabad	187.97	204.55	268.86	193.90	178.95	197.18	159.91	157.84	123.02	209.96	135.27	238.80	207.40
Multan	192.09	205.89	259.30	197.28	181.58	193.23	155.50	160.29	136.55	210.51	153.34	235.87	206.13
Sargodha	203.33	201.05	267.87	210.86	213.83	254.67	168.52	176.68	116.43	279.35	148.67	305.97	222.25
Bahawalpur	203.64	203.91	276.47	239.03	204.60	227.30	159.85	148.56	175.41	232.42	190.78	197.83	212.34
Karachi	188.93	207.13	272.91	201.24	155.61	222.88	156.94	157.09	127.17	179.27	175.26	254.02	233.03
Hyderabad	183.86	209.05	272.94	181.99	151.05	185.89	167.23	165.01	129.09	163.01	221.17	232.74	200.67
Sukkur	193.88	203.85	241.97	234.15	171.34	210.50	152.29	153.81	116.83	165.95	222.63	257.65	204.55
Larkana	210.49	215.54	249.23	210.40	204.48	209.69	266.66	163.68	140.56	174.19	181.65	262.82	284.43
Peshawar	201.46	202.89	262.62	264.53	177.03	226.68	193.20	183.09	124.35	228.05	251.74	257.22	272.31
Bannu	202.48	212.40	281.62	205.71	197.22	227.00	151.17	164.85	118.25	198.50	175.48	279.54	242.71
Quetta	188.08	203.86	265.25	176.12	174.98	179.84	164.64	168.49	121.79	172.30	241.74	228.83	194.03
Khuzdar	199.71	218.62	275.58	195.49	165.15	222.94	186.89	177.92	139.23	173.17	175.87	328.69	200.02

Contd.

**7.6 Combined Consumer Price Index Numbers by Quintile,
Major Commodity Groups for Selected Cities
March, 2015
(2007-2008=100)**

Cities	General	Food and non-alcoholic Beverages	Alcoholic Beverages, Tobacco	Clothing and footwear	Housing, water, Elec., Gas and other fuels	Furnishing and household equipment maintenance	Health	Transport	Communication	Recreation and culture	Education	Restaurants and hotels	Misc. goods and services
--------	---------	----------------------------------	------------------------------	-----------------------	--	--	--------	-----------	---------------	------------------------	-----------	------------------------	--------------------------

Income Quintile 5

Rawalpindi	209.14	219.63	250.22	232.75	194.79	218.43	205.04	196.17	125.15	199.62	249.96	242.63	252.70
Islamabad	200.95	219.88	241.17	226.19	161.26	224.02	195.89	198.75	128.33	197.93	384.37	227.92	243.08
Lahore	184.42	222.55	242.88	199.35	150.50	229.78	177.40	167.38	125.15	198.81	175.98	236.74	249.84
Gujranwala	186.23	208.50	251.99	211.31	168.45	181.96	155.04	157.68	133.76	191.30	143.54	232.89	208.67
Sialkot	180.81	200.82	247.88	179.92	170.37	173.69	149.84	162.54	138.04	248.40	146.39	202.97	185.28
Faisalabad	186.05	206.24	249.28	193.11	179.01	206.51	155.71	164.12	129.99	200.63	153.66	224.79	213.19
Multan	188.90	209.23	233.62	196.70	181.89	186.19	154.02	168.92	138.73	204.40	154.12	236.17	208.04
Sargodha	207.41	203.56	271.65	220.13	212.47	337.46	163.76	172.81	125.23	239.53	146.12	310.78	238.90
Bahawalpur	203.02	206.19	238.53	239.61	204.68	227.68	154.05	159.33	176.03	228.33	193.04	195.79	219.35
Karachi	189.23	210.99	260.34	203.87	154.18	281.51	157.77	171.67	138.50	173.10	182.39	257.03	233.87
Hyderabad	181.15	210.46	256.92	185.11	151.91	169.52	165.92	169.03	137.96	157.83	215.49	233.70	206.07
Sukkur	193.20	205.86	228.08	234.01	172.26	202.81	147.64	159.59	127.76	166.62	250.72	256.01	209.74
Larkana	209.56	215.88	237.19	209.93	205.72	205.46	278.51	166.80	144.29	165.73	234.96	260.95	271.49
Peshawar	199.06	204.64	242.92	261.66	175.51	222.08	178.12	188.68	130.18	189.60	252.73	253.93	258.69
Bannu	197.24	211.77	283.75	197.27	197.34	199.29	149.13	145.79	121.19	203.56	203.71	295.30	232.20
Quetta	187.91	204.89	232.08	176.65	177.63	166.53	159.11	171.10	129.25	169.68	242.79	234.93	201.21
Khuzdar	195.28	215.94	234.92	201.75	157.97	219.93	175.39	165.26	146.98	177.90	169.37	346.19	223.52

Aggregate

Rawalpindi	208.07	218.08	262.22	232.04	192.12	218.97	207.37	195.38	121.01	207.75	247.74	243.53	244.22
Islamabad	200.92	219.42	245.70	226.06	159.67	223.64	195.01	198.01	127.59	199.80	396.87	227.85	241.43
Lahore	185.67	219.98	260.34	198.01	147.74	232.29	178.16	164.40	118.63	205.15	178.84	234.90	250.46
Gujranwala	188.62	207.21	265.84	207.64	165.95	195.52	155.61	157.60	124.93	207.66	146.10	236.16	206.89
Sialkot	181.97	200.41	265.62	177.40	167.20	175.37	146.56	163.00	134.97	271.60	148.99	203.00	182.67
Faisalabad	188.41	204.17	266.43	193.17	177.12	201.93	159.49	164.92	125.43	215.42	146.22	237.78	207.86
Multan	190.50	206.74	254.25	196.92	177.72	190.08	156.26	167.32	137.07	211.64	153.87	238.01	205.66
Sargodha	204.53	201.43	271.97	211.94	211.09	283.82	168.02	180.30	117.03	255.87	152.01	307.50	225.88
Bahawalpur	204.10	204.13	269.40	240.12	202.71	228.15	157.24	157.49	175.81	238.23	192.43	197.72	212.29
Karachi	188.14	208.66	266.26	202.90	150.94	266.05	157.60	167.74	134.26	175.94	179.88	255.59	234.03
Hyderabad	182.75	208.75	269.99	182.68	148.65	177.71	166.39	168.93	130.43	160.52	218.01	233.11	202.19
Sukkur	193.67	203.60	242.91	234.04	168.17	207.95	151.24	157.84	118.16	166.84	232.55	258.74	203.85
Larkana	207.61	210.52	267.40	211.26	201.47	211.06	265.83	166.13	136.06	173.96	196.01	262.70	269.66
Peshawar	200.16	202.99	264.01	262.81	174.02	225.98	183.00	188.40	126.29	212.43	253.99	254.59	269.77
Bannu	201.28	211.10	277.60	199.74	199.03	218.74	152.02	157.05	117.66	208.13	186.81	283.92	235.38
Quetta	188.16	204.44	256.17	174.64	174.36	175.48	162.99	170.74	123.95	173.32	238.43	232.03	197.05
Khuzdar	199.21	216.11	271.19	198.41	161.81	215.60	181.59	186.43	136.18	172.68	177.29	343.74	197.52

**7.7 Combined Consumer Price Index Numbers by Income Groups/City
and Commodity Groups for all Centers Covered in CPI
March, 2015
(2007-2008=100)**

Cities		General	Food and non-alcoholic Beverages	Alcoholic Beverages, Tobacco	Clothing and footwear	Housing, water, Elec., Gas and other fuels	Furnishing and household equipment maintenance	Health	Transport	Communication	Recreation and culture	Education	Restaurants and hotels	Misc. goods and services
Rawalpindi	01	208.07	218.08	262.22	232.04	192.12	218.97	207.37	195.38	121.01	207.75	247.74	243.53	244.22
Islamabad	02	200.92	219.42	245.70	226.06	159.67	223.64	195.01	198.01	127.59	199.80	396.87	227.85	241.43
Attock	03	189.98	203.50	255.21	218.62	152.91	206.89	162.73	191.60	118.99	187.90	204.70	240.72	263.27
Jhelum	04	193.65	206.51	263.57	222.63	165.47	209.07	165.27	183.99	125.78	216.00	282.78	226.61	206.76
Lahore	05	185.67	219.98	260.34	198.01	147.74	232.29	178.16	164.40	118.63	205.15	178.84	234.90	250.46
Sahiwal	06	217.92	217.35	266.77	272.09	209.74	225.07	196.86	175.04	135.64	212.70	257.34	283.66	248.48
Gujranwala	07	188.62	207.21	265.84	207.64	165.95	195.52	155.61	157.60	124.93	207.66	146.10	236.16	206.89
Wazirabad	08	194.43	207.37	273.50	204.05	182.07	195.46	148.51	158.95	128.18	215.37	145.18	222.26	207.53
Sialkot	09	181.97	200.41	265.62	177.40	167.20	175.37	146.56	163.00	134.97	271.60	148.99	203.00	182.67
Faisalabad	10	188.41	204.17	266.43	193.17	177.12	201.93	159.49	164.92	125.43	215.42	146.22	237.78	207.86
Jhang	11	204.96	202.88	268.96	269.71	196.90	199.45	229.62	172.98	134.86	218.02	161.32	239.63	209.56
Multan	12	190.50	206.74	254.25	196.92	177.72	190.08	156.26	167.32	137.07	211.64	153.87	238.01	205.66
Muzaffargarh	13	197.74	213.88	257.54	218.82	169.90	196.66	166.43	164.31	141.00	223.62	162.90	265.24	205.30
D. G. Khan	14	207.19	219.85	251.13	243.28	208.15	207.31	156.64	155.44	122.23	195.62	114.17	221.96	184.68
Vehari	15	187.51	205.41	269.26	180.01	174.60	200.19	128.88	149.07	132.02	212.36	167.27	217.17	216.85
Sargodha	16	204.53	201.43	271.97	211.94	211.09	283.82	168.02	180.30	117.03	255.87	152.01	307.50	225.88
Mianwali	17	215.26	219.11	281.86	188.27	248.64	210.55	161.38	164.18	108.40	257.99	137.84	217.91	240.97
Bahawalpur	18	204.10	204.13	269.40	240.12	202.71	228.15	157.24	157.49	175.81	238.23	192.43	197.72	212.29
Bahawalnagar	19	203.23	206.54	259.22	247.49	198.18	245.25	154.76	157.74	124.71	226.38	179.89	314.83	215.87
R. Y. Khan	20	200.67	214.83	266.78	257.02	175.46	214.02	155.18	161.69	126.34	215.18	213.65	272.47	215.69
Karachi	21	188.14	208.66	266.26	202.90	150.94	266.05	157.60	167.74	134.26	175.94	179.88	255.59	234.03
Hyderabad	22	182.75	208.75	269.99	182.68	148.65	177.71	166.39	168.93	130.43	160.52	218.01	233.11	202.19
Nawabshah	23	227.90	223.46	254.56	282.75	197.74	235.65	222.44	167.62	135.75	160.28	475.17	282.45	403.30
Mirpukhas	24	195.95	210.47	276.45	186.81	178.91	181.94	162.21	170.39	114.67	156.40	231.11	293.33	220.62
Mithi	25	208.79	208.58	280.00	190.38	227.91	179.11	154.15	169.49	112.59	133.79	279.07	290.51	247.17
Sukkur	26	193.67	203.60	242.91	234.04	168.17	207.95	151.24	157.84	118.16	166.84	232.55	258.74	203.85
Larkana	27	207.61	210.52	267.40	211.26	201.47	211.06	265.83	166.13	136.06	173.96	196.01	262.70	269.66
Dadu	28	201.66	220.17	265.14	211.78	168.24	211.60	149.89	172.08	119.98	164.15	390.87	255.06	199.69
Peshawar	29	200.16	202.99	264.01	262.81	174.02	225.98	183.00	188.40	126.29	212.43	253.99	254.59	269.77
Mardan	30	226.78	206.88	267.23	290.39	231.81	227.30	172.73	196.79	124.55	238.93	416.37	274.48	303.26
Abbottabad	31	199.43	209.28	263.04	222.54	166.72	273.79	157.13	202.40	148.67	219.04	192.52	284.13	225.69
Bannu	32	201.28	211.10	277.60	199.74	199.03	218.74	152.02	157.05	117.66	208.13	186.81	283.92	235.38
D. I. Khan	33	203.90	220.81	283.73	201.47	204.33	196.54	158.77	158.26	112.29	168.81	206.63	258.55	211.41
Mingora	34	214.21	211.74	278.20	263.18	186.73	228.89	215.33	198.75	130.38	224.20	205.98	300.75	353.49
Quetta	35	188.16	204.44	256.17	174.64	174.36	175.48	162.99	170.74	123.95	173.32	238.43	232.03	197.05
Turbat	36	199.10	204.02	299.10	192.05	204.82	216.43	174.84	150.87	118.58	146.41	174.67	214.90	211.85
Gawadar	37	195.78	213.78	248.63	199.05	171.95	209.96	164.06	157.28	109.09	119.08	206.81	216.52	205.55
Loralai	38	208.15	213.78	268.77	205.40	211.72	179.67	198.08	184.33	114.25	186.98	187.33	285.97	251.51
Khuzdar	39	199.21	216.11	271.19	198.41	161.81	215.60	181.59	186.43	136.18	172.68	177.29	343.74	197.52
D. M. Jamali	40	197.87	208.11	275.14	201.09	178.27	197.33	163.85	178.93	123.19	155.04	224.35	279.92	202.18

7.8 Index Numbers of Wholesale Prices by Commodity Groups

Year / month	General	Agriculture Forestry & Fishery Product	Ores & Minerals electricity gas & water	Food product Beverages & tobacco Textile Apparel & Leather Product	Other transportable Goods	Metal product Machinery & Equipment
(2007-08=100)						
2009-10	135.40	142.02	139.76	135.02	135.41	111.10
2010-11	164.17	183.20	159.13	166.49	155.77	128.10
2011-12	181.29	185.04	182.74	176.07	194.64	152.55
2012-13	194.61	198.23	211.17	188.39	203.93	159.29
2013-14	158.88	165.52	163.62	156.11	162.99	132.02
2014 Mar	211.66	217.63	243.45	201.93	217.63	169.53
Apr	211.88	221.91	243.12	202.07	213.45	170.06
May	211.71	223.55	242.36	201.29	212.29	170.11
Jun	214.60	228.53	242.45	204.31	214.75	171.26
Jul	215.76	230.64	242.67	205.50	215.63	171.57
Aug	214.72	224.73	242.91	207.15	215.14	172.17
Sep	215.06	225.47	242.99	207.86	214.53	172.76
Oct	214.39	222.72	244.75	208.83	212.36	172.85
Nov	212.26	219.26	247.62	207.90	206.62	172.72
Dec	208.25	213.09	247.20	205.77	199.17	172.37
2015 Jan	206.11	214.90	248.30	204.71	187.85	173.68
Feb	203.86	212.18	246.75	205.52	180.79	173.23
Mar	203.89	212.84	246.08	205.27	180.97	173.00

7.9 Index Numbers of Wholesale Prices by Commodities

AGRICULTURE FORESTRY & FISHERY											
Year/month	Wheat	Maize	Rice	Sorghum/ Jowar	Millet/ Bajra	Vegetables	Fresh Fruits	Dry Fruits	Cotton Seeds	Other oil Seeds	Edible Roots Potatoes

(2007-08=100)

2009-10	157.54	115.02	111.40	158.39	107.75	151.74	106.02	137.88	144.08	122.94	162.12
2010-11	159.53	150.61	123.39	195.10	127.61	173.43	129.19	161.97	171.48	141.73	201.45
2011-12	163.44	159.77	149.45	191.12	153.77	211.52	175.48	181.96	189.55	166.98	175.20
2012-13	188.52	174.74	165.42	211.29	177.02	216.66	216.05	181.47	168.92	177.67	162.82
2013-14	227.13	185.28	177.67	279.98	179.06	254.41	226.73	201.66	185.58	178.30	314.12
2014 Mar	250.86	180.57	178.17	289.35	174.91	195.18	213.00	207.33	197.27	183.71	288.60
Apr	232.52	188.84	179.08	304.45	173.13	236.30	258.23	208.07	209.33	172.46	400.84
May	204.31	190.14	179.49	317.54	169.81	211.50	264.24	213.82	220.44	177.64	447.26
Jun	205.99	189.74	180.08	316.79	173.02	205.05	283.76	219.20	219.90	182.36	472.92
Jul	207.97	191.76	179.66	323.08	174.47	247.48	321.25	217.95	231.50	190.46	543.47
Aug	214.37	193.63	180.50	328.11	174.19	304.25	256.65	217.97	216.43	189.39	550.88
Sep	214.19	195.66	181.27	307.35	173.72	322.71	244.99	218.98	192.17	190.46	504.54
Oct	215.03	193.55	182.99	286.45	177.35	302.11	250.21	220.55	186.82	186.54	535.17
Nov	216.76	191.93	181.10	280.16	171.52	285.84	210.77	220.92	188.86	188.07	483.87
Dec	210.79	186.45	172.32	280.16	167.42	213.83	215.51	224.99	192.60	187.36	275.99
2015 Jan	210.71	186.33	168.68	287.71	162.43	199.24	211.03	227.77	199.35	186.61	199.26
Feb	210.66	189.01	166.83	289.98	162.93	180.66	217.00	229.16	208.28	177.61	161.82
Mar	210.62	187.54	162.53	289.73	159.44	188.58	226.58	232.48	203.39	172.36	150.80

Contd.

7.9 Index Numbers of Wholesale Prices by Commodities

Year/month	AGRICULTURE FORESTRY & FISHERY											
	Stimulant & spice crops	Pulses	Sugar crops	Fibre crops	Unmanufactured tobacco	Poultry	Milk from bovine animals	Eggs	Raw animal material / wool	Hides&fur skins wool	Fuel wood in logs	Fishes fresh or chilled
(2007-08=100)												
2009-10	159.91	144.32	208.66	162.63	142.50	156.00	135.32	153.07	88.65	99.97	129.86	137.63
2010-11	212.69	169.24	287.34	280.76	156.10	163.53	157.40	148.79	113.86	106.92	151.43	136.35
2011-12	187.89	212.28	273.92	195.07	167.72	186.89	190.29	180.67	134.34	131.07	190.47	144.71
2012-13	184.68	204.81	267.92	193.56	171.49	178.40	213.81	191.02	138.84	139.08	215.48	191.11
2013-14	316.66	186.74	267.92	217.41	186.62	202.88	225.98	200.17	155.22	145.20	238.11	247.73
2014 Mar	355.25	191.54	267.92	217.76	190.00	210.42	226.49	246.39	157.45	147.11	242.82	244.62
Apr	371.86	190.93	267.92	209.71	195.81	219.86	230.05	173.18	157.45	145.57	242.38	244.31
May	372.30	198.71	267.92	217.38	196.08	215.25	230.92	158.06	156.33	145.23	243.47	249.76
Jun	472.58	200.37	267.92	220.08	196.08	207.92	240.49	166.88	157.03	145.85	243.47	250.37
Jul	460.25	198.96	267.92	201.65	204.74	206.33	242.57	176.03	164.70	146.12	243.47	246.21
Aug	429.22	194.38	267.92	175.37	206.81	212.06	243.95	218.87	161.50	145.14	243.47	243.89
Sep	404.43	193.89	267.92	182.68	207.00	180.11	248.75	217.31	162.90	145.38	243.47	244.41
Oct	397.61	193.91	267.92	170.48	208.01	172.75	248.92	218.07	173.82	154.93	246.31	247.49
Nov	362.38	202.21	267.92	163.54	212.62	174.87	250.31	241.19	173.82	156.37	250.46	259.83
Dec	354.12	204.27	267.92	155.90	217.23	192.50	251.69	232.79	178.68	157.14	250.46	274.05
2015 Jan	301.52	212.26	287.55	161.74	217.23	209.94	251.69	245.22	181.52	162.19	256.69	288.90
Feb	281.50	212.31	287.55	161.34	217.23	163.19	251.69	205.24	178.52	159.76	259.53	288.48
Mar	281.74	209.71	286.29	165.63	217.50	167.92	251.69	189.76	177.10	159.92	259.53	286.70

Contd.

7.9 Index Numbers of Wholesale Prices by Commodities

Year/Month	ORES/MINERALS, GAS & ELECT.				FOOD, BEVERAGES, TOBACCO TEXTILE, APP. LEATHER TEXTILE					
	Coal not Agglomerated	Natural Gas liquified	Salt pure sodium chloride	Electrical Energy	Meat of Animals	Vegetables & fruit Juices	Dried Fruits & Nuts	Fruits & Juices	Vegetable Oil Refined	Vegetable Ghee
(2007-08=100)										
2009-10	109.77	148.27	116.89	135.22	139.74	132.75	152.66	120.39	109.33	94.75
2010-11	120.42	157.03	125.80	166.98	174.86	148.78	170.78	133.20	127.91	118.21
2011-12	149.74	193.29	155.69	176.51	214.40	175.93	197.32	155.58	153.33	141.37
2012-13	209.81	197.43	175.78	226.10	228.80	186.93	219.33	158.67	157.94	141.75
2013-14	223.53	203.85	223.53	281.02	238.93	192.48	221.32	166.33	162.31	141.51
2014 Mar	223.53	204.10	231.42	287.44	240.41	191.62	218.74	166.09	164.69	144.11
Apr	223.53	203.39	231.42	287.44	241.31	191.62	218.45	166.33	164.58	142.54
May	223.53	201.77	234.11	287.44	241.31	192.16	218.45	169.52	165.54	141.65
Jun	223.53	201.86	243.18	287.44	243.10	194.02	217.80	170.89	165.47	140.01
Jul	223.53	202.34	243.18	287.44	246.01	194.12	217.80	171.20	164.33	140.35
Aug	223.53	202.79	248.50	287.44	252.65	194.12	219.98	171.34	163.56	139.94
Sep	223.53	202.94	248.50	287.44	256.74	194.12	219.98	171.34	162.58	139.10
Oct	223.53	206.65	247.16	287.44	257.41	196.79	222.26	171.93	163.22	137.60
Nov	223.53	204.85	247.16	295.61	257.41	196.79	227.45	171.93	163.13	137.39
Dec	223.53	203.99	247.16	295.61	257.59	197.07	229.74	171.93	161.32	132.27
2015 Jan	223.53	206.29	247.16	295.61	257.79	198.31	232.57	172.22	159.94	130.81
Feb	223.53	203.03	247.16	295.61	259.95	198.31	228.83	173.27	158.19	129.25
Mar	223.53	201.62	247.16	295.61	260.18	198.31	229.85	173.34	158.10	128.57

Contd.

7.9 Index Numbers of Wholesale Prices by Commodities

Year / month	FOOD, BEVERAGES, TOBACCO TEXTILE, APP. LEATHER TEXTILE												
	Oil cakes	Processed Liquid Milk	Milk & cream in solid form	Ice cream	Dairy Product N.E.C	Wheat Flour	Other cereal Flour	Sugar Refined	Chocolate	Sugar Confectionary	Coffee & Tea	SPICES	Other Food Product

(2007-08=100)

2009-10	133.50	131.72	143.69	133.53	126.71	146.16	102.24	209.80	98.94	101.73	151.22	116.98	186.48
2010-11	150.73	154.76	190.61	139.71	141.43	146.53	135.02	251.13	99.77	101.52	165.31	162.42	244.90
2011-12	149.51	182.39	170.43	155.81	184.52	151.98	163.80	229.24	100.35	100.56	192.23	267.98	301.28
2012-13	166.19	207.70	171.54	172.43	207.02	172.24	194.72	201.93	99.19	101.34	203.24	279.84	319.16
2013-14	191.83	211.76	196.23	210.37	220.93	205.78	139.04	206.98	99.19	102.28	215.49	193.08	308.00
2014 Mar	198.60	215.66	207.17	209.79	223.27	217.42	138.58	201.11	99.19	102.28	208.86	191.41	308.40
Apr	207.80	219.13	207.76	209.79	228.17	211.80	140.44	201.00	99.19	102.28	198.66	191.57	308.98
May	219.35	222.76	209.55	218.66	230.41	197.22	139.33	196.99	99.19	102.28	188.38	191.30	293.22
Jun	217.25	223.02	211.32	214.21	235.64	196.01	139.38	208.70	99.19	102.28	185.89	191.67	293.72
Jul	232.05	223.02	212.82	219.91	235.94	195.47	138.16	216.56	99.19	102.28	184.43	191.70	293.72
Aug	212.95	231.82	214.15	219.91	235.94	201.98	136.37	220.01	99.19	102.28	181.34	191.50	294.38
Sep	208.10	234.27	219.41	219.91	235.94	200.80	137.97	231.31	99.19	102.28	183.60	191.60	296.10
Oct	203.69	242.78	221.48	219.91	237.45	202.07	138.03	224.22	99.19	102.28	186.74	188.66	296.60
Nov	198.27	242.78	222.04	219.91	237.72	202.78	140.16	218.74	99.19	102.28	188.05	188.69	296.60
Dec	200.15	245.21	222.24	219.91	238.90	202.20	142.81	204.57	99.19	102.28	188.37	188.69	296.60
2015 Jan	198.84	245.21	222.86	219.91	238.90	200.35	148.21	206.01	99.19	102.28	189.39	189.65	298.01
Feb	197.37	252.28	220.24	219.91	239.22	198.41	148.22	205.44	99.19	102.28	194.48	189.66	298.34
Mar	186.18	253.81	221.70	219.91	239.38	198.06	144.94	204.82	99.19	102.28	195.98	189.66	294.23

Contd.

7.9 Index number of wholesale prices by commodities

Year/month	FOOD, BEVERAGES, TOBACCO TEXTILE, APP. LEATHER TEXTILE									
	Mineral Water	Beverages	Tobacco Product	Cotton Yarn	Nylon Yarn	Blended Yarn	Woven Fabrics	Cotton Fabrics	Other Fabrics	Silk & Reyon Fabrics
(2007-08=100)										
2009-10	114.20	111.17	131.16	150.86	131.65	157.00	121.53	120.46	115.78	116.19
2010-11	127.10	120.80	168.69	182.87	174.17	195.31	129.39	137.84	126.16	125.75
2011-12	163.62	133.28	175.62	196.06	190.80	194.74	163.54	167.42	154.74	139.06
2012-13	168.78	137.45	208.80	208.38	181.46	193.63	196.76	175.90	166.96	152.04
2013-14	182.07	151.87	246.42	213.03	178.22	198.57	222.82	189.15	182.16	161.87
2014 Mar	183.04	155.31	242.41	207.32	177.75	199.15	226.82	189.65	179.75	161.09
Apr	184.22	161.66	242.41	201.07	167.97	193.66	226.82	193.10	192.36	165.36
May	185.23	164.58	242.41	200.83	165.10	191.86	226.82	193.10	194.43	165.85
Jun	185.23	166.38	290.52	200.42	162.34	192.59	226.82	196.81	197.56	165.85
Jul	185.63	167.46	290.52	200.42	161.40	193.60	226.82	196.81	197.56	165.85
Aug	185.63	169.18	290.52	195.72	163.67	193.92	226.82	196.81	203.01	175.35
Sep	185.63	169.40	290.52	192.90	164.84	193.92	226.82	196.81	203.01	175.35
Oct	185.63	171.52	290.52	190.52	164.37	193.92	237.79	200.51	206.11	176.47
Nov	185.63	171.52	290.52	186.79	161.23	194.74	237.79	200.51	206.11	177.28
Dec	185.63	171.52	290.52	177.90	158.14	191.73	258.39	200.51	206.11	177.28
2015 Jan	187.86	171.52	290.52	172.44	156.04	190.28	258.39	200.51	207.48	177.28
Feb	187.86	171.52	290.52	171.00	154.23	185.12	258.39	200.51	209.87	179.89
Mar	187.86	171.62	290.52	170.43	150.22	182.56	258.39	201.34	212.61	179.89

Contd.

7.9 Index number of wholesale prices by commodities

Year / month	FOOD, BEVERAGES, TOBACCO TEXTILE, APP. LEATHER TEXTILE										
	Towels	Blankets	Bedsheet	Quilt	Woolen Carpets	Synthetic Carpets	Hosiery Product	Ready made Garments	Leather without Hairs	Other Leather N.E.C	Foot wears
(2007-08=100)											
2009-10	124.68	112.40	123.12	108.77	103.57	134.23	111.76	109.52	104.89	107.27	101.48
2010-11	141.55	123.47	132.06	128.15	104.56	143.26	126.73	114.24	107.07	112.02	101.48
2011-12	181.78	150.59	165.52	144.49	105.11	147.81	155.38	125.21	109.08	120.09	110.49
2012-13	202.34	179.22	201.81	150.78	106.55	116.43	176.65	137.23	111.60	130.47	134.42
2013-14	231.49	205.36	230.69	166.21	110.96	115.50	191.70	156.73	168.48	288.58	134.22
2014 Mar	234.25	219.66	236.05	172.42	113.69	116.10	195.50	153.12	209.40	339.91	134.22
Apr	242.19	219.66	242.12	172.42	113.69	116.10	196.90	169.94	203.40	314.19	134.22
May	242.19	219.66	242.12	172.42	113.69	116.10	198.64	168.50	212.68	276.72	134.22
Jun	242.19	219.66	242.12	172.42	113.69	116.10	202.13	169.33	223.51	276.72	134.22
Jul	242.19	219.66	242.12	172.42	132.14	116.10	204.27	175.43	223.51	249.44	134.22
Aug	244.18	219.66	242.12	172.42	132.14	125.42	206.13	180.12	216.45	230.78	134.22
Sep	246.16	223.55	242.12	177.63	132.14	126.27	208.91	183.14	212.86	210.44	134.22
Oct	250.33	230.00	247.46	179.47	132.14	126.27	210.35	186.77	212.86	214.36	134.22
Nov	260.85	232.93	249.35	188.74	132.14	126.27	210.35	186.77	215.02	215.39	134.22
Dec	265.62	235.86	253.21	191.05	132.14	126.27	215.35	186.77	215.02	215.39	134.22
2015 Jan	265.62	235.86	253.21	196.84	132.14	126.27	215.35	186.77	215.02	215.39	134.22
Feb	265.62	235.86	253.21	196.84	132.14	126.27	216.06	186.77	215.02	213.42	134.22
Mar	265.62	235.86	255.40	196.84	132.14	126.27	216.06	186.77	207.72	212.39	134.22

Contd.

7.9 Index number of wholesale prices by commodities

Year/month	OTHER TRANSPORTABLE GOODS												
	Timber	Printing Paper	Hard Board	Coke	Motor Sprit	Diesel Oil	Kerosine Oil	Furnace Oil	Mobile Oil	Chemicals	Dying Materials	Fertilizers	Pesticides
(2007-08=100)													
2009-10	118.75	110.69	97.22	116.57	119.93	167.91	167.68	130.09	138.19	107.72	102.23	143.70	124.59
2010-11	127.27	106.84	110.16	139.84	126.84	194.78	196.30	154.78	150.55	123.06	106.61	174.65	135.09
2011-12	139.00	127.83	150.70	159.41	155.00	240.05	241.84	200.78	173.18	144.52	105.67	258.65	164.20
2012-13	149.51	158.66	193.63	163.45	168.70	257.74	260.42	177.08	183.78	154.14	105.42	261.38	195.99
2013-14	170.36	169.84	220.14	163.45	184.99	271.23	283.49	176.90	194.20	171.90	115.91	266.33	227.17
2014 Mar	174.55	176.01	229.17	163.45	185.89	279.46	288.01	177.75	194.41	175.87	107.55	264.50	237.58
Apr	178.07	177.81	229.17	163.45	182.98	267.04	288.01	165.65	197.73	176.47	143.77	264.50	237.58
May	178.07	174.58	229.17	163.45	182.40	260.69	288.01	166.52	197.73	176.24	143.77	265.61	237.58
Jun	182.14	172.62	229.17	163.45	182.40	260.69	288.01	172.01	200.28	189.08	143.77	267.48	254.27
Jul	184.69	172.62	229.17	163.45	182.40	260.69	288.01	173.10	201.17	193.10	143.77	268.66	262.86
Aug	184.69	169.34	229.17	163.45	182.40	260.69	288.01	169.47	201.17	194.21	143.77	270.28	270.02
Sep	188.95	169.34	229.17	163.45	180.02	256.53	281.74	171.21	201.17	195.25	143.77	271.20	266.71
Oct	189.35	169.34	229.17	163.45	175.05	254.48	277.92	159.86	201.53	196.00	143.77	270.24	266.71
Nov	190.70	169.34	229.17	163.45	159.11	235.67	254.18	157.65	201.53	198.36	143.77	270.69	266.71
Dec	196.61	169.34	229.17	163.45	142.78	219.90	242.40	134.79	201.53	198.36	143.77	272.69	283.64
2015 Jan	202.05	169.34	229.17	163.45	132.22	195.49	209.53	101.36	201.53	199.84	145.16	274.54	290.15
Feb	202.05	167.70	221.35	163.45	118.71	175.03	178.93	95.56	201.53	197.65	146.55	275.65	290.39
Mar	202.05	162.79	197.92	163.45	118.71	175.03	178.93	100.86	200.74	196.79	146.55	273.84	290.39

Contd.

7.9 Index number of wholesale prices by commodities

Year / month	OTHER TRANSPORTABLE GOODS												
	Insecti- cides	Paints & Varnishes	Medicines	Soaps & Detergent	Auto Tyers	Plastic Products	Glass Sheets	Other Glass Articles	Ceramics & Sanitary	Bricks Blocks & Tiles	Cement	Bed Foams	Matches
(2007-08=100)													
2009-10	112.11	135.74	108.01	117.69	136.43	123.66	146.16	156.19	126.75	129.58	117.30	105.04	108.52
2010-11	125.88	151.75	115.64	130.52	147.14	135.05	152.83	175.04	129.49	140.85	140.80	113.46	111.73
2011-12	125.90	187.97	117.18	151.04	171.17	179.77	168.41	206.10	136.90	165.89	162.19	126.38	118.84
2012-13	120.85	237.85	138.59	167.01	180.56	193.02	192.56	199.82	158.32	176.20	185.77	141.29	132.57
2013-14	143.37	260.43	139.76	180.26	185.96	201.16	207.04	212.10	182.46	193.91	203.42	148.32	143.20
2014 Mar	136.47	268.31	140.31	181.82	185.73	202.33	207.75	214.09	194.56	195.96	207.69	149.67	143.20
Apr	177.92	268.31	140.59	181.82	185.73	202.70	209.86	214.09	199.50	197.05	207.45	149.67	143.20
May	178.94	269.84	141.80	182.20	186.63	203.08	209.86	218.27	199.50	196.15	207.98	149.67	143.20
Jun	181.89	275.71	142.22	183.11	188.21	203.08	209.86	218.27	201.75	200.57	207.76	150.83	143.20
Jul	181.89	275.71	144.21	183.11	188.21	203.08	209.86	218.27	200.07	201.73	207.76	150.83	143.20
Aug	181.05	276.16	144.21	175.81	188.21	205.01	209.86	218.27	200.91	202.38	207.44	150.83	143.20
Sep	178.63	279.37	145.03	176.33	188.28	206.32	209.86	218.27	207.26	203.25	207.79	150.83	143.20
Oct	179.64	280.05	144.59	177.77	188.28	210.90	209.86	227.13	212.17	204.18	210.17	150.83	143.20
Nov	177.41	280.05	144.94	177.83	188.28	214.92	209.86	230.45	212.17	205.47	209.76	155.17	143.20
Dec	172.37	285.78	145.19	178.23	192.43	218.51	226.39	242.20	216.53	206.80	208.92	156.67	143.20
2015 Jan	149.54	288.63	145.19	178.31	192.43	221.88	226.39	242.20	216.53	204.99	208.27	156.67	143.20
Feb	134.91	288.63	145.19	178.31	192.43	222.47	228.76	242.89	216.99	206.92	207.84	156.67	143.20
Mar	142.24	291.17	145.19	178.14	192.43	222.47	228.76	243.63	218.62	208.60	206.83	156.67	143.20

Contd.

7.9 Index number of wholesale prices by commodities

Year/month	METAL PRODUCT MACHINERY & EQUIP									
	Pig Iron	Steel Bars & Sheets	Pipe Fittings	Steel Products	Engine & Motors	Vacuum Pumps	Air Conditioners	Cultivators	Chuff Cutter	Tractors

(2007-08=100)

2009-10	129.91	102.51	124.35	117.63	105.29	111.45	143.04	145.95	121.31	137.08
2010-11	128.97	116.14	129.52	125.59	106.23	112.44	147.52	172.18	127.89	152.78
2011-12	128.97	133.06	140.66	152.22	109.07	115.39	165.34	184.47	131.97	177.34
2012-13	128.97	134.92	143.38	162.79	109.07	115.39	174.17	187.71	140.67	161.96
2013-14	128.97	140.15	163.38	169.47	109.07	115.39	180.79	215.46	146.36	188.81
2014 Mar	128.97	138.60	168.33	170.24	109.07	115.39	181.12	226.90	149.20	193.29
Apr	128.97	138.13	168.33	170.24	109.07	115.39	181.12	226.90	149.20	214.54
May	128.97	139.53	168.33	170.24	109.07	115.39	181.12	226.90	149.20	214.54
Jun	128.97	144.30	175.34	170.24	109.07	115.39	181.12	226.90	149.20	214.54
Jul	128.97	146.08	175.34	170.24	109.07	115.39	181.12	226.90	149.20	214.54
Aug	128.97	149.75	175.34	170.24	109.07	115.39	195.53	226.90	149.20	214.54
Sep	128.97	151.35	191.63	172.77	109.07	115.39	195.53	226.90	149.20	214.54
Oct	128.97	150.97	191.94	173.74	109.07	115.39	195.53	226.90	149.20	214.54
Nov	128.97	148.95	191.94	173.80	109.07	115.39	195.53	226.90	149.20	214.54
Dec	128.97	145.97	191.94	173.80	109.07	115.39	195.53	226.90	149.20	214.54
2015 Jan	128.97	144.48	191.94	173.80	109.07	115.39	195.53	226.90	149.20	214.54
Feb	128.97	141.59	191.94	173.80	109.07	115.39	196.18	226.90	149.20	214.54
Mar	128.97	140.43	191.94	173.80	109.07	115.39	196.18	219.76	149.20	214.54

Contd.

7.9 Index number of wholesale prices by commodities

Year / month	METAL PRODUCT MACHINERY & EQUIP								
	Lathe Machine	Concrete Mixer	Refrige Wash & Sew mach Iron	Electrical Wires	Lighting Equip-ments	Radio & Television	Motor Vehicles	Motor Cycles	Bicycles

(2007-08=100)

2009-10	140.74	132.73	119.22	131.12	108.05	119.91	130.55	113.20	108.90
2010-11	142.43	135.46	138.87	142.63	115.71	122.93	142.13	116.77	134.71
2011-12	147.58	138.83	162.92	160.69	141.05	130.71	155.07	122.52	166.65
2012-13	147.68	138.83	167.54	160.01	147.57	127.52	170.90	125.06	177.20
2013-14	186.40	138.83	188.44	173.65	163.03	126.49	179.74	125.61	181.58
2014 Mar	208.81	138.83	192.37	178.73	163.27	126.49	184.47	126.15	182.84
Apr	208.81	138.83	195.02	178.73	164.75	126.49	182.75	126.48	182.84
May	208.81	138.83	193.39	179.18	164.95	126.49	182.59	126.70	182.84
Jun	208.81	138.83	195.75	179.18	164.95	126.49	182.59	126.70	182.84
Jul	208.81	138.83	195.93	179.18	164.95	126.49	182.59	126.70	182.84
Aug	208.81	138.83	195.93	179.18	164.95	126.49	182.59	126.92	182.84
Sep	208.81	138.83	196.04	184.79	164.95	126.49	182.59	126.92	182.84
Oct	208.81	138.83	196.81	184.79	164.95	126.49	183.03	126.92	182.84
Nov	208.81	138.83	197.85	184.79	165.30	126.49	183.03	126.92	182.84
Dec	208.81	138.83	198.06	190.43	165.30	126.49	183.03	128.20	182.84
2015 Jan	208.81	138.83	198.06	190.43	168.19	126.49	183.03	128.20	185.63
Feb	208.81	138.83	198.16	190.87	168.19	126.49	183.03	128.20	185.63
Mar	208.81	138.83	198.16	190.87	168.19	126.49	183.03	128.20	185.63

Contd.

7.10 Intercity Wholesale Prices of Selected Commodities

Group/Commodity/Item Specification	Unit	City	Prices (Rs.)			% Change in March, 2015 Over	
			Mar., 2015	Feb., 2015	Mar., 2014	Feb., 2015	Mar., 2014
1. Agriculture Forestry & Fishery							
001. Wheat							
0111201. WHEAT AVG. QLTY.	100 KG.	LAH	3475.00	3475.00	4131.25	0.00	-15.89
		FAS	3275.00	3275.00	3875.00	0.00	-15.48
		RAW	3565.00	3562.50	4025.00	0.07	-11.43
		MUL	3250.00	3300.00	3970.00	-1.52	-18.14
		GUJ	3325.00	3312.50	3775.00	0.38	-11.92
		SAH	3281.50	3265.75	3812.50	0.48	-13.93
		SAR	3150.00	3150.00	3687.50	0.00	-14.58
		SKT	3437.50	3175.00	3975.00	8.27	-13.52
		BPR	3312.50	3337.50	3987.50	-0.75	-16.93
		GJT	3250.00	3150.00	4150.00	3.17	-21.69
		KSR	3437.50	3437.50	4112.50	0.00	-16.41
		KAR	3500.00	3500.00	4000.00	0.00	-12.50
		HYD	3100.00	3320.00	3700.00	-6.63	-16.22
		SKR	3287.50	3287.50	4000.00	0.00	-17.81
		LRK	3125.00	3125.00	3750.00	0.00	-16.67
		MPK	2950.00	3200.00	3600.00	-7.81	-18.06
		NWB	3425.00	3300.00	4200.00	3.79	-18.45
		PSH	3315.00	3400.00	4000.00	-2.50	-17.13
		BNU	3300.00	3200.00	4000.00	3.13	-17.50
002. Maize							
0112201. MAIZE AVG. QLTY.	40 KG.	LAH	1150.00	1150.00	1150.00	0.00	0.00
		FAS	925.00	925.00	1110.00	0.00	-16.67
		RAW	1175.00	1175.00	1175.00	0.00	0.00
		SAR	975.00	1025.00	1050.00	-4.88	-7.14
		KSR	1150.00	1150.00	1150.00	0.00	0.00
		KAR	1380.00	1420.00	970.00	-2.82	42.27
		HYD	1100.00	1100.00	1100.00	0.00	0.00
		PSH	960.00	960.00	970.00	0.00	-1.03
		BNU	1350.00	1350.00	1160.00	0.00	16.38
		QTA	1390.00	1390.00	1290.00	0.00	7.75
003. Rice							
0113201. RICE BASMATI SUP. QLTY.	40 KG.	LAH	4310.00	4310.00	4800.00	0.00	-10.21
		FAS	4000.00	4250.00	4250.00	-5.88	-5.88
		RAW	5000.00	5000.00	5150.00	0.00	-2.91
		MUL	3900.00	3900.00	4750.00	0.00	-17.89
		GUJ	3050.00	3050.00	4750.00	0.00	-35.79
		SKT	2980.00	3000.00	4800.00	-0.67	-37.92
		KAR	4700.00	4700.00	5000.00	0.00	-6.00
		HYD	4100.00	4325.00	4650.00	-5.20	-11.83
		MPK	4600.00	4600.00	5200.00	0.00	-11.54
		PSH	3150.00	3150.00	4875.00	0.00	-35.38
		MNG	3600.00	3600.00	4400.00	0.00	-18.18
		QTA	4600.00	5000.00	4700.00	-8.00	-2.13
0113202. RICE BASMATI BROKEN AVG. QLTY.	40 KG.	LAH	2535.00	2535.00	2760.00	0.00	-8.15
		RAW	3075.00	3075.00	3275.00	0.00	-6.11
		GUJ	2100.00	2100.00	2400.00	0.00	-12.50
		SAH	2000.00	2000.00	2700.00	0.00	-25.93
		SKT	1920.00	1920.00	2550.00	0.00	-24.71

Contd.

7.10 Intercity Wholesale Prices of Selected Commodities

Group/Commodity/Item Specification	Unit	City	Prices (Rs.)			% Change in March, 2015 Over	
			Mar., 2015	Feb., 2015	Mar., 2014	Feb., 2015	Mar., 2014
		BPR	2100.00	2100.00	2100.00	0.00	0.00
		GJT	2100.00	2100.00	2505.00	0.00	-16.17
		KSR	2575.00	2575.00	2725.00	0.00	-5.50
		KAR	2760.00	2760.00	2840.00	0.00	-2.82
		HYD	2150.00	2350.00	2400.00	-8.51	-10.42
		SKR	2000.00	2000.00	2300.00	0.00	-13.04
		LRK	3200.00	3200.00	3200.00	0.00	0.00
		MPK	1400.00	1500.00	2000.00	-6.67	-30.00
		PSH	1550.00	1550.00	2600.00	0.00	-40.38
		BNU	1650.00	1650.00	1950.00	0.00	-15.38
		QTA	3100.00	3300.00	2800.00	-6.06	10.71
0113203. RICE IRRI-9 PUNJAB	40 KG.	LAH	2175.00	2175.00	2325.00	0.00	-6.45
		FAS	2600.00	2750.00	2750.00	-5.45	-5.45
		RAW	2250.00	2250.00	2425.00	0.00	-7.22
		SAR	1750.00	1800.00	1650.00	-2.78	6.06
		SKT	1600.00	1600.00	1210.00	0.00	32.23
		QTA	1360.00	1560.00	1460.00	-12.82	-6.85
0113204. RICE IRRI-6 SINDH	40 KG.	KAR	1720.00	1720.00	1960.00	0.00	-12.24
		HYD	1500.00	1500.00	1650.00	0.00	-9.09
		SKR	1200.00	1200.00	1320.00	0.00	-9.09
		LRK	1200.00	1200.00	1260.00	0.00	-4.76
		NWB	1630.00	1630.00	1600.00	0.00	1.88
		PSH	1320.00	1460.00	1600.00	-9.59	-17.50
		QTA	1320.00	1520.00	1420.00	-13.16	-7.04
004. Sorghum / Jowar							
0114201. JOWAR AVG. QLTY.	40 KG.	LAH	1750.00	1750.00	1800.00	0.00	-2.78
		FAS	1250.00	1250.00	1350.00	0.00	-7.41
		SAR	2250.00	2300.00	1900.00	-2.17	18.42
		GJT	2000.00	2000.00	2700.00	0.00	-25.93
		KAR	1260.00	1220.00	990.00	3.28	27.27
		HYD	1550.00	1550.00	1375.00	0.00	12.73
		PSH	1450.00	1450.00	1380.00	0.00	5.07
005. Millet / Bajra							
0118201. BAJRA AVG. QLTY.	40 KG.	LAH	1075.00	1075.00	1125.00	0.00	-4.44
		FAS	975.00	930.00	1050.00	4.84	-7.14
		SAR	1025.00	1050.00	1150.00	-2.38	-10.87
		GJT	900.00	1050.00	1060.00	-14.29	-15.09
		KAR	1080.00	1080.00	1170.00	0.00	-7.69
		HYD	1000.00	1000.00	1150.00	0.00	-13.04
		PSH	1132.75	1160.00	1180.00	-2.35	-4.00
006. Vegetables							
0121201. CABBAGE AVG. QLTY.	100 KG.	LAH	1550.00	1875.00	1825.00	-17.33	-15.07
		FAS	1100.00	1500.00	900.00	-26.67	22.22
		RAW	1975.00	1975.00	2350.00	0.00	-15.96
		MUL	1500.00	1700.00	1500.00	-11.76	0.00
		SAR	2450.00	2050.00	1350.00	19.51	81.48
		SKT	3000.00	3000.00	2000.00	0.00	50.00
		KAR	950.00	1250.00	750.00	-24.00	26.67
		SKR	1200.00	1800.00	1400.00	-33.33	-14.29
		PSH	2100.00	2550.00	2450.00	-17.65	-14.29

Contd.

7.10 Intercity Wholesale Prices of Selected Commodities

Group/Commodity/Item Specification	Unit	City	Prices (Rs.)			% Change in March, 2015 Over	
			Mar., 2015	Feb., 2015	Mar., 2014	Feb., 2015	Mar., 2014
0121301. CAULIFLOWER AVG. QLTY.	100 KG.	LAH	3100.00	950.00	1450.00	226.32	113.79
		FAS	1400.00	1700.00	1500.00	-17.65	-6.67
		MUL	1900.00	1500.00	1300.00	26.67	46.15
		SKT	4000.00	2000.00	3400.00	100.00	17.65
		KAR	3100.00	1450.00	2100.00	113.79	47.62
		SKR	1500.00	1350.00	1400.00	11.11	7.14
		MPK	1700.00	1700.00	2700.00	0.00	-37.04
		PSH	2600.00	1900.00	2300.00	36.84	13.04
		QTA	2700.00	3200.00	4000.00	-15.63	-32.50
0122201. CUCUMBER (KHEERA) AVG. QLTY.	100 KG.	LAH	2750.00	4175.00	4250.00	-34.13	-35.29
		FAS	1850.00	3250.00	1800.00	-43.08	2.78
		RAW	2350.00	3100.00	2025.00	-24.19	16.05
		MUL	1800.00	3250.00	2250.00	-44.62	-20.00
		GUJ	2800.00	4000.00	1525.00	-30.00	83.61
		SAR	2650.00	3575.00	4000.00	-25.87	-33.75
		SKT	3000.00	5500.00	2000.00	-45.45	50.00
		KAR	2300.00	2900.00	1850.00	-20.69	24.32
		HYD	3500.00	5000.00	3500.00	-30.00	0.00
		SKR	2300.00	3000.00	2100.00	-23.33	9.52
		PSH	2400.00	5000.00	2500.00	-52.00	-4.00
		BNU	3000.00	4500.00	2900.00	-33.33	3.45
		QTA	3200.00	5200.00	4000.00	-38.46	-20.00
		0122401. TOMATOES AVG. QLTY.	40 KG.	LAH	1430.00	1315.00	1225.00
FAS	1700.00			1700.00	1100.00	0.00	54.55
RAW	2325.00			1787.50	1612.50	30.07	44.19
MUL	1700.00			1500.00	1900.00	13.33	-10.53
GUJ	2100.00			2200.00	1325.00	-4.55	58.49
SAH	2100.00			2100.00	1100.00	0.00	90.91
SAR	1650.00			1850.00	1150.00	-10.81	43.48
SKT	2000.00			2000.00	1600.00	0.00	25.00
BPR	2040.00			1520.00	1640.00	34.21	24.39
GJT	2100.00			2200.00	1550.00	-4.55	35.48
KAR	760.00			1130.00	1100.00	-32.74	-30.91
HYD	1350.00			1250.00	1650.00	8.00	-18.18
SKR	1111.00			757.50	1800.00	46.67	-38.28
LRK	2400.00			1920.00	2000.00	25.00	20.00
MPK	1040.00			650.00	600.00	60.00	73.33
PSH	2160.00			1550.00	1550.00	39.35	39.35
0123201. PEAS (MATAR) AVG. QLTY.	100 KG.			BNU	1700.00	1600.00	1350.00
		MNG	2150.00	2100.00	1820.00	2.38	18.13
		QTA	1680.00	1480.00	1800.00	13.51	-6.67
		LAH	1550.00	1900.00	4150.00	-18.42	-62.65
		FAS	1850.00	2100.00	2250.00	-11.90	-17.78
		RAW	1750.00	2050.00	3475.00	-14.63	-49.64
		GUJ	2000.00	2250.00	4250.00	-11.11	-52.94
		SKT	2000.00	2000.00	4000.00	0.00	-50.00
KAR	3500.00	2900.00	2900.00	20.69	20.69		
SKR	2400.00	2500.00	3800.00	-4.00	-36.84		
MPK	3500.00	2500.00	4600.00	40.00	-23.91		
PSH	5200.00	4100.00	4500.00	26.83	15.56		

Contd.

7.10 Intercity Wholesale Prices of Selected Commodities

Group/Commodity/Item Specification	Unit	City	Prices (Rs.)			% Change in March, 2015 Over	
			Mar., 2015	Feb., 2015	Mar., 2014	Feb., 2015	Mar., 2014
0124101. TURNIP AVG. QLTY.	100 KG.	BNU	3600.00	3500.00	4100.00	2.86	-12.20
		QTA	4200.00	4200.00	6500.00	0.00	-35.38
		LAH	875.00	875.00	1075.00	0.00	-18.60
		FAS	700.00	700.00	900.00	0.00	-22.22
		RAW	1425.00	1375.00	1575.00	3.64	-9.52
		MUL	850.00	700.00	900.00	21.43	-5.56
		SKT	1500.00	1500.00	1800.00	0.00	-16.67
		KAR	1450.00	1250.00	1250.00	16.00	16.00
		SKR	1000.00	800.00	1300.00	25.00	-23.08
		PSH	1200.00	1550.00	1350.00	-22.58	-11.11
0124102. CARROT AVG. QLTY.	100 KG.	MNG	1700.00	1700.00	1700.00	0.00	0.00
		QTA	1200.00	1200.00	1800.00	0.00	-33.33
		LAH	1825.00	1825.00	1175.00	0.00	55.32
		FAS	1600.00	1100.00	1100.00	45.45	45.45
		RAW	1675.00	1675.00	1950.00	0.00	-14.10
		MUL	1300.00	1100.00	900.00	18.18	44.44
		GUJ	1450.00	1750.00	1850.00	-17.14	-21.62
		SAR	2387.50	1250.00	1250.00	91.00	91.00
		SKT	2500.00	2250.00	2500.00	11.11	0.00
		KAR	1100.00	2450.00	1225.00	-55.10	-10.20
0124201. GARLIC	40 KG.	SKR	1700.00	1400.00	510.77	21.43	232.83
		MPK	1500.00	1200.00	1400.00	25.00	7.14
		PSH	2300.00	2250.00	1550.00	2.22	48.39
		MNG	3050.00	2575.00	2500.00	18.45	22.00
		QTA	1700.00	2700.00	2200.00	-37.04	-22.73
		LAH	5030.00	6062.50	5250.00	-17.03	-4.19
		FAS	3800.00	3800.00	3400.00	0.00	11.76
		RAW	3650.00	3700.00	4150.00	-1.35	-12.05
		SAR	4760.00	5050.00	3700.00	-5.74	28.65
		SKT	5200.00	6000.00	5550.00	-13.33	-6.31
0124301. ONIONS DRY AVG. QLTY.	40 KG.	GJT	4800.00	4800.00	3850.00	0.00	24.68
		KAR	5000.00	4100.00	5000.00	21.95	0.00
		HYD	4800.00	4550.00	5000.00	5.49	-4.00
		SKR	4400.00	4000.00	5300.00	10.00	-16.98
		PSH	4600.00	5800.00	5100.00	-20.69	-9.80
		MNG	5100.00	5100.00	7100.00	0.00	-28.17
		QTA	4400.00	4600.00	6400.00	-4.35	-31.25
		LAH	625.00	700.00	910.00	-10.71	-31.32
		FAS	900.00	560.00	900.00	60.71	0.00
		RAW	1125.00	787.50	1525.00	42.86	-26.23
		MUL	850.00	550.00	850.00	54.55	0.00
		GUJ	1000.00	700.00	1150.00	42.86	-13.04
		SAH	760.00	760.00	1000.00	0.00	-24.00
		SAR	1040.00	504.00	1100.00	106.35	-5.45
		SKT	1200.00	750.00	1450.00	60.00	-17.24
		BPR	1000.00	620.00	840.00	61.29	19.05
		GJT	950.00	600.00	1175.00	58.33	-19.15
		KSR	645.00	690.00	1075.00	-6.52	-40.00
		KAR	580.00	460.00	760.00	26.09	-23.68
		HYD	525.00	525.00	790.00	0.00	-33.54

Contd.

7.10 Intercity Wholesale Prices of Selected Commodities

Group/Commodity/Item Specification	Unit	City	Prices (Rs.)			% Change in March, 2015 Over	
			Mar., 2015	Feb., 2015	Mar., 2014	Feb., 2015	Mar., 2014
		SKR	560.00	400.00	675.00	40.00	-17.04
		LRK	800.00	600.00	1100.00	33.33	-27.27
		MPK	500.00	400.00	640.00	25.00	-21.88
		NWB	800.00	480.00	800.00	66.67	0.00
		PSH	1120.00	760.00	1150.00	47.37	-2.61
		BNU	1100.00	800.00	1250.00	37.50	-12.00
		MNG	1225.00	1040.00	1500.00	17.79	-18.33
0124901. RADDISH AVG. QLTY.	100 KG.	QTA	530.00	530.00	1200.00	0.00	-55.83
		RAW	1325.00	1325.00	1525.00	0.00	-13.11
		MUL	750.00	900.00	1100.00	-16.67	-31.82
		GUJ	1050.00	1050.00	1750.00	0.00	-40.00
		SAR	1275.00	900.00	1100.00	41.67	15.91
		SKT	1500.00	1350.00	1550.00	11.11	-3.23
		KAR	1250.00	950.00	650.00	31.58	92.31
		MPK	1000.00	1000.00	1100.00	0.00	-9.09
		PSH	667.00	1550.00	800.00	-56.97	-16.63
007. Fresh Fruits							
0131201. BANANA AVG. QLTY.	DOZ.	LAH	37.50	47.00	59.00	-20.21	-36.44
		FAS	42.50	42.50	42.50	0.00	0.00
		RAW	78.75	73.75	69.00	6.78	14.13
		MUL	67.50	62.50	47.50	8.00	42.11
		GUJ	47.50	47.50	62.50	0.00	-24.00
		SKT	50.00	50.00	65.00	0.00	-23.08
		BPR	52.50	52.50	47.50	0.00	10.53
		GJT	45.50	45.50	50.00	0.00	-9.00
		KAR	35.00	29.00	36.50	20.69	-4.11
		HYD	43.50	39.00	40.00	11.54	8.75
		SKR	42.50	35.00	45.00	21.43	-5.56
		MPK	25.00	25.00	18.00	0.00	38.89
		PSH	42.50	45.00	45.00	-5.56	-5.56
		MNG	65.00	65.00	60.00	0.00	8.33
0131701. PAPAYA (PAPETA)	40 KG.	LAH	3700.00	3700.00	2250.00	0.00	64.44
		KAR	1900.00	3400.00	1640.00	-44.12	15.85
		HYD	2500.00	3200.00	1350.00	-21.88	85.19
		MPK	2600.00	2600.00	1600.00	0.00	62.50
0132301. MALTA AVG. QLTY.	100	LAH	850.00	725.00	925.00	17.24	-8.11
		FAS	775.00	600.00	550.00	29.17	40.91
		RAW	775.00	725.00	687.50	6.90	12.73
		SAR	475.00	475.00	475.00	0.00	0.00
		KAR	850.00	650.00	700.00	30.77	21.43
		HYD	900.00	900.00	1075.00	0.00	-16.28
		PSH	683.50	650.00	800.00	5.15	-14.56
		QTA	340.00	340.00	650.00	0.00	-47.69
0132302. KINO AVG. QLTY.	100	LAH	700.00	525.00	850.00	33.33	-17.65
		FAS	475.00	425.00	362.50	11.76	31.03
		RAW	425.00	425.00	612.50	0.00	-30.61
		SAR	437.50	425.00	230.00	2.94	90.22
		KAR	425.00	325.00	500.00	30.77	-15.00
		HYD	500.00	500.00	500.00	0.00	0.00

Contd.

7.10 Intercity Wholesale Prices of Selected Commodities

Group/Commodity/Item Specification	Unit	City	Prices (Rs.)			% Change in March, 2015 Over	
			Mar., 2015	Feb., 2015	Mar., 2014	Feb., 2015	Mar., 2014
0134401. STRAWBURY	40 KG.	PSH	450.00	550.00	475.00	-18.18	-5.26
		QTA	340.00	340.00	650.00	0.00	-47.69
		LAH	2900.00	2900.00	3250.00	0.00	-10.77
		RAW	7550.00	11750.00	5900.00	-35.74	27.97
		KAR	5800.00	8400.00	7600.00	-30.95	-23.68
0135101. APPLE AVG. QLTY.	40 KG.	SKR	4800.00	6000.00	5000.00	-20.00	-4.00
		LAH	3100.00	2850.00	2650.00	8.77	16.98
		RAW	2525.00	2525.00	2125.00	0.00	18.82
		MUL	4200.00	4000.00	2500.00	5.00	68.00
		KAR	2500.00	2200.00	1700.00	13.64	47.06
0135102. APPLE SUP. QLTY.	40 KG.	HYD	2250.00	2250.00	1700.00	0.00	32.35
		SKR	2142.00	2142.00	2000.00	0.00	7.10
		PSH	2600.00	2900.00	2100.00	-10.34	23.81
		MNG	4000.00	4000.00	3200.00	0.00	25.00
		QTA	3800.00	3400.00	3400.00	11.76	11.76
0135901. GUAVA AVG. QLTY.	40 KG.	LAH	5350.00	5050.00	4300.00	5.94	24.42
		RAW	5550.00	5550.00	5175.00	0.00	7.25
		GJT	4625.00	4550.00	5250.00	1.65	-11.90
		KAR	3900.00	3280.00	2500.00	18.90	56.00
		PSH	3200.00	3200.00	3200.00	0.00	0.00
0136101. WATER MELON	40 KG.	MNG	5100.00	5100.00	4000.00	0.00	27.50
		QTA	4800.00	4400.00	4400.00	9.09	9.09
		LAH	2625.00	2540.00	1950.00	3.35	34.62
		RAW	2125.00	2225.00	1875.00	-4.49	13.33
		MUL	2300.00	2100.00	1700.00	9.52	35.29
0136102. MUSK MELON (SARDA/GARMA)	40 KG.	KAR	1320.00	1320.00	1220.00	0.00	8.20
		HYD	1200.00	1600.00	1600.00	-25.00	-25.00
		PSH	2100.00	2200.00	1300.00	-4.55	61.54
		QTA	1880.00	1880.00	2600.00	0.00	-27.69
		LAH	1050.00	1050.00	1425.00	0.00	-26.32
0136103. SWEET MELON (KHURBOZA)	40 KG.	FAS	700.00	700.00	450.00	0.00	55.56
		RAW	1375.00	1375.00	1235.00	0.00	11.34
		MUL	750.00	750.00	750.00	0.00	0.00
		KSR	925.00	925.00	1150.00	0.00	-19.57
		KAR	1240.00	1240.00	645.00	0.00	92.25
0136102. MUSK MELON (SARDA/GARMA)	40 KG.	HYD	1400.00	1400.00	1100.00	0.00	27.27
		SKR	1200.00	1000.00	625.00	20.00	92.00
		PSH	1100.00	1100.00	750.00	0.00	46.67
		QTA	760.00	760.00	750.00	0.00	1.33
		LAH	2100.00	1550.00	2325.00	35.48	-9.68
0136103. SWEET MELON (KHURBOZA)	40 KG.	RAW	2625.00	1275.00	1275.00	105.88	105.88
		SKT	1200.00	1200.00	1400.00	0.00	-14.29
		KAR	1900.00	1500.00	1220.00	26.67	55.74
		PSH	1640.00	1640.00	1000.00	0.00	64.00
		LAH	1750.00	1750.00	1550.00	0.00	12.90
0136103. SWEET MELON (KHURBOZA)	40 KG.	RAW	3050.00	3050.00	1675.00	0.00	82.09
		KAR	2100.00	2100.00	1100.00	0.00	90.91
		HYD	2500.00	2500.00	1600.00	0.00	56.25

Contd.

7.10 Intercity Wholesale Prices of Selected Commodities

Group/Commodity/Item Specification	Unit	City	Prices (Rs.)			% Change in March, 2015 Over			
			Mar., 2015	Feb., 2015	Mar., 2014	Feb., 2015	Mar., 2014		
008. Dry Fruits									
0138101. ALMOND KAGZI(IN SHELL)AVG. QLTY.	40 KG.	LAH	21800.00	21800.00	19000.00	0.00	14.74		
		RAW	14250.00	14250.00	10900.00	0.00	30.73		
		MUL	26500.00	25000.00	17000.00	6.00	55.88		
		KAR	20400.00	20400.00	15900.00	0.00	28.30		
		HYD	20000.00	20000.00	13650.00	0.00	46.52		
		MPK	24000.00	24000.00	16000.00	0.00	50.00		
		PSH	26000.00	25000.00	19250.00	4.00	35.06		
		MNG	26400.00	26400.00	23200.00	0.00	13.79		
		QTA	13200.00	13200.00	12600.00	0.00	4.76		
		0138401. CHHOARA (DRY DATES) AVG. QLTY.	40 KG.	LAH	3100.00	3100.00	2900.00	0.00	6.90
				FAS	2300.00	2300.00	1850.00	0.00	24.32
				RAW	4150.00	4150.00	3775.00	0.00	9.93
				MUL	3500.00	3500.00	3100.00	0.00	12.90
KAR	3900.00			3900.00	3685.00	0.00	5.83		
HYD	3300.00			3260.00	2850.00	1.23	15.79		
MPK	2000.00			2000.00	1800.00	0.00	11.11		
0138501. PISTACHIO(WITHOUT SHELL)AVG. QLTY	40 KG.	PSH	3200.00	2300.00	2825.00	39.13	13.27		
		BNU	3700.00	3700.00	4000.00	0.00	-7.50		
		LAH	74500.00	74500.00	67000.00	0.00	11.19		
		RAW	75250.00	81250.00	89000.00	-7.38	-15.45		
		MUL	81000.00	81000.00	87000.00	0.00	-6.90		
		KAR	82000.00	82000.00	64200.00	0.00	27.73		
		HYD	80000.00	84000.00	85000.00	-4.76	-5.88		
		SKR	83500.00	83500.00	92000.00	0.00	-9.24		
		PSH	75000.00	78000.00	71000.00	-3.85	5.63		
		QTA	58000.00	58000.00	58000.00	0.00	0.00		
0138901. COCONUT DRY AVG. QLTY.	40 KG.	LAH	10250.00	10250.00	5900.00	0.00	73.73		
		MUL	9100.00	9300.00	8700.00	-2.15	4.60		
		GJT	9000.00	9600.00	8200.00	-6.25	9.76		
		KAR	9400.00	9400.00	7250.00	0.00	29.66		
		HYD	10000.00	10200.00	8250.00	-1.96	21.21		
		SKR	9600.00	9600.00	9200.00	0.00	4.35		
		MPK	9400.00	9400.00	8400.00	0.00	11.90		
		PSH	9600.00	10000.00	8000.00	-4.00	20.00		
		MNG	10000.00	10400.00	9000.00	-3.85	11.11		
		009. Cotton Seeds							
0143101. COTTON SEEDS	40 KG.	FAS	975.00	1150.00	1350.00	-15.22	-27.78		
		MUL	1060.00	1090.00	1225.00	-2.75	-13.47		
		SAH	985.00	985.00	1400.00	0.00	-29.64		
		SAR	1325.00	1300.00	925.00	1.92	43.24		
		SKT	1470.00	1400.00	1200.00	5.00	22.50		
		KSR	1425.00	1425.00	1425.00	0.00	0.00		
		KAR	2520.00	2440.00	1920.00	3.28	31.25		
		HYD	972.00	1200.00	964.00	-19.00	0.83		
		010. Other Oil Seeds							
		0144201. MUSTARD SEEDS	40 KG.	FAS	1750.00	2250.00	2450.00	-22.22	-28.57
MUL	2150.00			2225.00	2600.00	-3.37	-17.31		
SAH	1950.00			1950.00	2300.00	0.00	-15.22		
BPR	2050.00			2350.00	2650.00	-12.77	-22.64		

Contd.

7.10 Intercity Wholesale Prices of Selected Commodities

Group/Commodity/Item Specification	Unit	City	Prices (Rs.)			% Change in March, 2015 Over	
			Mar., 2015	Feb., 2015	Mar., 2014	Feb., 2015	Mar., 2014
		KSR	2750.00	2750.00	2750.00	0.00	0.00
		KAR	2680.00	2540.00	2465.00	5.51	8.72
		HYD	2400.00	2400.00	2325.00	0.00	3.23
		MPK	2000.00	2000.00	2500.00	0.00	-20.00
		NWB	3200.00	3200.00	3000.00	0.00	6.67
		PSH	3200.00	3200.00	2680.00	0.00	19.40
011. Edible Roots / Potatoes							
0151001. POTATOES WHITE AVG. QLTY.	40 KG.	KAR	420.00	420.00	990.00	0.00	-57.58
		HYD	675.00	675.00	1150.00	0.00	-41.30
		SKR	500.00	580.00	950.00	-13.79	-47.37
		MPK	400.00	400.00	1280.00	0.00	-68.75
		QTA	640.00	840.00	1350.00	-23.81	-52.59
0151002. POTATOES RED AVG. QLTY.	40 KG.	LAH	685.00	685.00	925.00	0.00	-25.95
		FAS	560.00	600.00	900.00	-6.67	-37.78
		RAW	710.00	710.00	1465.00	0.00	-51.54
		MUL	590.00	590.00	1150.00	0.00	-48.70
		GUJ	550.00	650.00	850.00	-15.38	-35.29
		SAH	735.00	760.00	1150.00	-3.29	-36.09
		SAR	680.00	490.00	760.00	38.78	-10.53
		SKT	700.00	800.00	1425.00	-12.50	-50.88
		BPR	620.00	645.00	1200.00	-3.88	-48.33
		PSH	720.00	840.00	1100.00	-14.29	-34.55
		MNG	960.00	1025.00	1400.00	-6.34	-31.43
012. Stimulant & Spice Crops							
0165201. RED CHILLIES DRY(WHOLE)	40 KG.	LAH	9575.00	9425.00	5900.00	1.59	62.29
		FAS	7200.00	7400.00	5650.00	-2.70	27.43
		RAW	9050.00	9050.00	6525.00	0.00	38.70
		MUL	7100.00	7500.00	6100.00	-5.33	16.39
		KAR	9000.00	9000.00	5100.00	0.00	76.47
		HYD	7500.00	7500.00	6000.00	0.00	25.00
		MPK	7200.00	7500.00	4800.00	-4.00	50.00
		PSH	8600.00	8000.00	6300.00	7.50	36.51
		QTA	10600.00	10600.00	10600.00	0.00	0.00
0165401. CUMINSEED WHITE 50 G.PKT.NAT.	EACH	LAH	49.50	48.90	46.80	1.23	5.77
		FAS	48.28	48.28	48.28	0.00	0.00
		RAW	46.00	46.00	46.00	0.00	0.00
		MUL	48.67	48.67	48.67	0.00	0.00
		KAR	50.00	50.00	42.00	0.00	19.05
		HYD	52.00	52.00	50.00	0.00	4.00
		MPK	40.45	40.45	40.45	0.00	0.00
		PSH	51.00	51.00	51.00	0.00	0.00
		MNG	45.00	45.00	50.00	0.00	-10.00
		QTA	46.00	46.00	46.00	0.00	0.00
0165402. CARDAMOM LARGE	40 KG.	LAH	98500.00	98500.00	82000.00	0.00	20.12
		RAW	95500.00	95500.00	72250.00	0.00	32.18
		MUL	119000.00	121000.00	87000.00	-1.65	36.78
		KAR	122000.00	116000.00	85000.00	5.17	43.53
		HYD	120000.00	108000.00	78250.00	11.11	53.35
		MPK	110000.00	110000.00	86000.00	0.00	27.91

Contd.

7.10 Intercity Wholesale Prices of Selected Commodities

Group/Commodity/Item Specification	Unit	City	Prices (Rs.)			% Change in March, 2015 Over			
			Mar., 2015	Feb., 2015	Mar., 2014	Feb., 2015	Mar., 2014		
0165403. CARDAMOM SMALL	KG.	PSH	123000.00	122000.00	77000.00	0.82	59.74		
		QTA	104000.00	104000.00	82000.00	0.00	26.83		
		LAH	1175.00	1175.00	1125.00	0.00	4.44		
		RAW	1325.00	1325.00	1775.00	0.00	-25.35		
		MUL	1250.00	1300.00	1300.00	-3.85	-3.85		
		KAR	1225.00	1225.00	1225.00	0.00	0.00		
		HYD	1400.00	1400.00	1400.00	0.00	0.00		
		MPK	1000.00	1000.00	800.00	0.00	25.00		
0165501. CINNAMON	40 KG.	PSH	1375.00	1250.00	1150.00	10.00	19.57		
		QTA	925.00	925.00	2600.00	0.00	-64.42		
		RAW	9250.00	9250.00	6125.00	0.00	51.02		
		MUL	13250.00	13250.00	8300.00	0.00	59.64		
0165701. GINGER GREEN	40 KG.	KAR	10600.00	9800.00	9000.00	8.16	17.78		
		PSH	10000.00	10000.00	9250.00	0.00	8.11		
		QTA	5100.00	5100.00	5100.00	0.00	0.00		
		LAH	6625.00	6625.00	7250.00	0.00	-8.62		
		FAS	3900.00	3900.00	6500.00	0.00	-40.00		
		RAW	5050.00	5450.00	7650.00	-7.34	-33.99		
		SAR	4720.00	4540.00	7350.00	3.96	-35.78		
		SKT	6200.00	6000.00	9100.00	3.33	-31.87		
		KAR	4300.00	4300.00	6200.00	0.00	-30.65		
		HYD	5550.00	5550.00	8100.00	0.00	-31.48		
		SKR	4600.00	4250.00	7500.00	8.24	-38.67		
		PSH	5100.00	5400.00	7500.00	-5.56	-32.00		
013. Pulses	40 KG.	MNG	7200.00	7200.00	10600.00	0.00	-32.08		
		QTA	4400.00	4600.00	6600.00	-4.35	-33.33		
		0170101. KIDNEY BEANS DRY WHOLE (LOBIA)	40 KG.	LAH	5450.00	5450.00	5450.00	0.00	0.00
		RAW		4825.00	4825.00	4375.00	0.00	10.29	
		MUL		4100.00	4100.00	4100.00	0.00	0.00	
		KSR		5650.00	5650.00	5900.00	0.00	-4.24	
		KAR		4100.00	4300.00	3300.00	-4.65	24.24	
		HYD		3000.00	3000.00	3400.00	0.00	-11.76	
PSH	3350.00	3650.00		5000.00	-8.22	-33.00			
BNU	4500.00	4500.00		4500.00	0.00	0.00			
0170401. MASOOR WHOLE AVG. QLTY.	100 KG.	QTA	5000.00	3000.00	3300.00	66.67	51.52		
		LAH	11200.00	11200.00	11250.00	0.00	-0.44		
		FAS	9250.00	9250.00	8200.00	0.00	12.80		
		RAW	11250.00	11250.00	10250.00	0.00	9.76		
		MUL	10100.00	10100.00	8900.00	0.00	13.48		
		SAR	9750.00	10000.00	8750.00	-2.50	11.43		
		SKT	12000.00	12000.00	11000.00	0.00	9.09		
		BPR	11750.00	11750.00	8600.00	0.00	36.63		
		GJT	10000.00	10500.00	8750.00	-4.76	14.29		
		KSR	11150.00	11150.00	11750.00	0.00	-5.11		
		KAR	10250.00	10250.00	9100.00	0.00	12.64		
		HYD	9800.00	9800.00	8750.00	0.00	12.00		
		SKR	9500.00	9500.00	9000.00	0.00	5.56		
LRK	10000.00	10500.00	0.00	-4.76	-----				
MPK	10500.00	10500.00	9000.00	0.00	16.67				

Contd.

7.10 Intercity Wholesale Prices of Selected Commodities

Group/Commodity/Item Specification	Unit	City	Prices (Rs.)			% Change in March, 2015 Over	
			Mar., 2015	Feb., 2015	Mar., 2014	Feb., 2015	Mar., 2014
0170402. MASOOR SPLIT AVG. QLTY.	100 KG.	PSH	11200.00	12050.00	9900.00	-7.05	13.13
		QTA	13000.00	13500.00	12750.00	-3.70	1.96
		LAH	11650.00	11650.00	11750.00	0.00	-0.85
		FAS	9700.00	9900.00	9250.00	-2.02	4.86
		RAW	12900.00	12900.00	11250.00	0.00	14.67
		MUL	10750.00	10750.00	9500.00	0.00	13.16
		SAR	10950.00	12125.00	12500.00	-9.69	-12.40
		SKT	9000.00	6000.00	12000.00	50.00	-25.00
		BPR	11750.00	11750.00	10000.00	0.00	17.50
		GJT	12000.00	12500.00	14100.00	-4.00	-14.89
		KAR	11250.00	11250.00	9600.00	0.00	17.19
		HYD	11000.00	11000.00	9350.00	0.00	17.65
		SKR	12500.00	12500.00	11400.00	0.00	9.65
		LRK	11800.00	12000.00	11000.00	-1.67	7.27
0170901. GRAM WHOLE YELLOW AVG. QLTY.	100 KG.	MPK	12000.00	12000.00	10000.00	0.00	20.00
		PSH	11200.00	12050.00	9450.00	-7.05	18.52
		QTA	14200.00	14200.00	12650.00	0.00	12.25
		LAH	11750.00	11750.00	5500.00	0.00	113.64
		FAS	5400.00	5400.00	6025.00	0.00	-10.37
		RAW	9050.00	9050.00	8750.00	0.00	3.43
		MUL	8300.00	8300.00	8600.00	0.00	-3.49
		SAR	5875.00	5750.00	7900.00	2.17	-25.63
		BPR	9250.00	9250.00	8500.00	0.00	8.82
		GJT	8500.00	8500.00	8500.00	0.00	0.00
		KAR	8500.00	8300.00	8400.00	2.41	1.19
		HYD	9000.00	9000.00	9000.00	0.00	0.00
		SKR	9500.00	9500.00	7500.00	0.00	26.67
		MPK	8400.00	8400.00	8600.00	0.00	-2.33
0170902. GRAM SPLIT AVG. QLTY.	100 KG.	PSH	7150.00	8350.00	8500.00	-14.37	-15.88
		BNU	8200.00	8500.00	9000.00	-3.53	-8.89
		QTA	13500.00	13500.00	12750.00	0.00	5.88
		LAH	6400.00	6625.00	5450.00	-3.40	17.43
		FAS	5300.00	5300.00	4900.00	0.00	8.16
		RAW	7100.00	7100.00	6050.00	0.00	17.36
		MUL	5950.00	6300.00	5750.00	-5.56	3.48
		GUJ	6500.00	7000.00	5850.00	-7.14	11.11
		SAR	6000.00	6225.00	5250.00	-3.61	14.29
		SKT	6200.00	6200.00	5900.00	0.00	5.08
		BPR	6750.00	6750.00	6000.00	0.00	12.50
		GJT	5800.00	6375.00	5700.00	-9.02	1.75
		KAR	6100.00	6300.00	4900.00	-3.17	24.49
		HYD	6000.00	6500.00	6150.00	-7.69	-2.44
0170903. MASH WHOLE AVG. QLTY.	100 KG.	SKR	6000.00	6000.00	6125.00	0.00	-2.04
		MPK	6800.00	6800.00	6500.00	0.00	4.62
		PSH	7250.00	7500.00	6600.00	-3.33	9.85
		BNU	6300.00	6500.00	6100.00	-3.08	3.28
		QTA	8600.00	9000.00	7700.00	-4.44	11.69
		LAH	13575.00	13400.00	9100.00	1.31	49.18
		FAS	10500.00	10500.00	9250.00	0.00	13.51
		RAW	13000.00	13000.00	9750.00	0.00	33.33

Contd.

7.10 Intercity Wholesale Prices of Selected Commodities

Group/Commodity/Item Specification	Unit	City	Prices (Rs.)			% Change in March, 2015 Over	
			Mar., 2015	Feb., 2015	Mar., 2014	Feb., 2015	Mar., 2014
0170904. MASH SPLIT AVG. QLTY.	100 KG.	MUL	11900.00	11900.00	9100.00	0.00	30.77
		SKT	13000.00	13000.00	10500.00	0.00	23.81
		KSR	13250.00	13000.00	8850.00	1.92	49.72
		KAR	12250.00	12250.00	8950.00	0.00	36.87
		LAH	16125.00	15650.00	11250.00	3.04	43.33
		FAS	12000.00	12000.00	10675.00	0.00	12.41
		RAW	14250.00	14250.00	12250.00	0.00	16.33
		MUL	13650.00	13900.00	10750.00	-1.80	26.98
		SKT	15000.00	15000.00	11250.00	0.00	33.33
		KSR	15900.00	15350.00	11300.00	3.58	40.71
		KAR	13250.00	13250.00	9650.00	0.00	37.31
		HYD	12500.00	12500.00	10050.00	0.00	24.38
		SKR	13500.00	13500.00	11250.00	0.00	20.00
		MPK	13400.00	13400.00	11000.00	0.00	21.82
0170905. MOONG WHOLE AVG. QLTY.	100 KG.	PSH	15800.00	15200.00	11000.00	3.95	43.64
		MNG	12000.00	12800.00	10800.00	-6.25	11.11
		QTA	17600.00	17600.00	13200.00	0.00	33.33
		LAH	13275.00	12850.00	12250.00	3.31	8.37
		FAS	12250.00	13250.00	11250.00	-7.55	8.89
		RAW	13750.00	13750.00	11750.00	0.00	17.02
		MUL	12250.00	12600.00	11750.00	-2.78	4.26
		SKT	14000.00	14000.00	12250.00	0.00	14.29
		GJT	13800.00	14000.00	10750.00	-1.43	28.37
		KSR	13900.00	13650.00	12250.00	1.83	13.47
		KAR	14250.00	13750.00	9100.00	3.64	56.59
		SKR	12000.00	12000.00	12250.00	0.00	-2.04
		PSH	12750.00	13700.00	12450.00	-6.93	2.41
		MNG	12750.00	13300.00	9020.00	-4.14	41.35
0170906. MOONG SPLIT AVG. QLTY.	100 KG.	QTA	18000.00	18000.00	14300.00	0.00	25.87
		LAH	14850.00	14600.00	12550.00	1.71	18.33
		FAS	13250.00	14500.00	12250.00	-8.62	8.16
		RAW	14100.00	14100.00	13100.00	0.00	7.63
		MUL	14250.00	14750.00	13900.00	-3.39	2.52
		SKT	14000.00	14000.00	13250.00	0.00	5.66
		GJT	14750.00	15000.00	13000.00	-1.67	13.46
		KAR	15250.00	14750.00	11400.00	3.39	33.77
		HYD	15000.00	15000.00	13400.00	0.00	11.94
		SKR	15000.00	15000.00	14250.00	0.00	5.26
		MPK	16600.00	16600.00	14200.00	0.00	16.90
		PSH	12750.00	15550.00	13750.00	-18.01	-7.27
		MNG	14000.00	15000.00	11700.00	-6.67	19.66
		QTA	17600.00	17600.00	13900.00	0.00	26.62
014. Sugar Crops							
0180206. SUGAR CANE (OPEN MARKET)	40 KG.	FAS	175.00	177.50	177.50	-1.41	-1.41
		HYD	182.00	182.00	175.00	0.00	4.00
		PSH	212.00	212.00	180.00	0.00	17.78
015. Fibre Crops							
0192101. COTTON SPOT RATE EX-KAR.	40 KG.	KAR	5531.00	5384.00	7362.00	2.73	-24.87
0192201. JUTE BAGS LOCAL	100	LAH	12250.00	12250.00	12250.00	0.00	0.00

Contd.

7.10 Intercity Wholesale Prices of Selected Commodities

Group/Commodity/Item Specification	Unit	City	Prices (Rs.)			% Change in March, 2015 Over	
			Mar., 2015	Feb., 2015	Mar., 2014	Feb., 2015	Mar., 2014
		FAS	9000.00	9000.00	9000.00	0.00	0.00
		KAR	11750.00	11250.00	9900.00	4.44	18.69
		PSH	9500.00	9500.00	9500.00	0.00	0.00
016. Unmanufactured Tobacco							
0197001. TOBACCO SIND KARO	40 KG.	SAR	5200.00	5175.00	4200.00	0.48	23.81
		SKR	2200.00	2200.00	2200.00	0.00	0.00
		LRK	2500.00	2500.00	1980.00	0.00	26.26
0197002. TOBACCO DESI(MITHA)	40 KG.	LAH	5450.00	5450.00	5050.00	0.00	7.92
		SAR	6600.00	6550.00	5850.00	0.76	12.82
		HYD	5000.00	5000.00	4000.00	0.00	25.00
		QTA	2800.00	2800.00	2545.00	0.00	10.02
0197003. TOBACCO SUFAID PATHA	40 KG.	MUL	7100.00	7100.00	6600.00	0.00	7.58
		SAR	4850.00	4795.00	3250.00	1.15	49.23
		KAR	2780.00	2690.00	2690.00	3.35	3.35
		HYD	4500.00	4500.00	3250.00	0.00	38.46
		QTA	5415.00	5415.00	5415.00	0.00	0.00
0197004. TOBACCO HUKKA TWISTED	40 KG.	LAH	4450.00	4450.00	4300.00	0.00	3.49
		RAW	2475.00	2475.00	2375.00	0.00	4.21
		MUL	4700.00	4700.00	4300.00	0.00	9.30
		KSR	4650.00	4650.00	4200.00	0.00	10.71
		HYD	5000.00	5000.00	4100.00	0.00	21.95
		SKR	3600.00	3600.00	2800.00	0.00	28.57
		QTA	2970.00	2970.00	2970.00	0.00	0.00
0197005. TOBACCO HUKKA PREPARED	40 KG.	LAH	3850.00	3850.00	3300.00	0.00	16.67
		RAW	1375.00	1375.00	1275.00	0.00	7.84
		MUL	1500.00	1500.00	1000.00	0.00	50.00
		KSR	3700.00	3700.00	3200.00	0.00	15.63
		LRK	1500.00	1500.00	1500.00	0.00	0.00
		QTA	1530.00	1530.00	1530.00	0.00	0.00
017. Poultry							
0215101. CHICKEN FARM(LIVE)	1 KG.	LAH	118.50	96.50	136.50	22.80	-13.19
		FAS	109.00	104.00	147.50	4.81	-26.10
		RAW	125.50	100.00	146.50	25.50	-14.33
		MUL	122.50	119.00	149.00	2.94	-17.79
		GUJ	122.00	101.00	136.00	20.79	-10.29
		SKT	118.00	102.00	140.00	15.69	-15.71
		BPR	108.00	120.00	151.00	-10.00	-28.48
		KAR	129.00	141.00	179.00	-8.51	-27.93
		HYD	120.00	135.00	180.00	-11.11	-33.33
		SKR	126.00	145.00	154.00	-13.10	-18.18
		MPK	104.00	124.00	160.00	-16.13	-35.00
		PSH	140.00	115.00	150.00	21.74	-6.67
		MNG	145.00	141.00	179.00	2.84	-18.99
		QTA	155.00	150.00	175.00	3.33	-11.43
018. Raw Milk from Bovine Animals							
0221101. FRESH MILK	40 LTR.	LAH	3000.00	3000.00	2020.00	0.00	48.51
		FAS	2200.00	2200.00	2000.00	0.00	10.00
		RAW	2975.00	2975.00	2650.00	0.00	12.26
		MUL	2450.00	2450.00	2300.00	0.00	6.52
		SAH	2000.00	2000.00	1650.00	0.00	21.21

Contd.

7.10 Intercity Wholesale Prices of Selected Commodities

Group/Commodity/Item Specification	Unit	City	Prices (Rs.)			% Change in March, 2015 Over	
			Mar., 2015	Feb., 2015	Mar., 2014	Feb., 2015	Mar., 2014
		SKT	2600.00	2600.00	2200.00	0.00	18.18
		KSR	2225.00	2225.00	2000.00	0.00	11.25
		KAR	3000.00	3000.00	2480.00	0.00	20.97
		HYD	2800.00	2800.00	2650.00	0.00	5.66
		SKR	2800.00	2800.00	2775.00	0.00	0.90
		MPK	2560.00	2560.00	2560.00	0.00	0.00
		PSH	2400.00	2400.00	2180.00	0.00	10.09
		BNU	2600.00	2600.00	2500.00	0.00	4.00
		QTA	2800.00	2800.00	2800.00	0.00	0.00
019. Eggs							
0231001. EGGS FARM CRATE OF 30 DOZ.	EACH	LAH	2580.00	2580.00	3100.00	0.00	-16.77
		FAS	2460.00	2580.00	3320.00	-4.65	-25.90
		RAW	2412.50	2590.00	3290.00	-6.85	-26.67
		MUL	2500.00	2500.00	3350.00	0.00	-25.37
		GUJ	2550.00	2600.00	3330.00	-1.92	-23.42
		SKT	2600.00	2600.00	3000.00	0.00	-13.33
		BPR	2400.00	2580.00	3330.00	-6.98	-27.93
		KAR	2610.00	3330.00	3435.00	-21.62	-24.02
		HYD	2820.00	2940.00	3450.00	-4.08	-18.26
		SKR	2550.00	2600.00	3420.00	-1.92	-25.44
		MPK	2640.00	2600.00	3360.00	1.54	-21.43
		PSH	2150.00	3175.00	3350.00	-32.28	-35.82
		MNG	2500.00	2800.00	3255.00	-10.71	-23.20
		QTA	2800.00	3000.00	3200.00	-6.67	-12.50
020. Raw Animal Materials / Wool							
0294201. WOOL PAK. SUPERIOR WHITE	40 KG.	LAH	1575.00	1575.00	775.00	0.00	103.23
		MUL	1900.00	2450.00	2550.00	-22.45	-25.49
		KAR	3900.00	3900.00	2820.00	0.00	38.30
		BNU	2500.00	2500.00	2500.00	0.00	0.00
0294202. WOOL PAK. SUPERIOR YELLOW	40 KG.	LAH	1375.00	1375.00	862.50	0.00	59.42
		MUL	1500.00	1500.00	2100.00	0.00	-28.57
		KAR	3900.00	3900.00	2820.00	0.00	38.30
		BNU	2250.00	2250.00	2250.00	0.00	0.00
0294203. WOOL PAK MEDIUM WHITE	40 KG.	LAH	1300.00	1300.00	740.00	0.00	75.68
		MUL	1750.00	1750.00	2100.00	0.00	-16.67
		KAR	3400.00	3400.00	2410.00	0.00	41.08
		BNU	2100.00	2100.00	2100.00	0.00	0.00
0294204. WOOL PAK.MEDIUM YELLOW	40 KG.	LAH	1175.00	1175.00	640.00	0.00	83.59
		MUL	1300.00	1300.00	1850.00	0.00	-29.73
		KAR	3100.00	3100.00	2270.00	0.00	36.56
		BNU	1850.00	1850.00	1850.00	0.00	0.00
0294205. WOOL COLOURED LIGHT	40 KG.	LAH	925.00	925.00	825.00	0.00	12.12
		MUL	1050.00	1050.00	1100.00	0.00	-4.55
		KAR	2500.00	2500.00	1900.00	0.00	31.58
		BNU	1600.00	1600.00	1450.00	0.00	10.34
0294206. WOOL COLOURED DARK	40 KG.	LAH	825.00	825.00	800.00	0.00	3.13
		MUL	850.00	850.00	1100.00	0.00	-22.73
		KAR	2300.00	2300.00	1835.00	0.00	25.34
		BNU	1500.00	1500.00	1450.00	0.00	3.45

Contd.

7.10 Intercity Wholesale Prices of Selected Commodities

Group/Commodity/Item Specification	Unit	City	Prices (Rs.)			% Change in March, 2015 Over	
			Mar., 2015	Feb., 2015	Mar., 2014	Feb., 2015	Mar., 2014
021. Hides & Fur Skins, Raw							
0295101. HIDES WET SALTED COW MEDIUM	EACH	LAH	2300.00	2300.00	1975.00	0.00	16.46
		RAW	2550.00	2550.00	1975.00	0.00	29.11
		MUL	2900.00	2900.00	2900.00	0.00	0.00
		SKT	3000.00	3000.00	2950.00	0.00	1.69
		KSR	2250.00	2250.00	1925.00	0.00	16.88
		KAR	4000.00	4000.00	3900.00	0.00	2.56
		HYD	3000.00	3000.00	2000.00	0.00	50.00
		BNU	1700.00	1700.00	1450.00	0.00	17.24
0295102. HIDES WET SALTED BUFFALO MEDIUM	EACH	QTA	3500.00	3500.00	3000.00	0.00	16.67
		LAH	1900.00	1900.00	1675.00	0.00	13.43
		RAW	2550.00	2550.00	1975.00	0.00	29.11
		MUL	3050.00	3050.00	3650.00	0.00	-16.44
		SKT	3000.00	3000.00	2950.00	0.00	1.69
		KSR	1800.00	1800.00	1625.00	0.00	10.77
		KAR	2700.00	2700.00	2650.00	0.00	1.89
		HYD	1850.00	1850.00	1850.00	0.00	0.00
0295103. HIDES WET SALTED CALF MEDIUM	EACH	BNU	1900.00	1900.00	1825.00	0.00	4.11
		QTA	2400.00	2400.00	2400.00	0.00	0.00
		LAH	1500.00	1500.00	1225.00	0.00	22.45
		RAW	2150.00	2150.00	1075.00	0.00	100.00
		MUL	1250.00	1250.00	1500.00	0.00	-16.67
		SKT	700.00	700.00	500.00	0.00	40.00
		KSR	1400.00	1400.00	975.00	0.00	43.59
		KAR	3900.00	3900.00	1700.00	0.00	129.41
0295301. SHEEP SKIN MEDIUM	100	HYD	2050.00	2050.00	2050.00	0.00	0.00
		BNU	900.00	900.00	750.00	0.00	20.00
		QTA	2300.00	2300.00	2300.00	0.00	0.00
		RAW	29500.00	29500.00	23500.00	0.00	25.53
		MUL	29000.00	29000.00	32500.00	0.00	-10.77
		KSR	22000.00	22000.00	22000.00	0.00	0.00
		KAR	42500.00	42500.00	48750.00	0.00	-12.82
		HYD	20500.00	20500.00	20500.00	0.00	0.00
0295302. SHEEP SKIN LARGE	100	PSH	38000.00	35000.00	35000.00	8.57	8.57
		QTA	50000.00	50000.00	50000.00	0.00	0.00
		LAH	39000.00	39000.00	39000.00	0.00	0.00
		RAW	35500.00	35500.00	29500.00	0.00	20.34
		MUL	34000.00	34000.00	47500.00	0.00	-28.42
		KSR	30500.00	30500.00	30500.00	0.00	0.00
		KAR	55500.00	55500.00	63750.00	0.00	-12.94
		HYD	31500.00	31500.00	31500.00	0.00	0.00
0295401. GOAT SKIN LARGE	100	PSH	52000.00	52000.00	52000.00	0.00	0.00
		QTA	55000.00	55000.00	60000.00	0.00	-8.33
		LAH	40000.00	40000.00	31000.00	0.00	29.03
		RAW	34500.00	34500.00	28250.00	0.00	22.12
		KSR	37000.00	37000.00	27500.00	0.00	34.55
		KAR	37500.00	37500.00	52750.00	0.00	-28.91
		HYD	36500.00	36500.00	36500.00	0.00	0.00
		PSH	35000.00	35000.00	32000.00	0.00	9.38
		QTA	43500.00	43500.00	46500.00	0.00	-6.45

Contd.

7.10 Intercity Wholesale Prices of Selected Commodities

Group/Commodity/Item Specification	Unit	City	Prices (Rs.)			% Change in March, 2015 Over		
			Mar., 2015	Feb., 2015	Mar., 2014	Feb., 2015	Mar., 2014	
0295402. GOAT SKIN EXTRA LARGE	100	LAH	50000.00	50000.00	41000.00	0.00	21.95	
		RAW	35500.00	35500.00	29750.00	0.00	19.33	
		MUL	46500.00	46500.00	57500.00	0.00	-19.13	
		KSR	45000.00	45000.00	39500.00	0.00	13.92	
		KAR	49250.00	49250.00	64500.00	0.00	-23.64	
		HYD	36750.00	36750.00	36750.00	0.00	0.00	
		PSH	36000.00	36000.00	35000.00	0.00	2.86	
0295403. GOAT SKIN MEDIUM	100	QTA	52500.00	52500.00	52500.00	0.00	0.00	
		LAH	29000.00	29000.00	29000.00	0.00	0.00	
		RAW	29750.00	29750.00	24750.00	0.00	20.20	
		MUL	28000.00	28000.00	37500.00	0.00	-25.33	
		SKT	35000.00	35000.00	42500.00	0.00	-17.65	
		KSR	24500.00	24500.00	24500.00	0.00	0.00	
		KAR	24500.00	24500.00	46000.00	0.00	-46.74	
0295404. GOAT SKIN SMALL	100	PSH	28000.00	28000.00	25000.00	0.00	12.00	
		QTA	37500.00	37500.00	37500.00	0.00	0.00	
		LAH	21000.00	21000.00	21000.00	0.00	0.00	
		RAW	28750.00	28750.00	23750.00	0.00	21.05	
		SKT	15000.00	15000.00	15000.00	0.00	0.00	
		KSR	18500.00	18500.00	18500.00	0.00	0.00	
		KAR	26500.00	26500.00	33875.00	0.00	-21.77	
022. Fuel Wood in Logs	40 KG.	PSH	20000.00	20000.00	18000.00	0.00	11.11	
		QTA	27000.00	27000.00	27000.00	0.00	0.00	
		0313001. FIRE WOOD MIXED DRY	LAH	690.00	690.00	590.00	0.00	16.95
		FAS	380.00	380.00	380.00	0.00	0.00	
		RAW	650.00	650.00	537.50	0.00	20.93	
		MUL	490.00	490.00	450.00	0.00	8.89	
		GJT	470.00	470.00	470.00	0.00	0.00	
023. Fish Live Fresh or Chilled	40 KG.	KAR	520.00	520.00	455.00	0.00	14.29	
		HYD	350.00	350.00	350.00	0.00	0.00	
		SKR	375.00	375.00	350.00	0.00	7.14	
		LRK	400.00	400.00	400.00	0.00	0.00	
		PSH	650.00	650.00	610.00	0.00	6.56	
		MNG	500.00	500.00	500.00	0.00	0.00	
		QTA	465.00	465.00	465.00	0.00	0.00	
		0411901. FISH RAHU RIVER	LAH	10650.00	10650.00	9100.00	0.00	17.03
		RAW	6475.00	6475.00	6125.00	0.00	5.71	
		MUL	9000.00	10450.00	9700.00	-13.88	-7.22	
		HYD	8000.00	8000.00	8000.00	0.00	0.00	
SKR	10500.00	10500.00	8800.00	0.00	19.32			
PSH	9000.00	9000.00	7600.00	0.00	18.42			
0411902. FISH RAHU SEA	40 KG.	KAR	4100.00	4100.00	3100.00	0.00	32.26	
0411903. FISH SURMAI (SEA)	40 KG.	KAR	8800.00	8800.00	7600.00	0.00	15.79	
2. Ores/Minerals, Elec., Gas & Water								
024. Coal not Agglomerated								
1101001. COAL	MT.	LAH	14250.00	14250.00	14250.00	0.00	0.00	

Contd.

7.10 Intercity Wholesale Prices of Selected Commodities

Group/Commodity/Item Specification	Unit	City	Prices (Rs.)			% Change in March, 2015 Over	
			Mar., 2015	Feb., 2015	Mar., 2014	Feb., 2015	Mar., 2014
025. Natural Gas Liquified							
1202001. SUI GAS GENERAL INDUSTRIAL USE	MMBTU	KAR	571.23	571.23	571.23	0.00	0.00
1202002. LPG	KG.	LAH	84.76	99.75	120.00	-15.03	-29.37
		RAW	110.00	120.00	130.50	-8.33	-15.71
		KAR	90.00	90.00	112.50	0.00	-20.00
		PSH	110.00	140.00	150.00	-21.43	-26.67
		QTA	145.00	150.00	135.00	-3.33	7.41
1202003. CNG	KG.	KAR	73.93	73.93	70.20	0.00	5.31
026. Salt & Pure Sodium Chloride							
1620001. SALT CRUSHED LAHORI	40 KG.	LAH	195.00	195.00	195.00	0.00	0.00
		RAW	345.00	345.00	305.00	0.00	13.11
		MUL	280.00	280.00	280.00	0.00	0.00
		GJT	240.00	240.00	125.00	0.00	92.00
		KAR	325.00	325.00	325.00	0.00	0.00
		SKR	275.00	275.00	275.00	0.00	0.00
		PSH	200.00	200.00	200.00	0.00	0.00
1620002. SEA SALT	40 KG.	LAH	195.00	195.00	195.00	0.00	0.00
		FAS	400.00	400.00	400.00	0.00	0.00
		KAR	122.50	122.50	122.50	0.00	0.00
		HYD	130.00	130.00	130.00	0.00	0.00
		NWB	300.00	300.00	250.00	0.00	20.00
027. Electrical Energy							
1710011. ELECTRICITY TARRIF B1	KWH.	KAR	14.83	14.83	14.75	0.00	0.54
1710012. ELECTRICITY TARRIF B2	KWH.	KAR	14.85	14.85	14.77	0.00	0.54
1710013. ELECTRICITY TARRIF B3	KWH.	KAR	15.15	15.15	15.15	0.00	0.00
1710014. ELECTRICITY TARRIF B4	KWH.	KAR	14.96	14.96	14.96	0.00	0.00
1710021. ELECTRICITY TARIFF-D1	KWH.	KAR	11.14	11.14	10.66	0.00	4.50
1710022. ELECTRICITY TARIFF-D2	KWH.	KAR	12.79	12.79	11.89	0.00	7.57
3. Food, Beverages, Tobacco, Textiles, Leather							
3a) Food Products, Beverages & Tobacco							
028. Meat of Animals							
2111101. BEEF	40 KG.	LAH	11200.00	11200.00	10700.00	0.00	4.67
		FAS	9300.00	9300.00	8500.00	0.00	9.41
		RAW	8550.00	8550.00	8550.00	0.00	0.00
		MUL	9300.00	9300.00	8800.00	0.00	5.68
		SAR	10200.00	10200.00	10000.00	0.00	2.00
		GJT	10000.00	10000.00	10000.00	0.00	0.00
		KAR	10800.00	10800.00	8300.00	0.00	30.12
		HYD	9550.00	9550.00	9550.00	0.00	0.00
		PSH	10950.00	10950.00	9900.00	0.00	10.61
		MNG	10000.00	10000.00	10000.00	0.00	0.00
		QTA	15000.00	15000.00	11500.00	0.00	30.43
2111601. MUTTON	40 KG.	LAH	25250.00	25250.00	23600.00	0.00	6.99
		FAS	19750.00	19750.00	18000.00	0.00	9.72
		RAW	24550.00	24350.00	22650.00	0.82	8.39
		MUL	20600.00	20600.00	20200.00	0.00	1.98
		KAR	21600.00	21600.00	16800.00	0.00	28.57
		HYD	19600.00	19600.00	19250.00	0.00	1.82
		PSH	22800.00	22500.00	22000.00	1.33	3.64

Contd.

7.10 Intercity Wholesale Prices of Selected Commodities

Group/Commodity/Item Specification	Unit	City	Prices (Rs.)			% Change in March, 2015 Over	
			Mar., 2015	Feb., 2015	Mar., 2014	Feb., 2015	Mar., 2014
		MNG	16000.00	16000.00	16000.00	0.00	0.00
		QTA	23200.00	23200.00	21200.00	0.00	9.43
029. Vegetables & Fruit Juice							
2133101. TOMATO KETCHUP 300 GM.	DOZ.	LAH	815.00	815.00	815.00	0.00	0.00
		FAS	892.20	892.20	892.20	0.00	0.00
		RAW	1010.00	1010.00	862.50	0.00	17.10
		MUL	960.00	960.00	876.00	0.00	9.59
		GJT	910.00	910.00	900.00	0.00	1.11
		KAR	780.00	780.00	780.00	0.00	0.00
		HYD	724.00	724.00	724.00	0.00	0.00
		SKR	936.72	936.72	880.00	0.00	6.45
		MPK	772.00	772.00	772.00	0.00	0.00
		PSH	1080.00	1080.00	888.00	0.00	21.62
		MNG	920.00	920.00	816.00	0.00	12.75
		QTA	828.00	828.00	828.00	0.00	0.00
2133901. CHILLES & LIME PKL.IN OIL 340 G.	DOZ.	LAH	1017.00	1017.00	1017.00	0.00	0.00
		RAW	1137.50	1137.50	1137.50	0.00	0.00
		KAR	1032.00	1032.00	960.00	0.00	7.50
		MPK	992.76	992.76	992.76	0.00	0.00
		PSH	1080.00	1080.00	1080.00	0.00	0.00
		QTA	938.00	938.00	938.00	0.00	0.00
030. Dried Fruits & Nuts							
2141101. KISHMISH(RAISIN) AVG. QLTY.	40 KG.	LAH	9000.00	9000.00	9000.00	0.00	0.00
		RAW	8100.00	8100.00	8100.00	0.00	0.00
		MUL	11750.00	11750.00	8100.00	0.00	45.06
		KAR	10200.00	9500.00	9000.00	7.37	13.33
		HYD	9400.00	9400.00	8500.00	0.00	10.59
		MPK	11500.00	11500.00	11500.00	0.00	0.00
		PSH	7600.00	7600.00	7200.00	0.00	5.56
		BNU	8650.00	8650.00	8650.00	0.00	0.00
		QTA	5100.00	5100.00	5100.00	0.00	0.00
2141301. GROUND NUT WITH SHELL AVG. QLTY.	40 KG.	LAH	4450.00	4450.00	4750.00	0.00	-6.32
		RAW	3975.00	3975.00	3975.00	0.00	0.00
		MUL	3900.00	3900.00	4100.00	0.00	-4.88
		KAR	6900.00	6900.00	6875.00	0.00	0.36
		HYD	4500.00	4500.00	4600.00	0.00	-2.17
		MPK	4300.00	4300.00	3000.00	0.00	43.33
		PSH	5600.00	5600.00	5600.00	0.00	0.00
		QTA	3850.00	3850.00	3850.00	0.00	0.00
031. Fruit Juices							
2142901. ROOHAFZA(SHARBAT)	DOZ.	LAH	1512.00	1512.00	1480.00	0.00	2.16
		FAS	1560.00	1560.00	1500.00	0.00	4.00
		RAW	1610.00	1610.00	1562.50	0.00	3.04
		MUL	1540.00	1540.00	1520.00	0.00	1.32
		GUJ	1700.00	1700.00	1530.00	0.00	11.11
		BPR	1680.00	1560.00	1500.00	7.69	12.00
		GJT	1700.00	1700.00	1520.00	0.00	11.84
		KAR	1560.00	1560.00	1500.00	0.00	4.00
		HYD	1560.00	1560.00	1510.00	0.00	3.31
		SKR	1590.00	1590.00	1500.00	0.00	6.00

Contd.

7.10 Intercity Wholesale Prices of Selected Commodities

Group/Commodity/Item Specification	Unit	City	Prices (Rs.)			% Change in March, 2015 Over			
			Mar., 2015	Feb., 2015	Mar., 2014	Feb., 2015	Mar., 2014		
2142902. JAM-E-SHREEN	DOZ.	LRK	1550.00	1550.00	1550.00	0.00	0.00		
		PSH	1560.00	1560.00	1420.00	0.00	9.86		
		BNU	1570.00	1570.00	1470.00	0.00	6.80		
		MNG	1560.00	1560.00	1520.00	0.00	2.63		
		QTA	1596.00	1596.00	1596.00	0.00	0.00		
		LAH	1550.00	1550.00	1440.00	0.00	7.64		
		FAS	1550.00	1550.00	1500.00	0.00	3.33		
		RAW	1690.00	1690.00	1610.00	0.00	4.97		
		MUL	1545.00	1545.00	1520.00	0.00	1.64		
		GUJ	1650.00	1650.00	1500.00	0.00	10.00		
		BPR	1600.00	1560.00	1520.00	2.56	5.26		
		KAR	1560.00	1560.00	1500.00	0.00	4.00		
		HYD	1560.00	1560.00	1510.00	0.00	3.31		
		SKR	1550.00	1550.00	1500.00	0.00	3.33		
2142903. FRUIT JUICE TETRA PACK	DOZ.	PSH	1560.00	1560.00	1420.00	0.00	9.86		
		BNU	1550.00	1550.00	1470.00	0.00	5.44		
		MNG	1560.00	1560.00	1520.00	0.00	2.63		
		LAH	190.00	190.00	150.00	0.00	26.67		
		FAS	157.50	157.50	144.00	0.00	9.38		
		RAW	157.50	157.50	137.50	0.00	14.55		
		MUL	135.00	135.00	135.00	0.00	0.00		
		KAR	136.00	136.00	136.00	0.00	0.00		
		HYD	130.00	130.00	130.00	0.00	0.00		
		SKR	180.00	180.00	180.00	0.00	0.00		
		PSH	129.00	129.00	130.00	0.00	-0.77		
		QTA	110.00	110.00	110.00	0.00	0.00		
		2142904. LEMON/ORANGE SQUASH MITCHELS(730	DOZ.	LAH	1540.00	1540.00	1540.00	0.00	0.00
				FAS	1560.00	1560.00	1560.00	0.00	0.00
RAW	1710.00			1710.00	1615.00	0.00	5.88		
MUL	1612.00			1612.00	1612.00	0.00	0.00		
KAR	1560.00			1560.00	1400.00	0.00	11.43		
HYD	1620.00			1620.00	1620.00	0.00	0.00		
2142905. MUREEY BREWERY (TOPS)	DOZ.	PSH	1500.00	1500.00	1410.00	0.00	6.38		
		LAH	495.00	495.00	495.00	0.00	0.00		
		RAW	1125.00	1125.00	1055.00	0.00	6.64		
2149201. APL/MNG/ORG/MIX. FRUIT JAM 450 G.	DOZ.	KSR	435.00	435.00	435.00	0.00	0.00		
		LAH	1455.00	1455.00	1455.00	0.00	0.00		
		RAW	1490.00	1490.00	1337.50	0.00	11.40		
		KAR	1184.00	1184.00	1184.00	0.00	0.00		
		MPK	1183.00	1183.00	1183.00	0.00	0.00		
2149202. MANGO/MIXED PICKLE IN OIL 340 G.	DOZ.	PSH	1520.00	1520.00	1390.00	0.00	9.35		
		QTA	1320.00	1320.00	1320.00	0.00	0.00		
		LAH	1080.00	1080.00	1080.00	0.00	0.00		
		RAW	1137.50	1137.50	1137.50	0.00	0.00		
		KAR	1032.00	1032.00	960.00	0.00	7.50		
		MPK	992.76	992.76	992.76	0.00	0.00		
		PSH	1080.00	1080.00	1080.00	0.00	0.00		
		QTA	936.00	936.00	936.00	0.00	0.00		

Contd.

7.10 Intercity Wholesale Prices of Selected Commodities

Group/Commodity/Item Specification	Unit	City	Prices (Rs.)			% Change in March, 2015 Over			
			Mar., 2015	Feb., 2015	Mar., 2014	Feb., 2015	Mar., 2014		
032. Vegetable Oils Refined									
2154101. SOYABEAN COOKING OIL TIN	5 LTR.	LAH	940.00	940.00	940.00	0.00	0.00		
		FAS	900.00	900.00	960.00	0.00	-6.25		
		RAW	855.00	875.00	982.50	-2.29	-12.98		
		MUL	932.00	932.00	1024.00	0.00	-8.98		
		KAR	995.00	995.00	985.00	0.00	1.02		
		HYD	934.00	934.00	1024.00	0.00	-8.79		
		SKR	940.00	940.00	980.00	0.00	-4.08		
		MPK	970.00	970.00	970.00	0.00	0.00		
		PSH	1000.00	1050.00	975.00	-4.76	2.56		
		BNU	1000.00	1000.00	1000.00	0.00	0.00		
		QTA	915.00	915.00	915.00	0.00	0.00		
		2154301. SUN FLOWER COOKING OIL	5 LTR.	LAH	940.00	940.00	940.00	0.00	0.00
				FAS	810.00	810.00	920.00	0.00	-11.96
RAW	855.00			875.00	982.50	-2.29	-12.98		
MUL	850.00			850.00	1045.00	0.00	-18.66		
GJT	990.00			990.00	1045.00	0.00	-5.26		
KAR	1007.50			1007.50	985.00	0.00	2.28		
HYD	840.00			840.00	880.00	0.00	-4.55		
SKR	840.00			840.00	880.00	0.00	-4.55		
PSH	980.00			990.00	1050.00	-1.01	-6.67		
MNG	900.00			900.00	920.00	0.00	-2.17		
QTA	900.00			900.00	900.00	0.00	0.00		
2154401. MUSTARD & RAPE SEED OIL.	40 KG.			LAH	5550.00	5550.00	5850.00	0.00	-5.13
				RAW	7225.00	7225.00	7275.00	0.00	-0.69
		MUL	4900.00	5050.00	5750.00	-2.97	-14.78		
		KSR	5525.00	5525.00	5750.00	0.00	-3.91		
		KAR	6300.00	6300.00	6500.00	0.00	-3.08		
		HYD	4800.00	5400.00	5600.00	-11.11	-14.29		
		MPK	4000.00	5000.00	5600.00	-20.00	-28.57		
		PSH	6750.00	6750.00	7250.00	0.00	-6.90		
		BNU	6200.00	6200.00	6200.00	0.00	0.00		
		QTA	6000.00	6000.00	6000.00	0.00	0.00		
		2154801. COTTON SEED OIL	40 KG.	LAH	5625.00	5625.00	5625.00	0.00	0.00
				MUL	4050.00	4100.00	5400.00	-1.22	-25.00
				GUJ	5200.00	5200.00	7000.00	0.00	-25.71
SAR	4650.00			4500.00	5081.00	3.33	-8.48		
KAR	6040.00			5920.00	5850.00	2.03	3.25		
HYD	4000.00			3950.00	5150.00	1.27	-22.33		
SKR	4700.00			4700.00	5360.00	0.00	-12.31		
NWB	6000.00			6000.00	6000.00	0.00	0.00		
PSH	5600.00			5600.00	6100.00	0.00	-8.20		
2154901. RAFHAN CORN OIL	2.00 LT			LAH	650.00	650.00	650.00	0.00	0.00
				FAS	700.00	700.00	720.00	0.00	-2.78
				RAW	537.50	537.50	537.50	0.00	0.00
				MUL	703.00	703.00	606.00	0.00	16.01
		KAR	685.00	685.00	547.50	0.00	25.11		
		HYD	705.00	705.00	617.01	0.00	14.26		
		MPK	630.00	630.00	630.00	0.00	0.00		
		PSH	700.00	700.00	670.00	0.00	4.48		

Contd.

7.10 Intercity Wholesale Prices of Selected Commodities

Group/Commodity/Item Specification	Unit	City	Prices (Rs.)			% Change in March, 2015 Over	
			Mar., 2015	Feb., 2015	Mar., 2014	Feb., 2015	Mar., 2014
		MNG	630.00	630.00	630.00	0.00	0.00
		QTA	730.00	730.00	535.00	0.00	36.45
033. Vegetable Ghee							
2159001. VEGETABLE GHEE(16 KG TIN)	EACH	LAH	2340.00	2340.00	2550.00	0.00	-8.24
		RAW	2155.00	2245.00	2465.00	-4.01	-12.58
		MUL	2400.00	2430.00	2680.00	-1.23	-10.45
		SKT	2150.00	2150.00	2570.00	0.00	-16.34
		KAR	2190.00	2190.00	2455.00	0.00	-10.79
		SKR	1850.00	1850.00	2440.00	0.00	-24.18
		MPK	1880.00	1870.00	2400.00	0.53	-21.67
		PSH	2390.00	2400.00	2740.00	-0.42	-12.77
		MNG	2370.00	2370.00	2580.00	0.00	-8.14
		QTA	2400.00	2450.00	2775.00	-2.04	-13.51
2159002. VEGETABLE GHEE(DALDA/TULO/HABIB/SHA)	05 KG.	LAH	950.00	950.00	995.00	0.00	-4.52
		FAS	895.00	895.00	965.00	0.00	-7.25
		RAW	855.00	875.00	992.50	-2.29	-13.85
		MUL	927.00	927.00	976.00	0.00	-5.02
		SAR	928.00	928.00	1090.00	0.00	-14.86
		GJT	925.00	925.00	970.00	0.00	-4.64
		KAR	885.00	895.00	982.50	-1.12	-9.92
		HYD	913.04	913.04	966.00	0.00	-5.48
		SKR	930.00	930.00	970.00	0.00	-4.12
		PSH	910.00	910.00	970.00	0.00	-6.19
		QTA	928.00	928.00	1015.00	0.00	-8.57
034. Oil Cakes							
2171001. COTTON SEED OIL CAKES	40 KG.	LAH	1525.00	1525.00	1350.00	0.00	12.96
		FAS	912.50	1170.00	1350.00	-22.01	-32.41
		MUL	1170.00	1170.00	1175.00	0.00	-0.43
		SAR	1125.00	1150.00	1075.00	-2.17	4.65
		BPR	1275.00	1275.00	1425.00	0.00	-10.53
		HYD	1200.00	1200.00	975.00	0.00	23.08
		SKR	1200.00	1200.00	1305.00	0.00	-8.05
		MPK	1050.00	1125.00	1178.00	-6.67	-10.87
		PSH	1257.00	1320.00	1000.00	-4.77	25.70
		QTA	925.00	925.00	925.00	0.00	0.00
2171002. MUSTARD & RAPSEED OIL CAKES	40 KG.	LAH	1250.00	1250.00	1250.00	0.00	0.00
		FAS	1075.00	1300.00	1400.00	-17.31	-23.21
		MUL	1175.00	1175.00	1430.00	0.00	-17.83
		SAR	1214.00	1285.00	1150.00	-5.53	5.57
		BPR	925.00	1325.00	1475.00	-30.19	-37.29
		HYD	1325.00	1325.00	1300.00	0.00	1.92
		SKR	1350.00	1350.00	1487.18	0.00	-9.22
		MPK	1000.00	1250.00	1400.00	-20.00	-28.57
		PSH	1450.00	1440.00	1200.00	0.69	20.83
		QTA	950.00	950.00	950.00	0.00	0.00
035. Processed Liquid Milk							
2211002. MILK PAK/HALEEB/NESTLE (LITRE)	DOZ.	LAH	1350.00	1350.00	1019.00	0.00	32.48
		FAS	1162.50	1162.50	972.50	0.00	19.54
		RAW	1285.00	1285.00	1075.00	0.00	19.53
		KAR	1250.00	1250.00	1080.00	0.00	15.74

Contd.

7.10 Intercity Wholesale Prices of Selected Commodities

Group/Commodity/Item Specification	Unit	City	Prices (Rs.)			% Change in March, 2015 Over	
			Mar., 2015	Feb., 2015	Mar., 2014	Feb., 2015	Mar., 2014
		HYD	1125.00	1125.00	1075.00	0.00	4.65
		SKR	1140.00	1140.00	1080.00	0.00	5.56
		PSH	1300.00	1240.00	1075.00	4.84	20.93
		MNG	1340.00	1340.00	1080.00	0.00	24.07
036. Milk & Cream in Solid Form							
2221101. POWD.MILK EVERYDAY(NESTLE)1KG.	EACH	LAH	645.00	645.00	620.00	0.00	4.03
		RAW	620.00	620.00	620.00	0.00	0.00
		MUL	648.16	648.16	620.00	0.00	4.54
		KAR	647.50	647.50	620.00	0.00	4.44
		HYD	650.00	650.00	621.00	0.00	4.67
		SKR	620.00	620.00	620.00	0.00	0.00
		PSH	650.00	650.00	620.00	0.00	4.84
		BNU	630.00	630.00	600.00	0.00	5.00
		QTA	680.00	620.00	465.00	9.68	46.24
2221201. POWDERED MILK(SKIMMED)/BAG 25 KG.	EACH	LAH	11750.00	11750.00	9550.00	0.00	23.04
		RAW	11775.00	11775.00	10900.00	0.00	8.03
		MUL	10250.00	10250.00	10600.00	0.00	-3.30
		KAR	14750.00	14750.00	15900.00	0.00	-7.23
		PSH	10000.00	10000.00	14000.00	0.00	-28.57
		QTA	12500.00	12500.00	7000.00	0.00	78.57
2221202. POWDERED MILK NIDO (1 KG. POLY BA	EACH	LAH	700.00	692.00	692.00	1.16	1.16
		RAW	738.00	738.00	690.00	0.00	6.96
		GUJ	738.00	738.00	692.00	0.00	6.65
		KAR	692.50	692.50	620.00	0.00	11.69
		HYD	772.22	737.74	625.00	4.67	23.56
		PSH	670.00	670.00	620.00	0.00	8.06
037. Ice Cream							
2227001. ICE CREAM POLKA/WALLS	DOZ.	LAH	324.00	324.00	324.00	0.00	0.00
		RAW	442.50	442.50	442.50	0.00	0.00
		KAR	264.00	264.00	264.00	0.00	0.00
		HYD	432.00	432.00	378.00	0.00	14.29
		SKR	240.00	240.00	198.00	0.00	21.21
		QTA	384.00	384.00	384.00	0.00	0.00
038. Dairy Products N.E.C							
2229001. MILO(200 GM. PACK) NESTLE	EACH	LAH	198.00	198.00	177.00	0.00	11.86
		FAS	185.00	185.00	175.00	0.00	5.71
		RAW	162.50	162.50	143.50	0.00	13.24
		MUL	140.00	140.00	140.00	0.00	0.00
		KAR	174.00	174.00	174.00	0.00	0.00
		HYD	134.50	134.50	134.50	0.00	0.00
		MPK	180.00	180.00	180.00	0.00	0.00
		PSH	155.00	155.00	155.00	0.00	0.00
		MNG	182.00	182.00	182.00	0.00	0.00
		QTA	150.00	150.00	150.00	0.00	0.00
2229002. LACTOGEN(SOFT PACK 400 GM)	EACH	LAH	385.00	380.00	355.00	1.32	8.45
		FAS	405.00	405.00	350.00	0.00	15.71
		RAW	405.00	405.00	385.00	0.00	5.19
		MUL	402.79	402.79	347.00	0.00	16.08
		KAR	394.00	394.00	348.00	0.00	13.22
		HYD	405.00	405.00	350.00	0.00	15.71

Contd.

7.10 Intercity Wholesale Prices of Selected Commodities

Group/Commodity/Item Specification	Unit	City	Prices (Rs.)			% Change in March, 2015 Over	
			Mar., 2015	Feb., 2015	Mar., 2014	Feb., 2015	Mar., 2014
		MPK	400.00	400.00	350.00	0.00	14.29
		PSH	399.00	399.00	345.00	0.00	15.65
		QTA	395.00	395.00	355.00	0.00	11.27
039. Wheat Flour							
2311001. WHEAT FLOUR SUP. QLTY.	80 KG.	LAH	3150.00	3150.00	3714.00	0.00	-15.19
		FAS	2975.00	2975.00	3375.00	0.00	-11.85
		RAW	3662.50	3675.00	3825.00	-0.34	-4.25
		MUL	3000.00	3050.00	3390.00	-1.64	-11.50
		GUJ	3080.00	3080.00	3225.00	0.00	-4.50
		SAR	3050.00	3050.00	3280.00	0.00	-7.01
		SKT	3775.00	3775.00	3600.00	0.00	4.86
		GJT	3050.00	3050.00	3600.00	0.00	-15.28
		KAR	2980.00	2940.00	3275.00	1.36	-9.01
		HYD	3505.00	3505.00	3750.00	0.00	-6.53
		SKR	2965.00	2965.00	3690.00	0.00	-19.65
		LRK	3200.00	3200.00	3680.00	0.00	-13.04
		PSH	3400.00	3400.00	3575.00	0.00	-4.90
		QTA	3200.00	3200.00	3520.00	0.00	-9.09
2311002. WHEAT FLOUR AVG. QLTY	80 KG.	LAH	3025.00	3025.00	3140.00	0.00	-3.66
		FAS	2725.00	2725.00	3110.00	0.00	-12.38
		RAW	2962.50	2975.00	3287.50	-0.42	-9.89
		MUL	2880.00	2930.00	3130.00	-1.71	-7.99
		SAH	2880.00	2880.00	2800.00	0.00	2.86
		SAR	2840.00	2840.00	3000.00	0.00	-5.33
		BPR	2992.00	2992.00	3440.00	0.00	-13.02
		GJT	2940.00	2940.00	3300.00	0.00	-10.91
		KAR	2780.00	2780.00	3142.50	0.00	-11.54
		HYD	3200.00	3200.00	3600.00	0.00	-11.11
		SKR	2955.00	2955.00	3620.00	0.00	-18.37
		LRK	3040.00	3040.00	3600.00	0.00	-15.56
		MPK	2900.00	2900.00	3440.00	0.00	-15.70
		PSH	3100.00	3100.00	3400.00	0.00	-8.82
		MNG	3080.00	3080.00	3400.00	0.00	-9.41
		QTA	2950.00	2950.00	3340.00	0.00	-11.68
2311003. WHEAT FLOUR/BAG OF 10 KG.	EACH	LAH	378.00	378.00	392.00	0.00	-3.57
		FAS	365.00	365.00	402.50	0.00	-9.32
		RAW	375.00	375.00	395.00	0.00	-5.06
		MUL	360.00	370.00	385.00	-2.70	-6.49
		GUJ	370.00	370.00	392.50	0.00	-5.73
		SKT	380.00	380.00	395.00	0.00	-3.80
		BPR	394.00	394.00	405.00	0.00	-2.72
		GJT	370.00	370.00	385.00	0.00	-3.90
		KAR	402.50	402.50	419.00	0.00	-3.94
		HYD	405.00	405.00	450.00	0.00	-10.00
		SKR	362.50	367.50	455.00	-1.36	-20.33
		LRK	380.00	380.00	450.00	0.00	-15.56
		MPK	370.00	370.00	440.00	0.00	-15.91
		NWB	420.00	400.00	430.00	5.00	-2.33
		PSH	375.00	375.00	435.00	0.00	-13.79
		QTA	370.00	370.00	430.00	0.00	-13.95

Contd.

7.10 Intercity Wholesale Prices of Selected Commodities

Group/Commodity/Item Specification	Unit	City	Prices (Rs.)			% Change in March, 2015 Over	
			Mar., 2015	Feb., 2015	Mar., 2014	Feb., 2015	Mar., 2014
2311004. MAIDA AVG. QLTY.	80 KG.	LAH	3365.00	3365.00	3700.00	0.00	-9.05
		FAS	3500.00	3500.00	3750.00	0.00	-6.67
		RAW	3687.50	3712.50	3875.00	-0.67	-4.84
		MUL	3150.00	3250.00	3700.00	-3.08	-14.86
		SAR	3200.00	3360.00	3700.00	-4.76	-13.51
		BPR	3550.00	3550.00	3870.00	0.00	-8.27
		GJT	3400.00	3400.00	3800.00	0.00	-10.53
		KAR	3380.00	3500.00	3592.50	-3.43	-5.92
		HYD	3605.00	3605.00	3750.00	0.00	-3.87
		SKR	3300.00	3300.00	3750.00	0.00	-12.00
		MPK	3520.00	3520.00	3800.00	0.00	-7.37
		PSH	3500.00	3700.00	3900.00	-5.41	-10.26
		MNG	3580.00	3580.00	3950.00	0.00	-9.37
		QTA	5200.00	5200.00	4400.00	0.00	18.18
2311005. SUJI	85 KG.	LAH	3960.00	3960.00	3987.50	0.00	-0.69
		FAS	3650.00	3650.00	3900.00	0.00	-6.41
		RAW	3762.50	3787.50	3962.50	-0.66	-5.05
		MUL	3450.00	3500.00	3775.00	-1.43	-8.61
		SAH	3500.00	3500.00	4000.00	0.00	-12.50
		BPR	3550.00	3550.00	4080.00	0.00	-12.99
		GJT	3825.00	3825.00	4165.00	0.00	-8.16
		KAR	3676.50	3761.50	3592.50	-2.26	2.34
		HYD	3750.00	3750.00	3800.00	0.00	-1.32
		SKR	3700.00	3700.00	4037.50	0.00	-8.36
		MPK	4880.00	4880.00	4080.00	0.00	19.61
		PSH	3600.00	3680.00	3850.00	-2.17	-6.49
		QTA	4600.00	4600.00	4200.00	0.00	9.52
		2311006. CERELAC WHEAT(400 GM.)	EACH	LAH	260.00	260.00	197.33
FAS	255.00			255.00	220.00	0.00	15.91
RAW	289.00			289.00	251.43	0.00	14.94
MUL	252.79			252.79	206.75	0.00	22.27
KAR	198.00			198.00	198.00	0.00	0.00
HYD	260.00			260.00	220.00	0.00	18.18
MPK	245.00			245.00	210.00	0.00	16.67
PSH	243.00			243.00	206.00	0.00	17.96
MNG	243.00			243.00	240.00	0.00	1.25
QTA	245.00			245.00	180.00	0.00	36.11
040. Other Cereal Flour							
2312001. BESAN	85 KG.	LAH	5940.00	5940.00	5255.00	0.00	13.04
		FAS	5200.00	5300.00	4993.00	-1.89	4.15
		RAW	5762.50	5762.50	5650.00	0.00	1.99
		MUL	5450.00	5550.00	4900.00	-1.80	11.22
		GUJ	5700.00	5700.00	5400.00	0.00	5.56
		SAR	5525.00	5843.00	4950.00	-5.44	11.62
		SKT	5500.00	5500.00	5250.00	0.00	4.76
		GJT	5700.00	5700.00	5100.00	0.00	11.76
		KSR	5825.00	5825.00	5300.00	0.00	9.91
		KAR	6205.00	6205.00	5907.00	0.00	5.04
		HYD	5150.00	5150.00	5200.00	0.00	-0.96
		SKR	5750.00	5750.00	5418.75	0.00	6.11

Contd.

7.10 Intercity Wholesale Prices of Selected Commodities

Group/Commodity/Item Specification	Unit	City	Prices (Rs.)			% Change in March, 2015 Over	
			Mar., 2015	Feb., 2015	Mar., 2014	Feb., 2015	Mar., 2014
		MPK	5525.00	5525.00	5950.00	0.00	-7.14
		PSH	5800.00	5750.00	5500.00	0.87	5.45
		QTA	6340.00	7800.00	6850.00	-18.72	-7.45
041. Sugar Refined							
2352001. SUGAR REFINED(BAG)	50 KG.	LAH	2620.00	2600.00	2640.00	0.77	-0.76
		FAS	2570.00	2570.00	2585.00	0.00	-0.58
		RAW	2537.50	2525.00	2587.50	0.50	-1.93
		MUL	2510.00	2537.50	2455.00	-1.08	2.24
		GUJ	2570.00	2590.00	2390.00	-0.77	7.53
		SKT	2570.00	2560.00	2550.00	0.39	0.78
		GJT	2590.00	2600.00	2560.00	-0.38	1.17
		KAR	2470.00	2512.50	2425.00	-1.69	1.86
		HYD	2500.00	2500.00	2430.00	0.00	2.88
		MPK	2450.00	2430.00	2420.00	0.82	1.24
		PSH	2560.00	2600.00	2560.00	-1.54	0.00
		MNG	2600.00	2650.00	2607.50	-1.89	-0.29
		QTA	2550.00	2500.00	2550.00	2.00	0.00
2352002. GUR AVG. QLTY.	40 KG.	LAH	2912.50	2875.00	2550.00	1.30	14.22
		MUL	2300.00	2500.00	2050.00	-8.00	12.20
		SAR	2425.00	2450.00	2600.00	-1.02	-6.73
		SKT	2900.00	2900.00	2650.00	0.00	9.43
		KSR	2875.00	2800.00	2425.00	2.68	18.56
		KAR	2280.00	2340.00	2100.00	-2.56	8.57
		HYD	2500.00	2500.00	2300.00	0.00	8.70
		SKR	2200.00	2200.00	1825.00	0.00	20.55
		PSH	2737.50	2800.00	2820.00	-2.23	-2.93
		MNG	2960.00	2930.00	3000.00	1.02	-1.33
		QTA	3000.00	3000.00	2950.00	0.00	1.69
042. Chocolate							
2366001. CHOCLATE CANDY (NOW)	DOZ.	LAH	52.00	52.00	52.00	0.00	0.00
		RAW	54.50	54.50	54.50	0.00	0.00
		BPR	55.00	55.00	55.00	0.00	0.00
		KSR	52.00	52.00	52.00	0.00	0.00
		KAR	52.00	52.00	52.00	0.00	0.00
		PSH	51.00	51.00	51.00	0.00	0.00
		QTA	54.00	54.00	54.00	0.00	0.00
043. Sugar Confectionary							
2367001. TOFFEE (HILAL)	DOZ.	LAH	10.00	10.00	10.00	0.00	0.00
		RAW	10.00	10.00	10.00	0.00	0.00
		GUJ	10.00	10.00	10.00	0.00	0.00
		SKT	10.00	10.00	10.00	0.00	0.00
		BPR	10.97	10.97	10.97	0.00	0.00
		KSR	10.00	10.00	10.00	0.00	0.00
		KAR	10.00	10.00	10.00	0.00	0.00
		HYD	10.00	10.00	10.00	0.00	0.00
		LRK	10.50	10.50	10.50	0.00	0.00
		PSH	12.00	12.00	12.00	0.00	0.00
		QTA	10.00	10.00	10.00	0.00	0.00

Contd.

7.10 Intercity Wholesale Prices of Selected Commodities

Group/Commodity/Item Specification	Unit	City	Prices (Rs.)			% Change in March, 2015 Over			
			Mar., 2015	Feb., 2015	Mar., 2014	Feb., 2015	Mar., 2014		
044. Coffee & Tea									
2391301. TEA LIPTON YELLOW LABEL 200 G.PKT	06 PKT.	LAH	788.00	788.00	948.00	0.00	-16.88		
		FAS	831.65	773.68	826.31	7.49	0.65		
		RAW	767.50	767.50	832.50	0.00	-7.81		
		MUL	753.36	753.36	798.96	0.00	-5.71		
		SKT	792.00	792.00	758.00	0.00	4.49		
		KAR	757.89	757.89	852.63	0.00	-11.11		
		HYD	753.36	753.36	799.02	0.00	-5.71		
		SKR	708.88	708.88	781.73	0.00	-9.32		
		PSH	756.00	756.00	830.00	0.00	-8.92		
		MNG	673.50	673.50	960.00	0.00	-29.84		
		QTA	720.00	720.00	810.00	0.00	-11.11		
		2391302. TEA SUPREME 200 G. PKT.	06 PKT.	LAH	698.00	698.00	880.00	0.00	-20.68
				FAS	726.31	673.68	673.68	7.81	7.81
				RAW	682.50	682.50	692.50	0.00	-1.44
MUL	667.74			667.74	656.28	0.00	1.75		
SKT	707.00			707.00	720.00	0.00	-1.81		
KAR	713.68			713.68	694.74	0.00	2.73		
HYD	627.78			627.78	656.34	0.00	-4.35		
SKR	600.75			600.75	672.83	0.00	-10.71		
PSH	666.00			666.00	815.00	0.00	-18.28		
MNG	570.78			570.78	878.94	0.00	-35.06		
QTA	637.90			637.90	697.00	0.00	-8.48		
2391303. TEA LOOSE	KG.			LAH	432.50	432.50	455.00	0.00	-4.95
				FAS	515.00	515.00	515.00	0.00	0.00
				RAW	477.50	477.50	485.00	0.00	-1.55
		MUL	475.00	475.00	475.00	0.00	0.00		
		SKT	500.00	500.00	350.00	0.00	42.86		
		GJT	480.00	440.00	460.00	9.09	4.35		
		KAR	470.00	470.00	470.00	0.00	0.00		
		HYD	475.00	475.00	470.00	0.00	1.06		
		SKR	465.00	465.00	480.00	0.00	-3.13		
		MPK	275.00	260.00	290.00	5.77	-5.17		
		PSH	450.00	440.00	520.00	2.27	-13.46		
		MNG	500.00	480.00	502.50	4.17	-0.50		
		QTA	410.00	410.00	410.00	0.00	0.00		
		2391304. TEA TAPAL MIXTURE (200 G) PKT.	06 PKT	LAH	734.00	734.00	880.00	0.00	-16.59
FAS	726.31			726.31	715.78	0.00	1.47		
RAW	697.50			697.50	705.00	0.00	-1.06		
MUL	621.60			621.60	705.60	0.00	-11.90		
KAR	745.26			745.26	842.00	0.00	-11.49		
HYD	713.40			713.40	708.00	0.00	0.76		
PSH	702.00			702.00	734.00	0.00	-4.36		
MNG	690.00			690.00	730.00	0.00	-5.48		
QTA	644.00			644.00	860.00	0.00	-25.12		
045. Spices									
2392101. BLACK PEPPER 50 G.PKT.(NATIONAL)	EACH	LAH	90.24	90.24	88.90	0.00	1.51		
		RAW	88.00	88.00	88.00	0.00	0.00		
		MUL	86.89	86.89	86.89	0.00	0.00		
		SKT	86.89	86.89	67.00	0.00	29.69		

Contd.

7.10 Intercity Wholesale Prices of Selected Commodities

Group/Commodity/Item Specification	Unit	City	Prices (Rs.)			% Change in March, 2015 Over			
			Mar., 2015	Feb., 2015	Mar., 2014	Feb., 2015	Mar., 2014		
2392201. RED CHILLIES(200 G PKT.NATIONAL)	EACH	KAR	92.00	92.00	78.00	0.00	17.95		
		HYD	96.00	96.00	75.00	0.00	28.00		
		MPK	69.25	69.25	69.25	0.00	0.00		
		PSH	87.00	87.00	87.00	0.00	0.00		
		MNG	90.00	90.00	65.00	0.00	38.46		
		QTA	86.00	86.00	69.00	0.00	24.64		
		LAH	95.00	95.00	95.00	0.00	0.00		
		FAS	96.32	96.32	96.32	0.00	0.00		
		RAW	96.50	96.50	96.50	0.00	0.00		
		MUL	95.52	95.52	95.52	0.00	0.00		
		SKT	95.52	95.52	115.00	0.00	-16.94		
		KAR	100.00	100.00	100.00	0.00	0.00		
		HYD	105.00	105.00	105.00	0.00	0.00		
		MPK	96.50	96.50	96.50	0.00	0.00		
PSH	96.00	96.00	96.00	0.00	0.00				
2392402. CORRIANDER PWD.200 G. PKT.NAT.	EACH	MNG	105.00	105.00	105.00	0.00	0.00		
		QTA	92.00	92.00	92.00	0.00	0.00		
		LAH	96.32	96.32	70.93	0.00	35.80		
		FAS	70.78	70.78	70.78	0.00	0.00		
		RAW	91.50	91.50	77.50	0.00	18.06		
		MUL	96.32	96.32	68.18	0.00	41.27		
		SKT	70.78	70.78	70.00	0.00	1.11		
		KAR	84.00	84.00	75.00	0.00	12.00		
		HYD	77.00	77.00	77.00	0.00	0.00		
		MPK	68.41	68.41	68.41	0.00	0.00		
		PSH	70.00	70.00	70.00	0.00	0.00		
		MNG	70.00	70.00	70.00	0.00	0.00		
		QTA	81.60	81.60	81.60	0.00	0.00		
		2392601. CLOVES	40 KG.	LAH	50500.00	50500.00	55500.00	0.00	-9.01
RAW	46750.00			46750.00	44250.00	0.00	5.65		
MUL	51000.00			51000.00	59000.00	0.00	-13.56		
KAR	61000.00			61000.00	59000.00	0.00	3.39		
HYD	55500.00			55500.00	54500.00	0.00	1.83		
MPK	50000.00			50000.00	54000.00	0.00	-7.41		
PSH	52000.00			52000.00	48500.00	0.00	7.22		
QTA	51000.00			51000.00	51000.00	0.00	0.00		
046. Other Food Products									
2399401. VINEGAR SYNTHETIC (SIRKA)	DOZ.			LAH	720.00	720.00	660.00	0.00	9.09
		RAW	875.00	875.00	765.00	0.00	14.38		
		KAR	545.00	545.00	430.00	0.00	26.74		
		PSH	560.00	560.00	560.00	0.00	0.00		
		QTA	900.00	900.00	786.00	0.00	14.50		
2399901. TURMERIC POWDER(50 G.PKT.NATIONAL)	EACH	LAH	31.50	31.50	31.50	0.00	0.00		
		FAS	31.96	31.96	31.96	0.00	0.00		
		RAW	30.00	30.00	30.00	0.00	0.00		
		MUL	31.69	31.69	31.69	0.00	0.00		
		SKT	32.00	35.00	35.00	-8.57	-8.57		
		KAR	34.00	34.00	52.00	0.00	-34.62		
		HYD	35.00	35.00	39.00	0.00	-10.26		
		SKR	31.69	31.69	31.69	0.00	0.00		

Contd.

7.10 Intercity Wholesale Prices of Selected Commodities

Group/Commodity/Item Specification	Unit	City	Prices (Rs.)			% Change in March, 2015 Over	
			Mar., 2015	Feb., 2015	Mar., 2014	Feb., 2015	Mar., 2014
		MPK	32.00	32.00	32.00	0.00	0.00
		PSH	31.20	31.20	31.20	0.00	0.00
		MNG	32.50	32.50	30.00	0.00	8.33
		QTA	33.00	36.00	36.00	-8.33	-8.33
047. Mineral Water							
2441001. MINERAL WATER NESTLE(1.5 LTR)	DOZ.	LAH	480.00	480.00	480.00	0.00	0.00
		FAS	440.00	440.00	405.00	0.00	8.64
		RAW	502.00	502.00	467.50	0.00	7.38
		MUL	504.00	504.00	460.00	0.00	9.57
		GUJ	450.00	450.00	450.00	0.00	0.00
		SKT	419.00	419.00	419.00	0.00	0.00
		KAR	456.00	456.00	456.00	0.00	0.00
		HYD	470.00	470.00	470.00	0.00	0.00
		SKR	480.00	480.00	450.00	0.00	6.67
		MPK	418.00	418.00	418.00	0.00	0.00
		PSH	443.00	443.00	443.00	0.00	0.00
		QTA	528.00	528.00	528.00	0.00	0.00
048. Beverages							
2449001. COCA COLA(CRATE OF 24 BOTTLES)	EACH	LAH	442.00	442.00	394.00	0.00	12.18
		FAS	445.00	445.00	396.00	0.00	12.37
		RAW	382.50	382.50	382.50	0.00	0.00
		MUL	403.00	403.00	354.00	0.00	13.84
		SKT	444.00	444.00	323.00	0.00	37.46
		GJT	444.00	444.00	396.00	0.00	12.12
		KAR	444.00	444.00	385.00	0.00	15.32
		HYD	444.00	444.00	384.00	0.00	15.63
		SKR	432.00	432.00	325.00	0.00	32.92
		MPK	390.00	390.00	390.00	0.00	0.00
		PSH	445.00	430.00	397.00	3.49	12.09
		BNU	475.00	475.00	405.00	0.00	17.28
		MNG	430.00	430.00	395.00	0.00	8.86
		QTA	480.00	480.00	360.00	0.00	33.33
2449002. SEVEN UP (CRATE OF 24 BOTTLES)	EACH	LAH	442.00	442.00	394.00	0.00	12.18
		FAS	445.00	445.00	396.00	0.00	12.37
		RAW	382.50	382.50	382.50	0.00	0.00
		MUL	403.00	403.00	354.00	0.00	13.84
		SKT	444.00	444.00	323.00	0.00	37.46
		GJT	444.00	444.00	396.00	0.00	12.12
		KAR	444.00	444.00	385.00	0.00	15.32
		HYD	444.00	444.00	384.00	0.00	15.63
		SKR	432.00	432.00	325.00	0.00	32.92
		MPK	390.00	390.00	390.00	0.00	0.00
		PSH	445.00	445.00	397.00	0.00	12.09
		BNU	475.00	475.00	405.00	0.00	17.28
		MNG	420.00	420.00	395.00	0.00	6.33
		QTA	480.00	480.00	360.00	0.00	33.33
2449003. MAKKA COLA (CRATE OF 24 BOTTLES)	EACH	MUL	280.00	280.00	280.00	0.00	0.00
		GUJ	280.00	280.00	280.00	0.00	0.00
		SKT	270.00	270.00	270.00	0.00	0.00
		PSH	410.00	410.00	410.00	0.00	0.00

Contd.

7.10 Intercity Wholesale Prices of Selected Commodities

Group/Commodity/Item Specification	Unit	City	Prices (Rs.)			% Change in March, 2015 Over	
			Mar., 2015	Feb., 2015	Mar., 2014	Feb., 2015	Mar., 2014
2449004. PEPSI COLA (CRATE OF 24 BOTTLES)	EACH	BNU	322.00	322.00	322.00	0.00	0.00
		MNG	322.00	322.00	322.00	0.00	0.00
		LAH	442.00	442.00	394.00	0.00	12.18
		FAS	445.00	445.00	396.00	0.00	12.37
		RAW	382.50	382.50	382.50	0.00	0.00
		MUL	403.00	403.00	354.00	0.00	13.84
		SKT	444.00	444.00	394.00	0.00	12.69
		GJT	444.00	444.00	394.00	0.00	12.69
		KAR	444.00	444.00	382.50	0.00	16.08
		HYD	444.00	444.00	384.00	0.00	15.63
		SKR	432.00	432.00	325.00	0.00	32.92
		PSH	445.00	445.00	397.00	0.00	12.09
		BNU	475.00	475.00	405.00	0.00	17.28
MNG	420.00	420.00	395.00	0.00	6.33		
QTA	408.00	408.00	408.00	0.00	0.00		
049. Tobacco Products							
2502001. CIGARETTES K-2 10'S (FILTER)	1000	KAR	2125.00	2125.00	1790.00	0.00	18.72
2502002. CIGARETTES MELBOURNE	1000	KAR	2300.00	2300.00	1892.45	0.00	21.54
2502003. CIGARETTES CAPSTAN LSFT 10 SS	1000	KAR	2300.00	2300.00	1892.45	0.00	21.54
2502004. CIGARETTES GOLD LEAF (KSFT) 20	1000	KAR	4750.00	4750.00	4184.95	0.00	13.50
3b) Textiles & Apparels							
050. Cotton Yarn							
2636001. COTTON YARN 10/1 POPULAR FIBER	10 LB.	KAR	700.00	706.25	950.00	-0.88	-26.32
2636002. COTTON YARN 16/1 MGM	10 LB.	KAR	970.00	977.50	1225.00	-0.77	-20.82
2636003. COTTON YARN 21/1 SURIYA TEXTILE	10 LB.	KAR	1080.00	1080.00	1292.00	0.00	-16.41
2636004. COTTON YARN 42/1 ABDULLAH TEXTILE	10 LB.	KAR	1600.00	1600.00	1600.00	0.00	0.00
2636005. COTTON YARN 20/2 BAJWA	10 LB.	KAR	1120.00	1120.00	1380.00	0.00	-18.84
051. Nylon Yarn							
2643001. NYLON YARN RUPALI(PAK)50/72/00	LB.	KAR	95.00	100.00	115.00	-5.00	-17.39
2643002. NYLON YARN GRATON 50/36/00FLAT	LB.	KAR	77.00	79.00	96.00	-2.53	-19.79
2643003. NYLON YARN GRATON 75/48/0 DTY	LB.	KAR	103.00	103.00	115.00	0.00	-10.43
052. Blended Yarn							
2645001. BLND.YARN 30/1 A.A TEX.Z.TW PVC	LB.	KAR	129.75	130.00	143.00	-0.19	-9.27
2645002. BLND.YARN 40/1 SANA	LB.	KAR	151.00	151.00	160.00	0.00	-5.63
2645003. BLND.YARN 60/1 PP AGAR	LB.	KAR	124.00	124.00	124.00	0.00	0.00
2645004. BLND.YARN 30/1 A.A TEX.COMBED	LB.	KAR	116.75	125.00	150.00	-6.60	-22.17
2645005. BLND.YARN 40/1 A.A. TEXTILE	LB.	KAR	143.00	143.00	143.00	0.00	0.00
053. Woven Fabrics							
2654001. LIGHT WEIGHT WORSTED (L.PUR)	MTR.	LAH	925.00	925.00	555.00	0.00	66.67
		RAW	1037.50	1037.50	1037.50	0.00	0.00
		KAR	1475.00	1475.00	1380.00	0.00	6.88
2654002. HEAVY WEIGHT SUITING (L.PUR)	MTR.	LAH	1575.00	1575.00	875.00	0.00	80.00
		RAW	1325.00	1325.00	1325.00	0.00	0.00
		KAR	2250.00	2250.00	1930.00	0.00	16.58
2654003. TWEED (LAWRENCEPUR)	MTR.	LAH	925.00	925.00	777.50	0.00	18.97
		RAW	1125.00	1125.00	1125.00	0.00	0.00
		KAR	1800.00	1800.00	1610.00	0.00	11.80
2654004. WORSTED (LAWRENCEPUR)	MTR.	LAH	975.00	975.00	790.00	0.00	23.42
		RAW	1175.00	1175.00	1175.00	0.00	0.00
		KAR	1750.00	1750.00	1620.00	0.00	8.02

Contd.

7.10 Intercity Wholesale Prices of Selected Commodities

Group/Commodity/Item Specification	Unit	City	Prices (Rs.)			% Change in March, 2015 Over	
			Mar., 2015	Feb., 2015	Mar., 2014	Feb., 2015	Mar., 2014
054. Cotton Fabrics							
2662001. LATHA GUL AHMED 90000 SUP. QLTY.	40 MTR.	LAH	7900.00	7900.00	7900.00	0.00	0.00
		FAS	8550.00	8550.00	8400.00	0.00	1.79
		RAW	5450.00	5225.00	4975.00	4.31	9.55
		MUL	8095.00	8095.00	8095.00	0.00	0.00
		KAR	8500.00	8300.00	7082.50	2.41	20.01
2662002. LATHA PRESIDENT SUP. QLTY.	40 MTR.	LAH	7000.00	7000.00	7000.00	0.00	0.00
		MUL	3450.00	3450.00	3450.00	0.00	0.00
2662003. LATHA MAST QALANDER SUP. QLTY.	40 MTR.	KAR	7140.00	7140.00	6000.00	0.00	19.00
		MUL	3682.50	3682.50	3682.50	0.00	0.00
2662004. LATHA MUGHAL-E-AZAM SUP. QLTY.	40 MTR.	MUL	4920.00	4920.00	4920.00	0.00	0.00
		KAR	2810.00	2810.00	2810.00	0.00	0.00
		LAH	3650.00	3650.00	3650.00	0.00	0.00
		FAS	5650.00	5650.00	5500.00	0.00	2.73
		RAW	5375.00	5150.00	4775.00	4.37	12.57
		MUL	5880.00	5880.00	5880.00	0.00	0.00
		KAR	5300.00	5100.00	2620.00	3.92	102.29
		HYD	6000.00	6000.00	4500.00	0.00	33.33
055. Other Fabrics							
2669001. LAWN AVG. QLTY.	MTR.	LAH	75.50	75.50	75.50	0.00	0.00
		FAS	92.50	92.50	92.50	0.00	0.00
		RAW	117.50	117.50	102.50	0.00	14.63
		MUL	125.00	125.00	115.00	0.00	8.70
		KAR	125.00	115.00	95.00	8.70	31.58
		HYD	100.00	100.00	100.00	0.00	0.00
		SKR	70.00	70.00	45.00	0.00	55.56
2669002. LAWN SUP. QLTY.	MTR.	QTA	130.00	130.00	120.00	0.00	8.33
		LAH	177.50	177.50	177.50	0.00	0.00
		FAS	230.00	230.00	230.00	0.00	0.00
		RAW	205.00	195.00	172.50	5.13	18.84
		MUL	190.00	190.00	190.00	0.00	0.00
2669003. GREY CLOTH 52"	MTR.	KAR	240.00	225.00	207.50	6.67	15.66
		QTA	152.50	152.50	142.50	0.00	7.02
		LAH	45.00	45.00	39.50	0.00	13.92
		FAS	62.50	62.50	58.50	0.00	6.84
		RAW	41.00	41.00	41.00	0.00	0.00
2669004. GREY CLOTH 98"	MTR.	MUL	117.50	117.50	90.00	0.00	30.56
		KAR	69.50	67.50	67.50	2.96	2.96
		LRK	105.00	105.00	105.00	0.00	0.00
		LAH	76.50	76.50	59.50	0.00	28.57
2669005. DRILL DYED	MTR.	FAS	122.50	122.50	115.00	0.00	6.52
		KAR	130.00	125.00	80.00	4.00	62.50
		LAH	75.50	75.50	54.50	0.00	38.53
		FAS	105.00	105.00	85.00	0.00	23.53
		RAW	32.50	32.50	32.50	0.00	0.00
		KAR	112.50	105.00	67.50	7.14	66.67
		QTA	68.00	68.00	55.00	0.00	23.64
056. Silk & Reyon Fabrics							
2679001. KT. SHIRTING AL-KARAM SUP. QLTY.	MTR.	LAH	82.50	82.50	64.50	0.00	27.91
		RAW	117.50	117.50	102.50	0.00	14.63

Contd.

7.10 Intercity Wholesale Prices of Selected Commodities

Group/Commodity/Item Specification	Unit	City	Prices (Rs.)			% Change in March, 2015 Over	
			Mar., 2015	Feb., 2015	Mar., 2014	Feb., 2015	Mar., 2014
2679002. KT. SHIRTING TOYOBO SUP. QLTY.	MTR.	KAR	125.00	125.00	82.50	0.00	51.52
		FAS	212.50	212.50	212.50	0.00	0.00
		RAW	117.50	117.50	102.50	0.00	14.63
		MUL	85.00	85.00	85.00	0.00	0.00
		KAR	87.50	87.50	72.50	0.00	20.69
2679003. WOOLY FLAT	MTR.	QTA	73.00	73.00	73.00	0.00	0.00
		LAH	47.50	47.50	30.50	0.00	55.74
		KAR	39.00	39.00	39.00	0.00	0.00
2679004. SILK AVG. QLTY.	MTR.	QTA	62.50	62.50	62.50	0.00	0.00
		LAH	59.00	59.00	49.00	0.00	20.41
		RAW	47.50	47.50	47.50	0.00	0.00
		MUL	95.00	95.00	95.00	0.00	0.00
		KAR	41.00	41.00	41.00	0.00	0.00
2679005. SILK SUP. QLTY.	MTR.	SKR	35.00	35.00	30.00	0.00	16.67
		QTA	55.00	55.00	55.00	0.00	0.00
		LAH	85.50	85.50	74.50	0.00	14.77
		FAS	237.50	237.50	237.50	0.00	0.00
		RAW	77.50	77.50	77.50	0.00	0.00
2679006. LINEN STAR MILL KARACHI	MTR.	QTA	75.00	75.00	75.00	0.00	0.00
		LAH	116.50	116.50	97.50	0.00	19.49
		KAR	107.50	107.50	97.50	0.00	10.26
		QTA	92.00	92.00	78.00	0.00	17.95
057. Towels							
2684001. TOWEL MED SIZE AVG. QLTY.	DOZ.	LAH	1725.00	1725.00	1550.00	0.00	11.29
		FAS	1650.00	1650.00	1650.00	0.00	0.00
		KSR	1725.00	1725.00	1550.00	0.00	11.29
		KAR	2220.00	2220.00	1640.00	0.00	35.37
		SKR	2040.00	2040.00	1800.00	0.00	13.33
		PSH	2400.00	2400.00	2200.00	0.00	9.09
		QTA	1620.00	1620.00	1410.00	0.00	14.89
058. Blankets							
2711001. BLANKET MOONLITE SINGLE	EACH	LAH	2400.00	2400.00	2400.00	0.00	0.00
		RAW	2975.00	2975.00	2725.00	0.00	9.17
		KAR	2150.00	2150.00	1830.00	0.00	17.49
2711002. BLANKET MOONLITE DOUBLE	EACH	LAH	3000.00	3000.00	3000.00	0.00	0.00
		RAW	3325.00	3325.00	3125.00	0.00	6.40
		KAR	2650.00	2650.00	2335.00	0.00	13.49
059. Bed Sheets							
2712001. BED SHEET COTTON SINGLE AVG. QLTY.	DOZ.	LAH	3250.00	3250.00	3250.00	0.00	0.00
		FAS	4300.00	4300.00	4300.00	0.00	0.00
		KAR	4250.00	4050.00	3420.00	4.94	24.27
		SKR	3960.00	3960.00	3600.00	0.00	10.00
		PSH	4800.00	4800.00	4800.00	0.00	0.00
		QTA	3600.00	3600.00	2750.00	0.00	30.91
		2712002. BED SHEET COTTON DOUBLE AVG. QLTY	DOZ.	LAH	5650.00	5650.00	5650.00
FAS	4900.00			4900.00	4900.00	0.00	0.00
KAR	6650.00			6300.00	4200.00	5.56	58.33
SKR	7800.00			7800.00	7800.00	0.00	0.00
PSH	9600.00			9600.00	9600.00	0.00	0.00
QTA	4250.00			4250.00	4250.00	0.00	0.00

Contd.

7.10 Intercity Wholesale Prices of Selected Commodities

Group/Commodity/Item Specification	Unit	City	Prices (Rs.)			% Change in March, 2015 Over			
			Mar., 2015	Feb., 2015	Mar., 2014	Feb., 2015	Mar., 2014		
060. Quilts									
2718001. READY MADE QUILT	EACH	LAH	875.00	875.00	750.00	0.00	16.67		
		RAW	775.00	775.00	737.50	0.00	5.08		
		KAR	1075.00	1075.00	760.00	0.00	41.45		
		PSH	925.00	925.00	875.00	0.00	5.71		
		QTA	600.00	600.00	600.00	0.00	0.00		
061. Woolen Carpets									
2721001. WOOLEN CARPET	SQ.FT.	LAH	60.00	60.00	44.50	0.00	34.83		
		KAR	51.00	51.00	51.00	0.00	0.00		
062. Synthetic Carpets									
2729001. SYNTHETIC CARPET	SQ.FT.	LAH	32.50	32.50	21.50	0.00	51.16		
		RAW	24.50	24.50	23.50	0.00	4.26		
		KAR	45.50	45.50	45.50	0.00	0.00		
		QTA	46.50	46.50	46.50	0.00	0.00		
063. Hosiery Products									
2821001. UNDER WEAR MED. SIZE AVG. QLTY.	DOZ.	LAH	1125.00	1125.00	975.00	0.00	15.38		
		FAS	780.00	780.00	780.00	0.00	0.00		
		RAW	1712.50	1712.50	1475.00	0.00	16.10		
		KAR	870.00	870.00	775.00	0.00	12.26		
		SKR	890.00	890.00	780.00	0.00	14.10		
		PSH	1440.00	1440.00	900.00	0.00	60.00		
		QTA	420.00	420.00	420.00	0.00	0.00		
		2821002. VEST (BANYAN)MED. SIZE AVG. QLTY.	DOZ.	LAH	1175.00	1175.00	1025.00	0.00	14.63
				FAS	900.00	900.00	900.00	0.00	0.00
				RAW	1712.50	1712.50	1475.00	0.00	16.10
KAR	888.00			888.00	775.00	0.00	14.58		
2821003. SOCKS NYLON MIXED GENTS SUP. QLTY.	DOZ.	SKR	1322.50	1322.50	1322.50	0.00	0.00		
		PSH	1190.00	1190.00	1020.00	0.00	16.67		
		QTA	720.00	720.00	720.00	0.00	0.00		
		LAH	1125.00	1125.00	1075.00	0.00	4.65		
		FAS	710.00	710.00	710.00	0.00	0.00		
		RAW	812.50	812.50	812.50	0.00	0.00		
2821004. SOCKS COTTON GENTS AVG. QLTY.	DOZ.	KAR	798.00	798.00	635.00	0.00	25.67		
		SKR	860.00	860.00	860.00	0.00	0.00		
		PSH	840.00	840.00	840.00	0.00	0.00		
		QTA	620.00	620.00	620.00	0.00	0.00		
2821004. SOCKS COTTON GENTS AVG. QLTY.	DOZ.	LAH	750.00	750.00	625.00	0.00	20.00		
		FAS	510.00	510.00	510.00	0.00	0.00		
		KAR	630.00	630.00	580.00	0.00	8.62		
064. Readymade Garments									
2823101. PANTS GENTS (W&W) AVG. QLTY.	DOZ.	LAH	4250.00	4250.00	3575.00	0.00	18.88		
		RAW	6950.00	6950.00	6250.00	0.00	11.20		
		KAR	5100.00	5100.00	4900.00	0.00	4.08		
2823102. SHORT	DOZ.	LAH	1250.00	1250.00	955.00	0.00	30.89		
		KAR	1260.00	1260.00	1122.00	0.00	12.30		
		HYD	2000.00	2000.00	2000.00	0.00	0.00		
2823103. AWAMI SUIT(W&W) AVG. QLTY.	DOZ.	LAH	9000.00	9000.00	4525.00	0.00	98.90		
		RAW	11250.00	11250.00	7950.00	0.00	41.51		
		KAR	8100.00	8100.00	4985.00	0.00	62.49		
		QTA	5400.00	5400.00	4800.00	0.00	12.50		

Contd.

7.10 Intercity Wholesale Prices of Selected Commodities

Group/Commodity/Item Specification	Unit	City	Prices (Rs.)			% Change in March, 2015 Over	
			Mar., 2015	Feb., 2015	Mar., 2014	Feb., 2015	Mar., 2014
2823201. SHIRT GENTS (W&W) AVG. QLTY.	DOZ.	LAH	3225.00	3225.00	3225.00	0.00	0.00
		RAW	4125.00	4125.00	3725.00	0.00	10.74
		KAR	4050.00	4050.00	3060.00	0.00	32.35
2823301. GIRL'S FROCK (W&W)	DOZ.	LAH	8750.00	8750.00	6650.00	0.00	31.58
		RAW	9350.00	9350.00	7100.00	0.00	31.69
		KAR	6450.00	6450.00	4560.00	0.00	41.45
3c) Leather Products							
065. Leather Without Hair							
2912001. SOLE LEATHER 5 MM GR-1	KG.	SAH	600.00	620.00	640.00	-3.23	-6.25
		KSR	425.00	425.00	425.00	0.00	0.00
2912002. SOLE LEATHER 4.5 MM GR-1	KG.	SAH	650.00	710.00	660.00	-8.45	-1.52
		KSR	490.00	490.00	490.00	0.00	0.00
2912003. SOLE LEATHER 4 MM GR-1	KG.	SAH	700.00	740.00	670.00	-5.41	4.48
		KSR	510.00	510.00	510.00	0.00	0.00
066. Other Leather N.E.C							
2913001. CHROME LEATHER COW ANALINE GR-I	DM.	SAH	21.52	22.60	40.00	-4.78	-46.20
		KSR	21.00	21.00	30.00	0.00	-30.00
2913002. CHROME LEATHER COW ANALINE GR-II	DM.	SAH	20.45	20.98	40.00	-2.53	-48.88
		KSR	19.00	19.00	27.00	0.00	-29.63
2913003. CHROME LEATHER BUFF CALF (SUP)	DM.	SAH	17.76	17.76	35.00	0.00	-49.26
		KSR	17.00	17.00	25.00	0.00	-32.00
2913004. CHROME LEATHER BUFF CALF (B)	DM.	SAH	16.14	16.14	25.00	0.00	-35.44
		KSR	15.00	15.00	22.00	0.00	-31.82
067. Footwears							
2933001. GENTS SHOES PAUL BATA	PAIR	LAH	818.23	818.23	818.23	0.00	0.00
2933002. GENTS SANDAL BATA	PAIR	LAH	572.51	572.51	572.51	0.00	0.00
2933003. GENTS SLATE CHAPPAL BATA	PAIR	LAH	110.08	110.08	110.08	0.00	0.00
2933004. LADIES SANDAL BATA (EMOZIAN)	PAIR	LAH	490.61	490.61	490.61	0.00	0.00
2933005. LADIES SPOUNG CHAPPAL BATA(TROPICAL)	PAIR	LAH	109.52	109.52	109.52	0.00	0.00
2933006. CHILD SHOE POWER LIFE BATA	PAIR	LAH	285.85	285.85	285.85	0.00	0.00
2933007. GENTS SHOES ART 1109 SERVIS	PAIR	LAH	477.00	477.00	477.00	0.00	0.00
2933008. CHEETAH 50 SIZE 3.5	PAIR	LAH	679.00	679.00	679.00	0.00	0.00
2933009. SERVIS SHOES WOMEN	PAIR	LAH	370.00	370.00	370.00	0.00	0.00
2933010. SERVIS SHOES CHILDREN	PAIR	LAH	257.00	257.00	257.00	0.00	0.00
4. Other Transportable Goods							
068. Timber							
3131001. TIMBER SHEESHAM	CMT.	LAH	59151.00	59151.00	52089.00	0.00	13.56
		RAW	64449.50	64449.50	56503.50	0.00	14.06
		KAR	51965.00	51965.00	45425.00	0.00	14.40
		PSH	42378.00	42378.00	42378.00	0.00	0.00
		QTA	55582.00	55582.00	43200.00	0.00	28.66
3131002. TIMBER KERUING PINE WOOD	CMT.	RAW	62683.50	62683.50	59152.00	0.00	5.97
		KAR	53412.50	53412.50	46900.00	0.00	13.89
3131003. TIMBER PERTAL	CMT.	LAH	38845.50	38845.50	24366.50	0.00	59.42
		RAW	48558.00	48558.00	45026.00	0.00	7.84
		KAR	38404.00	38404.00	34700.00	0.00	10.67
		PSH	52372.00	52372.00	52372.00	0.00	0.00
3131004. TIMBER CHIR	CMT.	LAH	32665.50	32665.50	18098.50	0.00	80.49

Contd.

7.10 Intercity Wholesale Prices of Selected Commodities

Group/Commodity/Item Specification	Unit	City	Prices (Rs.)			% Change in March, 2015 Over			
			Mar., 2015	Feb., 2015	Mar., 2014	Feb., 2015	Mar., 2014		
3131005. TIMBER DEODAR	CMT.	RAW	43260.50	43260.50	39729.00	0.00	8.89		
		KAR	30458.00	30458.00	26350.00	0.00	15.59		
		RAW	97998.00	97998.00	92701.00	0.00	5.71		
		KAR	97996.50	97996.50	90950.00	0.00	7.75		
		PSH	95358.00	95358.00	95358.00	0.00	0.00		
3131006. TIMBER TEAK WOOD	CMT.	QTA	88000.00	88000.00	76950.00	0.00	14.36		
		LAH	143021.50	143021.50	97997.50	0.00	45.94		
		KAR	115653.00	115653.00	108300.00	0.00	6.79		
069. Printing Paper									
3212901. OFFSET PAPER FLYING FINISH	KG.	KAR	75.00	82.50	90.25	-9.09	-16.90		
3212902. ART PAPER "LEYKAM"/CHINA	KG.	KAR	115.00	115.00	128.00	0.00	-10.16		
3212903. PRINTING PAPER ROYAL CENTURY	KG.	KAR	90.00	90.00	90.00	0.00	0.00		
3212904. PHOTOSTAT PAPER 210X297 A-4(80GM)	KG.	KAR	370.00	370.00	370.00	0.00	0.00		
070. Hard Board									
3213301. KRAFT LINES BOARD (BRAZIL-125)	KG.	KAR	95.00	106.25	110.00	-10.59	-13.64		
071. Coke									
3310001. COKE	MT.	KAR	60000.00	60000.00	60000.00	0.00	0.00		
072. Motor Spirit									
3331001. MOTOR SPRIT 87 RON	LTR.	KAR	70.23	70.23	109.97	0.00	-36.14		
073. Diesel Oil									
3333001. DIESEL OIL LIGHT SPEED (BULK)	LTR.	KAR	57.87	57.87	101.17	0.00	-42.80		
3333002. DIESEL OIL HIGH SPEED(BULK)	LTR.	KAR	80.55	80.55	116.69	0.00	-30.97		
074. Kerosine Oil									
3334001. Kerosine Oil	LTR.	KAR	67.01	67.01	107.86	0.00	-37.87		
075. Furnace Oil									
3337001. HIGH SULPHUR FURNACE OIL(HSFO)	MT.	KAR	36649.00	34723.00	64590.00	5.55	-43.26		
076. Mobil Oil									
3338001. HAVOLINE MOBIL OIL PETROL ENGN.	4 LTR.	FAS	1950.00	1950.00	1950.00	0.00	0.00		
		RAW	1937.50	1987.50	1987.50	-2.52	-2.52		
		MUL	1780.00	1780.00	1660.00	0.00	7.23		
		GJT	1790.00	1790.00	1660.00	0.00	7.83		
		KAR	2157.00	2157.00	2000.00	0.00	7.85		
		PSH	1640.00	1640.00	1548.00	0.00	5.94		
		QTA	1670.00	1670.00	1670.00	0.00	0.00		
		FAS	1600.00	1600.00	1600.00	0.00	0.00		
		RAW	1912.50	1962.50	1962.50	-2.55	-2.55		
3338002. HAVOLINE MOBIL OIL CNG ENGN.	4 LTR.	MUL	1830.00	1830.00	1720.00	0.00	6.40		
		GJT	1835.00	1835.00	1720.00	0.00	6.69		
		KAR	1833.00	1833.00	1720.00	0.00	6.57		
		PSH	1680.00	1680.00	1648.00	0.00	1.94		
		QTA	1725.00	1725.00	1685.00	0.00	2.37		
		077. Chemicals							
		3414001. STEARIC ACID	LB.	LAH	155.00	155.00	100.00	0.00	55.00
KAR	102.50			106.50	93.00	-3.76	10.22		
3414002. ACETIC ACID	LB.	LAH	100.00	100.00	80.00	0.00	25.00		
		KAR	59.00	59.00	48.50	0.00	21.65		
		PSH	50.00	53.00	55.00	-5.66	-9.09		
3414003. TARTARIC POWDER	50 KG.	LAH	18500.00	18500.00	17000.00	0.00	8.82		
		KAR	11000.00	11000.00	8987.50	0.00	22.39		

Contd.

7.10 Intercity Wholesale Prices of Selected Commodities

Group/Commodity/Item Specification	Unit	City	Prices (Rs.)			% Change in March, 2015 Over	
			Mar., 2015	Feb., 2015	Mar., 2014	Feb., 2015	Mar., 2014
3414004. CITRIC ACID	50 KG.	LAH	6000.00	6000.00	6500.00	0.00	-7.69
		KAR	6125.00	6350.00	5850.00	-3.54	4.70
		PSH	5700.00	5400.00	7000.00	5.56	-18.57
3414005. CHINA CLAY	M.T.	KAR	52000.00	53500.00	42000.00	-2.80	23.81
3414006. BLEACHING POWDER	50 KG.	LAH	2600.00	2600.00	2500.00	0.00	4.00
		KSR	2675.00	2675.00	2900.00	0.00	-7.76
		KAR	2125.00	2025.00	1200.00	4.94	77.08
3414007. GLUCOSE POWDER	50 KG.	PSH	2700.00	2700.00	2200.00	0.00	22.73
		LAH	5000.00	5200.00	5000.00	-3.85	0.00
		KAR	5225.00	5200.00	4750.00	0.48	10.00
3422001. ZINC OXIDE	50 KG.	PSH	5200.00	5400.00	5000.00	-3.70	4.00
		LAH	20000.00	20000.00	19000.00	0.00	5.26
		KAR	17500.00	16500.00	16000.00	6.06	9.38
3423101. CAUSTIC SODA	50 KG.	LAH	3700.00	3700.00	3900.00	0.00	-5.13
		KSR	3725.00	3725.00	3900.00	0.00	-4.49
		KAR	4150.00	4150.00	3932.50	0.00	5.53
3423102. SULPHURIC ACID	100 KG.	PSH	4000.00	4000.00	5000.00	0.00	-20.00
		LAH	2500.00	2500.00	2500.00	0.00	0.00
		KAR	2300.00	2300.00	2175.00	0.00	5.75
3423103. MERCURY	KG.	PSH	2000.00	2000.00	2200.00	0.00	-9.09
		LAH	13000.00	13000.00	16000.00	0.00	-18.75
		KAR	14000.00	14000.00	16000.00	0.00	-12.50
3424001. SODA ASH LIGHT 80 KG. BAG	BAG	PSH	11000.00	11000.00	15000.00	0.00	-26.67
		LAH	3500.00	3500.00	3800.00	0.00	-7.89
		KSR	3550.00	3550.00	3725.00	0.00	-4.70
3424002. SODIUM BI- CARBONATE.	50 KG.	KAR	3420.00	3420.00	2000.00	0.00	71.00
		PSH	3360.00	3360.00	3520.00	0.00	-4.55
		LAH	2500.00	2500.00	2250.00	0.00	11.11
3424003. SALT EPSUM	100 KG.	KAR	2850.00	2850.00	2300.00	0.00	23.91
		PSH	2400.00	2400.00	2200.00	0.00	9.09
		LAH	1500.00	1500.00	1600.00	0.00	-6.25
078. Dyeing Material	LB.	KAR	1750.00	1750.00	1252.50	0.00	39.72
		PSH	2600.00	2600.00	1800.00	0.00	44.44
		3431001. DYES RED B-BASE	270.00	270.00	250.00	0.00	8.00
3431002. DYES ORITEX JAPAN RED HR-2.	225.00	225.00	225.00	0.00	0.00		
3431003. DYED REACTIVE VIOLET H-3R	250.00	250.00	140.00	0.00	78.57		
079. Fertilizers	MT.	LAH	38000.00	38000.00	35500.00	0.00	7.04
		FAS	37600.00	38400.00	37000.00	-2.08	1.62
		MUL	36600.00	37600.00	36000.00	-2.66	1.67
3461101. SONA UREA	MT.	PSH	38400.00	39000.00	36500.00	-1.54	5.21
		LAH	38000.00	38000.00	35500.00	0.00	7.04
		FAS	37200.00	37400.00	36400.00	-0.53	2.20
3461102. KISAN UREA	MT.	MUL	35600.00	35600.00	35400.00	0.00	0.56
		GUJ	36000.00	36000.00	34000.00	0.00	5.88
		PSH	37600.00	38000.00	36500.00	-1.05	3.01
3461401. CALCIUM AMMONIUM NITRATE	MT.	LAH	32500.00	32500.00	31000.00	0.00	4.84
		FAS	33000.00	33000.00	31000.00	0.00	6.45
		MUL	30600.00	31000.00	29600.00	-1.29	3.38

Contd.

7.10 Intercity Wholesale Prices of Selected Commodities

Group/Commodity/Item Specification	Unit	City	Prices (Rs.)			% Change in March, 2015 Over	
			Mar., 2015	Feb., 2015	Mar., 2014	Feb., 2015	Mar., 2014
3462101. SINGLE SUPPER PHOSPHATE (GR) 18PC	MT.	GUJ	32000.00	33000.00	30000.00	-3.03	6.67
		PSH	31000.00	31000.00	31000.00	0.00	0.00
		LAH	20000.00	20000.00	20000.00	0.00	0.00
		FAS	19000.00	19000.00	19000.00	0.00	0.00
		MUL	18600.00	18600.00	19600.00	0.00	-5.10
3462102. SINGLE SUPER PHOSPHATE (PD) 18PC	MT.	GUJ	19000.00	19000.00	18000.00	0.00	5.56
		PSH	19600.00	20000.00	20000.00	-2.00	-2.00
		LAH	21000.00	21000.00	21000.00	0.00	0.00
		FAS	21950.00	21950.00	21950.00	0.00	0.00
		MUL	21900.00	21900.00	21900.00	0.00	0.00
3462103. TRIPLE SUPER PHOSPHATE (GR)	MT.	GUJ	22000.00	22000.00	22000.00	0.00	0.00
		PSH	25100.00	25100.00	25100.00	0.00	0.00
		LAH	61750.00	61750.00	61750.00	0.00	0.00
		FAS	61850.00	61850.00	61850.00	0.00	0.00
		MUL	62050.00	62050.00	62050.00	0.00	0.00
3463201. SULPHATE OF POTASH	MT.	GUJ	66000.00	66000.00	66000.00	0.00	0.00
		PSH	60000.00	60000.00	60000.00	0.00	0.00
		LAH	107000.00	109000.00	84000.00	-1.83	27.38
		MUL	83600.00	83600.00	83600.00	0.00	0.00
		KSR	107000.00	109000.00	84000.00	-1.83	27.38
3464101. NITRO PHOSPHATE	MT.	LAH	50500.00	50500.00	48000.00	0.00	5.21
		FAS	51000.00	52000.00	46000.00	-1.92	10.87
		MUL	50000.00	51000.00	48600.00	-1.96	2.88
		GUJ	53000.00	53000.00	48000.00	0.00	10.42
		PSH	52000.00	53000.00	51000.00	-1.89	1.96
3464201. DIA-AMMONIUM PHOSPHATE	MT.	LAH	76000.00	76000.00	72000.00	0.00	5.56
		FAS	74000.00	74400.00	73000.00	-0.54	1.37
		MUL	72600.00	73200.00	72000.00	-0.82	0.83
		GUJ	76000.00	76000.00	69000.00	0.00	10.14
		PSH	74000.00	74000.00	73000.00	0.00	1.37
3464401. NITROGEN PHOSPHATE AND POTACIUM(NPK)	MT.	LAH	63000.00	63000.00	60000.00	0.00	5.00
		GUJ	62000.00	62000.00	57000.00	0.00	8.77
		SAR	59600.00	59600.00	62920.00	0.00	-5.28
		HYD	61680.00	61680.00	61760.00	0.00	-0.13
080. Pesticides							
3466101. THIODAN 35 EC(AGRICULTURE) 1 LTR	BOTTLE	LAH	580.00	580.00	580.00	0.00	0.00
		FAS	1050.00	1050.00	1050.00	0.00	0.00
		MUL	1200.00	1200.00	850.00	0.00	41.18
		SAR	875.00	875.00	875.00	0.00	0.00
		GJT	500.00	500.00	500.00	0.00	0.00
		KAR	96.85	96.85	0.00	0.00	-----
		HYD	750.00	750.00	750.00	0.00	0.00
3466102. DURSBAN TC(TERMICIDE CONC.)	BOTTLE	MPK	600.00	600.00	600.00	0.00	0.00
		LAH	1050.00	1050.00	1050.00	0.00	0.00
		FAS	1265.00	1265.00	1265.00	0.00	0.00
		MUL	1550.00	1550.00	1450.00	0.00	6.90
		SAR	1000.00	1000.00	1000.00	0.00	0.00
3466103. SARSABZ (VEGETABLES) 1 LTR.	BOTTLE	LAH	210.00	210.00	210.00	0.00	0.00
		FAS	360.00	360.00	360.00	0.00	0.00
		MUL	600.00	600.00	400.00	0.00	50.00

Contd.

7.10 Intercity Wholesale Prices of Selected Commodities

Group/Commodity/Item Specification	Unit	City	Prices (Rs.)			% Change in March, 2015 Over	
			Mar., 2015	Feb., 2015	Mar., 2014	Feb., 2015	Mar., 2014
3466104. MALATHION (ALL ANIMALS) 1 LTR.	BOTTLE	SAR	250.00	250.00	250.00	0.00	0.00
		GJT	500.00	500.00	400.00	0.00	25.00
		LAH	800.00	800.00	470.00	0.00	70.21
		FAS	1300.00	1300.00	980.00	0.00	32.65
		GUJ	1100.00	1100.00	800.00	0.00	37.50
		GJT	1200.00	1200.00	800.00	0.00	50.00
081. Insecticides							
3471001. L-D POLYTHYLENE	LB.	KAR	86.44	76.06	103.94	13.65	-16.84
3473001. POLYSTRENE GP.	55 LB.	KAR	4750.00	4750.00	3691.00	0.00	28.69
082. Paints & Varnishes							
3511001. SYN CLEAR VARNISH (BUXLYS)	3 LTR.	LAH	1050.00	1050.00	1050.00	0.00	0.00
		KAR	1225.00	1175.00	1020.00	4.26	20.10
3511002. SYN CLEAR VARNISH (BERGER)	3 LTR.	LAH	1150.00	1150.00	1150.00	0.00	0.00
		KAR	1375.00	1325.00	1210.00	3.77	13.64
3511003. SYN ENAMEL VIP (BERGER)	3.6 LTR	LAH	1700.00	1700.00	1700.00	0.00	0.00
		RAW	1310.00	1322.50	1245.00	-0.95	5.22
3511004. SYN ENAMEL 413 (BUXLYS)	3.6 LTR	KAR	1650.00	1600.00	1440.00	3.13	14.58
		LAH	1370.00	1370.00	1370.00	0.00	0.00
3511005. VIP PLASTIC EMULSION (BERGER)	4 LTR.	RAW	1305.00	1315.00	1235.00	-0.76	5.67
		KAR	1650.00	1600.00	1440.00	3.13	14.58
3511006. PLASTIC BOUND DISTEMPER(BUXLYS)	6 KG.	LAH	1750.00	1750.00	1750.00	0.00	0.00
		RAW	1525.00	1545.00	1477.50	-1.29	3.21
3511007. ICI PLASTIC EMULSION	4 LTR	KAR	1500.00	1425.00	850.00	5.26	76.47
		LAH	1210.00	1210.00	1210.00	0.00	0.00
		RAW	975.00	990.00	925.00	-1.52	5.41
		KAR	975.00	975.00	760.00	0.00	28.29
		LAH	1800.00	1800.00	1800.00	0.00	0.00
		RAW	1665.00	1690.00	1635.00	-1.48	1.83
		KAR	1750.00	1750.00	1620.00	0.00	8.02
083. Medicines							
3526001. PANADOL TAB. (200)	PACKET	LAH	153.00	153.00	153.00	0.00	0.00
		RAW	165.00	165.00	165.00	0.00	0.00
		MUL	153.00	153.00	153.00	0.00	0.00
		KAR	165.00	165.00	187.20	0.00	-11.86
		MPK	153.00	153.00	153.00	0.00	0.00
3526002. DISPRIN TAB. (600)	PACKET	PSH	160.00	160.00	155.00	0.00	3.23
		QTA	180.00	180.00	180.00	0.00	0.00
		LAH	525.00	525.00	525.00	0.00	0.00
		RAW	372.50	372.50	372.50	0.00	0.00
		MUL	510.00	510.00	510.00	0.00	0.00
		KAR	459.00	459.00	459.00	0.00	0.00
		MPK	360.00	360.00	360.00	0.00	0.00
		PSH	516.00	516.00	516.00	0.00	0.00
		QTA	440.00	440.00	440.00	0.00	0.00
3526003. FLAGYL TAB. (200)	PACKET	LAH	170.00	170.00	170.00	0.00	0.00
		RAW	255.00	255.00	255.00	0.00	0.00
		MUL	270.00	270.00	255.00	0.00	5.88
		KAR	260.00	260.00	260.00	0.00	0.00
		MPK	260.00	260.00	260.00	0.00	0.00

Contd.

7.10 Intercity Wholesale Prices of Selected Commodities

Group/Commodity/Item Specification	Unit	City	Prices (Rs.)			% Change in March, 2015 Over	
			Mar., 2015	Feb., 2015	Mar., 2014	Feb., 2015	Mar., 2014
3526004. VENTOLIN TAB.(100)	PACKET	PSH	283.00	283.00	172.00	0.00	64.53
		QTA	180.00	180.00	170.00	0.00	5.88
		LAH	82.00	82.00	73.10	0.00	12.18
		RAW	85.00	85.00	73.00	0.00	16.44
		MUL	121.00	121.00	105.20	0.00	15.02
		KAR	86.53	86.53	86.53	0.00	0.00
		MPK	73.20	73.20	73.20	0.00	0.00
3526005. DAONIL TAB. (60)	PACKET	PSH	72.00	72.00	74.00	0.00	-2.70
		QTA	80.00	80.00	73.20	0.00	9.29
		LAH	75.12	75.12	75.12	0.00	0.00
		RAW	86.50	86.50	86.50	0.00	0.00
		MUL	86.31	86.31	86.31	0.00	0.00
		KAR	88.00	88.00	88.00	0.00	0.00
		MPK	76.00	76.00	76.00	0.00	0.00
3526006. ENTOX TAB. (100)	PACKET	PSH	90.00	90.00	87.32	0.00	3.07
		QTA	90.00	90.00	88.00	0.00	2.27
		LAH	87.50	87.50	87.50	0.00	0.00
		RAW	73.00	73.00	73.00	0.00	0.00
		MUL	85.00	85.00	85.00	0.00	0.00
		KAR	100.00	100.00	100.00	0.00	0.00
		MPK	85.00	85.00	85.00	0.00	0.00
3526007. CALCIUM TAB. 1000 SANDOZ	06 BOTT	PSH	100.00	100.00	86.00	0.00	16.28
		QTA	85.00	85.00	85.00	0.00	0.00
		LAH	622.00	622.00	622.00	0.00	0.00
		RAW	620.00	620.00	620.00	0.00	0.00
		MUL	622.20	622.20	622.20	0.00	0.00
		KAR	660.00	732.00	732.00	-9.84	-9.84
		MPK	520.00	520.00	520.00	0.00	0.00
3526008. RENITEC TAB. 5 MG. (20)	PACKET	PSH	630.00	630.00	630.00	0.00	0.00
		QTA	636.00	636.00	425.00	0.00	49.65
		LAH	87.56	87.56	87.56	0.00	0.00
		RAW	99.50	99.50	99.50	0.00	0.00
		MUL	99.45	99.45	99.45	0.00	0.00
		KAR	100.00	100.00	100.00	0.00	0.00
		MPK	88.00	88.00	88.00	0.00	0.00
3526009. CARMINA (150 TABLETS)	06 BOTT	PSH	105.30	105.30	100.62	0.00	4.65
		QTA	102.00	102.00	87.00	0.00	17.24
		LAH	150.00	150.00	150.00	0.00	0.00
		RAW	120.00	120.00	120.00	0.00	0.00
		MUL	153.00	153.00	150.00	0.00	2.00
		KAR	180.00	180.00	180.00	0.00	0.00
		PSH	170.00	170.00	120.00	0.00	41.67
3526010. SUALIN (250 TAB.) STRIP	EACH	LAH	68.75	68.75	68.75	0.00	0.00
		RAW	78.00	78.00	78.00	0.00	0.00
		KAR	132.00	132.00	132.00	0.00	0.00
		PSH	150.00	150.00	150.00	0.00	0.00
3526011. SANCOS SYRUP 60 MG.	06 BOTT	LAH	331.50	331.50	331.50	0.00	0.00
		RAW	142.50	142.50	137.00	0.00	4.01
		MUL	280.50	280.50	280.50	0.00	0.00
		KAR	160.00	160.00	156.00	0.00	2.56

Contd.

7.10 Intercity Wholesale Prices of Selected Commodities

Group/Commodity/Item Specification	Unit	City	Prices (Rs.)			% Change in March, 2015 Over	
			Mar., 2015	Feb., 2015	Mar., 2014	Feb., 2015	Mar., 2014
3526012. PHENRGONE SYRUP 120 MG	06 BOTT	MPK	285.00	285.00	285.00	0.00	0.00
		PSH	300.00	300.00	300.00	0.00	0.00
		QTA	287.00	287.00	275.00	0.00	4.36
		LAH	179.66	179.66	179.66	0.00	0.00
		RAW	168.00	168.00	142.00	0.00	18.31
		MUL	168.30	168.30	153.00	0.00	10.00
		KAR	198.00	198.00	198.00	0.00	0.00
3526013. CALPOL SYRUP	06 BOTT	MPK	170.00	170.00	170.00	0.00	0.00
		PSH	174.00	170.28	170.00	2.18	2.35
		QTA	195.00	195.00	195.00	0.00	0.00
		LAH	135.00	135.00	135.00	0.00	0.00
		RAW	143.00	143.00	132.00	0.00	8.33
		MUL	127.50	127.50	127.50	0.00	0.00
		KAR	150.00	150.00	150.00	0.00	0.00
3526014. HYDERLIN SYRUP	06 BOTT	MPK	214.20	214.20	214.20	0.00	0.00
		PSH	144.48	144.48	144.48	0.00	0.00
		QTA	125.00	125.00	125.00	0.00	0.00
		LAH	300.90	300.90	300.90	0.00	0.00
		RAW	327.50	327.50	158.00	0.00	107.28
		MUL	316.20	316.20	300.90	0.00	5.08
		KAR	312.00	312.00	312.00	0.00	0.00
3526015. SAFI HAMDARD 100 ML	06 BOTT	MPK	312.00	312.00	312.00	0.00	0.00
		PSH	342.00	342.00	305.00	0.00	12.13
		QTA	378.00	378.00	300.90	0.00	25.62
		LAH	228.00	228.00	228.00	0.00	0.00
		RAW	216.00	216.00	216.00	0.00	0.00
		MUL	210.00	210.00	210.00	0.00	0.00
		KAR	276.00	276.00	255.00	0.00	8.24
3526016. HONEY TUBE (HAMDARD)	06 TUBE	PSH	240.00	240.00	240.00	0.00	0.00
		QTA	193.00	193.00	193.00	0.00	0.00
		LAH	540.00	540.00	204.00	0.00	164.71
		KAR	552.00	552.00	510.00	0.00	8.24
		MPK	516.00	516.00	516.00	0.00	0.00
		PSH	480.00	480.00	480.00	0.00	0.00
		QTA	582.00	582.00	185.00	0.00	214.59
3526017. BETNOVATE-N OINTMENT	06 TUBE	LAH	153.12	153.12	153.12	0.00	0.00
		RAW	148.00	148.00	148.00	0.00	0.00
		MUL	170.04	170.04	147.90	0.00	14.97
		KAR	168.00	168.00	148.00	0.00	13.51
		MPK	156.00	156.00	156.00	0.00	0.00
		PSH	150.00	150.00	150.00	0.00	0.00
		QTA	162.00	162.00	162.00	0.00	0.00
3526018. BURNOL	06 TUBE	LAH	85.08	85.08	85.08	0.00	0.00
		RAW	82.00	82.00	82.00	0.00	0.00
		MUL	82.00	82.00	81.60	0.00	0.49
		KAR	96.00	96.00	96.00	0.00	0.00
		MPK	81.60	81.60	81.60	0.00	0.00
		PSH	87.00	87.00	87.00	0.00	0.00
		QTA	81.00	81.00	81.00	0.00	0.00

Contd.

7.10 Intercity Wholesale Prices of Selected Commodities

Group/Commodity/Item Specification	Unit	City	Prices (Rs.)			% Change in March, 2015 Over	
			Mar., 2015	Feb., 2015	Mar., 2014	Feb., 2015	Mar., 2014
3526019. O.R.S.FLAVOURED (SEARLE)	DOZEN	LAH	180.00	180.00	108.00	0.00	66.67
		RAW	183.50	183.50	163.50	0.00	12.23
		MUL	173.40	173.40	153.80	0.00	12.74
		KAR	174.00	174.00	137.70	0.00	26.36
		PSH	154.80	154.80	154.80	0.00	0.00
		QTA	156.00	156.00	350.00	0.00	-55.43
3526020. JOSHANDA HAMDARD	DOZEN	LAH	276.00	276.00	59.00	0.00	367.80
		MUL	216.00	216.00	62.40	0.00	246.15
		KAR	264.00	264.00	220.00	0.00	20.00
		MPK	123.84	123.84	123.84	0.00	0.00
		PSH	82.00	82.00	58.00	0.00	41.38
		QTA	221.00	221.00	221.00	0.00	0.00
3526021. COTTON BANDAGE 2" SIZE	06 NO.S	LAH	39.00	39.00	39.00	0.00	0.00
		RAW	48.00	48.00	48.00	0.00	0.00
		MUL	24.00	24.00	24.00	0.00	0.00
		KAR	30.00	30.00	28.50	0.00	5.26
		MPK	54.00	54.00	54.00	0.00	0.00
		PSH	22.00	22.00	22.00	0.00	0.00
084. Soaps & Detergents							
3532101. LIFE BOUY SOAP (125 GM.)	DOZ.	LAH	401.00	401.00	401.00	0.00	0.00
		RAW	377.50	377.50	377.50	0.00	0.00
		KSR	401.00	401.00	401.00	0.00	0.00
		KAR	396.00	396.00	396.00	0.00	0.00
		PSH	420.00	420.00	420.00	0.00	0.00
		QTA	370.00	370.00	370.00	0.00	0.00
3532102. LUX-STD. (70 GM.)	DOZ.	LAH	383.00	383.00	383.00	0.00	0.00
		RAW	361.00	361.00	361.00	0.00	0.00
		KAR	384.00	384.00	384.00	0.00	0.00
		PSH	380.00	380.00	380.00	0.00	0.00
		QTA	360.00	360.00	330.00	0.00	9.09
3532201. SUPER ACTIVE SURF (130 GM.)	DOZ.	LAH	230.00	230.00	230.00	0.00	0.00
		MUL	229.16	229.16	229.16	0.00	0.00
		KAR	232.00	232.00	232.00	0.00	0.00
		SKR	248.88	248.88	248.88	0.00	0.00
3532202. ARIEL (100 GM)	DOZ.	LAH	230.00	230.00	230.00	0.00	0.00
		GUJ	228.00	228.00	228.00	0.00	0.00
		KAR	163.00	163.00	156.00	0.00	4.49
		MPK	180.00	180.00	180.00	0.00	0.00
3532203. VIM DETERGENT POLY BAG (1000 G.)	DOZ.	LAH	750.00	750.00	630.00	0.00	19.05
		RAW	715.00	715.00	645.00	0.00	10.85
		KAR	640.00	640.00	540.00	0.00	18.52
		SKR	720.00	720.00	840.00	0.00	-14.29
		PSH	680.00	680.00	680.00	0.00	0.00
		MNG	516.00	516.00	516.00	0.00	0.00
3532204. MAXIMUM POWER BRITE POLYBAG(400GM)	DOZ.	QTA	624.00	624.00	486.00	0.00	28.40
		LAH	1404.00	1404.00	1404.00	0.00	0.00
		RAW	862.50	862.50	862.50	0.00	0.00
		KAR	1060.00	1060.00	1020.00	0.00	3.92
		MPK	1416.00	1416.00	1416.00	0.00	0.00
		PSH	1325.00	1325.00	1325.00	0.00	0.00

Contd.

7.10 Intercity Wholesale Prices of Selected Commodities

Group/Commodity/Item Specification	Unit	City	Prices (Rs.)			% Change in March, 2015 Over	
			Mar., 2015	Feb., 2015	Mar., 2014	Feb., 2015	Mar., 2014
3532205. EXPRESS DETERGENT(1000GM)	DOZ.	KAR	1440.00	1440.00	1128.00	0.00	27.66
3532206. WASHING SOAP BETA/SUFI/GUY	DOZ.	LAH	5720.00	5720.00	5720.00	0.00	0.00
		RAW	3825.00	3825.00	3825.00	0.00	0.00
		KSR	5580.00	5580.00	5580.00	0.00	0.00
		SKR	3440.00	3440.00	5700.00	0.00	-39.65
		PSH	5840.00	6100.00	6100.00	-4.26	-4.26
3532207. WASHING SOAP NYLON 101 CAKE	DOZ.	LAH	269.00	269.00	269.00	0.00	0.00
		RAW	237.50	237.50	237.50	0.00	0.00
		SAR	320.00	320.00	432.00	0.00	-25.93
		BNU	190.00	190.00	180.00	0.00	5.56
		QTA	300.00	300.00	300.00	0.00	0.00
3532301. TOOTHPASTE MACLEAN'S (LARGE SIZE)	DOZ.	RAW	575.00	575.00	575.00	0.00	0.00
		KAR	1080.00	1080.00	1080.00	0.00	0.00
3532302. TOOTHPASTE FARHAN'S (STD. SIZE)	DOZ.	KAR	492.00	492.00	492.00	0.00	0.00
3532303. TALC SAMSOL/SWISS MISS (STD.SIZE)	DOZ.	RAW	565.00	565.00	565.00	0.00	0.00
		KAR	1092.00	1092.00	1092.00	0.00	0.00
3532304. PONDS COLD CREAM (MED SIZE.)	DOZ.	LAH	1200.00	1200.00	1200.00	0.00	0.00
		RAW	1127.50	1127.50	1127.50	0.00	0.00
		KAR	1194.00	1194.00	1109.00	0.00	7.66
3532305. PONDS VANISHING CREAM (MED SIZE)	DOZ.	LAH	2450.00	2450.00	2450.00	0.00	0.00
		RAW	1127.50	1127.50	1127.50	0.00	0.00
		KAR	1009.00	1009.00	1009.00	0.00	0.00
3532306. ADMIRAL SHAVING CREAM (MED.SIZE)	DOZ.	LAH	660.00	660.00	564.00	0.00	17.02
		RAW	625.00	625.00	625.00	0.00	0.00
		KAR	648.00	648.00	600.00	0.00	8.00
3532307. HAIR BRYL CREAM (MED. SIZE).	DOZ.	RAW	1125.00	1125.00	1125.00	0.00	0.00
		KAR	984.00	984.00	940.00	0.00	4.68
3532308. JOHNSON'S BABY POWDER/MOTHER CARE	DOZ.	KAR	798.00	798.00	730.00	0.00	9.32
3532309. SUN SILK SHAMPOO LOCAL 10 ML.	DOZ.	RAW	51.00	51.00	51.00	0.00	0.00
		KAR	55.00	55.00	55.00	0.00	0.00
085. Auto Tyres							
3611101. AUTO TYRE GEN/SUZ/ALTO/MEHRAN	EACH	LAH	2700.00	2700.00	2700.00	0.00	0.00
		RAW	3075.00	3075.00	2975.00	0.00	3.36
		KAR	2850.00	2850.00	1650.00	0.00	72.73
3611201. MOTOR CYCLE TYRE YAMAHA-100	EACH	LAH	1280.00	1280.00	1280.00	0.00	0.00
		RAW	962.50	962.50	962.50	0.00	0.00
		KAR	1200.00	1200.00	1200.00	0.00	0.00
3611202. MOTOR CYCLE TYRE HONDA CD-70	EACH	LAH	860.00	860.00	860.00	0.00	0.00
		RAW	962.50	962.50	962.50	0.00	0.00
		KAR	1200.00	1200.00	1200.00	0.00	0.00
3611203. MOTOR CYCLE TYRE SUZUKI 80 CC.	EACH	LAH	960.00	960.00	960.00	0.00	0.00
		RAW	937.50	937.50	937.50	0.00	0.00
		KAR	1200.00	1200.00	1200.00	0.00	0.00
3611204. CYCLE TYRE SERVIS (28x1/2")	EACH	LAH	250.00	250.00	250.00	0.00	0.00
		KAR	225.00	225.00	200.00	0.00	12.50
3611205. CYCLE TYRE DIAMOND (28x1/2")	EACH	LAH	300.00	300.00	300.00	0.00	0.00
		RAW	287.50	287.50	265.00	0.00	8.49
		KAR	215.00	215.00	200.00	0.00	7.50

Contd.

7.10 Intercity Wholesale Prices of Selected Commodities

Group/Commodity/Item Specification	Unit	City	Prices (Rs.)			% Change in March, 2015 Over	
			Mar., 2015	Feb., 2015	Mar., 2014	Feb., 2015	Mar., 2014
3611401. AUTO TUBE GEN/SUZ/ALTO/MEHRAN	EACH	LAH	270.00	270.00	270.00	0.00	0.00
		RAW	295.00	295.00	295.00	0.00	0.00
		KAR	322.50	322.50	322.50	0.00	0.00
3611402. MOTOR CYCLE TUBE YAMAHA-100	EACH	LAH	185.00	185.00	185.00	0.00	0.00
		RAW	192.50	192.50	192.50	0.00	0.00
		KAR	257.50	257.50	257.50	0.00	0.00
3611403. MOTOR CYCLE TUBE HONDA CD-70	EACH	LAH	175.00	175.00	175.00	0.00	0.00
		RAW	192.50	192.50	192.50	0.00	0.00
		KAR	257.50	257.50	257.50	0.00	0.00
3611404. MOTOR CYCLE TUBE SUZUKI 80 CC.	EACH	LAH	195.00	195.00	195.00	0.00	0.00
		KAR	257.50	257.50	252.50	0.00	1.98
3611405. CYCLE TUBES SERVIS (28x1/2)	EACH	LAH	105.00	105.00	105.00	0.00	0.00
		KAR	132.50	132.50	130.00	0.00	1.92
3611406. CYCLE TUBES DIAMOND (28x1/2)	EACH	LAH	115.00	115.00	115.00	0.00	0.00
		RAW	92.50	92.50	92.50	0.00	0.00
		KAR	127.50	127.50	125.00	0.00	2.00
086. Plastic Products							
3694001. WATER COOLER 9 LTR.	EACH	LAH	400.00	400.00	360.00	0.00	11.11
		KAR	465.00	465.00	380.00	0.00	22.37
		PSH	450.00	450.00	450.00	0.00	0.00
		QTA	410.00	410.00	410.00	0.00	0.00
		LAH	300.00	300.00	245.00	0.00	22.45
3694002. BUCKET MED. SIZE	EACH	GUJ	225.00	225.00	225.00	0.00	0.00
		GJT	220.00	220.00	220.00	0.00	0.00
		KAR	270.00	270.00	270.00	0.00	0.00
		PSH	355.00	355.00	350.00	0.00	1.43
		QTA	235.00	235.00	235.00	0.00	0.00
3694003. DINNER SET PLASTIC 42/48/52 PIECES	EACH	LAH	1975.00	1975.00	1975.00	0.00	0.00
		RAW	4600.00	4600.00	4100.00	0.00	12.20
		MUL	2450.00	2450.00	2450.00	0.00	0.00
		KAR	2100.00	2100.00	1925.00	0.00	9.09
		PSH	2100.00	2100.00	1600.00	0.00	31.25
		MNG	3000.00	3000.00	3000.00	0.00	0.00
3694004. HOT POT PLASTIC 3 PIECES	EACH	LAH	1225.00	1225.00	1225.00	0.00	0.00
		SKT	1000.00	1000.00	660.00	0.00	51.52
		KAR	975.00	975.00	772.50	0.00	26.21
		PSH	1350.00	1350.00	925.00	0.00	45.95
		QTA	1050.00	1050.00	830.00	0.00	26.51
3694005. THERMOS STARVAC 1 LTR.	EACH	LAH	450.00	450.00	315.00	0.00	42.86
		GUJ	500.00	500.00	400.00	0.00	25.00
		KAR	437.50	437.50	420.00	0.00	4.17
		QTA	300.00	300.00	300.00	0.00	0.00
087. Glass sheets							
3711401. PL. GLASS SHEET 3 MM ABOVE 1 SQ.M	SQ.MTR.	LAH	335.00	335.00	335.00	0.00	0.00
		RAW	325.00	325.00	310.00	0.00	4.84
		KAR	455.00	455.00	435.00	0.00	4.60
		PSH	425.00	425.00	425.00	0.00	0.00
3711402. FIG.GLASS SHEET ABOVE 1 SQ.M	SQ.MTR.	LAH	247.50	247.50	247.50	0.00	0.00
		RAW	285.00	285.00	265.00	0.00	7.55

Contd.

7.10 Intercity Wholesale Prices of Selected Commodities

Group/Commodity/Item Specification	Unit	City	Prices (Rs.)			% Change in March, 2015 Over	
			Mar., 2015	Feb., 2015	Mar., 2014	Feb., 2015	Mar., 2014
		KAR	732.50	732.50	465.00	0.00	57.53
		PSH	968.00	968.00	968.00	0.00	0.00
088. Other Glass Articles							
3719101. JAR 4 LTR. LOCAL/FANCY/SILKY	DOZ.	RAW	887.50	887.50	837.50	0.00	5.97
		KAR	750.00	750.00	710.00	0.00	5.63
3719301. TUMBLER 200 ML. FANCY (OMROC)	DOZ.	RAW	310.00	310.00	297.50	0.00	4.20
		KAR	637.50	637.50	575.00	0.00	10.87
3719302. JUG DIAMOND 1.2 LTR. FANCY (OMROC)	DOZ.	LAH	1775.00	1775.00	1450.00	0.00	22.41
		RAW	1337.50	1337.50	1275.00	0.00	4.90
		KAR	2450.00	2450.00	1730.00	0.00	41.62
3719303. TEA CUP SAUCER WHITE	DOZ.	LAH	725.00	725.00	450.00	0.00	61.11
		RAW	887.50	887.50	837.50	0.00	5.97
		KAR	690.00	662.50	535.00	4.15	28.97
089. Ceramics & Sanitary Fixture							
3721001. EUROPEAN W/C (02/03) STD WHITE	EACH	LAH	1400.00	1400.00	1400.00	0.00	0.00
		RAW	1175.00	1175.00	1025.00	0.00	14.63
		GJT	1400.00	1400.00	2450.00	0.00	-42.86
		KAR	1600.00	1500.00	800.00	6.67	100.00
		PSH	4100.00	4100.00	4100.00	0.00	0.00
3721002. EUROPEAN W.C. (02/03)STD COLOUR	EACH	LAH	1500.00	1500.00	1500.00	0.00	0.00
		RAW	1275.00	1275.00	1125.00	0.00	13.33
		GJT	1600.00	1600.00	2650.00	0.00	-39.62
		KAR	1650.00	1600.00	820.00	3.13	101.22
3721003. ASIAN W.C. WHITE 18/22"	EACH	LAH	1700.00	1700.00	1250.00	0.00	36.00
		RAW	1275.00	1275.00	1125.00	0.00	13.33
		GJT	1250.00	1250.00	1250.00	0.00	0.00
		KAR	950.00	925.00	360.00	2.70	163.89
		PSH	1050.00	1050.00	1050.00	0.00	0.00
3721004. ASIAN W.C. WHITE 15/22"	EACH	LAH	1150.00	1150.00	925.00	0.00	24.32
		RAW	1187.50	1187.50	1025.00	0.00	15.85
		GJT	1050.00	1050.00	1050.00	0.00	0.00
		KAR	900.00	875.00	400.00	2.86	125.00
		PSH	900.00	900.00	900.00	0.00	0.00
3721005. ASIAN W.C. COLOURED 18/22"	EACH	LAH	1700.00	1700.00	1100.00	0.00	54.55
		RAW	1475.00	1475.00	1325.00	0.00	11.32
		GUJ	1800.00	1800.00	1850.00	0.00	-2.70
		GJT	1450.00	1450.00	1450.00	0.00	0.00
		KAR	1025.00	1012.50	420.00	1.23	144.05
		PSH	980.00	980.00	980.00	0.00	0.00
3721006. ASIAN W.C. COLOURED 15/22"	EACH	LAH	1250.00	1250.00	950.00	0.00	31.58
		RAW	1275.00	1275.00	1125.00	0.00	13.33
		GUJ	1700.00	1700.00	1700.00	0.00	0.00
		GJT	1250.00	1250.00	1250.00	0.00	0.00
		KAR	1000.00	962.50	550.00	3.90	81.82
		PSH	870.00	870.00	870.00	0.00	0.00
3721007. WASH BASIN 50 CM WHITE STD.	EACH	LAH	1300.00	1300.00	1050.00	0.00	23.81
		RAW	1275.00	1275.00	1125.00	0.00	13.33
		GJT	1350.00	1350.00	1350.00	0.00	0.00
		KAR	1175.00	1100.00	770.00	6.82	52.60
		PSH	1750.00	1750.00	1480.00	0.00	18.24

Contd.

7.10 Intercity Wholesale Prices of Selected Commodities

Group/Commodity/Item Specification	Unit	City	Prices (Rs.)			% Change in March, 2015 Over	
			Mar., 2015	Feb., 2015	Mar., 2014	Feb., 2015	Mar., 2014
3721008. WASH BASIN 50 CM LIGHT COLOUR	EACH	LAH	1300.00	1300.00	1050.00	0.00	23.81
		RAW	1375.00	1375.00	1175.00	0.00	17.02
		GJT	1150.00	1150.00	1150.00	0.00	0.00
		KAR	1325.00	1250.00	880.00	6.00	50.57
		PSH	1550.00	1550.00	1550.00	0.00	0.00
3721009. SINK STAINLESS STEEL(KIT.)MED.SIZE	EACH	LAH	1600.00	1600.00	1100.00	0.00	45.45
		RAW	2475.00	2475.00	2325.00	0.00	6.45
		GUJ	1400.00	1400.00	1400.00	0.00	0.00
		KAR	1450.00	1375.00	1265.00	5.45	14.62
		PSH	1700.00	1700.00	1400.00	0.00	21.43
090. Bricks, Blocks & Tiles							
3732001. BRICKS	1000	LAH	7600.00	7600.00	7250.00	0.00	4.83
		RAW	7450.00	7450.00	6725.00	0.00	10.78
		GJT	8000.00	8000.00	7000.00	0.00	14.29
		KSR	7500.00	7500.00	7050.00	0.00	6.38
		HYD	4800.00	4800.00	4800.00	0.00	0.00
		SKR	5000.00	5000.00	5500.00	0.00	-9.09
		PSH	7100.00	7200.00	7300.00	-1.39	-2.74
		BNU	6000.00	5800.00	5500.00	3.45	9.09
		QTA	6250.00	6250.00	6250.00	0.00	0.00
		KAR	20500.00	20500.00	19600.00	0.00	4.59
3732003. TILES PLAIN WHITE 8 X 10"	SQ.MTR	LAH	525.00	525.00	525.00	0.00	0.00
		RAW	490.00	490.00	490.00	0.00	0.00
		MUL	800.00	800.00	650.00	0.00	23.08
		KAR	580.00	535.00	492.50	8.41	17.77
		LAH	555.00	555.00	555.00	0.00	0.00
3732004. TILES PLAIN COLOURED 8 X 10"	SQ.MTR	RAW	590.00	590.00	590.00	0.00	0.00
		MUL	825.00	825.00	700.00	0.00	17.86
		KAR	640.00	590.00	552.50	8.47	15.84
		LAH	555.00	555.00	555.00	0.00	0.00
091. Cement							
3744001. CEMENT JAVEDAN (EX-FACTORY)	MT.	KAR	8460.00	8460.00	8460.00	0.00	0.00
3744002. CEMENT WHITE	MT.	LAH	18350.00	18350.00	18350.00	0.00	0.00
		RAW	19100.00	19100.00	18100.00	0.00	5.52
		KAR	18500.00	18500.00	18500.00	0.00	0.00
		SKR	20000.00	20000.00	19125.00	0.00	4.58
3744003. SULP. RESISTING CEMENT(JAVEDAN)	MT.	KAR	9158.00	9158.00	9158.00	0.00	0.00
3744004. D.G. CEMENT (EX-FACTORY)	MT	LAH	8943.00	8958.00	9128.00	-0.17	-2.03
3744005. LUCKY CEMENT (EX-FACTORY)	MT	KAR	10110.00	10110.00	9910.00	0.00	2.02
3744006. FAUJI CEMENT(EX-FACTORY)	MT	RAW	8690.00	8900.00	8870.00	-2.36	-2.03
092. Bed Foam							
3815001. BED FOAM	EACH	LAH	4000.00	4000.00	3300.00	0.00	21.21
		RAW	4325.00	4325.00	4225.00	0.00	2.37
		GUJ	3000.00	3000.00	3000.00	0.00	0.00
		KAR	2750.00	2750.00	2600.00	0.00	5.77
		QTA	3200.00	3200.00	3200.00	0.00	0.00
3815002. BED FOAM COMMANDER 6.5" X 6" X5"	EACH	LAH	5800.00	5800.00	5200.00	0.00	11.54
		FAS	6900.00	6900.00	6900.00	0.00	0.00
		RAW	6325.00	6325.00	6225.00	0.00	1.61
		GJT	7600.00	7600.00	7600.00	0.00	0.00

Contd.

7.10 Intercity Wholesale Prices of Selected Commodities

Group/Commodity/Item Specification	Unit	City	Prices (Rs.)			% Change in March, 2015 Over	
			Mar., 2015	Feb., 2015	Mar., 2014	Feb., 2015	Mar., 2014
		KAR	6400.00	6400.00	6000.00	0.00	6.67
		HYD	5950.00	5950.00	5950.00	0.00	0.00
093. Matches							
3899801. MATCHES (70-75 STICKS) 10 BOXES	PACKET	LAH	9.60	9.60	9.60	0.00	0.00
		RAW	9.40	9.40	9.40	0.00	0.00
		KAR	15.00	15.00	15.00	0.00	0.00
		SKR	15.00	15.00	15.00	0.00	0.00
		PSH	10.00	10.00	10.00	0.00	0.00
5. Metal Product, Machinery & Equipment							
094. Pig Iron							
4111101. PIG IRON	MT.	KAR	40000.00	40000.00	40000.00	0.00	0.00
095. Steel Bar & Sheets							
4126101. M.S. ROUND BAR 1/4"	MT.	LAH	73000.00	73000.00	74000.00	0.00	-1.35
		RAW	77000.00	78000.00	77500.00	-1.28	-0.65
		KAR	78000.00	78000.00	71500.00	0.00	9.09
		HYD	76000.00	76000.00	70800.00	0.00	7.34
		PSH	72000.00	72000.00	72000.00	0.00	0.00
		QTA	73000.00	77000.00	72000.00	-5.19	1.39
4126102. M.S. ROUND BAR 3/8"	MT.	LAH	73250.00	73250.00	74000.00	0.00	-1.01
		RAW	77000.00	78000.00	77250.00	-1.28	-0.32
		KAR	76000.00	76000.00	69500.00	0.00	9.35
		HYD	76000.00	76000.00	70800.00	0.00	7.34
		PSH	72500.00	72500.00	74800.00	0.00	-3.07
		QTA	77000.00	81000.00	76000.00	-4.94	1.32
4126103. M.S.ROUND BAR 1/2"	MT.	LAH	72250.00	72250.00	71500.00	0.00	1.05
		RAW	77750.00	78750.00	76250.00	-1.27	1.97
		KAR	75000.00	75000.00	69500.00	0.00	7.91
		HYD	76000.00	76000.00	70800.00	0.00	7.34
		PSH	69500.00	70000.00	72600.00	-0.71	-4.27
		QTA	76000.00	80000.00	75000.00	-5.00	1.33
4126104. M.S. ROUND BAR 1"	MT.	LAH	74500.00	74500.00	71500.00	0.00	4.20
		RAW	77750.00	78750.00	76250.00	-1.27	1.97
		KAR	77000.00	77000.00	73500.00	0.00	4.76
		PSH	72500.00	72500.00	75000.00	0.00	-3.33
4126105. M.S.RIBBED BAR 1/2" TO 1"	MT.	LAH	74750.00	74750.00	72000.00	0.00	3.82
		RAW	76750.00	77750.00	77250.00	-1.29	-0.65
		KAR	78000.00	78000.00	73500.00	0.00	6.12
4126106. M.S.RIBBED BAR 3/8"	MT.	LAH	74750.00	74750.00	75000.00	0.00	-0.33
		RAW	75750.00	76750.00	76250.00	-1.30	-0.66
		KAR	79000.00	79000.00	74200.00	0.00	6.47
4126107. G.P.SHEET CUTTING JAPAN 24-30 BG	MT.	LAH	120000.00	120000.00	115000.00	0.00	4.35
		RAW	85500.00	85500.00	92250.00	0.00	-7.32
		KAR	89000.00	89000.00	89000.00	0.00	0.00
		PSH	102000.00	105000.00	110000.00	-2.86	-7.27
4126108. G.S.SHEET 24 G.GALV.	MT.	LAH	130000.00	130000.00	125000.00	0.00	4.00
		RAW	85500.00	85500.00	92250.00	0.00	-7.32
		KAR	90000.00	90000.00	90000.00	0.00	0.00
		PSH	105000.00	110000.00	112000.00	-4.55	-6.25

Contd.

7.10 Intercity Wholesale Prices of Selected Commodities

Group/Commodity/Item Specification	Unit	City	Prices (Rs.)			% Change in March, 2015 Over	
			Mar., 2015	Feb., 2015	Mar., 2014	Feb., 2015	Mar., 2014
096. Pipe Fittings							
4129201. TEE 1/2"	DOZ.	LAH	410.00	410.00	310.00	0.00	32.26
		RAW	387.50	387.50	337.50	0.00	14.81
		KAR	372.00	372.00	332.50	0.00	11.88
		QTA	180.00	180.00	180.00	0.00	0.00
4129202. TEE 3/4"	DOZ.	LAH	475.00	475.00	405.00	0.00	17.28
		RAW	512.50	512.50	462.50	0.00	10.81
		KAR	516.00	516.00	465.00	0.00	10.97
		QTA	360.00	360.00	320.00	0.00	12.50
4129203. SOCKET 1/2"	DOZ.	LAH	275.00	275.00	210.00	0.00	30.95
		RAW	337.50	337.50	287.50	0.00	17.39
		KAR	234.00	234.00	212.50	0.00	10.12
		QTA	120.00	120.00	120.00	0.00	0.00
4129204. SOCKET 3/4"	DOZ.	LAH	365.00	365.00	305.00	0.00	19.67
		RAW	412.50	412.50	362.50	0.00	13.79
		KAR	348.00	348.00	275.00	0.00	26.55
		QTA	165.00	165.00	165.00	0.00	0.00
4129205. UNION 1/2"	DOZ.	LAH	660.00	660.00	605.00	0.00	9.09
		RAW	712.50	712.50	662.50	0.00	7.55
		KAR	804.00	804.00	752.50	0.00	6.84
		QTA	360.00	360.00	360.00	0.00	0.00
4129206. UNION 3/4"	DOZ.	LAH	755.00	755.00	705.00	0.00	7.09
		RAW	787.50	787.50	737.50	0.00	6.78
		KAR	1020.00	1020.00	950.00	0.00	7.37
		QTA	300.00	300.00	300.00	0.00	0.00
4129207. BAND 1/2"	DOZ.	LAH	455.00	455.00	410.00	0.00	10.98
		RAW	687.50	687.50	637.50	0.00	7.84
		KAR	636.00	636.00	545.00	0.00	16.70
		QTA	300.00	300.00	300.00	0.00	0.00
4129208. BAND 3/4"	DOZ.	LAH	560.00	560.00	510.00	0.00	9.80
		RAW	712.50	712.50	662.50	0.00	7.55
		KAR	972.00	972.00	640.00	0.00	51.88
		QTA	480.00	480.00	480.00	0.00	0.00
4129209. ELBOW GALV CHINA 1/2"	DOZ.	LAH	310.00	310.00	235.00	0.00	31.91
		RAW	412.50	412.50	362.50	0.00	13.79
		KAR	258.00	258.00	237.50	0.00	8.63
		QTA	165.00	165.00	165.00	0.00	0.00
4129210. ELBOW GALV CHINA 3/4"	DOZ.	LAH	365.00	365.00	305.00	0.00	19.67
		RAW	462.50	462.50	412.50	0.00	12.12
		KAR	372.00	372.00	347.50	0.00	7.05
		QTA	192.00	192.00	192.00	0.00	0.00
097. Steel Products							
4291201. STAINLESS STEEL DEGCHI MED. SIZE	EACH	LAH	600.00	600.00	500.00	0.00	20.00
		GJT	455.00	455.00	455.00	0.00	0.00
		KAR	625.00	625.00	442.50	0.00	41.24
4291202. STAINLESS STEEL TABLE SPOON SUP.	EACH	LAH	350.00	350.00	300.00	0.00	16.67
		GJT	175.00	175.00	175.00	0.00	0.00
		KAR	260.00	260.00	260.00	0.00	0.00
4291203. STAINLESS STEEL PLATE LIGHT	DOZ.	LAH	700.00	700.00	700.00	0.00	0.00
		GJT	500.00	500.00	500.00	0.00	0.00
		KAR	780.00	780.00	780.00	0.00	0.00

Contd.

7.10 Intercity Wholesale Prices of Selected Commodities

Group/Commodity/Item Specification	Unit	City	Prices (Rs.)			% Change in March, 2015 Over	
			Mar., 2015	Feb., 2015	Mar., 2014	Feb., 2015	Mar., 2014
4291204. PRESSURE COOKER 4 LTR.	EACH	LAH	1380.00	1380.00	1300.00	0.00	6.15
		GUJ	1000.00	1000.00	1000.00	0.00	0.00
		SKT	1200.00	1200.00	850.00	0.00	41.18
		KAR	1625.00	1625.00	1012.50	0.00	60.49
4291401. NEW TREET BLADE ORDINARY	1000	RAW	2375.00	2375.00	2375.00	0.00	0.00
		KAR	2900.00	2900.00	2900.00	0.00	0.00
4291402. TREET SAFETY RAZOR	DOZ.	LAH	1550.00	1550.00	1550.00	0.00	0.00
		KAR	1185.00	1185.00	1185.00	0.00	0.00
4291403. GILLET SAFETY RAZOR	DOZ.	LAH	342.00	342.00	342.00	0.00	0.00
		RAW	405.00	405.00	391.00	0.00	3.58
		KAR	280.00	280.00	280.00	0.00	0.00
098. Engines & Motors							
4321901. HOLLOW S.MOTOR 326 UP-4.40 HP 46	EACH	LAH	144500.00	144500.00	144500.00	0.00	0.00
099. Vacuum Pumps							
4323001. MULTISTAGE C.PUMPS(PCM 80-3 15 H)	EACH	LAH	77500.00	77500.00	77500.00	0.00	0.00
4323002. MULTISTAGE C.PUMPS PCM 80-5 25 H)	EACH	LAH	109000.00	109000.00	109000.00	0.00	0.00
100. Air Conditioners							
4391201. PEL AIR CONDITONER 1.5 TON	EACH	LAH	38000.00	38000.00	27500.00	0.00	38.18
		RAW	36250.00	36250.00	36250.00	0.00	0.00
		KAR	42000.00	42000.00	42000.00	0.00	0.00
4391202. WAVES AIR CONDITIONER 1.5 TON.	EACH	LAH	44000.00	44000.00	30500.00	0.00	44.26
		RAW	37750.00	37750.00	37750.00	0.00	0.00
		GJT	35000.00	35000.00	35000.00	0.00	0.00
		KAR	41000.00	41000.00	41000.00	0.00	0.00
		HYD	40000.00	40000.00	40000.00	0.00	0.00
QTA	39200.00	39200.00	39200.00	0.00	0.00		
101. Cultivators							
4411201. CULTIVATOR (ORDINARY) 9 TIMES	EACH	GUJ	45000.00	45000.00	45000.00	0.00	0.00
4411202. CULTIVATOR (SPECIAL) 11 TIMES	EACH	GUJ	55000.00	60000.00	60000.00	-8.33	-8.33
102. Chuff Cutter							
4412301. CHUFF CUTTER	EACH	FAS	7000.00	7000.00	7000.00	0.00	0.00
103. Tractors							
4414101. TRACTOR MF-240	EACH	LAH	754000.00	754000.00	680000.00	0.00	10.88
4414102. TRACTOR MF-385	EACH	LAH	1223800.00	1223800.00	1100000.00	0.00	11.25
104. Lathe Machines							
4421301. LATHE MACHINE 3' (PAK MADINA)	EACH	LAH	72500.00	72500.00	72500.00	0.00	0.00
4421302. LATHE MACHINE 4.5' (PAK MADINA)	EACH	LAH	100000.00	100000.00	100000.00	0.00	0.00
4421303. LATHE MACHINE 6.5' (PAK MADINA)	EACH	LAH	119000.00	119000.00	119000.00	0.00	0.00
4421304. LATHE MACHINE 10' (PAK MADINA)	EACH	LAH	222500.00	222500.00	222500.00	0.00	0.00
105. Concrete Mixture							
4444001. CONC.MIXER 7 NTR. 12HP. STAR.ENG	EACH	LAH	140000.00	140000.00	140000.00	0.00	0.00
4444002. CONC.MIXER 17 NTR. 24HP. STAR.ENG	EACH	LAH	210000.00	210000.00	210000.00	0.00	0.00
106. Fridge,WashM,SewM,Fans,Iron							
4481101. DAWLANCE 10 CFT. DOUBLE DOOR	EACH	LAH	28000.00	28000.00	24500.00	0.00	14.29
		RAW	23750.00	23750.00	23750.00	0.00	0.00
		KAR	31100.00	31100.00	25200.00	0.00	23.41
		LAH	6000.00	6000.00	5000.00	0.00	20.00
4481201. WASHING MACHINE NAT. PAK S.F.	EACH	GUJ	5550.00	5550.00	5550.00	0.00	0.00
		KAR	5000.00	5000.00	5000.00	0.00	0.00
		QTA	5500.00	5500.00	5500.00	0.00	0.00

Contd.

7.10 Intercity Wholesale Prices of Selected Commodities

Group/Commodity/Item Specification	Unit	City	Prices (Rs.)			% Change in March, 2015 Over	
			Mar., 2015	Feb., 2015	Mar., 2014	Feb., 2015	Mar., 2014
4481202. WASHING MACHINE SINGER S.F.	EACH	LAH	9500.00	9500.00	9500.00	0.00	0.00
		RAW	9550.00	9550.00	9100.00	0.00	4.95
		KAR	10600.00	10600.00	10600.00	0.00	0.00
4481203. WASHING MACHINE DAWLANCE	EACH	LAH	9500.00	9500.00	9000.00	0.00	5.56
		FAS	8700.00	8700.00	8700.00	0.00	0.00
		GUJ	9400.00	9400.00	8000.00	0.00	17.50
		GJT	9400.00	9400.00	7800.00	0.00	20.51
		KAR	5400.00	5400.00	5400.00	0.00	0.00
		HYD	9000.00	9000.00	9000.00	0.00	0.00
4481204. WASHING MACHINE SUPER ASIA	EACH	LAH	9000.00	9000.00	7500.00	0.00	20.00
		FAS	8800.00	8800.00	8500.00	0.00	3.53
		KAR	5000.00	5000.00	5000.00	0.00	0.00
4481401. SEWING MACHINE SINGER B.B. H.O	EACH	LAH	5710.00	5710.00	5641.00	0.00	1.22
		KAR	6200.00	6200.00	5440.00	0.00	13.97
		LAH	13500.00	13500.00	13200.00	0.00	2.27
4481402. SINGER ZIG ZAG MACHINE	EACH	KAR	11900.00	11900.00	11900.00	0.00	0.00
		LAH	4500.00	4500.00	4500.00	0.00	0.00
4481403. SEWING MACHINE SALIKA	EACH	KAR	5600.00	5600.00	5600.00	0.00	0.00
		LAH	2300.00	2300.00	2300.00	0.00	0.00
4481501. CEILING FAN MILLAT 48"	EACH	KAR	2400.00	2400.00	2400.00	0.00	0.00
		LAH	2200.00	2200.00	2200.00	0.00	0.00
4481502. CEILING FAN PAK 48"	EACH	GUJ	2400.00	2400.00	2400.00	0.00	0.00
		KAR	2400.00	2400.00	2400.00	0.00	0.00
		LAH	2200.00	2200.00	2000.00	0.00	10.00
		GUJ	2150.00	2150.00	2150.00	0.00	0.00
4481503. CEILING FAN NATIONAL 56"	EACH	GJT	2300.00	2300.00	2300.00	0.00	0.00
		KAR	2300.00	2300.00	2300.00	0.00	0.00
		HYD	2100.00	2100.00	2000.00	0.00	5.00
		LAH	2300.00	2300.00	2300.00	0.00	0.00
4481504. CEILING FAN YOUNIS 56"	EACH	FAS	2350.00	2350.00	2350.00	0.00	0.00
		GUJ	2350.00	2350.00	2350.00	0.00	0.00
		KAR	2400.00	2400.00	2400.00	0.00	0.00
		PSH	2550.00	2550.00	2550.00	0.00	0.00
		QTA	2750.00	2750.00	2750.00	0.00	0.00
		KAR	3200.00	3200.00	3200.00	0.00	0.00
4481505. PADESTAL FAN MILLAT 20"	EACH	LAH	3300.00	3300.00	2900.00	0.00	13.79
4481506. PADESTAL FAN PAK 20"	EACH	GJT	3800.00	3800.00	3400.00	0.00	11.76
		KAR	3200.00	3200.00	3200.00	0.00	0.00
		PSH	3800.00	3800.00	3550.00	0.00	7.04
		LAH	1600.00	1600.00	1500.00	0.00	6.67
4481507. EXHAUST FAN CLIMAX 12"	EACH	GUJ	1700.00	1700.00	1700.00	0.00	0.00
		KAR	1600.00	1600.00	1600.00	0.00	0.00
4481508. EXHAUST FAN MILLAT 12"	EACH	LAH	1500.00	1500.00	1400.00	0.00	7.14
		GUJ	1900.00	1900.00	1900.00	0.00	0.00
		GJT	1800.00	1800.00	1800.00	0.00	0.00
		KAR	1600.00	1600.00	1600.00	0.00	0.00
4481509. EXHAUST FAN PAK. NATIONAL 12"	EACH	LAH	400.00	400.00	350.00	0.00	14.29
		GUJ	850.00	850.00	850.00	0.00	0.00
4481601. IRON NATIONAL PAK AUTOMATIC	EACH	LAH	400.00	400.00	350.00	0.00	14.29
		GUJ	850.00	850.00	850.00	0.00	0.00

Contd.

7.10 Intercity Wholesale Prices of Selected Commodities

Group/Commodity/Item Specification	Unit	City	Prices (Rs.)			% Change in March, 2015 Over	
			Mar., 2015	Feb., 2015	Mar., 2014	Feb., 2015	Mar., 2014
4481602. IRON PHILIPS HD 1120/R	EACH	KAR	525.00	525.00	525.00	0.00	0.00
		PSH	800.00	800.00	800.00	0.00	0.00
		LAH	1250.00	1250.00	1250.00	0.00	0.00
		GUJ	2100.00	2100.00	2100.00	0.00	0.00
		KAR	1360.00	1360.00	850.00	0.00	60.00
107. Electric Wires							
4634001. FLEXIBLE WIRE 2999-14 0076	90 MTR.	LAH	525.00	525.00	462.50	0.00	13.51
		MUL	1100.00	1100.00	900.00	0.00	22.22
		KAR	890.00	890.00	890.00	0.00	0.00
		PSH	800.00	800.00	750.00	0.00	6.67
		QTA	505.00	505.00	505.00	0.00	0.00
4634002. PVC WIRE SINGLE CORE	90 MTR.	LAH	850.00	850.00	762.50	0.00	11.48
		MUL	1400.00	1400.00	1400.00	0.00	0.00
		KAR	890.00	890.00	890.00	0.00	0.00
		PSH	950.00	950.00	850.00	0.00	11.76
		QTA	600.00	600.00	600.00	0.00	0.00
108. Lighting Equipments							
4653101. PHILIPS TL. LAMP 40 W.	EACH	GUJ	96.00	96.00	96.00	0.00	0.00
		GJT	96.00	96.00	96.00	0.00	0.00
		KAR	85.00	85.00	85.00	0.00	0.00
		PSH	97.50	97.50	97.50	0.00	0.00
		QTA	90.00	90.00	90.00	0.00	0.00
4653102. PHILIPS ELECTRIC BULB 100W(GLS)	100 BUL	LAH	2000.00	2000.00	1750.00	0.00	14.29
		RAW	2950.00	2950.00	2525.00	0.00	16.83
		KAR	2800.00	2800.00	2100.00	0.00	33.33
		PSH	2900.00	2900.00	2900.00	0.00	0.00
4653103. PHILIPS ENERGY SAVER 14 W (GLS)	EACH	LAH	150.00	150.00	110.00	0.00	36.36
		RAW	139.00	139.00	139.00	0.00	0.00
		KAR	155.00	155.00	142.50	0.00	8.77
		PSH	170.00	170.00	170.00	0.00	0.00
QTA	172.00	172.00	172.00	0.00	0.00		
109. Radio & Television							
4731201. RADIO 3-5 BAND (CHINA BRAND)	EACH	LAH	175.00	175.00	175.00	0.00	0.00
		RAW	287.50	287.50	287.50	0.00	0.00
		KAR	325.00	325.00	325.00	0.00	0.00
4731301. PHILIPS COLOUR TV. 14"	EACH	LAH	8150.00	8150.00	8150.00	0.00	0.00
		RAW	8250.00	8250.00	8250.00	0.00	0.00
		KAR	8400.00	8400.00	8400.00	0.00	0.00
4731302. L.G.COLOUR TV. 14"	EACH	LAH	8100.00	8100.00	8100.00	0.00	0.00
		RAW	7900.00	7900.00	7900.00	0.00	0.00
		KAR	8150.00	8150.00	8150.00	0.00	0.00
4731303. SONY COLOUR TV 14"	EACH	LAH	13000.00	13000.00	13000.00	0.00	0.00
		RAW	10250.00	10250.00	10250.00	0.00	0.00
		KAR	8000.00	8000.00	8000.00	0.00	0.00
4731304. PANASONIC COLOUR TV 14"	EACH	RAW	9250.00	9250.00	9250.00	0.00	0.00
		KAR	7750.00	7750.00	7750.00	0.00	0.00
4731305. PHILIPS COLOUR TV. 20"	EACH	LAH	11000.00	11000.00	11000.00	0.00	0.00
		RAW	13900.00	13900.00	13900.00	0.00	0.00
		KAR	12750.00	12750.00	12750.00	0.00	0.00

Contd.

7.10 Intercity Wholesale Prices of Selected Commodities

Group/Commodity/Item Specification	Unit	City	Prices (Rs.)			% Change in March, 2015 Over	
			Mar., 2015	Feb., 2015	Mar., 2014	Feb., 2015	Mar., 2014
4731306. L.G.COLOUR TV. 20"	EACH	LAH	13400.00	13400.00	13400.00	0.00	0.00
		RAW	12250.00	12250.00	12250.00	0.00	0.00
		KAR	13000.00	13000.00	13000.00	0.00	0.00
4731307. L.G. COLOUR TV. 21"	EACH	LAH	14700.00	14700.00	14700.00	0.00	0.00
		RAW	12250.00	12250.00	12250.00	0.00	0.00
		KAR	16100.00	16100.00	16100.00	0.00	0.00
4731308. SONY COLOUR TV 20"	EACH	LAH	18800.00	18800.00	18800.00	0.00	0.00
		RAW	17100.00	17100.00	17100.00	0.00	0.00
		KAR	17200.00	17200.00	17200.00	0.00	0.00
110. Motor Vehicles							
4911301. CAR SUZUKI MEHRAN 800CC SB308R VX	EACH	KAR	625000.00	625000.00	620000.00	0.00	0.81
4911302. SUZUKI CULTUS 1000CC SF410 VXR M PE	EACH	KAR	1039000.00	1039000.00	1049000.00	0.00	-0.95
4911303. SUZUKI RAVI 800 CC PICKUP(ST 308R)	EACH	KAR	637000.00	637000.00	647000.00	0.00	-1.55
4911304. CAR TOYOTA 1300 CC XLI	EACH	KAR	1539000.00	1539000.00	1589000.00	0.00	-3.15
4911305. CAR HONDA CIVIC 1800CC(iVTEC MANUAL)	EACH	LAH	2021000.00	2021000.00	2051000.00	0.00	-1.46
4911306. ISUZU BUS CHASIS MT 112 K	EACH	KAR	3325000.00	3325000.00	3325000.00	0.00	0.00
4911401. ISUZU TRUCK CHASIS FTR 12 K	EACH	KAR	3850000.00	3850000.00	3850000.00	0.00	0.00
111. Motorcycles							
4991201. MOTOR CYCLE YB-100ROYAL YAMAHA	EACH	KAR	75375.00	75375.00	75375.00	0.00	0.00
4991202. MOTOR CYCLE CD-70 HONDA	EACH	KAR	69900.00	69900.00	66350.00	0.00	5.35
4991203. MOTOR CYCLE PAK HERO 70 CC.	EACH	LAH	42000.00	42000.00	42000.00	0.00	0.00
		MUL	42000.00	42000.00	42000.00	0.00	0.00
		KAR	46000.00	46000.00	42500.00	0.00	8.24
4991204. MOTOR CYCLE SUPER ASIA 70 CC.	EACH	LAH	42500.00	42500.00	42500.00	0.00	0.00
		MUL	45000.00	45000.00	45000.00	0.00	0.00
		KAR	42500.00	42500.00	42500.00	0.00	0.00
		HYD	42000.00	42000.00	42000.00	0.00	0.00
4991205. MOTOR CYCLE SUZUKI STD 110CC.	EACH	KAR	71300.00	71300.00	71300.00	0.00	0.00
112. Bicycles							
4992101. BICYCLE PECO FOR GENTS POPULAR	EACH	LAH	5000.00	5000.00	5000.00	0.00	0.00
4992102. BICYCLE PECO FOR BMX SHAHEEN	EACH	LAH	3500.00	3500.00	3500.00	0.00	0.00
4992103. BICYCLE SOHRAB SUPER	EACH	LAH	6450.00	6450.00	5950.00	0.00	8.40
		KAR	6450.00	6450.00	6450.00	0.00	0.00
4992104. BICYCLE SOHRAB VIP STUDENT	EACH	LAH	6300.00	6300.00	5900.00	0.00	6.78
		KAR	5700.00	5700.00	5700.00	0.00	0.00

7.11 Intercity Consumer Prices March, 2015

Description	Unit	Rawalpindi	Islamabad	Attock	Jhelum	Lahore	Sahiwal	Gujran-wala
WHEAT	10 KG.	357.50	357.50	332.50	350.00	348.75	340.75	344.00
WHEAT FLOUR FINE/SUPERIOR.	KG.	55.58	58.63	44.50	47.00	45.64	45.00	42.00
WHEAT FLOUR AVG. QLTY	KG.	38.63	39.09	38.81	39.13	39.89	38.00	40.00
WHEAT FLOUR BAG	10 KG.	386.25	390.94	388.13	391.25	390.00	375.00	395.00
MAIDA	KG.	56.50	58.50	50.00	60.00	55.64	50.00	50.00
SUJI	KG.	57.42	59.00	50.00	60.00	61.00	50.00	50.00
BESAN AV. QLTY.	KG.	88.33	97.50	73.50	75.00	86.96	70.00	70.00
RICE BASMATI SUP. QLTY.	KG.	153.75	158.75	147.50	135.00	133.75	120.00	86.25
RICE BASMATI 385/386	KG.	136.25	145.00	115.00	75.00	107.50	80.00	72.50
RICE BASMATI BROKEN AV.QLTY	KG.	79.54	83.75	87.50	75.00	73.57	70.00	57.50
RICE IRRI-6 (SINDH/PUNJAB)	KG.	60.21	61.25	50.00	60.00	64.57	40.00	47.50
VERMICELLI	KG.	92.08	96.25	92.50	80.00	101.07	70.00	75.00
BREAD PLAIN MEDIUM SIZE	EACH	40.00	40.00	40.00	37.50	40.00	40.00	40.00
RUSK (PAPAY)	KG.	240.00	261.25	160.00	230.00	198.75	235.00	160.00
BISCUITS-PACKED	PKT	35.00	35.00	35.00	35.00	35.00	35.00	35.00
BISCUIT-BAKERY (LOOSE)	250 GM	100.42	110.00	72.50	95.00	92.50	110.00	110.00
CORNFLAKS FAUJI 225 GM.	PKT	180.00	180.00	180.00	180.00	176.40	176.40	180.00
SAMOSA (VEGATABLE)	EACH	13.30	14.25	12.00	12.50	16.96	15.00	15.00
PASTRY AV.QLTY.	EACH	32.92	33.44	37.50	30.00	30.18	30.00	35.00
PATTIES (VEGATABLES)	EACH	27.50	28.25	21.00	25.00	30.18	30.00	20.00
NIMCO	250 GM	80.00	79.38	57.50	65.00	65.00	90.00	50.00
CHIPS	250 GM	93.33	95.00	72.50	82.50	77.32	90.00	65.00
BEEF WITH BONE AV.QLTY.	KG	317.50	321.25	260.00	290.00	328.57	250.00	280.00
MUTTON AV.QLTY.	KG	658.33	664.38	575.00	600.00	681.25	500.00	600.00
CHICKEN FARM BROILER (LIVE)	KG	135.42	142.38	124.00	125.00	124.36	124.00	130.00
FISH-RAHU MEDIUM SIZE	KG	290.83	330.00	310.00	265.00	331.43	270.00	235.00
MILK FRESH (UNBOILED)	LTR.	83.33	89.38	72.50	72.50	77.21	60.00	77.50
CURD	KG.	93.75	105.00	77.50	75.00	83.04	70.00	87.50
MILK TETRA PACK 1/2 LTR.	PKT.	60.00	60.00	60.00	60.00	60.00	60.00	60.00
LACTOGEN 400 GRAMS	PKT.	435.00	435.00	435.00	435.00	430.00	435.00	430.00
POWDER MILK NIDO 400GM.	PKT	360.00	360.00	360.00	360.00	360.00	360.00	350.00
MILK POWDER LOOSE/PACKED	KG.	527.50	552.50	510.00	500.00	504.29	470.00	450.00
BUTTER LOCAL PACKED	50 GM.	25.00	25.00	27.00	35.00	32.00	25.00	30.00
EGGS FARM	DOZ	84.17	90.00	90.00	84.00	84.29	87.75	90.00
MUSTARD OIL AV.QLTY.	KG.	232.50	240.00	245.00	210.00	186.43	170.00	150.00
COOKING OIL (DALDA)	2.5LTR	490.00	490.00	490.00	490.00	490.00	485.00	545.00
COOKING OIL (PAKWAN) OTHER BRAND SPECIFY	2.5 LTR	395.00	405.00	390.00	440.00	487.00	485.00	485.00
VEGETABLE GHEE TIN	2.5KG.	485.00	485.00	485.00	485.00	485.00	505.00	485.00
VEGETABLE GHEE (LOOSE)	KG.	151.25	156.88	137.00	157.50	149.93	190.00	135.00
DATES AV.QLTY.	KG.	235.83	262.50	210.00	210.00	188.57	187.50	152.50
PISTACHIO AV.QLTY.	50 GM.	126.67	132.50	122.50	125.00	107.86	135.00	120.00
ALMONDS WHOLE AV.QLTY.	KG.	571.25	600.00	490.00	490.00	672.14	600.00	475.00
COCONUT DRY AV.QLTY.	KG.	304.17	340.00	345.00	325.00	322.50	290.00	280.00
RAISINS AV.QLTY.	50 GM.	23.50	26.50	23.50	22.50	30.43	20.00	20.00
GROUNDNUTS (WITH SHELL)	KG.	213.33	228.75	175.00	240.00	259.29	245.00	210.00
MALTA/MOSAMBI	DOZ	138.33	172.50	125.00	135.00	140.71	105.00	135.00
KINNU	DOZ	81.67	118.75	87.50	55.00	130.71	70.00	72.50
APPLE	KG	124.17	170.00	105.00	115.00	142.50	110.00	110.00
ALOO BUKHARA	KG	0.00	0.00	0.00	0.00	0.00	0.00	0.00
POMEGRANATE (ANNAR)	KG	0.00	0.00	0.00	0.00	0.00	0.00	0.00
GRAPES	KG	0.00	0.00	0.00	0.00	0.00	0.00	0.00
BANANAS	DOZ	125.42	145.00	77.50	105.00	63.93	65.00	60.00
MANGO KALMI	KG	0.00	0.00	0.00	0.00	0.00	0.00	0.00
GUAVA	KG	100.00	117.50	60.00	62.50	86.43	46.25	50.00
WATERMELON (TURBOOZ)	KG	0.00	0.00	0.00	0.00	0.00	0.00	0.00
MUSKMELON (KHARBOOZA)	KG	0.00	0.00	0.00	0.00	0.00	0.00	0.00
SWEETMELON (GARMA)	KG	0.00	0.00	0.00	0.00	0.00	0.00	0.00
PULSE MASOOR (WHOLE)	KG.	129.58	143.13	122.50	120.00	151.07	130.00	112.50
PULSE MASOOR (WASHED)	KG.	137.08	150.63	125.00	140.00	156.07	135.00	150.00
PULSE MOONG (WASHED)	KG.	168.75	181.88	160.25	175.00	173.93	155.00	165.00
PULSE MASH (WASHED)	KG.	165.63	175.00	163.25	185.00	191.43	170.00	170.00

Contd.

7.11 Intercity Consumer Prices March, 2015

Description	Unit	Rawalpindi	Islamabad	Attock	Jhelum	Lahore	Sahiwal	Gujran-wala
PULSE GRAM	KG.	80.83	90.00	68.00	80.00	72.32	77.50	67.50
GRAM WHOLE BLACK AV QLTY.	KG.	81.67	90.00	69.00	77.50	67.32	80.00	70.00
GRAM WHOLE YELLOW AV.QLTY	KG.	117.50	123.75	87.50	95.00	133.21	110.00	100.00
BEANS (LAL LOBIA)	KG.	164.58	172.50	125.00	160.00	196.43	180.00	142.50
POTATOES	KG	32.50	37.81	16.50	20.00	24.11	21.00	20.00
ONION	KG	39.17	41.88	30.00	27.50	36.79	26.50	32.50
TURNIP	KG	30.00	41.25	20.00	17.50	20.00	20.00	20.00
RADISH	KG	27.50	38.75	20.00	17.50	20.71	12.50	25.00
TOMATOES	KG	69.58	75.00	50.00	57.50	61.43	57.50	60.00
CABBAGE	KG	38.75	43.13	37.50	27.50	28.04	45.00	50.00
CAULIFLOWER	KG	43.75	48.75	37.50	42.50	56.79	38.25	52.50
BRINJAL	KG	0.00	0.00	0.00	0.00	0.00	0.00	0.00
PUMPKIN	KG	0.00	0.00	0.00	0.00	0.00	0.00	0.00
BOTTLEGOURD	KG	0.00	0.00	0.00	0.00	0.00	0.00	0.00
LADY FINGER	KG	0.00	0.00	0.00	0.00	0.00	0.00	0.00
PEAS	KG	41.25	65.00	32.50	27.50	33.21	27.50	30.00
SPINACH	KG	0.00	0.00	0.00	0.00	0.00	0.00	0.00
TINDA	KG	0.00	0.00	0.00	0.00	0.00	0.00	0.00
TURAI	KG	0.00	0.00	0.00	0.00	0.00	0.00	0.00
KARAILA	KG	0.00	0.00	0.00	0.00	0.00	0.00	0.00
ARVI	KG	0.00	0.00	0.00	0.00	0.00	0.00	0.00
CHILLIES GREEN	KG	124.17	157.50	150.00	135.00	128.21	120.00	100.00
CARROT	KG	33.33	42.50	35.00	27.50	28.75	27.50	25.00
COCUMBER (KHEERA)	KG	47.50	55.63	37.50	35.00	56.43	55.00	40.00
LEMON	250GM	35.42	41.25	27.50	22.50	21.79	35.00	20.00
SUGAR REFINED	KG.	55.42	58.75	54.00	56.50	54.39	53.00	53.50
GUR AV.QLTY	KG.	95.00	107.50	92.50	95.00	91.07	75.00	82.50
HONEY LANGANESE 500 GM.	BOTTLE	882.92	897.50	845.00	842.50	860.00	820.00	780.00
MILO 200 GM.	BOTTLE	215.00	215.00	215.00	222.50	216.00	220.00	173.33
CUSTARD POWDER RAFHAN 300 GM.	PKT	75.00	75.00	75.00	75.00	75.00	75.00	75.00
TOFFEE (HILAL)	EACH	2.00	2.00	1.00	2.00	1.00	2.00	1.00
CHOWKELATE CANDY (SMALL SIZE)	EACH	5.00	5.00	5.00	5.00	5.00	5.00	5.00
SWEETMEAT (MIXED)	KG	370.83	396.25	270.00	350.00	261.43	370.00	360.00
ICE CREAM WALLS	CUP.	40.00	40.00	40.00	40.00	40.00	40.00	40.00
ICE	KG	15.00	15.00	15.00	15.00	15.00	10.00	5.00
JAM AHMED/MITCHELLES	BOTTLE	150.00	150.00	150.00	150.00	135.00	140.00	130.00
SQUASH-MITCHELLES	BOTTLE	160.00	160.00	160.00	160.00	150.00	150.00	145.00
ROOH AFZA	BOTTLE	150.00	150.00	150.00	150.00	140.00	140.00	150.00
JAM-E-SHIREEN	BOTTLE	160.00	160.00	160.00	160.00	150.00	150.00	155.00
SAUNF	50 GM	20.00	20.00	17.00	17.50	20.00	15.00	20.00
CINAMON LOOSE AV. QLTY	50 GM.	24.75	25.00	24.50	35.00	29.29	20.00	22.50
CUMINSEED WHITE NATIONAL	50 GM.	52.00	52.00	52.00	52.00	52.00	50.00	52.00
PEPPER BLACK NATIONAL	50 GM.	96.00	96.00	96.00	96.00	96.00	96.00	96.00
CLOVES LOOSE AV.QLTY	50 GM.	97.92	97.50	105.00	95.00	93.21	115.00	100.00
CARDAMOM LARGE LOOSE AV.QLTY	50 GM.	166.25	170.00	182.50	165.00	193.04	180.00	180.00
CARDAMOM SMALL AV.QLTY	50 GM.	107.08	120.63	97.50	107.50	82.50	120.00	100.00
SALT-POWDERED (LAHORI) LOOSE	KG.	10.83	11.00	9.00	12.00	10.00	10.00	10.00
SALT POWDERED (NATIONAL/SHAN)	PKT	25.00	25.00	25.00	25.00	25.00	25.00	25.00
CHILLIES POWD.NATIONAL 200GM	PKT	105.00	105.00	105.00	105.00	105.00	105.00	105.00
CHILLIES POWDER LOOS	KG.	295.83	307.50	245.00	270.00	281.07	235.00	280.00
CORRIANDER SEED POWD.NATIONAL	PKT	104.00	104.00	104.00	104.00	104.00	78.00	88.00
CORRIANDER SEED (LOOSE)	KG.	298.33	300.00	290.00	280.00	327.14	320.00	260.00
TURMERIC POWD.NATIONAL 50GM	PKT.	35.00	35.00	35.00	35.00	35.00	35.00	35.00
CURRY POWD. NATIONAL 200 GM	PKT.	87.00	87.00	87.00	87.00	87.00	87.00	87.00
TOMATO KETCHUP AHMED/MITCHL	BOTTLE	97.50	97.50	105.00	95.00	85.00	85.00	90.00
PICKLES AHMED/MITCHELLES	BOTTLE	105.00	105.00	105.00	105.00	100.00	95.00	95.00
VINEGAR SYNTHETIC (SIRKA)	BOTTLE	100.00	100.00	77.50	95.00	80.00	80.00	70.00
GARLIC	KG	160.00	186.25	168.75	155.00	162.86	135.00	145.00
GINGER	KG	204.17	262.50	155.00	175.00	165.71	140.00	250.00
TAPAL DANEDAR TEA 200GM PACKET	PKT	129.47	129.47	129.47	129.47	129.47	129.47	126.32
TEA LIPTON YELLOW LABEL 200GM.	PKT.	138.95	138.95	138.95	138.95	138.95	138.95	138.95

Contd.

7.11 Intercity Consumer Prices March, 2015

Description	Unit	Rawalpindi	Islamabad	Attock	Jhelum	Lahore	Sahiwal	Gujran-wala
TEA LOOSE KENYA AV.QLTY 250GM.	PKT.	131.79	132.50	147.50	135.00	116.07	140.00	160.00
COFFEE-NESCAFE 75 GM. **	BOTTLE	355.00	355.00	355.00	340.00	360.00	330.00	340.00
COLD DRINK (STANDARD SIZ)	BOTTLE	25.00	25.00	20.00	25.00	21.00	25.00	20.00
FRUIT JUICE TETRA PACK	PKT.	17.50	17.50	15.00	17.50	20.00	18.00	25.00
MINERAL WATER NESTLE 1.5 LTR	BOTTLE	48.50	48.50	48.50	48.50	45.00	50.00	45.00
CIGARETTES K-2 10'S **	PKT	45.00	45.00	45.00	44.00	45.00	46.00	45.00
CIGARETTES CAPSTAN 10'S **	PKT	50.00	50.00	50.00	48.50	50.00	50.00	50.00
CIGARETTES GOLD LEAF 20'S	PKT	100.00	100.00	100.00	98.00	100.00	100.00	100.00
CIGARETTES MORVEN GOLD 20'S	PKT	50.00	50.00	50.00	48.50	50.00	50.00	50.00
BETEL LEAVES	50GM.	83.33	86.25	77.50	60.00	73.39	55.00	50.00
BETEL NUTS	KG.	503.33	535.00	465.00	325.00	322.86	300.00	300.00
LONG CLOTH 57" GUL AHMED/AL-KARAM	METER	195.00	205.00	175.00	260.00	247.14	240.00	137.50
SHIRTING AV.QLTY.	METER	175.00	182.50	165.00	175.00	118.57	275.00	175.00
PANT CLOTH W & WEAR AV.QLTY	METER	412.92	396.25	412.50	385.00	277.14	475.00	355.00
LAWN PRINTED GUL AHMED/AL-KARAM	METER	252.50	265.00	250.00	235.00	261.07	387.50	205.00
GEORGETTE AV.QLTY	METER	152.50	155.00	152.50	145.00	110.54	110.00	132.50
LINEN AV.QLTY ***	METER	153.75	161.25	155.00	155.00	160.18	225.00	112.50
HEAVY WT SUITING LAWERNCPUR AVG QLTY	METER	1425.00	1425.00	1425.00	1425.00	1375.00	1100.00	1050.00
HEAVY WT SUITING LAWERNCPUR SUP QLTY	METER	1825.00	1825.00	1825.00	1825.00	1975.00	1250.00	2350.00
TROPICAL SUITING LAW.PUR	METER	1325.00	1325.00	1325.00	1325.00	1050.00	1050.00	925.00
PANT BOY 24"/26" LENGTH.	EACH	525.00	550.00	537.50	512.50	350.71	562.50	625.00
SHIRT BOY 24"/26" LENGTH	EACH	359.58	375.00	362.50	375.00	331.79	425.00	425.00
SCHOOL UNI. PANT,SHIRT BOYS	SUIT	510.00	545.63	525.00	540.00	523.21	700.00	975.00
SCHOOL UNI. KAMEEZ,SHAL.BOYS	SUIT	507.92	550.00	512.50	482.50	448.21	475.00	925.00
SCHOOL UNI. KAMEEZ,SHAL.GIRL	SUIT	475.00	471.88	485.00	455.00	471.43	437.50	925.00
FROCK W/WEAR GIRLS	EACH	1837.50	1868.75	1825.00	1162.50	1078.57	1100.00	925.00
AWAMI-SUIT W & W(BOY) 24"/26	SUIT	1783.33	1825.00	1675.00	1275.00	939.29	1550.00	1125.00
AWAMI-SUIT W&W (GENTS)AV.QLTY	SUIT	1854.17	1893.75	1750.00	1600.00	1060.71	1550.00	1125.00
PULLOVER GENTS OXFORD/BON.	EACH	2950.00	2950.00	2950.00	2935.00	2890.00	2880.00	3050.00
PULLOVER LADIES OXFORD/BON.	EACH	2950.00	2950.00	2950.00	2935.00	2970.00	2740.00	2850.00
PULLOVER (GENTS) OTHERS A.QTY	EACH	1141.67	1156.25	1100.00	875.00	967.86	850.00	525.00
SECOND-HAND COAT FOR MEN	EACH	500.00	500.00	425.00	437.50	576.79	362.50	550.00
SECONDHAND SWEETER FOR MEN DUP QLTY	EACH	302.08	0.00	235.00	167.50	467.86	275.00	600.00
SECONDHAND WINTER JACKET	EACH	575.00	0.00	475.00	462.50	617.86	375.00	650.00
UNDERWEAR AV.QLTY MEDIUM SIZE	EACH	191.67	195.00	165.00	182.50	140.54	150.00	125.00
VEST FOR MEN AV.QLTY.	EACH	194.17	195.00	155.00	182.50	146.07	160.00	125.00
VEST/SHAMEEZ (WOMEN) AVG. QLTY	EACH	213.33	220.00	205.00	145.00	198.21	175.00	142.50
SOCKS NYLON (PAKISTANI)	PAIR	89.58	102.50	77.50	87.50	90.71	115.00	110.00
BRASSIER AV.QLTY.	EACH	234.17	240.00	190.00	105.00	125.36	210.00	172.50
BRASSIER SUP QLTY	EACH	536.25	579.38	500.00	305.00	607.14	542.50	335.00
DOPATTA GEORGETTE AV.QLTY.	EACH	350.00	362.50	327.50	325.00	317.86	275.00	275.00
DOPATTA COTTON AV GLTY	EACH	316.25	337.50	290.00	225.00	158.57	190.00	185.00
CHADDAR (W/WEAR) (2x2.5 MTR)	EACH	392.92	418.75	387.50	412.50	329.46	375.00	375.00
LUNGI/DHOTI(COTTON) AVG. QLTY	EACH	406.67	420.63	375.00	205.00	231.07	375.00	250.00
HANDKERCHIEF AVG. QLTY PAK	EACH	28.75	32.50	27.50	22.50	25.71	50.00	50.00
HANDKERCHIEF SUP. QLTY PAK	EACH	41.25	49.69	37.50	32.50	37.50	75.00	75.00
GLOVES AV QLTY	PAIR	155.00	157.50	155.00	145.00	73.21	120.00	105.00
AZARBAND COTTON AVG. QLTY	EACH	17.50	17.50	17.50	22.50	15.36	20.00	25.00
SEWING THREAD/REEL(ASLI PARI)	EACH	9.00	9.00	7.50	9.00	7.00	6.00	6.00
WASHING CHARGES PAINT & SHIRT	SUIT	90.00	90.00	90.00	175.00	53.21	130.00	175.00
DRY CLEANING SUIT COAT PANT	SUIT	583.33	593.75	280.00	475.00	370.00	337.50	400.00
WASHING CH. (KAMIZ-SHALWAR)	PAIR	89.17	90.00	60.00	90.00	51.07	80.00	120.00
TAILORING SHIRT	EACH	366.67	387.50	325.00	475.00	333.04	425.00	300.00
TAILORING CHARGES PANT (MEN)	EACH	762.50	812.50	525.00	750.00	478.57	675.00	425.00
TAILORING COAT-PANT SUIT	SUIT	3466.67	3562.50	2900.00	3150.00	4360.71	4250.00	3050.00
TAILORING AWAMI-SUIT (MALE)	SUIT	570.83	643.75	525.00	562.50	462.50	575.00	475.00
TAILORING SUIT FEMALE	SUIT	479.17	550.00	475.00	475.00	439.29	450.00	425.00
GENTS SHOES PAUL BATA	PAIR	1199.00	1199.00	1199.00	1199.00	1199.00	1199.00	1199.00
GENTS SANDAL BATA	PAIR	699.00	699.00	699.00	699.00	699.00	699.00	699.00
GENTS SPOUNG CHAPPAL BATA	PAIR	179.00	179.00	179.00	179.00	179.00	179.00	179.00
LADIES SANDAL BATA	PAIR	499.00	499.00	499.00	499.00	499.00	499.00	499.00

Contd.

7.11 Intercity Consumer Prices March, 2015

Description	Unit	Rawalpindi	Islamabad	Attock	Jhelum	Lahore	Sahiwal	Gujran-wala
LADIES SPOUNG CHAPPAL BATA	PAIR	179.00	179.00	179.00	179.00	179.00	179.00	179.00
CHILD SHOE POWER LITE BATA	PAIR	599.00	599.00	599.00	599.00	599.00	599.00	599.00
GENTS SHOE, ART 1109 SERVICE	PAIR	999.00	999.00	999.00	999.00	999.00	999.00	999.00
NYLON JOGGER 27 SIZE 2-5 ***	PAIR	1299.00	1299.00	1299.00	1299.00	1299.00	1299.00	1299.00
CHINA FOOT WEAR AV. QLTY (MALE) *	PAIR	925.00	975.00	825.00	825.00	744.64	450.00	450.00
CHINA FOOT WEAR AV. QLTY (FEMALE) *	PAIR	825.00	875.00	825.00	675.00	637.50	500.00	350.00
CHINA FOOT WEAR AV. QLTY (CHILDREN) *	PAIR	783.33	825.00	625.00	675.00	483.93	450.00	320.00
SHOE REPAIR HALF SOLE	PAIR	121.67	125.00	105.00	115.00	105.00	100.00	95.00
SHOES POLISH CHARGES AVERAGE SHOP	PAIR	20.00	20.00	20.00	20.00	15.00	15.00	15.00
HOUSE RENT (combined)	MONTH	12913.00	44675.00	4098.00	5645.00	12351.00	7254.00	4950.00
rent 2	pm	12913.00	44675.00	4098.00	5645.00	12351.00	7254.00	4950.00
RENT3	PM	12913.00	44675.00	4098.00	5645.00	12351.00	7254.00	4950.00
RENT4	PM	12913.00	44675.00	4098.00	5645.00	12351.00	7254.00	4950.00
RENT5	PM	12913.00	44675.00	4098.00	5645.00	12351.00	7254.00	4950.00
RENT6	PM	12913.00	44675.00	4098.00	5645.00	12351.00	7254.00	4950.00
SYNTHETIC ENEMAL ROBIALAC BALTI 3.64 LTR.	EACH	1770.00	1770.00	1830.00	1825.00	1935.00	1650.00	1790.00
SYNTHETIC ENEMAL ICI BALTI 3.64 LTR.	EACH	1810.00	1810.00	1850.00	1900.00	1935.00	2050.00	2138.00
CEMENT (LOCAL) SPECIFY BRAND NAME	BAG	500.00	510.00	502.50	510.00	507.50	505.00	505.00
BRICKS (NEW) IST CLASS	P/1000	8900.00	8900.00	7775.00	7250.00	8021.43	6000.00	9000.00
CEMENT BLOCKS (6"x8"x12")	P/100	0.00	0.00	0.00	0.00	0.00	0.00	0.00
BAJREE	100CFT	3650.00	3650.00	3350.00	3450.00	5750.00	5000.00	5000.00
SAND (BLACK PIT SAND)	K100CFT	2950.00	2950.00	1425.00	2295.00	2557.14	3200.00	2350.00
TIMBER SHESHAM LOG IST QUALITY	cubmt.	66215.00	66215.00	66215.00	64890.50	64547.50	60027.00	50323.50
IRON BAR (M.S. BAR) 1/2"	P/TON	77500.00	77500.00	71750.00	75500.00	76500.00	78500.00	73000.00
CARPENTER WAGE RATE	P/DAY	1000.00	1000.00	725.00	800.00	830.36	675.00	750.00
MASON (RAJ) WAGE RATE	P/DAY	1000.00	1000.00	750.00	800.00	926.79	675.00	950.00
UNSKILLED LABOUR WAGE RATE	P/DAY	600.00	600.00	450.00	500.00	600.00	400.00	500.00
PLUMBER WAGE RSTE	P/DAY	1000.00	1000.00	725.00	800.00	826.79	0.00	700.00
ELECTICIAN WAGE RATE PER DAY **	P/DAY	0.00	0.00	0.00	0.00	828.57	100.00	700.00
ELECTICIAN WAGE RATE PER POINT **	P/PNT	175.00	190.00	135.00	170.00	152.50	137.50	127.50
WATER CHARGES PER HOUSE	P/MONTH	139.00	96.00	80.00	80.00	300.00	30.00	100.00
ELECT.CHARGES UPTO 50 UNITS	P/UNIT	2.00	2.00	2.00	2.00	2.00	2.00	2.00
ELECT.CHARGES 01 - 100 UNIT	P/UNIT	5.79	5.79	5.79	5.79	5.79	5.79	5.79
ELECT.CHARGES 101 - 300 UNIT	P/UNIT	9.90	9.90	9.90	9.90	9.90	9.90	9.90
ELECT.CHARGES 301 - 1000 UNIT	P/UNIT	15.63	15.63	15.63	15.63	15.63	15.63	15.63
ELECT.CHARGES ABOVE 1000 UNIT	P/UNIT	17.71	17.71	17.71	17.71	17.71	17.71	17.71
ELEC	PM	10.21	10.21	10.21	10.21	10.21	10.21	10.21
GAS CHRg upto 3.3719 MMBUT	MMBTU	124.18	124.18	124.18	124.18	124.18	124.18	124.18
GAS CHRg 3.3719 - 6.7438 MMBUT	MMBTU	248.37	248.37	248.37	248.37	248.37	248.37	248.37
GAS CHRg 6.7438 - 10.1157 MMBUT	MMBTU	248.37	248.37	248.37	248.37	248.37	248.37	248.37
GAS CHRg10.1157 - 13.4876 MMBUT	MMBTU	620.91	620.91	620.91	620.91	620.91	620.91	620.91
GAS	PM	620.91	620.91	620.91	620.91	620.91	620.91	620.91
GAS	PM	372.55	372.55	372.55	372.55	372.55	372.55	372.55
KEROSENE OIL	LTR	85.00	85.00	97.50	77.50	73.00	85.00	80.50
FIREWOOD WHOLE	40 KG.	741.67	785.00	510.00	625.00	731.43	500.00	700.00
CHAIR SHESHAM WOOD WITH ARMS **	EACH	3258.33	3387.50	2600.00	2750.00	1921.43	3250.00	2250.00
CHAIR PLASTIC (CHAIRMAN) AVERAGE QUALITY	EACH	725.00	725.00	725.00	825.00	725.00	775.00	525.00
TABLE SHESHAM WOOD (4X2X5") ***	EACH	5250.00	5250.00	4650.00	3750.00	8785.71	6500.00	10250.00
SOFASET WOODEN WITH FOAM SEAT **	SET	19500.00	20750.00	19000.00	15750.00	19285.71	23000.00	17750.00
COT IRON (WITH NIWAR)AV.QLTY.	EACH	1966.67	2087.50	1800.00	1550.00	2500.00	2200.00	1650.00
ALMIRAH (STEEL) 6'X3' 20 GUAGE	EACH	8558.33	8750.00	8200.00	7750.00	9964.29	12000.00	9300.00
DINNING TABLE 6 CHAIRS A.QLTY	SET	20666.67	23125.00	19000.00	19500.00	18892.86	27000.00	25000.00
SINGLE BED WITHOUT FOAM MED.	EACH	4900.00	4900.00	4750.00	4750.00	7928.57	10500.00	10500.00
MATRESS SINGLE(4"THICK)	EACH	4900.00	4900.00	4900.00	4800.00	5000.00	5700.00	5000.00
FARSHI DARI 12'X9' AV.QLTY.	EACH	1766.67	1793.75	1550.00	1025.00	1607.14	1200.00	925.00
DARI COTTON (6'x2 1/2') AV.QL	EACH	831.67	846.88	687.50	375.00	459.64	1000.00	450.00
CARPET PLAIN AV. QLTY	SQFT.	28.92	29.00	25.50	32.50	37.50	35.00	37.50
QUILT (LIHAF) 3 KG. COTTON	EACH	975.00	1031.25	875.00	625.00	1328.57	1200.00	1025.00
BLANKET (90" x 54")	EACH	4000.00	4075.00	3100.00	2950.00	5000.00	3800.00	2900.00
BEDSHEET SINGLE BED SUP.QLTY	EACH	514.58	546.88	475.00	475.00	546.43	550.00	475.00
BED SHEET DOUBLE WITH TWO PILLOW COVERS SUP QLTY	SET	1162.50	1225.00	1225.00	1025.00	932.14	1000.00	1150.00

Contd.

7.11 Intercity Consumer Prices March, 2015

Description	Unit	Rawalpindi	Islamabad	Attock	Jhelum	Lahore	Sahiwal	Gujran-wala
TOWEL(3'x2') AV. QALTY	EACH	346.67	348.75	265.00	262.50	276.43	300.00	175.00
CEILING FAN 48" SUPER QLTY **	EACH	3175.00	3175.00	3275.00	2800.00	2750.00	3495.00	2700.00
PEDESTAL FAN 22" SUPER QLTY	EACH	3475.00	3475.00	3700.00	3525.00	4000.00	5260.00	4100.00
REFG. DAWLENCE 10 CFT. D.DOOR	EACH	30500.00	30500.00	29900.00	30000.00	35000.00	29900.00	29500.00
D-FREEZER WAVES 8 CFT.	EACH	29900.00	29900.00	29650.00	29900.00	28000.00	28500.00	29200.00
AIRCONDITIONER 1.5 TON PEL	EACH	41000.00	41000.00	41000.00	42400.00	40000.00	42000.00	40000.00
SPLIT AIR CONDITIONER 1.5 TON (SPECIFY BRAND NAME)	EACH	41500.00	41500.00	41000.00	42500.00	48000.00	46000.00	41000.00
AIRCOOLER SUPER ASIA	EACH	8500.00	8500.00	11600.00	12250.00	13500.00	10000.00	12000.00
WASHING MACHINE SINGER	EACH	15650.00	15650.00	16100.00	15650.00	15600.00	15600.00	15600.00
SEWING MACHINE(SINGER)	EACH	6095.00	6095.00	5860.00	5895.00	6295.00	6260.00	5860.00
GIZER LARGE SIZE 30 GALLON CAPACITY SUP QLTY	EACH	22900.00	22900.00	23500.00	14250.00	22900.00	21400.00	13200.00
GAS BURNER DOUBLE SPFY.BRAND	EACH	1920.83	2050.00	1750.00	1850.00	1550.00	1400.00	1300.00
ELECT. IRON PHILIPS MDL.1120	EACH	1900.00	1900.00	1900.00	1775.00	1300.00	2750.00	2200.00
ELECTRIC JUICER FOR APPLE	EACH	7550.00	7550.00	7100.00	7375.00	13000.00	9250.00	4200.00
S.STEEL DEGHCHI MEDIUM SIZE ***	EACH	641.67	650.00	515.00	612.50	735.71	475.00	1185.00
ALUMINIUM COOKING PAN (DEGCHI) MED SIZE	EACH	577.08	612.50	490.00	575.00	664.29	450.00	928.00
NON STICK COOKING PAN (DEGCHI) SUP. QLTY	EACH	985.42	1012.50	725.00	925.00	1085.71	1150.00	1550.00
FRYING PAN STEEL AVG. QLTY MED. SIZE	EACH	462.50	487.50	375.00	375.00	630.36	450.00	575.00
TAWA IORN (MEDIUM SIZE) AVG. QLTY	EACH	290.00	323.75	240.00	255.00	482.14	475.00	412.50
S.STEEL PLATE A.QLTY.(M.SIZE)	EACH	85.83	82.50	72.50	55.00	78.93	60.00	110.00
TABLE SPOON S.STEEL SUP.QLTY.	DOZEN	386.25	384.38	290.00	375.00	366.07	475.00	575.00
WATER SET JUG+6 GLASSES (OMROC)	SET	406.67	410.00	362.50	385.00	730.36	470.00	350.00
TEA SET PAK. CHINAWARE 21 PCS.	SET	2229.17	2250.00	1900.00	1825.00	1557.14	2200.00	1800.00
DINNER SET PLASTIC 72 PIECES SUPERIOR QLTY	SET	7408.33	7650.00	6650.00	4250.00	5785.71	6300.00	5900.00
HOTPOT SET PLASTIC 3 PCS.	SET	1616.67	1625.00	1450.00	1375.00	1510.71	1275.00	1150.00
BUCKET(BALTI) PLASTIC MED.SIZ	EACH	257.50	273.75	245.00	315.00	478.57	300.00	300.00
LOTA PLASTIC (MED SIZE) AVERAGE QUALITY	EACH	62.92	73.13	42.50	37.50	49.64	75.00	40.00
PRESURE COOKER 4 LTR.	EACH	1775.00	1775.00	1575.00	1675.00	1540.00	1200.00	1750.00
WATER COOLER 9/10 LTR.PLASTIC ***	EACH	605.42	625.00	475.00	512.50	512.50	650.00	700.00
THERMOS STARVAC 1 LTR	EACH	487.50	525.00	475.00	437.50	525.00	450.00	600.00
BULB PHILIPS 100-WATTS	EACH	35.00	35.00	27.50	35.00	35.00	33.50	30.00
TUBE LIGHT PHILIPS 40 WATTS	EACH	100.00	100.00	110.00	110.00	100.00	95.00	100.00
ELECTRIC BLUBS "0" WATTE LOCAL	EACH	27.50	27.50	27.50	25.00	20.00	25.00	18.00
ELECTRIC BLUB ENERGY SAVER 14 WATTS	EACH	167.50	167.50	165.00	167.50	170.00	160.00	160.00
WASHING SOAP 250 GMS SPECIFY BRAND NAME	EACH	40.00	40.00	40.00	40.00	40.00	40.00	30.00
SURF EXCEL 400 GMS POLY BAG	EACH	125.00	125.00	125.00	125.00	125.00	125.00	125.00
WASHING POWDER 1000 GRM	EACH	185.00	185.00	185.00	185.00	185.00	185.00	185.00
WASHING POWDER (WHEEL/ BONUS) 100 GRAMS	EACH	125.00	125.00	125.00	125.00	95.00	95.00	95.00
CLEANSER POWDER VIM 1000 GM	PKT.	77.78	77.78	77.78	77.78	77.78	77.78	66.67
FINIS 500 ML	BOTTLE	237.50	237.50	237.50	237.50	229.41	196.87	193.75
PHNYLE TYPHONE/FINIS/CARRANITE 3 LITRES	BOTTLE	169.09	169.09	169.09	169.09	145.00	150.00	140.00
HARPIC	BOTTLE	145.00	145.00	145.00	145.00	145.00	145.00	135.00
BOOT POLISH CHERRY/KIWI 50ML	EACH	111.11	111.11	111.11	111.11	100.00	111.11	111.11
ROBIN BLUE (35 GRAMS)	PKT.	45.00	45.00	45.00	45.00	50.00	50.00	50.00
TISSU PAPER PERFUMED 100 PCS.	PKT	110.00	110.00	110.00	110.00	115.00	95.00	95.00
TOILET PAPER ROLL (R.PETEL)	P/ROLL	40.00	40.00	40.00	38.00	38.00	40.00	38.00
BOOT POLISH LIQUID CHEERY BLOSSOM KIWI 75 ML	BOTTLE	150.00	150.00	140.00	150.00	150.00	150.00	140.00
MATCH BOX SMALL	EACH	1.00	1.00	1.00	1.00	1.00	2.00	2.00
DRY CELL 1.5 VOLT(LOCAL)	EACH	30.00	30.00	30.00	22.50	25.00	30.00	15.00
HAND STITCHING NEEDLE M.SIZE	PACKET	10.00	10.00	7.75	9.00	7.50	10.00	5.00
SEWING MACHINE NEEDLE (SINGER)	EACH	5.00	5.00	5.00	5.00	10.00	5.00	6.00
HOUSEHOLD SERVANT FEMALE P/T	P/MNTH	1666.67	1900.00	1300.00	1600.00	1792.86	1500.00	1550.00
MARRIAGE HALL WITH FURNITURE	P/HEAD	146.25	155.00	125.00	125.00	143.57	150.00	115.00
SEPTRAN TABLETS	10TAB.	16.00	16.00	16.00	16.00	16.10	16.50	16.00
BRUFEN TABS 200-MG.	10TAB.	10.00	10.00	10.00	10.00	10.00	10.00	10.00
PANADOL TAB. EXTRA/PLAIN	10TAB.	10.00	10.00	10.00	10.00	10.00	10.00	10.00
DISPRIN TAB.	10TAB.	10.00	10.00	10.00	10.00	10.00	10.00	10.00
TRISIL TAB.	10 TAB	10.00	10.00	10.00	10.00	10.00	10.00	10.00
FLAGYL TAB. 200 MG.	10TAB.	10.00	10.00	10.00	10.00	10.00	10.00	10.00
VENTOLIN TAB. 2MG.	10TAB.	9.00	9.00	9.00	9.00	9.00	9.00	9.00
DAONIL TAB. 5 MG.	10TAB.	17.00	17.00	17.00	17.00	17.00	17.00	17.00

Contd.

7.11 Intercity Consumer Prices March, 2015

Description	Unit	Rawalpindi	Islamabad	Attock	Jhelum	Lahore	Sahiwal	Gujran-wala
ENTOX TAB.	10TAB.	10.00	10.00	10.00	10.00	10.00	10.00	10.00
RENITEC TAB. 5 MG.	10TAB.	59.00	59.00	59.00	59.00	59.00	59.00	59.00
CAC. 1000 TAB	BOTTLE	122.00	122.00	122.00	122.00	122.00	122.00	122.00
AMOXIL CAPSOLE 250 MG.S	10CAP.	36.00	36.00	36.00	36.00	36.00	36.00	36.00
CALCIUM SYRUP SANDOZ	BOTTLE	64.00	64.00	64.00	64.00	64.00	64.00	64.00
LEDERPLEX SYRUP	BOTTLE	35.00	35.00	35.00	35.00	35.00	35.00	35.00
SANCOS SYRUP (50 ML.)	BOTTLE	30.00	30.00	30.00	30.00	30.00	30.00	30.00
PHENERGAN SYRUP 120 ML.	BOTTLE	33.00	33.00	33.00	33.00	33.00	33.00	33.00
CALPOL SYRUP 60 ML.	BOTTLE	28.00	28.00	28.00	28.00	28.00	28.00	28.00
HYDRYLLIN SYRUP 120 ML.	BOTTLE	65.00	65.00	65.00	65.00	65.00	65.00	65.00
POLYFAX EYE OINTMENT	TUBE	21.00	21.00	21.00	21.00	21.00	21.00	21.00
BETNESOL EYE DROPS	BOTTLE	33.89	33.89	33.89	33.89	33.89	33.89	33.89
EAR DROPS (CARDISPORINE) ***	BOTTLE	21.00	21.00	21.00	21.00	21.00	21.00	21.00
BETNOVATE-N OINTMENT 5 GMS	TUBE	16.00	16.00	16.00	16.00	16.00	16.00	16.00
BURNOL CREAM 30 GRM	TUBE	16.00	16.00	16.00	16.00	16.00	16.00	16.00
VICKS VAPORUB/BALM	BOTTLE	36.00	36.00	36.00	36.00	36.00	36.00	36.00
GLYCRINE SMALL BOTTLE	BOTTLE	28.00	28.00	22.50	25.00	35.00	25.00	17.00
JOUHAR JOSHANDA	PKT.	8.00	8.00	8.00	8.00	6.00	8.00	8.00
GALXOS-D (450 GRMS)	PKT.	168.75	168.75	168.75	168.75	157.50	168.75	157.50
GRIPE-WATER WOODWARDS	BOTTLE	55.00	55.00	55.00	55.00	50.00	55.00	55.00
SANIPLAST ONE PUTTY	EACH	2.00	2.00	2.00	2.00	2.00	2.00	1.50
O.R.S. (NIMCOL)	PKT.	17.00	17.00	17.00	17.00	17.00	15.00	17.00
DETTOL (MEDIUM)	BOTTLE	46.80	46.80	46.80	46.80	46.80	46.80	46.80
COTTON BANDAGE 2" - 4"	EACH	9.00	9.00	8.00	9.00	8.00	9.00	5.00
THERMOMETER CHINA	EACH	45.00	45.00	50.00	47.50	42.50	45.00	30.00
DOCTOR (MBBS) CLINIC FEE	P/PAT.	166.67	175.00	110.00	125.00	100.00	250.00	75.00
URINE TEST (DR) CHARGES	P/TEST	150.00	161.25	80.00	90.00	155.00	100.00	100.00
BLOOD TEST (CP) CHARGES	P/TEST	325.00	325.00	200.00	250.00	575.00	225.00	300.00
SUGAR TEST (RANDOM/FASTING BOTH) CHARGES	P/TEST	210.00	300.00	170.00	197.50	150.00	110.00	200.00
ECG CHARGES	P/TEST	264.58	312.50	150.00	250.00	300.00	225.00	200.00
X-RAY (CHEST) CHARGES	P/X-RAY	333.33	375.00	275.00	375.00	375.00	300.00	400.00
CAR SUZUKI 800 CC (W/O. A/C)	EACH	659800.00	659800.00	659800.00	659800.00	637000.00	625000.00	645000.00
CAR SUZUKI 1000 CC	EACH	1081300.00	1081300.00	1081300.00	1081300.00	1065000.00	1034000.00	1060000.00
CAR TOYOTA 1300 CC	EACH	1682000.00	1682000.00	1677000.00	1682000.00	1790500.00	1645500.00	1570000.00
CAR HONDA CIVIC	EACH	2145500.00	2145500.00	2145500.00	2145500.00	2147000.00	1662000.00	2027500.00
MOTORCYCLE HONDA CD-70.	EACH	69900.00	69900.00	69900.00	69900.00	69900.00	69900.00	69900.00
MOTORCYCLE YAMAHA 100CC.	EACH	79300.00	79300.00	79300.00	79300.00	79300.00	79300.00	79300.00
MOTOR CYCLE HERO 70 CC	EACH	44500.00	45000.00	46750.00	48000.00	49000.00	47500.00	42500.00
BICYCLE WITH TYRES & TUBES	EACH	7900.00	7900.00	7900.00	7200.00	7500.00	7100.00	7200.00
TYRE CAR WITH TUBE GENERAL	EACH	3375.00	3375.00	3375.00	3450.00	3000.00	3100.00	3300.00
TYRE MOTOR CYCLE WITHOUT TUBE	EACH	1137.50	1137.50	1250.00	1135.00	1420.00	1215.00	1250.00
TYRE CYCLE SPECIFY BRAND NAME	EACH	345.83	355.00	370.00	387.50	330.00	350.00	330.00
TYRE CAR W/O TUBE	EACH	3275.00	3275.00	3275.00	3275.00	2700.00	3200.00	3000.00
PETROL SUPER	LITRE	70.29	70.29	70.29	70.29	70.29	70.29	70.29
HIGH SPEED DIESEL HSD	LITRE	80.61	80.61	80.61	80.61	80.61	80.61	80.61
CNG	K.G.	76.35	76.35	76.35	0.00	71.50	71.50	71.50
GAS CYLINDER STAND. SIZE	EACH	1300.00	1320.00	1320.00	1350.00	990.00	1200.00	1100.00
MOTOR CYCLE SERVICE CHARGES	EACH	306.67	310.00	290.00	250.00	200.00	150.00	280.00
CAR SERVICE CHARGES	EACH	337.50	375.00	325.00	275.00	300.00	300.00	250.00
TYRE PUNCTURE CHARGES	EACH	65.00	65.00	40.00	70.00	80.00	70.00	50.00
CYCLE OVERHAULING CHARGES	EACH	783.33	825.00	290.00	375.00	319.64	300.00	160.00
CAR TAX FOR 800CC TO 1300CC	YEARLY	2650.00	432.00	2650.00	2650.00	2650.00	2650.00	2650.00
TRAIN FARE ECO. 1-100 KM.	P/KM.	0.68	0.68	0.68	0.68	0.68	0.68	0.68
TRAIN FARE ECO. 101-500 KM.	P/KM.	0.98	0.98	0.98	0.98	0.98	0.98	0.98
TRAIN FARE ECO. > 500 KM.	P/KM.	0.89	0.89	0.89	0.89	0.89	0.89	0.89
TRAIN FARE IST SLP. 1-100KM	P/KM.	2.10	2.10	2.10	2.10	2.10	2.10	2.10
TRAIN FARE IST SLP.101-500 KM	P/KM.	2.59	2.59	2.59	2.59	2.59	2.59	2.59
TRAIN FARE IST SLP. > 500 KM	P/KM.	1.99	1.99	1.99	1.99	1.99	1.99	1.99
TRAIN FARE A/C SLP. 1-100KM.	P/KM.	5.76	5.76	5.76	5.76	5.76	5.76	5.76
TRAIN FARE A/C SLP.101-500KM	P/KM.	4.59	4.59	4.59	4.59	4.59	4.59	4.59
TRAIN FARE A/C SLP > 500KM.	P/KM.	4.16	4.16	4.16	4.16	4.16	4.16	4.16

Contd.

7.11 Intercity Consumer Prices March, 2015

Description	Unit	Rawalpindi	Islamabad	Attock	Jhelum	Lahore	Sahiwal	Gujran-wala
PLATEFORM TICKET	EACH	10.00	10.00	10.00	10.00	10.00	10.00	10.00
AUTO RICKSHAW FARES	KM/MIN	75.00	0.00	45.00	75.00	50.00	70.00	60.00
FULL TONGA CHARGES	KM/MIN	0.00	0.00	0.00	0.00	65.00	90.00	50.00
TAXI 4 SEATER FARE	KM/MIN	100.00	100.00	75.00	0.00	100.00	100.00	100.00
BUS FARE MIN (WITHIN CITY)	TICKET	11.00	11.00	0.00	11.00	11.00	0.00	10.00
BUS FARE MAX (WITHIN CIT	TICKET	21.50	21.50	0.00	21.50	19.00	0.00	20.00
BUS FARE OUTSIDE CITY	P/KM.	0.93	0.93	0.93	0.93	0.93	0.93	0.93
A/C BUS FARE OUTSIDE CITY	P/KM.	1.55	1.55	1.53	1.55	2.00	1.55	1.45
MINIBUS FARE MIN.WITH IN CITY	TICKET	11.00	11.00	0.00	0.00	11.00	0.00	10.00
MINIBUS FARE MAX.WITH IN CITY	TICKET	21.50	21.50	0.00	0.00	29.00	0.00	20.00
SUZUKI FARE MIN.WITH IN CITY	TICKET	11.00	11.00	10.00	0.00	12.00	0.00	10.00
SUZUKI FARE MAXIMUM W.IN CITY	TICKET	17.00	17.00	10.00	10.00	22.00	0.00	20.00
AIR FARE ECONOMY CLASS.	P/KM.	19.26	19.26	0.00	0.00	19.26	0.00	0.00
POSTAL ENVELOPE DOMESTIC	EACH	8.00	8.00	8.00	8.00	8.00	8.00	8.00
ENVELOPE FOR SAUDI ARABIA	EACH	50.00	50.00	50.00	50.00	50.00	50.00	50.00
POSTAL REGISTRATION CHARGES	EACH	28.00	28.00	28.00	28.00	28.00	28.00	28.00
U.M.S. REG CHARGES MIN.	EACH	58.00	58.00	58.00	58.00	58.00	58.00	59.00
T.C.S. CH. MIN.WITH IN ZONE	EACH	150.00	150.00	150.00	150.00	110.00	150.00	110.00
TELEPHONE CHARGES LOCAL CALL	P/CALL	3.94	3.94	3.94	3.94	3.94	3.94	3.94
TEL CHARGES OUT SIDE CITY	P/CALL	3.94	3.94	3.94	3.94	3.94	3.94	3.94
INTERNET CHARGES	P/HOUR	27.50	27.50	27.50	50.00	15.00	12.00	20.00
MOBILE CELL CHARGES	P/UNIT	3.00	3.00	3.00	3.00	2.50	3.00	3.00
FAX CHARGES (LOCAL)	P/PAGE	12.50	12.50	12.50	12.50	10.00	20.00	30.00
TELEPHONE SET AV. QLTY	EACH	625.00	725.00	550.00	825.00	775.00	650.00	450.00
MOBILE SET NOKIA/SONY/ERICSON/SAMSUNG WITHOUT CAMERA	EACH	2133.33	2175.00	2125.00	2450.00	2700.00	2200.00	2825.00
T.V. 20" COLORED WEGA H-A21.	EACH	18108.33	18200.00	18100.00	18100.00	20500.00	18900.00	15000.00
T.V 20" COLOR CHINA/KORIA)	EACH	14250.00	14250.00	14250.00	14250.00	6500.00	13500.00	7000.00
V.C.P. PANASONIC/LG/NAT	EACH	5900.00	5900.00	5550.00	5750.00	4200.00	0.00	0.00
DVD/VCD PLAYER PANASONIC/LG	EACH	3750.00	3750.00	3550.00	3750.00	6542.86	4500.00	4600.00
RADIO WITH C.PLAYER NATIONAL	EACH	2150.00	2150.00	2150.00	2050.00	1825.00	1800.00	2262.50
PERSONNEL COMPUTER (BRANDED)	EACH	69250.00	69250.00	69250.00	69500.00	53000.00	37000.00	37400.00
VID. CASSETTE BLK. TDK/SONY	EACH	144.17	145.00	135.00	175.00	122.50	155.00	0.00
COM. C.D. (TDK/IMATION)	EACH	56.67	59.38	75.00	75.00	37.14	60.00	35.00
TAPE RECORDER CASSETTE BLANK	EACH	42.50	47.50	42.50	47.50	40.00	65.00	35.00
VIDEO GAME SEGA 16 BYTE	EACH	1150.00	1150.00	1175.00	1050.00	1200.00	1650.00	1050.00
CINEMA A/C. HIGH CLASS	TICKET	150.00	0.00	0.00	0.00	115.71	0.00	80.00
CINEMA NON-A/C HIGH CLASS	TICKET	80.00	0.00	0.00	0.00	72.86	50.00	60.00
CABLE CHARGES	PER MON'	325.00	325.00	275.00	300.00	275.00	200.00	300.00
TV.LICENCE FEE DOMESTIC	YEARLY	420.00	420.00	420.00	420.00	420.00	420.00	420.00
ENGLISH BOOK CLASS V1	EACH	77.00	77.00	77.00	77.00	77.00	77.00	77.00
ENGLISH BOOK CLASS IX OR X	EACH	129.00	129.00	129.00	129.00	129.00	129.00	129.00
ENG. BOOK IST.YR COMPLETE SET	EACH	82.00	82.00	82.00	82.00	82.00	82.00	82.00
ENGLISH BOOK BA/B.SC	EACH	178.00	178.00	178.00	178.00	178.00	178.00	178.00
URDU BOOK CLASS V (T.B.BORD)	EACH	70.00	70.00	70.00	70.00	70.00	70.00	70.00
URDU BOOK CLASS IX/X(T.B.B)	EACH	137.00	137.00	137.00	137.00	137.00	137.00	137.00
URDU BOOK IST.YEAR/INTER	EACH	51.00	51.00	51.00	51.00	51.00	51.00	51.00
URDU BOOK BA/B.SC	EACH	140.00	140.00	140.00	140.00	140.00	140.00	140.00
MATHS BOOK CALSS V (T.B.B)	EACH	84.00	84.00	84.00	84.00	84.00	84.00	84.00
MATHS BOOK CLASS IX OR X	EACH	236.00	236.00	236.00	236.00	236.00	236.00	236.00
MATHS BOOK IST.YEAR (T.B.B)	EACH	156.00	156.00	150.00	156.00	156.00	156.00	156.00
PAKISTAN STUDIES BOOK BA/B.SC	EACH	125.00	125.00	125.00	125.00	125.00	125.00	125.00
DAILY "DAWN"	P/COPY	19.00	19.00	19.00	19.00	19.00	19.00	19.00
DAILY "JANG"	P/COPY	12.00	12.00	12.00	12.00	12.00	12.00	12.00
DAILY "NAWA-E-WAQT"	P/COPY	12.00	12.00	12.00	12.00	12.00	12.00	12.00
WEEKLY "AKHBAR-E-JAHAN"	P/COPY	55.00	55.00	55.00	55.00	55.00	55.00	55.00
WEEKLY "MAG"	P/COPY	45.00	45.00	45.00	45.00	45.00	45.00	45.00
MONTHLY "NAUNEHAL DIGEST"	P/COPY	35.00	35.00	35.00	35.00	35.00	35.00	35.00
PAPER FOOLSCAPE (27"x17")	QUIRE	57.50	57.50	57.50	55.00	25.00	25.00	30.00
EXERCISE.BOOK LINED 80/100 PGS	EACH	57.50	62.50	57.50	52.50	30.00	35.00	32.50
PENCILGOLDFISH/DEER	EACH	8.00	8.00	8.00	8.00	6.00	6.00	5.00
PEN INK DOLLOR 57 ML BOTTLE	EACH	25.00	25.00	25.00	20.00	20.00	20.00	20.00

Contd.

7.11 Intercity Consumer Prices March, 2015

Description	Unit	Rawalpindi	Islamabad	Attock	Jhelum	Lahore	Sahiwal	Gujranwala
PHOTOSTATE PAPER 70 GM	PRT	365.00	365.00	365.00	305.00	350.00	330.00	285.00
BALL PEN (local)	EACH	8.00	8.00	8.00	8.00	6.00	6.00	5.00
FOUNTAIN PEN HERO/WINGS/CHINA	EACH	47.50	47.50	47.50	46.25	60.00	50.00	40.00
PRIVATE SCHOOL FEE ENGLISH MED. AVG. STND.(CLASS I)	P/MONTH	2854.17	2618.75	712.50	1852.50	1378.57	1800.00	1550.00
PRIVATE SCHOOL FEE ENGLISH MED. AVG. STND (CLASS V)	P/MONTH	2833.33	2650.00	787.50	1802.50	1571.43	1800.00	1650.00
PRIVATE SCHOOL FEE ENGLISH MED. AVG. STND (CLASS VI)	P/MONTH	2850.00	2925.00	812.50	1822.50	1787.50	1875.00	1800.00
PRIVATE SCHOOL FEE ENGLISH MED. AVG. STND (CLASS X)	P/MONTH	3070.83	3275.00	962.50	1927.50	2157.14	2050.00	1850.00
PRIVATE MEDICLE COLLEGE FEE MBBS (1ST YEAR)	P/MONTH	50468.75	50468.75	50468.75	0.00	30208.00	0.00	0.00
PRIVATE ENGINEERING COLLEGE FEE (ISTR YEAR)	P/MONTH	14975.25	14975.25	11011.50	0.00	19550.00	0.00	0.00
GOVT. COLLEGE FEE 1ST. YEAR	MONTH	50.00	195.00	50.00	50.00	60.00	50.00	50.00
GOVT. COLLEGE FEE 4TH. YEAR	MONTH	60.00	225.00	60.00	60.00	70.00	60.00	60.00
GOVT. UNIVERSITY FEE MSC.	MONTH	77.50	1000.00	77.50	80.00	97.79	80.00	115.00
GOVT. MED. COLLEGE FEE MBBS	MONTH	873.00	873.00	873.00	0.00	1250.00	1250.00	0.00
GOVT. ENGG. COLL. FEE I YEAR	MONTH	600.00	600.00	600.00	0.00	750.00	500.00	0.00
COACHING FEE FOR CLASS IX/X	P/MONTH	2750.00	2987.50	1550.00	3000.00	1828.57	1400.00	600.00
COACHING CHARGES FOR CLASS 1ST YEAR/INTER (SCIENCE)	P/MONTH	3250.00	3450.00	2200.00	3500.00	2821.43	2300.00	1200.00
COACHING CHARGES FOR CLASS 1ST YEAR/INTER (COMMERCE)	P/MONTH	2691.67	3062.50	1900.00	3500.00	2792.86	1300.00	1200.00
I.T. TUITION FEES	P/MONTH	2100.00	2100.00	1450.00	3231.25	6066.80	1500.00	4500.00
MBA TUITION FEES	P/MONTH	13955.00	13955.00	7667.00	4500.00	15687.50	0.00	7000.00
BREAD TANDOORI ST. SIZE	EACH	7.50	7.50	6.50	6.00	6.00	6.00	6.00
COOKED MUTTON (AV. HOTEL)	PLATE	155.00	157.50	190.00	155.00	200.71	150.00	120.00
COOKED BEEF (AV. HOTEL)	PLATE	85.83	88.75	75.00	80.00	78.21	80.00	60.00
COOKED DAL (AV. HOTEL)	PLATE	55.83	62.50	47.50	47.50	50.71	40.00	35.00
CHICKEN BIRYANI FULL/DOUBLE	PLATE	115.00	125.00	145.00	100.00	128.93	130.00	110.00
TEA PREPARED (ORDINARY)	CUP	20.00	20.00	20.00	17.50	19.21	20.00	20.00
HAIRCUT CHARGES FOR MEN	P/CUT	86.25	102.50	75.00	55.00	96.43	100.00	60.00
BEAUTY PORL HAIR STYL CHARGE	P/STY.	391.67	475.00	275.00	475.00	228.57	250.00	350.00
SHAVING CHARGES	PER SHV	49.58	60.00	55.00	40.00	46.43	40.00	40.00
LIPSTICK S.MISS/MEDORA	EACH	110.00	110.00	115.00	110.00	120.00	110.00	110.00
NAIL POLISH S.MISS/MEDORA	EACH	115.00	115.00	105.00	115.00	110.00	95.00	60.00
PERFUME MED.SIZE MEDORA/BROACH	EACH	200.00	200.00	200.00	200.00	180.00	170.00	120.00
HAIR-OIL AMLA/CHAMBELI	BOTTLE	100.00	100.00	110.00	100.00	130.00	120.00	110.00
TOILET SOAP LUX 95 GRAMS	EACH	40.38	40.38	40.38	40.38	40.38	40.38	40.38
TOILET SOAP LIFEBOUY 140 GRM	EACH	36.00	36.00	36.00	36.00	36.00	36.00	36.00
TOILET SOAP SAFEGUARD BATH SIZE	EACH	50.00	50.00	50.00	50.00	50.00	48.00	50.00
TOOTHPASTE MACKLINES 70 GRM	EACH	50.00	50.00	50.00	50.00	50.00	50.00	50.00
TOOTHPAST MED SIZE CLGATE 70 GMS	EACH	75.00	75.00	75.00	75.00	60.67	60.67	60.67
TOOTHBRUSH SHEILD A/PLAUQUE	EACH	22.00	22.00	22.00	22.00	35.00	55.00	50.00
TOOTHPOWDER DENTONIC 90 GRM	EACH	28.00	28.00	28.00	28.00	28.00	28.00	25.00
HAIR-COLOUR BEGIN (6 GMS)	EACH	100.00	100.00	100.00	100.00	95.00	100.00	100.00
HAIR COLOUR (KALAKOLA)	BOTTLE	130.00	130.00	130.00	130.00	130.00	120.00	130.00
FACECREAM PONDS (MEDIUM)	EACH	110.00	110.00	110.00	110.00	110.00	110.00	110.00
TALC POWDER VICE ROAY,B.CAT	EACH	135.00	135.00	145.00	135.00	130.00	150.00	135.00
BLADE TREET ORDINARY 10'S	PKT.	30.00	30.00	30.00	30.00	35.00	32.00	40.00
BLADE 7-O-CLOCK STAIN. 5'S	PKT.	35.00	35.00	35.00	35.00	32.00	30.00	35.00
SHAMPOO SUNSILK/PAINTIN 100 ML	BOTTLE	110.00	110.00	110.00	110.00	110.00	110.00	110.00
BEAUTY CREAM (FAIR & LOVELY)	EACH	65.00	65.00	65.00	65.00	99.00	155.00	155.00
HAIR REMOVING CREAM (EU-CREAM)	TUBE	65.00	65.00	65.00	65.00	65.00	65.00	65.00
GEL MEDIUM SIZE	BOTTLE	102.50	107.50	100.00	127.50	65.00	120.00	65.00
DISPOSABLE RAZOR GILLET-II	EACH	37.50	37.50	37.50	40.00	35.00	40.00	43.00
SHAVING CREAM TOUCH-ME/ADM.	EACH	65.00	65.00	65.00	65.00	60.00	60.00	65.00
GOLD TEZABI 24 CT	10 GM.	39574.00	39574.00	39610.00	39610.00	40140.00	39609.00	39780.00
SILVER TEZABI 24 CT	10 GM.	555.00	555.00	540.00	650.00	591.00	600.00	600.00
ARTIFICIAL JEWELLARY SET	SET	1225.00	1275.00	850.00	662.50	957.14	500.00	800.00
WRIST WATCH GENTS CITIZEN (ORIGINAL) ***	EACH	4900.00	4900.00	4900.00	3750.00	6535.71	4250.00	2500.00
WRIST WATCH LADIES CITIZEN (ORIGINAL) ***	EACH	4900.00	4900.00	4900.00	3750.00	7500.00	4250.00	2500.00
WALL CLOCK QUARTZ AV.QLTY	EACH	520.83	550.00	550.00	310.00	725.00	600.00	487.50
SUITCASE REXIN (24"x16"x6")	EACH	1775.00	1775.00	1425.00	850.00	932.14	1050.00	725.00
TRUNK MEDIUM SIZE ***	EACH	2250.00	2243.75	1975.00	1950.00	2246.43	2000.00	1525.00
PURSE LADIES (LEATHER) AVERAGE QUALITY	EACH	529.17	612.50	525.00	437.50	1250.00	712.50	712.50

7.11 Intercity Consumer Prices March, 2015

Description	Unit	Wazira-bad	Sialkot	Faisalabad	Jhang	Multan	Muzaffar-garh	D.G. Khan
WHEAT	10 KG.	336.50	362.50	325.00	335.00	322.50	322.50	337.50
WHEAT FLOUR FINE/SUPERIOR.	KG.	42.00	50.00	39.00	40.00	40.00	40.00	40.00
WHEAT FLOUR AVG. QLTY	KG.	40.00	38.50	35.50	39.00	37.00	37.00	37.00
WHEAT FLOUR BAG	10 KG.	400.00	385.00	355.00	380.00	370.00	370.00	370.00
MAIDA	KG.	50.00	50.00	50.00	45.00	45.50	48.00	50.00
SUJI	KG.	50.00	50.00	50.00	48.00	47.67	48.00	50.00
BESAN AV. QLTY.	KG.	75.00	75.00	67.50	70.00	72.50	82.50	80.00
RICE BASMATI SUP. QLTY.	KG.	90.00	87.50	115.00	105.00	122.50	122.50	110.00
RICE BASMATI 385/386	KG.	70.00	75.00	93.13	65.00	76.67	77.50	80.00
RICE BASMATI BROKEN AV.QLTY	KG.	55.00	60.00	83.75	62.50	72.50	67.50	70.00
RICE IRRI-6 (SINDH/PUNJAB)	KG.	52.50	47.50	65.00	40.00	37.00	37.00	35.00
VERMICELLI	KG.	80.00	65.00	75.00	65.00	80.00	80.00	80.00
BREAD PLAIN MEDIUM SIZE	EACH	40.00	40.00	40.00	40.00	45.00	45.00	45.00
RUSK (PAPAY)	KG.	160.00	140.00	195.00	160.00	208.33	200.00	200.00
BISCUITS-PACKED	PKT	35.00	35.00	35.00	35.00	35.00	35.00	35.00
BISCUIT-BAKERY (LOOSE)	250 GM	100.00	80.00	73.75	65.00	90.00	70.00	80.00
CORNFLAKS FAUJI 225 GM.	PKT	180.00	166.50	171.00	180.00	175.50	175.50	198.00
SAMOSA (VEGATABLE)	EACH	10.00	15.00	19.00	15.00	14.33	13.50	10.00
PASTRY AV.QLTY.	EACH	30.00	25.00	23.75	30.00	35.00	22.50	30.00
PATTIES (VEGATABLES)	EACH	15.00	20.00	23.75	30.00	26.67	25.00	20.00
NIMCO	250 GM	50.00	50.00	67.50	65.00	67.50	67.50	60.00
CHIPS	250 GM	62.50	65.00	66.25	100.00	83.33	82.50	65.00
BEEF WITH BONE AV.QLTY.	KG	280.00	280.00	275.00	260.00	300.00	270.00	275.00
MUTTON AV.QLTY.	KG	550.00	600.00	600.00	550.00	600.00	525.00	625.00
CHICKEN FARM BROILER (LIVE)	KG	113.00	124.00	129.00	120.00	137.50	137.50	130.00
FISH-RAHU MEDIUM SIZE	KG	250.00	270.00	290.00	350.00	270.00	265.00	260.00
MILK FRESH (UNBOILED)	LTR.	70.00	70.00	70.00	60.00	75.00	70.00	70.00
CURD	KG.	80.00	80.00	80.00	70.00	86.67	80.00	85.00
MILK TETRA PACK 1/2 LTR.	PKT.	60.00	60.00	60.00	60.00	60.00	60.00	60.00
LACTOGEN 400 GRAMS	PKT.	430.00	435.00	435.00	425.00	435.00	435.00	435.00
POWDER MILK NIDO 400GM.	PKT	350.00	360.00	350.00	360.00	360.00	360.00	360.00
MILK POWDER LOOSE/PACKED	KG.	450.00	460.00	525.00	400.00	512.50	520.00	640.00
BUTTER LOCAL PACKED	50 GM.	30.00	25.00	32.00	30.00	27.00	27.00	25.00
EGGS FARM	DOZ	90.00	90.00	84.50	85.00	82.50	87.50	100.00
MUSTARD OIL AV.QLTY.	KG.	160.00	150.00	195.00	160.00	172.50	180.00	170.00
COOKING OIL (DALDA)	2.5LTR	545.00	492.50	535.00	500.00	490.00	490.00	520.00
COOKING OIL (PAKWAN) OTHER BRAND SPECIFY	2.5 LTR	485.00	477.50	525.00	500.00	490.00	490.00	520.00
VEGETABLE GHEE TIN	2.5KG.	485.00	477.50	505.00	480.00	485.00	485.00	485.00
VEGETABLE GHEE (LOOSE)	KG.	135.00	140.00	133.25	160.00	155.00	155.00	152.00
DATES AV.QLTY.	KG.	160.00	210.00	190.00	180.00	168.33	180.00	155.00
PISTACHIO AV.QLTY.	50 GM.	125.00	150.00	77.50	60.00	122.50	125.00	120.00
ALMONDS WHOLE AV.QLTY.	KG.	425.00	500.00	475.00	500.00	475.00	430.00	550.00
COCONUT DRY AV.QLTY.	KG.	260.00	280.00	280.00	230.00	300.00	305.00	300.00
RAISINS AV.QLTY.	50 GM.	20.00	20.00	21.25	16.00	19.00	21.00	15.00
GROUNDNUTS (WITH SHELL)	KG.	200.00	200.00	200.00	130.00	170.00	190.00	150.00
MALTA/MOSAMBI	DOZ	140.00	105.00	82.50	110.00	155.00	150.00	120.00
KINNU	DOZ	72.50	55.00	82.50	120.00	107.50	95.00	70.00
APPLE	KG	110.00	75.00	110.00	120.00	155.00	155.00	100.00
ALOO BUKHARA	KG	0.00	0.00	0.00	0.00	0.00	0.00	0.00
POMEGRANATE (ANNAR)	KG	0.00	0.00	0.00	0.00	0.00	0.00	0.00
GRAPES	KG	0.00	0.00	0.00	0.00	0.00	0.00	0.00
BANANAS	DOZ	60.00	62.50	55.00	70.00	82.50	82.50	60.00
MANGO KALMI	KG	0.00	0.00	0.00	0.00	0.00	0.00	0.00
GUAVA	KG	50.00	55.00	70.00	80.00	79.00	62.50	50.00
WATERMELON (TURBOOZ)	KG	0.00	0.00	0.00	0.00	0.00	0.00	0.00
MUSKMELON (KHARBOOZA)	KG	0.00	0.00	0.00	0.00	0.00	0.00	0.00
SWEETMELON (GARMA)	KG	0.00	0.00	0.00	0.00	0.00	0.00	0.00
PULSE MASOOR (WHOLE)	KG.	115.00	120.00	122.50	115.00	119.17	122.50	120.00
PULSE MASOOR (WASHED)	KG.	147.50	120.00	152.50	140.00	137.50	137.50	120.00
PULSE MOONG (WASHED)	KG.	160.00	170.00	177.50	160.00	162.50	165.00	155.00
PULSE MASH (WASHED)	KG.	170.00	175.00	177.50	135.00	162.50	167.50	160.00
PULSE GRAM	KG.	70.00	72.50	72.50	70.00	72.50	80.00	75.00

Contd.

7.11 Intercity Consumer Prices March, 2015

Description	Unit	Wazira-bad	Sialkot	Faisalabad	Jhang	Multan	Muzaffar-garh	D.G. Khan
GRAM WHOLE BLACK AV QLTY.	KG.	70.00	70.00	70.00	66.00	67.50	72.50	70.00
GRAM WHOLE YELLOW AV.QLTY	KG.	100.00	110.00	110.00	80.00	96.67	105.00	90.00
BEANS (LAL LOBIA)	KG.	120.00	140.00	140.00	110.00	180.00	190.00	180.00
POTATOES	KG	20.00	27.50	18.75	17.50	21.67	20.00	22.50
ONION	KG	32.50	40.00	32.50	22.50	29.17	22.50	30.00
TURNIP	KG	20.00	20.00	16.25	17.50	17.50	17.50	20.00
RADISH	KG	25.00	20.00	18.75	10.00	12.83	13.50	20.00
TOMATOES	KG	60.00	60.00	60.00	65.00	57.50	52.50	60.00
CABBAGE	KG	30.00	45.00	23.75	22.50	25.83	22.50	20.00
CAULIFLOWER	KG	60.00	60.00	41.25	40.00	33.33	27.50	30.00
BRINJAL	KG	0.00	0.00	0.00	0.00	0.00	0.00	0.00
PUMPKIN	KG	0.00	0.00	0.00	0.00	0.00	0.00	0.00
BOTTLEGOURD	KG	0.00	0.00	0.00	0.00	0.00	0.00	0.00
LADY FINGER	KG	0.00	0.00	0.00	0.00	0.00	0.00	0.00
PEAS	KG	30.00	30.00	26.25	17.50	30.83	27.50	40.00
SPINACH	KG	0.00	0.00	0.00	0.00	0.00	0.00	0.00
TINDA	KG	0.00	0.00	0.00	0.00	0.00	0.00	0.00
TURAI	KG	0.00	0.00	0.00	0.00	0.00	0.00	0.00
KARAILA	KG	0.00	0.00	0.00	0.00	0.00	0.00	0.00
ARVI	KG	0.00	0.00	0.00	0.00	0.00	0.00	0.00
CHILLIES GREEN	KG	100.00	120.00	140.00	130.00	125.00	125.00	140.00
CARROT	KG	25.00	30.00	28.75	17.50	22.50	22.50	30.00
CUCUMBER (KHEERA)	KG	40.00	40.00	31.25	37.50	27.50	27.50	40.00
LEMON	250GM	20.00	25.00	21.25	22.50	29.17	22.50	40.00
SUGAR REFINED	KG.	55.00	54.50	53.50	55.00	52.50	52.50	52.00
GUR AV.QLTY	KG.	80.00	90.00	75.00	75.00	67.50	72.50	70.00
HONEY LANGANESE 500 GM.	BOTTLE	780.00	692.00	820.00	840.00	850.00	850.00	925.00
MILO 200 GM.	BOTTLE	173.33	222.00	210.00	166.66	200.00	200.00	250.00
CUSTARD POWDER RAFHAN 300 GM.	PKT	75.00	75.00	75.00	75.00	75.00	75.00	75.00
TOFFEE (HILAL)	EACH	1.00	1.00	2.00	2.00	1.00	1.00	1.00
CHOWKELATE CANDY (SMALL SIZE)	EACH	5.00	5.00	5.00	5.00	5.00	5.00	5.00
SWEETMEAT (MIXED)	KG	280.00	250.00	255.00	240.00	291.67	280.00	290.00
ICE CREAM WALLS	CUP.	40.00	40.00	40.00	40.00	40.00	40.00	40.00
ICE	KG	5.00	10.00	10.00	3.00	4.00	3.50	6.00
JAM AHMED/MITCHELLES	BOTTLE	130.00	125.00	130.00	130.00	130.00	130.00	140.00
SQUASH-MITCHELLES	BOTTLE	145.00	135.00	150.00	140.00	150.00	150.00	150.00
ROOH AFZA	BOTTLE	150.00	150.00	150.00	150.00	150.00	150.00	145.00
JAM-E-SHIREEN	BOTTLE	155.00	150.00	150.00	150.00	150.00	150.00	150.00
SAUNF	50 GM	20.00	17.50	15.75	15.00	15.67	19.00	10.00
CINAMON LOOSE AV. QLTY	50 GM.	30.00	20.00	25.00	30.00	20.33	21.00	20.00
CUMINSEED WHITE NATIONAL	50 GM.	52.00	52.00	54.00	55.00	52.00	52.00	52.00
PEPPER BLACK NATIONAL	50 GM.	96.00	96.00	96.00	96.00	96.00	96.00	96.00
CLOVES LOOSE AV.QLTY	50 GM.	100.00	95.00	98.25	80.00	97.50	92.50	80.00
CARDAMOM LARGE LOOSE AV.QLTY	50 GM.	180.00	105.00	102.50	160.00	179.17	170.00	160.00
CARDAMOM SMALL AV.QLTY	50 GM.	100.00	95.00	77.50	100.00	82.50	87.50	70.00
SALT-POWDERED (LAHORI) LOOSE	KG.	10.00	10.00	9.00	6.00	9.00	9.00	10.00
SALT POWDERED (NATIONAL/SHAN)	PKT	25.00	25.00	25.00	25.00	25.00	25.00	25.00
CHILLIES POWD.NATIONAL 200GM	PKT	105.00	105.00	105.00	105.00	105.00	105.00	105.00
CHILLIES POWDER LOOS	KG.	260.00	260.00	270.00	250.00	245.00	245.00	220.00
CORRIANDER SEED POWD.NATIONAL	PKT	88.00	78.00	88.00	95.00	88.00	88.00	78.00
CORRIANDER SEED (LOOSE)	KG.	260.00	260.00	270.00	280.00	273.33	270.00	240.00
TURMERIC POWD.NATIONAL 50GM	PKT.	35.00	35.00	35.00	35.00	35.00	35.00	35.00
CURRY POWD. NATIONAL 200 GM	PKT.	87.00	87.00	87.00	87.00	87.00	87.00	87.00
TOMATO KETCHUP AHMED/MITCHL	BOTTLE	90.00	85.00	90.00	90.00	95.00	95.00	80.00
PICKLES AHMED/MITCHELLES	BOTTLE	95.00	100.00	120.00	105.00	110.00	110.00	95.00
VINEGAR SYNTHETIC (SIRKA)	BOTTLE	70.00	80.00	95.00	85.00	82.00	82.00	80.00
GARLIC	KG	130.00	140.00	124.45	145.00	137.50	135.00	140.00
GINGER	KG	160.00	180.00	170.00	180.00	135.00	137.50	200.00
TAPAL DANEDAR TEA 200GM PACKET	PKT	126.32	129.47	129.47	129.47	129.47	129.47	129.47
TEA LIPTON YELLOW LABEL 200GM.	PKT.	138.95	138.95	133.69	131.58	138.95	138.95	138.95
TEA LOOSE KENYA AV.QLTY 250GM.	PKT.	125.00	130.00	145.75	130.00	115.83	120.00	122.50
COFFEE-NESCAFE 75 GM.	BOTTLE	340.00	295.00	360.00	340.00	320.00	320.00	350.00

Contd.

7.11 Intercity Consumer Prices March, 2015

Description	Unit	Wazira-bad	Sialkot	Faisalabad	Jhang	Multan	Muzaffar-garh	D.G. Khan
COLD DRINK (STANDARD SIZ)	BOTTLE	20.00	20.00	25.00	22.00	20.00	20.00	25.00
FRUIT JUICE TETRA PACK	PKT.	25.00	15.00	20.00	18.00	18.00	18.00	15.00
MINERAL WATER NESTLE 1.5 LTR	BOTTLE	45.00	47.50	45.00	50.00	47.00	47.00	50.00
CIGARETTES K-2 10'S **	PKT	45.00	50.00	45.00	50.00	43.00	43.00	43.00
CIGARETTES CAPSTAN 10'S **	PKT	50.00	50.00	50.00	50.00	47.00	47.00	47.00
CIGARETTES GOLD LEAF 20'S	PKT	100.00	100.00	100.00	100.00	96.00	96.00	96.00
CIGARETTES MORVEN GOLD 20'S	PKT	50.00	50.00	50.00	50.00	47.00	47.00	47.00
BETEL LEAVES	50GM.	50.00	70.00	72.50	60.00	50.00	55.00	60.00
BETEL NUTS	KG.	300.00	400.00	380.00	380.00	255.00	255.00	225.00
LONG CLOTH 57" GUL AHMED/AL-KARAM	METER	150.00	135.00	237.50	350.00	250.00	250.00	237.50
SHIRTING AV.QLTY.	METER	140.00	175.00	125.00	300.00	210.00	190.00	175.00
PANT CLOTH W & WEAR AV.QLTY	METER	312.50	215.00	475.00	400.00	342.50	342.50	325.00
LAWN PRINTED GUL AHMED/AL-KARAM	METER	197.50	177.50	240.00	360.00	290.00	270.00	237.50
GEORGETTE AV.QLTY	METER	115.00	130.00	160.00	350.00	108.00	115.00	125.00
LINEN AV.QLTY ***	METER	100.00	140.00	140.00	250.00	250.00	225.00	137.50
HEAVY WT SUITING LAWERNCPUR AVG QLTY	METER	1050.00	925.00	1375.00	1700.00	1200.00	1200.00	1700.00
HEAVY WT SUITING LAWERNCPUR SUP QLTY	METER	2350.00	950.00	1525.00	2000.00	1950.00	1950.00	1950.00
TROPICAL SUITING LAW.PUR	METER	925.00	800.00	1100.00	1700.00	1200.00	1200.00	1100.00
PANT BOY 24"/26" LENGTH.	EACH	625.00	380.00	400.00	550.00	380.00	365.00	550.00
SHIRT BOY 24"/26" LENGTH	EACH	425.00	355.00	277.50	450.00	310.00	290.00	425.00
SCHOOL UNI. PANT,SHIRT BOYS	SUIT	1000.00	625.00	475.00	700.00	573.33	525.00	650.00
SCHOOL UNI. KAMEEZ,SHAL.BOYS	SUIT	1000.00	625.00	475.00	750.00	518.00	675.00	750.00
SCHOOL UNI. KAMEEZ,SHAL.GIRL	SUIT	900.00	575.00	562.50	700.00	516.67	675.00	750.00
FROCK W/WEAR GIRLS	EACH	875.00	625.00	675.00	1200.00	1433.33	1650.00	900.00
AWAMI-SUIT W & W(BOY) 24"/26	SUIT	1050.00	825.00	556.25	1100.00	775.00	775.00	1100.00
AWAMI-SUIT W&W (GENTS)AV.QLTY	SUIT	1050.00	950.00	837.50	1350.00	985.00	1275.00	1600.00
PULLOVER GENTS OXFORD/BON.	EACH	3050.00	3000.00	3100.00	3280.00	3250.00	2800.00	2600.00
PULLOVER LADIES OXFORD/BON.	EACH	2850.00	3000.00	2500.00	2300.00	2990.00	2600.00	2500.00
PULLOVER (GENTS) OTHERS A.QTY	EACH	550.00	650.00	687.50	700.00	1012.50	975.00	500.00
SECOND-HAND COAT FOR MEN	EACH	475.00	500.00	425.00	600.00	425.00	375.00	200.00
SECONDHAND SWEETER FOR MEN DUP QLTY	EACH	525.00	300.00	225.00	200.00	237.50	135.00	50.00
SECONDHAND WINTER JACKET	EACH	575.00	350.00	425.00	600.00	315.00	225.00	150.00
UNDERWEAR AV.QLTY MEDIUM SIZE	EACH	150.00	100.00	75.00	120.00	153.33	145.00	135.00
VEST FOR MEN AV.QLTY.	EACH	105.00	112.50	110.00	130.00	140.00	155.00	110.00
VEST/SHAMEEZ (WOMEN) AVG. QLTY	EACH	130.00	125.00	112.50	180.00	158.00	135.00	155.00
SOCKS NYLON (PAKISTANI)	PAIR	90.00	65.00	65.00	70.00	92.50	82.50	90.00
BRASSIER AV.QLTY.	EACH	127.50	175.00	112.50	220.00	149.17	87.50	135.00
BRASSIER SUP QLTY	EACH	270.00	462.50	340.00	595.00	336.67	210.00	350.00
DOPATTA GEORGETTE AV.QLTY.	EACH	235.00	275.00	231.25	400.00	226.67	210.00	250.00
DOPATTA COTTON AV GLTY	EACH	180.00	225.00	171.25	220.00	210.00	205.00	250.00
CHADDAR (W/WEAR) (2x2.5 MTR)	EACH	312.50	275.00	331.25	500.00	375.00	475.00	450.00
LUNGI/DHOTI(COTTON) AVG. QLTY	EACH	250.00	195.00	262.50	350.00	228.33	265.00	325.00
HANDKERCHIEF AVG. QLTY PAK	EACH	40.00	35.00	35.00	50.00	40.00	42.50	50.00
HANDKERCHIEF SUP. QLTY PAK	EACH	60.00	50.00	55.00	80.00	52.50	57.50	72.50
GLOVES AV QLTY	PAIR	70.00	85.00	77.50	120.00	96.67	110.00	160.00
AZARBAND COTTON AVG. QLTY	EACH	25.00	10.00	13.50	15.00	13.00	13.50	20.00
SEWING THREAD/REEL(ASLI PARI)	EACH	6.00	5.00	5.50	7.00	7.00	10.00	5.00
WASHING CHARGES PAINT & SHIRT	SUIT	150.00	150.00	65.00	100.00	115.00	105.00	70.00
DRY CLEANING SUIT COAT PANT	SUIT	400.00	400.00	307.50	300.00	283.00	262.50	250.00
WASHING CH. (KAMIZ-SHALWAR)	PAIR	90.00	100.00	65.00	77.50	77.00	80.00	60.00
TAILORING SHIRT	EACH	375.00	325.00	300.00	350.00	358.33	300.00	325.00
TAILORING CHARGES PANT (MEN)	EACH	600.00	625.00	450.00	600.00	470.00	475.00	750.00
TAILORING COAT-PANT SUIT	SUIT	3200.00	3250.00	3750.00	3600.00	3450.00	3350.00	3250.00
TAILORING AWAMI-SUIT (MALE)	SUIT	500.00	475.00	550.00	500.00	575.00	475.00	550.00
TAILORING SUIT FEMALE	SUIT	400.00	500.00	375.00	500.00	335.00	350.00	500.00
GENTS SHOES PAUL BATA	PAIR	1199.00	1199.00	1199.00	1199.00	1199.00	1199.00	1199.00
GENTS SANDAL BATA	PAIR	699.00	699.00	699.00	699.00	699.00	699.00	699.00
GENTS SPOUNG CHAPPAL BATA	PAIR	179.00	179.00	179.00	179.00	179.00	179.00	179.00
LADIES SANDAL BATA	PAIR	499.00	499.00	499.00	499.00	499.00	499.00	499.00
LADIES SPOUNG CHAPPAL BATA	PAIR	179.00	179.00	179.00	179.00	179.00	179.00	179.00
CHILD SHOE POWER LITE BATA	PAIR	599.00	599.00	599.00	599.00	599.00	599.00	599.00
GENTS SHOE, ART 1109 SERVICE	PAIR	999.00	999.00	999.00	999.00	999.00	999.00	999.00

Contd.

7.11 Intercity Consumer Prices March, 2015

Description	Unit	Wazira-bad	Sialkot	Faisalabad	Jhang	Multan	Muzaffargarh	D.G. Khan
NYLON JOGGER 27 SIZE 2-5 ***	PAIR	1299.00	1299.00	1299.00	1299.00	1299.00	1299.00	1299.00
CHINA FOOT WEAR AV. QLTY (MALE) *	PAIR	650.00	475.00	525.00	900.00	516.67	525.00	450.00
CHINA FOOT WEAR AV. QLTY (FEMALE) *	PAIR	500.00	325.00	325.00	800.00	325.00	325.00	325.00
CHINA FOOT WEAR AV. QLTY (CHILDREN) *	PAIR	400.00	325.00	250.00	500.00	275.00	225.00	275.00
SHOE REPAIR HALF SOLE	PAIR	120.00	60.00	130.00	125.00	126.67	72.50	75.00
SHOES POLISH CHARGES AVERAGE SHOP	PAIR	15.00	10.00	17.50	20.00	17.50	17.50	20.00
HOUSE RENT (combined)	MONTH	3051.00	5803.00	5422.00	4260.00	6267.00	4442.00	3814.00
rent 2	pm	3051.00	5803.00	5422.00	4260.00	6267.00	4442.00	3814.00
RENT3	PM	3051.00	5803.00	5422.00	4260.00	6267.00	4442.00	3814.00
RENT4	PM	3051.00	5803.00	5422.00	4260.00	6267.00	4442.00	3814.00
RENT5	PM	3051.00	5803.00	5422.00	4260.00	6267.00	4442.00	3814.00
RENT6	PM	3051.00	5803.00	5422.00	4260.00	6267.00	4442.00	3814.00
SYNTHETIC ENEMAL ROBIALAC BALTI 3.64 LTR.	EACH	1790.00	2093.00	1720.00	1950.00	2088.00	2088.00	1600.00
SYNTHETIC ENEMAL ICI BALTI 3.64 LTR.	EACH	2138.00	2080.00	1860.00	1950.00	2166.00	2166.00	1749.00
CEMENT (LOCAL) SPECIFY BRAND NAME	BAG	500.00	510.00	506.00	520.00	500.00	505.00	500.00
BRICKS (NEW) IST CLASS	P/1000	8000.00	8000.00	6300.00	6000.00	5733.33	5000.00	4900.00
CEMENT BLOCKS (6"x8"x12")	P/100	0.00	0.00	0.00	0.00	0.00	0.00	0.00
BAJREE	100CFT	5000.00	5350.00	5000.00	3600.00	4800.00	3000.00	2500.00
SAND (BLACK PIT SAND)	K100CFT	2000.00	3000.00	2750.00	2300.00	2000.00	1600.00	1800.00
TIMBER SHESHAM LOG IST QUALITY	cubmt.	52111.00	39500.00	63558.00	42377.00	77680.00	56500.00	52900.00
IRON BAR (M.S. BAR) 1/2"	P/TON	73000.00	73000.00	75000.00	73000.00	75500.00	71500.00	73000.00
CARPENTER WAGE RATE	P/DAY	700.00	725.00	600.00	800.00	800.00	725.00	800.00
MASON (RAJ) WAGE RATE	P/DAY	800.00	950.00	800.00	800.00	775.00	700.00	800.00
UNSKILLED LABOUR WAGE RATE	P/DAY	450.00	500.00	475.00	400.00	450.00	400.00	400.00
PLUMBER WAGE RSTE	P/DAY	700.00	0.00	625.00	800.00	800.00	700.00	800.00
ELECTICIAN WAGE RATE PER DAY **	P/DAY	700.00	0.00	0.00	800.00	0.00	0.00	0.00
ELECTICIAN WAGE RATE PER POINT **	P/PNT	150.00	127.50	115.00	85.00	95.00	80.00	70.00
WATER CHARGES PER HOUSE	P/MONTH	70.00	100.00	128.75	60.00	100.00	0.00	75.00
ELECT.CHARGES UPTO 50 UNITS	P/UNIT	2.00	2.00	2.00	2.00	2.00	2.00	2.00
ELECT.CHARGES 01 - 100 UNIT	P/UNIT	5.79	5.79	5.79	5.79	5.79	5.79	5.79
ELECT.CHARGES 101 - 300 UNIT	P/UNIT	9.90	9.90	9.90	9.90	9.90	9.90	9.90
ELECT.CHARGES 301 - 1000 UNIT	P/UNIT	15.63	15.63	15.63	15.63	15.63	15.63	15.63
ELECT.CHARGES ABOVE 1000 UNIT	P/UNIT	17.71	17.71	17.71	17.71	17.71	17.71	17.71
ELEC	PM	10.21	10.21	10.21	10.21	10.21	10.21	10.21
GAS CHRg upto 3.3719 MMBUT	MMBTU	124.18	124.18	124.18	124.18	124.18	124.18	124.18
GAS CHRg 3.3719 - 6.7438 MMBUT	MMBTU	248.37	248.37	248.37	248.37	248.37	248.37	248.37
GAS CHRg 6.7438 - 10.1157 MMBUT	MMBTU	248.37	248.37	248.37	248.37	248.37	248.37	248.37
GAS CHRg10.1157 - 13.4876 MMBUT	MMBTU	620.91	620.91	620.91	620.91	620.91	620.91	620.91
GAS	PM	620.91	620.91	620.91	620.91	620.91	620.91	620.91
GAS	PM	372.55	372.55	372.55	372.55	372.55	372.55	372.55
KEROSENE OIL	LTR	80.00	90.00	76.90	90.00	80.00	80.00	80.00
FIREWOOD WHOLE	40 KG.	600.00	675.00	600.00	550.00	545.00	525.00	500.00
CHAIR SHESHAM WOOD WITH ARMS **	EACH	2200.00	1850.00	1450.00	2000.00	1550.00	1550.00	1500.00
CHAIR PLASTIC (CHAIRMAN) AVERAGE QUALITY	EACH	500.00	550.00	725.00	725.00	675.00	650.00	575.00
TABLE SHESHAM WOOD (4X2X5") ***	EACH	10250.00	6500.00	4750.00	3500.00	4430.00	4500.00	3000.00
SOFASET WOODEN WITH FOAM SEAT **	SET	20000.00	12500.00	17500.00	18000.00	13500.00	12250.00	16000.00
COT IRON (WITH NIWAR)AV.QLTY.	EACH	1700.00	1750.00	1900.00	2200.00	1850.00	1750.00	1550.00
ALMIRAH (STEEL) 6'X3' 20 GUAGE	EACH	9000.00	8450.00	9750.00	8000.00	7000.00	7000.00	9000.00
DINNING TABLE 6 CHAIRS A.QLTY	SET	24000.00	13100.00	17500.00	25000.00	18250.00	17500.00	19500.00
SINGLE BED WITHOUT FOAM MED.	EACH	9000.00	5500.00	4350.00	8000.00	5625.00	4900.00	4750.00
MATRESS SINGLE(4"THICK)	EACH	5200.00	3900.00	4970.00	5240.00	5200.00	5200.00	5500.00
FARSHI DARI 12'X9' AV.QLTY	EACH	925.00	975.00	1125.00	2500.00	1200.00	1300.00	1000.00
DARI COTTON (6"x2 1/2") AV.QL	EACH	450.00	400.00	512.50	475.00	450.00	600.00	400.00
CARPET PLAIN AV. QLTY	SQFT.	41.00	35.00	57.50	35.00	31.83	30.00	25.00
QUILT (LIHAF) 3 KG. COTTON	EACH	1050.00	775.00	1000.00	1200.00	956.25	725.00	500.00
BLANKET (90" x 54")	EACH	2500.00	2450.00	4750.00	4200.00	3750.00	3750.00	2500.00
BEDSHEET SINGLE BED SUP.QLTY	EACH	375.00	360.00	825.00	700.00	633.33	525.00	650.00
BED SHEET DOUBLE WITH TWO PILLOW COVERS SUP QLTY	SET	800.00	1100.00	1625.00	1200.00	1258.33	1150.00	1100.00
TOWEL(3'x2') AV. QALTY	EACH	175.00	105.00	180.00	250.00	242.00	235.00	200.00
CEILING FAN 48" SUPER QLTY **	EACH	2400.00	2400.00	2895.00	2850.00	3295.00	3095.00	3095.00
PEDESTAL FAN 22" SUPER QLTY	EACH	3500.00	3300.00	4500.00	4200.00	5150.00	4750.00	4600.00
REFG. DAWLENCE 10 CFT. D.DOOR	EACH	29500.00	34500.00	29400.00	29800.00	29700.00	29400.00	31500.00

Contd.

7.11 Intercity Consumer Prices March, 2015

Description	Unit	Wazira-bad	Sialkot	Faisalabad	Jhang	Multan	Muzaffar-garh	D.G. Khan
D-FREEZER WAVES 8 CFT.	EACH	29200.00	28400.00	28000.00	30800.00	30400.00	30400.00	27000.00
AIRCONDITIONER 1.5 TON PEL	EACH	40000.00	30000.00	41000.00	41500.00	40000.00	40000.00	42000.00
SPLIT AIR CONDITIONER 1.5 TON (SPECIFY BRAND NAME)	EACH	41000.00	41000.00	44000.00	48000.00	48400.00	48400.00	49500.00
AIRCOOLER SUPER ASIA	EACH	11500.00	10000.00	12000.00	13500.00	13000.00	13000.00	14500.00
WASHING MACHINE SINGER	EACH	15600.00	15600.00	15900.00	15450.00	15600.00	15600.00	15650.00
SEWING MACHINE(SINGER)	EACH	5860.00	5895.00	5860.00	5800.00	5860.00	6420.00	6695.00
GIZER LARGE SIZE 30 GALLON CAPACITY SUP QLTY	EACH	19400.00	13750.00	19500.00	22500.00	22400.00	22400.00	22900.00
GAS BURNER DOUBLE SPFY.BRAND	EACH	1350.00	1250.00	1550.00	2000.00	1475.00	1550.00	1300.00
ELECT. IRON PHILIPS MDL.1120	EACH	2200.00	1450.00	1780.00	1500.00	2200.00	1600.00	2100.00
ELECTRIC JUICER FOR APPLE	EACH	4200.00	6000.00	5750.00	7875.00	8400.00	8200.00	4000.00
S.STEEL DEGHCHI MEDIUM SIZE ***	EACH	650.00	430.00	575.00	400.00	767.50	400.00	350.00
ALUMINIUM COOKING PAN (DEGCHI) MED SIZE	EACH	480.00	460.00	475.00	550.00	296.25	285.00	350.00
NON STICK COOKING PAN (DEGCHI) SUP. QLTY	EACH	1500.00	675.00	1100.00	800.00	765.71	650.00	800.00
FRYING PAN STEEL AVG. QLTY MED. SIZE	EACH	500.00	310.00	312.50	400.00	295.00	195.00	375.00
TAWA IORN (MEDIUM SIZE) AVG. QLTY	EACH	275.00	275.00	225.00	275.00	192.50	190.00	200.00
S.STEEL PLATE A.QLTY.(M.SIZE)	EACH	82.50	67.50	57.50	80.00	75.00	55.00	60.00
TABLE SPOON S.STEEL SUP.QLTY.	DOZEN	350.00	305.00	375.00	350.00	275.83	245.00	350.00
WATER SET JUG+6 GLASSES (OMROC)	SET	350.00	737.50	725.00	450.00	450.00	475.00	400.00
TEA SET PAK. CHINAWARE 21 PCS.	SET	1600.00	1025.00	1500.00	2000.00	1637.50	1875.00	2000.00
DINNER SET PLASTIC 72 PIECES SUPERIOR QLTY	SET	5500.00	2750.00	8250.00	4500.00	4675.00	4750.00	6000.00
HOTPOT SET PLASTIC 3 PCS.	SET	825.00	825.00	1212.50	1350.00	1275.00	1050.00	1600.00
BUCKET(BALTI) PLASTIC MED.SIZ	EACH	250.00	205.00	325.00	300.00	290.00	255.00	350.00
LOTA PLASTIC (MED SIZE) AVERAGE QUALITY	EACH	40.00	35.00	40.00	50.00	46.67	55.00	60.00
PRESURE COOKER 4 LTR.	EACH	1750.00	912.50	1250.00	1620.00	1650.00	1650.00	1450.00
WATER COOLER 9/10 LTR.PLASTIC ***	EACH	612.50	400.00	675.00	900.00	513.00	525.00	600.00
THERMOS STARVAC 1 LTR	EACH	500.00	600.00	431.25	450.00	425.00	425.00	500.00
BULB PHILIPS 100-WATTS	EACH	30.00	25.00	25.00	30.00	30.00	30.00	30.00
TUBE LIGHT PHILIPS 40 WATTS	EACH	100.00	95.00	97.50	95.00	100.00	100.00	95.00
ELECTRIC BLUBS "0" WATTE LOCAL	EACH	18.00	20.00	20.00	20.00	20.00	20.00	20.00
ELECTRIC BLUB ENERGY SAVER 14 WATTS	EACH	160.00	155.00	162.50	140.00	165.00	165.00	165.00
WASHING SOAP 250 GMS SPECIFY BRAND NAME	EACH	38.00	20.00	25.00	20.00	22.00	20.00	25.00
SURF EXCEL 400 GMS POLY BAG	EACH	125.00	125.00	125.00	125.00	125.00	125.00	125.00
WASHING POWDER 1000 GRM	EACH	185.00	185.00	185.00	185.00	185.00	185.00	185.00
WASHING POWDER (WHEEL/ BONUS) 100 GRAMS	EACH	95.00	95.00	95.00	95.00	95.00	95.00	95.00
CLEANSER POWDER VIM 1000 GM	PKT.	77.78	70.00	72.22	72.22	72.22	72.22	72.22
FINIS 500 ML	BOTTLE	193.75	193.75	185.00	185.00	185.00	185.00	195.00
PHNYLE TYPHONE/FINIS/CARRANITE 3 LITRES	BOTTLE	130.00	120.00	145.00	169.09	150.00	150.00	169.09
HARPIC	BOTTLE	135.00	135.00	135.00	135.00	145.00	145.00	145.00
BOOT POLISH CHERRY/KIWI 50ML	EACH	111.11	100.00	100.00	100.00	111.11	111.11	100.00
ROBIN BLUE (35 GRAMS)	PKT.	45.00	45.00	45.00	45.00	50.00	50.00	50.00
TISSU PAPER PERFUMED 100 PCS.	PKT	95.00	90.00	95.00	90.00	99.00	99.00	99.00
TOILET PAPER ROLL (R.PETEL)	P/ROLL	38.00	38.00	38.00	38.00	38.00	38.00	38.00
BOOT POLISH LIQUID CHEERY BLOSSOM KIWI 75 ML	BOTTLE	150.00	125.00	140.00	145.00	140.00	140.00	150.00
MATCH BOX SMALL	EACH	1.00	2.00	1.50	2.00	1.50	1.50	2.00
DRY CELL 1.5 VOLT(LOCAL)	EACH	19.00	15.00	25.00	25.00	25.00	25.00	25.00
HAND STITCHING NEEDLE M.SIZE	PACKET	5.00	10.00	9.00	10.00	10.00	10.00	7.00
SEWING MACHINE NEEDLE (SINGER)	EACH	6.00	8.00	7.00	6.00	8.60	8.60	5.00
HOUSEHOLD SERVANT FEMALE P/T	P/MNTH	1500.00	1050.00	2250.00	2200.00	1500.00	1200.00	1350.00
MARRIAGE HALL WITH FURNITURE	P/HEAD	105.00	77.50	130.00	150.00	84.17	72.50	110.00
SEPTRAN TABLETS	10TAB.	16.00	16.00	15.00	16.00	16.00	16.00	16.10
BRUFEN TABS 200-MG.	10TAB.	10.00	10.00	10.00	10.00	10.00	10.00	10.00
PANADOL TAB. EXTRA/PLAIN	10TAB.	10.00	10.00	10.00	10.00	10.00	10.00	10.00
DISPRIN TAB.	10TAB.	10.00	10.00	10.00	10.00	10.00	10.00	10.00
TRISIL TAB.	10 TAB	10.00	10.00	10.00	10.00	10.00	10.00	10.00
FLAGYL TAB. 200 MG.	10TAB.	10.00	10.00	10.00	10.00	10.00	10.00	10.00
VENTOLIN TAB. 2MG.	10TAB.	9.00	9.00	9.00	9.00	9.00	9.00	9.00
DAONIL TAB. 5 MG.	10TAB.	17.00	17.00	17.00	17.00	17.00	17.00	17.00
ENTOX TAB.	10TAB.	10.00	10.00	10.00	10.00	10.00	10.00	10.00
RENITEC TAB. 5 MG.	10TAB.	59.00	59.00	59.00	59.00	59.00	59.00	59.00
CAC. 1000 TAB	BOTTLE	122.00	122.00	122.00	122.00	122.00	122.00	122.00
AMOXIL CAPSOLE 250 MG.S	10CAP.	36.00	36.00	36.00	36.00	36.00	36.00	36.00
CALCIUM SYRUP SANDOZ	BOTTLE	64.00	64.00	64.00	64.00	64.00	64.00	64.00

Contd.

7.11 Intercity Consumer Prices March, 2015

Description	Unit	Wazira-bad	Sialkot	Faisalabad	Jhang	Multan	Muzaffar-garh	D.G. Khan
LEDERPLEX SYRUP	BOTTLE	35.00	35.00	35.00	35.00	35.00	35.00	35.00
SANCOS SYRUP (50 ML.)	BOTTLE	30.00	30.00	30.00	30.00	30.00	30.00	30.00
PHENERGAN SYRUP 120 ML.	BOTTLE	33.00	33.00	33.00	33.00	33.00	33.00	33.00
CALPOL SYRUP 60 ML.	BOTTLE	28.00	28.00	28.00	28.00	28.00	28.00	28.00
HYDRYLLIN SYRUP 120 ML.	BOTTLE	65.00	65.00	65.00	65.00	65.00	65.00	65.00
POLYFAX EYE OINTMENT	TUBE	21.00	21.00	21.00	21.00	21.00	21.00	21.00
BETNESOL EYE DROPS	BOTTLE	33.89	33.89	33.89	33.89	33.89	33.89	33.89
EAR DROPS (CARDISPORINE) ***	BOTTLE	21.00	21.00	21.00	21.00	21.00	21.00	21.00
BETNOVATE-N OINTMENT 5 GMS	TUBE	16.00	16.00	16.00	16.00	16.00	16.00	16.00
BURNOL CREAM 30 GRM	TUBE	16.00	16.00	16.00	16.00	16.00	16.00	16.00
VICKS VAPORUB/BALM	BOTTLE	36.00	36.00	36.00	36.00	36.00	36.00	36.00
GLYCRINE SMALL BOTTLE	BOTTLE	17.00	17.50	20.00	30.00	20.00	20.00	20.00
JOUHAR JOSHANDA	PKT.	8.00	8.00	8.00	8.00	8.00	8.00	8.00
GALXOS-D (450 GRMS)	PKT.	157.50	151.88	168.75	168.75	168.75	168.75	157.50
GRIPE-WATER WOODWARDS	BOTTLE	55.00	55.00	50.00	55.00	55.00	55.00	50.00
SANIPLAST ONE PUTTY	EACH	2.00	1.40	2.00	2.00	1.40	1.40	1.40
O.R.S. (NIMCOL)	PKT.	17.00	15.00	17.00	15.00	17.00	17.00	17.00
DETTOL (MEDIUM)	BOTTLE	46.80	46.80	46.80	46.80	46.80	46.80	46.80
COTTON BANDAGE 2" - 4"	EACH	5.00	5.00	7.50	8.25	7.00	10.00	7.00
THERMOMETER CHINA	EACH	30.00	40.00	42.50	35.00	42.50	57.50	40.00
DOCTOR (MBBS) CLINIC FEE	P/PAT.	100.00	100.00	90.00	300.00	100.00	100.00	100.00
URINE TEST (DR) CHARGES	P/TEST	100.00	150.00	55.00	60.00	75.00	55.00	100.00
BLOOD TEST (CP) CHARGES	P/TEST	300.00	350.00	225.00	200.00	290.00	225.00	350.00
SUGAR TEST (RANDOM/FASTING BOTH) CHARGES	P/TEST	200.00	200.00	180.00	120.00	122.50	100.00	140.00
ECG CHARGES	P/TEST	200.00	150.00	200.00	200.00	300.00	125.00	275.00
X-RAY (CHEST) CHARGES	P/X-RAY	300.00	200.00	350.00	400.00	250.00	200.00	375.00
CAR SUZUKI 800 CC (W/O. A/C)	EACH	0.00	625000.00	652800.00	640000.00	655400.00	0.00	651800.00
CAR SUZUKI 1000 CC	EACH	0.00	1078300.00	1092800.00	1059000.00	1082800.00	0.00	1077300.00
CAR TOYOTA 1300 CC	EACH	0.00	1561500.00	1520500.00	1770500.00	1645500.00	0.00	1686000.00
CAR HONDA CIVIC	EACH	0.00	2027500.00	0.00	1700000.00	2072000.00	0.00	0.00
MOTORCYCLE HONDA CD-70.	EACH	69900.00	69900.00	69900.00	69900.00	69900.00	69900.00	69900.00
MOTORCYCLE YAMAHA 100CC.	EACH	79300.00	79300.00	79300.00	79300.00	80000.00	80000.00	79300.00
MOTOR CYCLE HERO 70 CC	EACH	42500.00	45000.00	47500.00	44500.00	47500.00	0.00	45000.00
BICYCLE WITH TYRES & TUBES	EACH	7000.00	7300.00	7600.00	8200.00	7500.00	7500.00	7750.00
TYRE CAR WITH TUBE GENERAL	EACH	3000.00	3000.00	3650.00	4300.00	2800.00	2900.00	2800.00
TYRE MOTOR CYCLE WITHOUT TUBE	EACH	1200.00	1120.00	1250.00	1250.00	970.00	990.00	850.00
TYRE CYCLE SPECIFY BRAND NAME	EACH	330.00	375.00	425.00	360.00	365.00	370.00	320.00
TYRE CAR W/O TUBE	EACH	2700.00	2900.00	3600.00	4000.00	2800.00	0.00	2800.00
PETROL SUPER	LITRE	70.29	70.29	70.29	70.29	70.29	70.29	70.29
HIGH SPEED DIESEL HSD	LITRE	80.61	80.61	80.61	80.61	80.61	80.61	80.61
CNG	K.G.	71.50	71.50	71.50	0.00	71.50	71.50	0.00
GAS CYLINDER STAND. SIZE	EACH	1100.00	1100.00	1075.00	1200.00	1100.00	1150.00	1050.00
MOTOR CYCLE SERVICE CHARGES	EACH	280.00	175.00	225.00	270.00	230.00	240.00	200.00
CAR SERVICE CHARGES	EACH	250.00	375.00	300.00	250.00	275.00	225.00	225.00
TYRE PUNCTURE CHARGES	EACH	50.00	75.00	70.00	50.00	70.00	65.00	30.00
CYCLE OVERHAULING CHARGES	EACH	200.00	337.50	275.00	400.00	281.00	290.00	275.00
CAR TAX FOR 800CC TO 1300CC	YEARLY	2650.00	2650.00	2650.00	2650.00	2650.00	2650.00	2650.00
TRAIN FARE ECO. 1-100 KM.	P/KM.	0.68	0.68	0.68	0.68	0.68	0.68	0.68
TRAIN FARE ECO. 101-500 KM.	P/KM.	0.98	0.98	0.98	0.98	0.98	0.98	0.98
TRAIN FARE ECO. > 500 KM.	P/KM.	0.89	0.89	0.89	0.89	0.89	0.89	0.89
TRAIN FARE IST SLP. 1-100KM	P/KM.	2.10	2.10	2.10	2.10	2.10	2.10	2.10
TRAIN FARE IST SLP.101-500 KM	P/KM.	2.59	2.59	2.59	2.59	2.59	2.59	2.59
TRAIN FARE IST SLP. > 500 KM	P/KM.	1.99	1.99	1.99	1.99	1.99	1.99	1.99
TRAIN FARE A/C SLP. 1-100KM.	P/KM.	5.76	5.76	5.76	5.76	5.76	5.76	5.76
TRAIN FARE A/C SLP.101-500KM	P/KM.	4.59	4.59	4.59	4.59	4.59	4.59	4.59
TRAIN FARE A/C SLP > 500KM.	P/KM.	4.16	4.16	4.16	4.16	4.16	4.16	4.16
PLATEFORM TICKET	EACH	10.00	10.00	10.00	10.00	10.00	10.00	10.00
AUTO RICKSHAW FARES	KM/MIN	50.00	60.00	65.00	50.00	30.00	30.00	70.00
FULL TONGA CHARGES	KM/MIN	60.00	60.00	75.00	80.00	49.38	50.00	56.00
TAXI 4 SEATER FARE	KM/MIN	100.00	100.00	60.00	100.00	100.00	100.00	50.00
BUS FARE MIN (WITHIN CITY)	TICKET	10.00	0.00	15.00	0.00	11.00	0.00	0.00
BUS FARE MAX (WITHIN CIT	TICKET	15.00	0.00	30.00	0.00	23.00	0.00	0.00

Contd.

7.11 Intercity Consumer Prices March, 2015

Description	Unit	Wazira-bad	Sialkot	Faisalabad	Jhang	Multan	Muzaffar-garh	D.G. Khan
BUS FARE OUTSIDE CITY	P/KM.	0.93	0.93	0.93	0.93	0.93	0.93	0.93
A/C BUS FARE OUTSIDE CITY	P/KM.	1.45	1.11	1.74	1.56	1.40	1.40	1.40
MINIBUS FARE MIN.WITH IN CITY	TICKET	10.00	0.00	0.00	0.00	11.00	0.00	0.00
MINIBUS FARE MAX.WITH IN CITY	TICKET	10.00	0.00	0.00	0.00	24.00	0.00	0.00
SUZUKI FARE MIN.WITH IN CITY	TICKET	0.00	15.00	15.00	15.00	11.00	0.00	8.00
SUZUKI FARE MAXIMUM W.IN CITY	TICKET	0.00	20.00	27.50	20.00	23.00	0.00	8.00
AIR FARE ECONOMY CLASS.	P/KM.	0.00	0.00	19.26	0.00	19.26	0.00	0.00
POSTAL ENVELOPE DOMESTIC	EACH	8.00	8.00	8.00	8.00	8.00	8.00	8.00
ENVELOPE FOR SAUDI ARABIA	EACH	50.00	50.00	50.00	50.00	50.00	50.00	50.00
POSTAL REGISTRATION CHARGES	EACH	28.00	28.00	28.00	28.00	28.00	28.00	28.00
U.M.S. REG CHARGES MIN.	EACH	59.00	59.00	58.00	58.00	59.00	59.00	59.00
T.C.S. CH. MIN.WITH IN ZONE	EACH	110.00	110.00	150.00	150.00	150.00	150.00	110.00
TELEPHONE CHARGES LOCAL CALL	P/CALL	3.94	3.94	3.94	3.94	3.94	3.94	3.94
TEL CHARGES OUT SIDE CITY	P/CALL	3.94	3.94	3.94	3.94	3.94	3.94	3.94
INTERNET CHARGES	P/HOUR	20.00	25.00	22.50	50.00	17.50	17.50	20.00
MOBILE CELL CHARGES	P/UNIT	3.00	3.06	3.00	3.00	3.00	4.00	3.00
FAX CHARGES (LOCAL)	P/PAGE	30.00	10.00	12.50	30.00	10.00	15.00	15.00
TELEPHONE SET AV. QLTY	EACH	475.00	300.00	475.00	900.00	775.00	450.00	900.00
MOBILE SET NOKIA/SONY/ERICSON/SAMSUNG WITHOUT CAMERA	EACH	4250.00	2600.00	2200.00	2900.00	3250.00	3250.00	2600.00
T.V. 20" COLORED WEGA H-A21.	EACH	18500.00	20000.00	24500.00	16500.00	23500.00	23500.00	23500.00
T.V 20" COLOR CHINA/KORIA)	EACH	7000.00	13500.00	16350.00	11900.00	14500.00	15000.00	14900.00
V.C.P. PANASONIC/LG/NAT	EACH	0.00	5450.00	5750.00	0.00	5000.00	0.00	5000.00
DVD/VCD PLAYER PANASONIC/LG	EACH	4100.00	4500.00	4000.00	4000.00	4420.00	4200.00	4000.00
RADIO WITH C.PLAYER NATIONAL	EACH	2500.00	2250.00	2175.00	1650.00	3333.33	0.00	3000.00
PERSONNEL COMPUTER (BRANDED)	EACH	37500.00	35000.00	38820.00	45000.00	48200.00	48200.00	35000.00
VID. CASSETTE BLK. TDK/SONY	EACH	0.00	100.00	150.00	0.00	180.00	170.00	150.00
COM. C.D. (TDK/IMATION)	EACH	35.00	42.50	67.50	40.00	60.00	60.00	60.00
TAPE RECORDER CASSETTE BLANK	EACH	35.00	30.00	65.00	60.00	50.00	42.50	40.00
VIDEO GAME SEGA 16 BYTE	EACH	0.00	1250.00	1500.00	1150.00	1300.00	0.00	1600.00
CINEMA A/C. HIGH CLASS	TICKET	0.00	40.00	150.00	0.00	150.00	0.00	0.00
CINEMA NON-A/C HIGH CLASS	TICKET	0.00	40.00	100.00	50.00	80.00	40.00	35.00
CABLE CHARGES	PER MONT	300.00	250.00	300.00	300.00	300.00	275.00	350.00
TV.LICENCE FEE DOMESTIC	YEARLY	420.00	420.00	420.00	420.00	420.00	420.00	420.00
ENGLISH BOOK CLASS V1	EACH	77.00	77.00	77.00	77.00	77.00	77.00	77.00
ENGLISH BOOK CLASS IX OR X	EACH	129.00	129.00	129.00	129.00	129.00	129.00	129.00
ENG. BOOK IST.YR COMPLETE SET	EACH	82.00	82.00	82.00	82.00	82.00	82.00	82.00
ENGLISH BOOK BA/B.SC	EACH	178.00	178.00	178.00	178.00	178.00	178.00	178.00
URDU BOOK CLASS V (T.B.BORD)	EACH	70.00	70.00	70.00	70.00	70.00	70.00	70.00
URDU BOOK CLASS IX/X(T.B.B)	EACH	137.00	137.00	137.00	137.00	137.00	137.00	137.00
URDU BOOK IST.YEAR/INTER	EACH	51.00	51.00	51.00	51.00	51.00	51.00	51.00
URDU BOOK BA/B.SC	EACH	140.00	140.00	140.00	140.00	140.00	140.00	140.00
MATHS BOOK CALSS V (T.B.B)	EACH	84.00	84.00	84.00	84.00	84.00	84.00	84.00
MATHS BOOK CLASS IX OR X	EACH	236.00	236.00	236.00	236.00	236.00	236.00	236.00
MATHS BOOK IST.YEAR (T.B.B)	EACH	156.00	156.00	156.00	156.00	156.00	156.00	156.00
PAKISTAN STUDIES BOOK BA/B.SC	EACH	125.00	125.00	125.00	125.00	125.00	125.00	125.00
DAILY "DAWN"	P/COPY	19.00	19.00	19.00	19.00	19.00	19.00	19.00
DAILY "JANG"	P/COPY	12.00	12.00	12.00	12.00	12.00	12.00	12.00
DAILY "NAWA-E-WAQT"	P/COPY	12.00	12.00	12.00	12.00	12.00	12.00	12.00
WEEKLY "AKHBAR-E-JAHAN"	P/COPY	55.00	55.00	55.00	55.00	55.00	55.00	55.00
WEEKLY "MAG"	P/COPY	45.00	45.00	45.00	45.00	45.00	45.00	45.00
MONTHLY "NAUNEHAL DIGEST"	P/COPY	35.00	35.00	35.00	35.00	35.00	35.00	35.00
PAPER FOOLSCAPE (27"x17")	QUIRE	30.00	30.00	45.00	55.00	37.50	32.50	27.50
EXERCISE.BOOK LINED 80/100 PGS	EACH	40.00	80.00	57.50	60.00	32.50	27.50	27.50
PENCILGOLDFISH/DEER	EACH	5.00	7.00	6.00	6.00	6.50	6.00	6.00
PEN INK DOLLOR 57 ML BOTTLE	EACH	20.00	25.00	20.00	20.00	20.00	20.00	20.00
PHOTOSTATE PAPER 70 GM	PRT	280.00	275.00	345.00	330.00	267.50	330.00	360.00
BALL PEN (local)	EACH	5.00	5.00	5.00	6.00	5.50	6.00	6.00
FOUNTAIN PEN HERO/WINGS/CHINA	EACH	40.00	40.00	50.00	50.00	45.00	45.00	35.00
PRIVATE SCHOOL FEE ENGLISH MED. AVG. STND.(CLASS I)	P/MONTH	1100.00	700.00	1600.00	1275.00	1733.33	687.50	1300.00
PRIVATE SCHOOL FEE ENGLISH MED. AVG. STND (CLASS V)	P/MONTH	1300.00	800.00	1800.00	1275.00	1808.33	812.50	1350.00
PRIVATE SCHOOL FEE ENGLISHMED. AVG. STND (CLASS VI	P/MONTH	1400.00	900.00	1800.00	1400.00	1866.67	900.00	1400.00
PRIVATE SCHOOL FEE ENGLISH MED. AVG. STND (CLASS X)	P/MONTH	1500.00	1000.00	2000.00	1500.00	2200.00	1150.00	2250.00

Contd.

7.11 Intercity Consumer Prices March, 2015

Description	Unit	Wazira-bad	Sialkot	Faisalabad	Jhang	Multan	Muzaffar-garh	D.G. Khan
PRIVATE MEDICLE COLLEGE FEE MBBS (1ST YEAR)	P/MONTH	0.00	0.00	25000.00	0.00	48750.00	0.00	0.00
PRIVATE ENGINEERING COLLEGE FEE (ISTR YEAR)	P/MONTH	0.00	0.00	3200.00	0.00	0.00	0.00	0.00
GOVT. COLLEGE FEE IST. YEAR	MONTH	50.00	50.00	50.00	50.00	50.00	50.00	50.00
GOVT. COLLEGE FEE 4TH. YEAR	MONTH	60.00	60.00	60.00	60.00	60.00	60.00	60.00
GOVT. UNIVERSITY FEE MSC.	MONTH	77.50	0.00	70.00	115.00	217.00	217.00	330.00
GOVT. MED. COLLEGE FEE MBBS	MONTH	873.00	0.00	1250.00	0.00	1250.00	873.00	1250.00
GOVT. ENGG. COLL. FEE I YEAR	MONTH	1558.00	0.00	3200.00	0.00	1666.67	500.00	0.00
COACHING FEE FOR CLASS IX/X	P/MONTH	500.00	550.00	1200.00	1200.00	800.00	500.00	500.00
COACHING CHARGES FOR CLASS 1ST YEAR/INTER (SCIENCE)	P/MONTH	800.00	1900.00	1700.00	1800.00	1200.00	900.00	1500.00
COACHING CHARGES FOR CLASS 1ST YEAR/INTER (COMMERCE)	P/MONTH	800.00	2400.00	1375.00	1800.00	1133.33	900.00	1000.00
I.T. TUITION FEES	P/MONTH	3900.00	0.00	1550.00	1000.00	1133.00	0.00	2000.00
MBA TUITION FEES	P/MONTH	2000.00	0.00	15000.00	0.00	6666.67	0.00	2000.00
BREAD TANDOORI ST. SIZE	EACH	6.00	7.00	6.00	6.00	6.00	6.00	5.00
COOKED MUTTON (AV. HOTEL)	PLATE	120.00	125.00	135.00	150.00	105.00	125.00	95.00
COOKED BEEF (AV. HOTEL)	PLATE	60.00	62.50	72.50	90.00	80.00	80.00	65.00
COOKED DAL (AV. HOTEL)	PLATE	35.00	32.50	42.50	60.00	40.00	45.00	35.00
CHICKEN BIRYANI FULL/DOUBLE	PLATE	120.00	120.00	120.00	180.00	131.67	100.00	85.00
TEA PREPARED (ORDINARY)	CUP	20.00	17.50	20.00	15.00	20.00	17.50	20.00
HAIRCUT CHARGES FOR MEN	P/CUT	60.00	50.00	62.50	50.00	58.33	47.50	50.00
BEAUTY PORL HAIR STYL CHARGE	P/STY.	300.00	160.00	212.50	120.00	192.50	190.00	175.00
SHAVING CHARGES	PER SHV	40.00	30.00	32.50	30.00	30.00	27.50	30.00
LIPSTICK S.MISS/MEDORA	EACH	110.00	90.00	110.00	110.00	120.00	120.00	110.00
NAIL POLISH S.MISS/MEDORA	EACH	60.00	52.50	105.00	115.00	100.00	100.00	55.00
PERFUME MED.SIZE MEDORA/BROACH	EACH	120.00	180.00	200.00	200.00	120.00	120.00	180.00
HAIR-OIL AMLA/CHAMBELI	BOTTLE	110.00	100.00	120.00	110.00	110.00	110.00	110.00
TOILET SOAP LUX 95 GRAMS	EACH	40.38	40.38	40.38	40.38	40.38	40.38	40.38
TOILET SOAP LIFEBOUY 140 GRM	EACH	36.00	36.00	36.00	36.00	36.00	36.00	36.00
TOILET SOAP SAFEGUARD BATH SIZE	EACH	50.00	50.00	48.00	48.00	50.00	50.00	50.00
TOOTHPASTE MACKLINES 70 GRM	EACH	50.00	50.00	50.00	50.00	50.00	50.00	50.00
TOOTHPAST MED SIZE CLGATE 70 GMS	EACH	60.67	60.67	60.67	60.67	60.67	60.67	60.67
TOOTHBRUSH SHEILD A/PLAQUE	EACH	45.00	40.00	60.00	55.00	30.00	25.00	35.00
TOOTHPOWDER DENTONIC 90 GRM	EACH	25.00	25.00	25.00	25.00	28.00	28.00	28.00
HAIR-COLOUR BEGIN (6 GMS)	EACH	95.00	100.00	95.00	100.00	100.00	100.00	100.00
HAIR COLOUR (KALAKOLA)	BOTTLE	130.00	120.00	120.00	120.00	130.00	130.00	130.00
FACECREAM PONDS (MEDIUM)	EACH	110.00	105.00	110.00	110.00	110.00	110.00	110.00
TALC POWDER VICE ROAY,B.CAT	EACH	135.00	120.00	150.00	130.00	145.00	145.00	135.00
BLADE TREET ORDINARY 10'S	PKT.	40.00	32.50	30.00	30.00	29.67	30.00	35.00
BLADE 7-O-CLOCK STAIN. 5'S	PKT.	35.00	30.00	30.00	35.00	30.00	30.00	35.00
SHAMPOO SUNSILK/PAINTIN 100 ML	BOTTLE	110.00	110.00	110.00	110.00	110.00	110.00	110.00
BEAUTY CREAM (FAIR & LOVELY)	EACH	155.00	99.00	65.00	155.00	155.00	155.00	115.00
HAIR REMOVING CREAM (EU-CREAM)	TUBE	65.00	65.00	60.00	60.00	60.00	60.00	60.00
GEL MEDIUM SIZE	BOTTLE	60.00	65.00	95.00	60.00	100.00	100.00	130.00
DISPOSABLE RAZOR GILLET-II	EACH	40.00	40.00	37.50	45.00	35.00	35.00	37.00
SHAVING CREAM TOUCH-ME/ADM.	EACH	65.00	60.00	55.00	60.00	65.00	65.00	65.00
GOLD TEZABI 24 CT	10 GM.	39780.00	39690.00	39870.00	39609.00	39780.00	39780.00	39437.00
SILVER TEZABI 24 CT	10 GM.	600.00	644.00	621.00	600.00	574.00	575.00	574.00
ARTIFICIAL JEWELLARY SET	SET	800.00	187.50	575.00	400.00	656.25	575.00	450.00
WRIST WATCH GENTS CITIZEN (ORIGINAL) ***	EACH	2500.00	2450.00	4750.00	5000.00	2500.00	2600.00	2500.00
WRIST WATCH LADIES CITIZEN (ORIGINAL) ***	EACH	2400.00	2450.00	4750.00	5000.00	2500.00	2500.00	2500.00
WALL CLOCK QUARTZ AV.QLTY	EACH	425.00	310.00	450.00	1000.00	400.00	325.00	450.00
SUITCASE REXIN (24"x16"x6")	EACH	775.00	692.50	1150.00	900.00	775.00	725.00	1200.00
TRUNK MEDIUM SIZE ***	EACH	1500.00	1325.00	1450.00	1000.00	1191.67	1225.00	1500.00
PURSE LADIES (LEATHER) AVERAGE QUALITY	EACH	700.00	450.00	475.00	900.00	1266.67	1300.00	450.00

7.11 Intercity Consumer Prices March, 2015

Description	Unit	Vehari	Sargodha	Mianwali	Bahawal- pur	Bahawal- nagar	R.Y. Khan	Karachi
WHEAT	10 KG.	317.50	320.00	340.00	333.75	325.00	325.00	350.00
WHEAT FLOUR FINE/SUPERIOR.	KG.	40.00	39.00	43.00	40.50	42.00	40.00	47.31
WHEAT FLOUR AVG. QLTY	KG.	38.50	37.00	38.00	38.00	40.00	39.00	38.62
WHEAT FLOUR BAG	10 KG.	375.00	380.00	380.00	380.00	365.00	377.50	413.08
MAIDA	KG.	47.50	49.00	52.00	45.00	52.50	50.00	51.54
SUJI	KG.	47.50	50.00	52.00	45.00	52.50	50.00	53.08
BESAN AV. QLTY.	KG.	80.00	75.00	80.00	80.00	80.00	72.50	83.08
RICE BASMATI SUP. QLTY.	KG.	135.00	90.00	120.00	135.00	100.00	140.00	163.08
RICE BASMATI 385/386	KG.	87.50	52.50	90.00	120.00	60.00	77.50	96.54
RICE BASMATI BROKEN AV.QLTY	KG.	75.00	62.50	80.00	60.00	52.50	75.00	76.54
RICE IRRI-6 (SINDH/PUNJAB)	KG.	45.00	50.00	95.00	52.50	40.00	40.00	51.54
VERMICELLI	KG.	80.00	70.00	100.00	75.00	80.00	80.00	81.54
BREAD PLAIN MEDIUM SIZE	EACH	40.00	40.00	40.00	45.00	40.00	35.00	45.00
RUSK (PAPAY)	KG.	190.00	180.00	200.00	190.00	200.00	200.00	186.15
BISCUITS-PACKED	PKT	35.00	35.00	35.00	35.00	35.00	35.00	35.00
BISCUIT-BAKERY (LOOSE)	250 GM	75.00	75.00	80.00	85.00	70.00	75.00	76.54
CORNFLAKS FAUJI 225 GM.	PKT	176.40	166.50	166.50	175.50	171.00	176.40	171.00
SAMOSA (VEGATABLE)	EACH	15.00	17.50	20.00	10.00	20.00	15.00	12.92
PASTRY AV.QLTY.	EACH	30.00	30.00	30.00	30.00	30.00	30.00	18.62
PATTIES (VEGATABLES)	EACH	15.00	30.00	30.00	20.00	25.00	25.00	15.31
NIMCO	250 GM	70.00	65.00	80.00	60.00	80.00	80.00	81.54
CHIPS	250 GM	60.00	90.00	80.00	70.00	140.00	128.00	96.54
BEEF WITH BONE AV.QLTY.	KG	250.00	275.00	280.00	265.00	260.00	250.00	346.15
MUTTON AV.QLTY.	KG	480.00	550.00	500.00	562.50	500.00	500.00	659.23
CHICKEN FARM BROILER (LIVE)	KG	117.50	135.00	118.00	124.00	126.00	122.00	131.54
FISH-RAHU MEDIUM SIZE	KG	290.00	202.50	300.00	290.00	300.00	300.00	292.31
MILK FRESH (UNBOILED)	LTR.	65.00	60.00	60.00	60.00	60.00	60.00	84.00
CURD	KG.	71.25	70.00	80.00	70.00	75.00	80.00	120.00
MILK TETRA PACK 1/2 LTR.	PKT.	60.00	60.00	60.00	60.00	60.00	60.00	60.00
LACTOGEN 400 GRAMS	PKT.	435.00	432.50	435.00	435.00	435.00	425.00	425.00
POWDER MILK NIDO 400GM.	PKT	360.00	360.00	360.00	360.00	360.00	350.00	360.00
MILK POWDER LOOSE/PACKED	KG.	460.00	525.00	450.00	475.00	550.00	500.00	486.15
BUTTER LOCAL PACKED	50 GM.	25.00	30.00	40.00	35.00	21.42	25.00	24.62
EGGS FARM	DOZ	85.00	85.00	84.00	82.00	86.25	90.00	91.54
MUSTARD OIL AV.QLTY.	KG.	175.00	175.00	180.00	160.00	160.00	180.00	161.54
COOKING OIL (DALDA)	2.5LTR	490.00	495.00	490.00	490.00	490.00	490.00	505.00
COOKING OIL (PAKWAN) OTHER BRAND SPECIFY	2.5 LTR	500.00	425.00	490.00	490.00	490.00	490.00	470.00
VEGETABLE GHEE TIN	2.5KG.	485.00	485.00	505.00	485.00	485.00	480.00	478.00
VEGETABLE GHEE (LOOSE)	KG.	185.00	135.00	170.00	152.50	135.00	150.00	146.54
DATES AV.QLTY.	KG.	190.00	135.00	160.00	190.00	215.00	160.00	232.31
PISTACHIO AV.QLTY.	50 GM.	150.00	140.00	90.00	105.00	110.00	110.00	123.08
ALMONDS WHOLE AV.QLTY.	KG.	512.50	475.00	400.00	425.00	600.00	600.00	1061.54
COCONUT DRY AV.QLTY.	KG.	290.00	290.00	240.00	272.50	280.00	270.00	366.15
RAISINS AV.QLTY.	50 GM.	21.00	17.50	20.00	23.00	20.00	18.00	26.54
GROUNDNUTS (WITH SHELL)	KG.	155.00	180.00	180.00	230.00	160.00	170.00	306.15
MALTA/MOSAMBI	DOZ	190.00	72.50	120.00	200.00	150.00	140.00	131.15
KINNU	DOZ	90.00	57.50	60.00	85.00	100.00	120.00	126.15
APPLE	KG	155.00	95.00	120.00	115.00	120.00	100.00	146.15
ALOO BUKHARA	KG	0.00	0.00	0.00	0.00	0.00	0.00	0.00
POMEGRANATE (ANNAR)	KG	0.00	0.00	0.00	0.00	0.00	0.00	0.00
GRAPES	KG	0.00	0.00	0.00	0.00	0.00	0.00	0.00
BANANAS	DOZ	75.00	57.50	60.00	65.00	45.00	50.00	68.08
MANGO KALMI	KG	0.00	0.00	0.00	0.00	0.00	0.00	0.00
GUAVA	KG	75.00	60.00	70.00	65.00	40.00	60.00	66.15
WATERMELON (TURBOOZ)	KG	0.00	0.00	0.00	0.00	0.00	0.00	0.00
MUSKMELON (KHARBOOZA)	KG	0.00	0.00	0.00	0.00	0.00	0.00	0.00
SWEETMELON (GARMA)	KG	0.00	0.00	0.00	0.00	0.00	0.00	0.00
PULSE MASOOR (WHOLE)	KG.	125.00	115.00	130.00	120.00	120.00	120.00	121.54
PULSE MASOOR (WASHED)	KG.	135.00	140.00	160.00	140.00	122.50	120.00	133.08
PULSE MOONG (WASHED)	KG.	175.00	155.00	170.00	165.00	140.00	165.00	183.08
PULSE MASH (WASHED)	KG.	165.00	165.00	140.00	165.00	146.25	160.00	153.08
PULSE GRAM	KG.	72.50	67.50	67.00	77.50	70.00	70.00	83.08

Contd.

7.11 Intercity Consumer Prices March, 2015

Description	Unit	Vehari	Sargodha	Mianwali	Bahawal- pur	Bahawal- nagar	R.Y. Khan	Karachi
GRAM WHOLE BLACK AV QLTY.	KG.	62.50	75.00	63.00	72.50	70.00	70.00	73.08
GRAM WHOLE YELLOW AV.QLTY	KG.	115.00	95.00	100.00	130.00	100.00	100.00	126.15
BEANS (LAL LOBIA)	KG.	190.00	145.00	180.00	150.00	160.00	140.00	153.08
POTATOES	KG	19.00	20.00	20.00	20.00	20.00	20.00	21.54
ONION	KG	22.50	29.00	30.00	30.00	22.50	27.50	26.54
TURNIP	KG	11.00	16.00	15.00	22.50	10.00	22.50	33.08
RADISH	KG	17.50	17.50	15.00	17.50	15.00	20.00	23.08
TOMATOES	KG	55.00	57.50	60.00	60.00	60.00	65.00	49.62
CABBAGE	KG	19.00	27.50	20.00	22.50	20.00	30.00	33.08
CAULIFLOWER	KG	29.00	55.00	50.00	32.50	40.00	30.00	43.08
BRINJAL	KG	0.00	0.00	0.00	0.00	0.00	0.00	0.00
PUMPKIN	KG	0.00	0.00	0.00	0.00	0.00	0.00	0.00
BOTTLEGOURD	KG	0.00	0.00	0.00	0.00	0.00	0.00	0.00
LADY FINGER	KG	0.00	0.00	0.00	0.00	0.00	0.00	0.00
PEAS	KG	22.50	25.00	40.00	32.50	20.00	30.00	53.08
SPINACH	KG	0.00	0.00	0.00	0.00	0.00	0.00	0.00
TINDA	KG	0.00	0.00	0.00	0.00	0.00	0.00	0.00
TURAI	KG	0.00	0.00	0.00	0.00	0.00	0.00	0.00
KARAILA	KG	0.00	0.00	0.00	0.00	0.00	0.00	0.00
ARVI	KG	0.00	0.00	0.00	0.00	0.00	0.00	0.00
CHILLIES GREEN	KG	145.00	62.50	140.00	145.00	160.00	120.00	126.15
CARROT	KG	20.00	27.50	15.00	22.50	20.00	30.00	33.08
COCUMBER (KHEERA)	KG	29.00	35.00	40.00	32.50	25.00	30.00	36.15
LEMON	250GM	27.50	16.50	30.00	20.00	25.00	30.00	33.08
SUGAR REFINED	KG.	53.00	53.00	54.00	53.50	52.50	52.00	54.15
GUR AV.QLTY	KG.	67.50	75.00	90.00	62.50	70.00	70.00	91.54
HONEY LANGANESE 500 GM.	BOTTLE	892.50	875.00	880.00	850.00	850.00	780.00	800.00
MILO 200 GM.	BOTTLE	205.00	200.00	240.00	220.00	220.00	190.00	210.00
CUSTARD POWDER RAFHAN 300 GM.	PKT	75.00	75.00	75.00	75.00	75.00	75.00	75.00
TOFFEE (HILAL)	EACH	2.00	2.00	1.00	1.00	2.00	2.00	1.00
CHOWKELATE CANDY (SMALL SIZE)	EACH	5.00	5.00	5.00	5.00	5.00	5.00	5.00
SWEETMEAT (MIXED)	KG	280.00	270.00	300.00	335.00	280.00	330.00	486.15
ICE CREAM WALLS	CUP.	40.00	40.00	40.00	40.00	40.00	40.00	40.00
ICE	KG	5.50	10.00	3.00	7.50	10.00	8.00	10.00
JAM AHMED/MITCHELLES	BOTTLE	135.00	135.00	140.00	140.00	140.00	140.00	131.54
SQUASH-MITCHELLES	BOTTLE	150.00	150.00	150.00	160.00	150.00	150.00	140.00
ROOH AFZA	BOTTLE	140.00	140.00	150.00	150.00	140.00	145.00	140.00
JAM-E-SHIREEN	BOTTLE	150.00	150.00	150.00	160.00	150.00	145.00	145.00
SAUNF	50 GM	19.00	15.00	20.00	22.00	17.50	15.00	21.54
CINAMON LOOSE AV. QLTY	50 GM.	20.00	30.00	20.00	20.00	30.00	25.00	26.54
CUMINSEED WHITE NATIONAL	50 GM.	52.00	52.00	52.00	52.00	54.00	54.00	54.00
PEPPER BLACK NATIONAL	50 GM.	96.00	96.00	100.00	96.00	96.00	96.00	96.00
CLOVES LOOSE AV.QLTY	50 GM.	95.00	135.00	94.75	105.00	100.00	100.00	85.00
CARDAMOM LARGE LOOSE AV.QLTY	50 GM.	155.00	150.00	120.00	137.50	180.00	170.00	173.08
CARDAMOM SMALL AV.QLTY	50 GM.	110.00	125.00	120.00	115.00	100.00	95.00	136.15
SALT-POWDERED (LAHORI) LOOSE	KG.	11.00	9.00	10.00	10.00	10.00	10.00	12.00
SALT POWDERED (NATIONAL/SHAN)	PKT	25.00	25.00	25.00	25.00	25.00	25.00	25.00
CHILLIES POWD.NATIONAL 200GM	PKT	105.00	105.00	105.00	105.00	105.00	105.00	105.00
CHILLIES POWDER LOOS	KG.	230.00	280.00	320.00	210.00	240.00	280.00	307.69
CORRIANDER SEED POWD.NATIONAL	PKT	78.00	78.00	104.00	104.00	78.00	78.00	104.00
CORRIANDER SEED (LOOSE)	KG.	265.00	275.00	320.00	312.50	260.00	280.00	253.08
TURMERIC POWD.NATIONAL 50GM	PKT.	35.00	35.00	35.00	35.00	35.00	35.00	35.00
CURRY POWD. NATIONAL 200 GM	PKT.	87.00	87.00	87.00	87.00	87.00	87.00	86.00
TOMATO KETCHUP AHMED/MITCHL	BOTTLE	95.00	85.00	80.00	70.00	100.00	120.00	80.00
PICKLES AHMED/MITCHELLES	BOTTLE	120.00	110.00	100.00	105.00	120.00	120.00	100.00
VINEGAR SYNTHETIC (SIRKA)	BOTTLE	85.00	50.00	70.00	50.00	90.00	80.00	60.00
GARLIC	KG	145.00	125.00	140.00	120.00	140.00	140.00	176.15
GINGER	KG	145.00	127.50	240.00	165.00	140.00	160.00	186.15
TAPAL DANEDAR TEA 200GM PACKET	PKT	129.47	129.47	126.32	129.47	129.47	129.47	129.47
TEA LIPTON YELLOW LABEL 200GM.	PKT.	138.95	138.95	131.58	138.95	138.95	138.95	131.58
TEA LOOSE KENYA AV.QLTY 250GM.	PKT.	130.00	130.00	150.00	142.50	130.00	127.50	126.54
COFFEE-NESCAFE 75 GM.	BOTTLE	350.00	360.00	320.00	360.00	355.00	360.00	320.00

Contd.

7.11 Intercity Consumer Prices March, 2015

Description	Unit	Vehari	Sargodha	Mianwali	Bahawal-pur	Bahawal-nagar	R.Y. Khan	Karachi
COLD DRINK (STANDARD SIZ)	BOTTLE	22.00	23.50	25.00	22.00	25.00	25.00	25.00
FRUIT JUICE TETRA PACK	PKT.	15.00	20.00	20.00	15.00	20.00	15.00	18.00
MINERAL WATER NESTLE 1.5 LTR	BOTTLE	50.00	50.00	50.00	47.00	50.00	50.00	50.00
CIGARETTES K-2 10'S **	PKT	48.00	48.00	47.00	45.00	45.00	45.00	45.00
CIGARETTES CAPSTAN 10'S **	PKT	50.00	50.00	50.00	50.00	50.00	50.00	50.00
CIGARETTES GOLD LEAF 20'S	PKT	100.00	100.00	100.00	98.00	100.00	100.00	100.00
CIGARETTES MORVEN GOLD 20'S	PKT	50.00	50.00	50.00	50.00	50.00	50.00	50.00
BETEL LEAVES	50GM.	62.50	70.00	75.00	105.00	50.00	60.00	80.00
BETEL NUTS	KG.	332.50	290.00	290.00	355.00	250.00	260.00	266.15
LONG CLOTH 57" GUL AHMED/AL-KARAM	METER	165.00	225.00	200.00	180.00	270.00	270.00	170.00
SHIRTING AV.QLTY.	METER	155.00	140.00	150.00	115.00	200.00	200.00	143.08
PANT CLOTH W & WEAR AV.QLTY	METER	412.50	425.00	400.00	525.00	550.00	500.00	379.62
LAWN PRINTED GUL AHMED/AL-KARAM	METER	175.00	360.00	200.00	366.00	360.00	360.00	360.00
GEORGETTE AV.QLTY	METER	145.00	162.50	105.00	110.00	240.00	225.00	114.62
LINEN AV.QLTY ***	METER	160.00	135.00	140.00	125.00	240.00	240.00	126.15
HEAVY WT SUITING LAWERNCPUR AVG QLTY	METER	1200.00	950.00	950.00	1500.00	1500.00	1300.00	1415.38
HEAVY WT SUITING LAWERNCPUR SUP QLTY	METER	1950.00	1350.00	1200.00	2100.00	2000.00	1600.00	1815.38
TROPICAL SUITING LAW.PUR	METER	1000.00	1100.00	950.00	1350.00	1400.00	1100.00	1200.00
PANT BOY 24"/26" LENGTH.	EACH	525.00	400.00	350.00	462.50	550.00	475.00	424.62
SHIRT BOY 24"/26" LENGTH	EACH	275.00	275.00	255.00	387.50	400.00	450.00	330.77
SCHOOL UNI. PANT,SHIRT BOYS	SUIT	412.50	462.50	600.00	725.00	800.00	800.00	496.15
SCHOOL UNI. KAMEEZ,SHAL.BOYS	SUIT	412.50	550.00	600.00	725.00	800.00	700.00	450.00
SCHOOL UNI. KAMEEZ,SHAL.GIRL	SUIT	412.50	530.00	650.00	687.50	800.00	750.00	500.00
FROCK W/WEAR GIRLS	EACH	625.00	925.00	1000.00	2150.00	1500.00	995.00	773.08
AWAMI-SUIT W & W(BOY) 24"/26	SUIT	587.50	750.00	1200.00	775.00	1400.00	1200.00	796.15
AWAMI-SUIT W&W (GENTS)AV.QLTY	SUIT	1150.00	1750.00	1300.00	1150.00	1800.00	1485.00	1292.31
PULLOVER GENTS OXFORD/BON.	EACH	3275.00	3200.00	2300.00	2890.00	2880.00	2980.00	2800.00
PULLOVER LADIES OXFORD/BON.	EACH	3275.00	2100.00	2300.00	2500.00	2795.00	2795.00	3000.00
PULLOVER (GENTS) OTHERS A.QTY	EACH	575.00	875.00	800.00	950.00	1400.00	800.00	861.54
SECOND-HAND COAT FOR MEN	EACH	200.00	250.00	420.00	1150.00	650.00	425.00	430.77
SECONDHAND SWEETER FOR MEN DUP QLTY	EACH	95.00	250.00	150.00	425.00	350.00	175.00	265.38
SECONDHAND WINTER JACKET	EACH	212.50	350.00	300.00	650.00	500.00	325.00	475.00
UNDERWEAR AV.QLTY MEDIUM SIZE	EACH	87.50	120.00	150.00	110.00	225.00	225.00	159.23
VEST FOR MEN AV.QLTY.	EACH	115.00	110.00	150.00	187.50	220.00	220.00	166.15
VEST/SHAMEEZ (WOMEN) AVG. QLTY	EACH	95.00	90.00	150.00	175.00	200.00	175.00	146.15
SOCKS NYLON (PAKISTANI)	PAIR	77.50	110.00	100.00	115.00	100.00	95.00	76.15
BRASSIER AV.QLTY.	EACH	95.00	110.00	200.00	160.00	230.00	210.00	179.23
BRASSIER SUP QLTY	EACH	225.00	425.00	400.00	387.50	595.00	595.00	329.23
DOPATTA GEORGETTE AV.QLTY.	EACH	325.00	260.00	200.00	337.50	450.00	412.50	243.08
DOPATTA COTTON AV GLTY	EACH	195.00	250.00	180.00	337.50	400.00	250.00	226.15
CHADDAR (W/WEAR) (2x2.5 MTR)	EACH	375.00	350.00	300.00	425.00	650.00	450.00	480.77
LUNGI/DHOTI(COTTON) AVG. QLTY	EACH	287.50	275.00	295.00	287.50	400.00	300.00	315.38
HANDKERCHIEF AVG. QLTY PAK	EACH	30.00	35.00	40.00	32.50	50.00	35.00	53.08
HANDKERCHIEF SUP. QLTY PAK	EACH	60.00	55.00	60.00	77.50	70.00	60.00	86.15
GLOVES AV QLTY	PAIR	72.50	100.00	115.00	115.00	125.00	175.00	53.08
AZARBAND COTTON AVG. QLTY	EACH	15.00	17.50	15.00	13.50	15.00	15.00	15.00
SEWING THREAD/REEL(ASLI PARI)	EACH	12.00	6.50	6.00	5.00	6.00	6.00	7.00
WASHING CHARGES PAINT & SHIRT	SUIT	100.00	135.00	140.00	125.00	70.00	70.00	63.08
DRY CLEANING SUIT COAT PANT	SUIT	325.00	325.00	390.00	487.50	350.00	400.00	286.15
WASHING CH. (KAMIZ-SHALWAR)	PAIR	80.00	80.00	70.00	95.00	60.00	60.00	60.00
TAILORING SHIRT	EACH	325.00	375.00	300.00	425.00	300.00	400.00	350.00
TAILORING CHARGES PANT (MEN)	EACH	512.50	750.00	400.00	550.00	500.00	450.00	661.54
TAILORING COAT-PANT SUIT	SUIT	3650.00	3500.00	3050.00	5250.00	4000.00	4000.00	4592.31
TAILORING AWAMI-SUIT (MALE)	SUIT	425.00	475.00	450.00	525.00	450.00	650.00	526.92
TAILORING SUIT FEMALE	SUIT	387.50	550.00	300.00	500.00	350.00	500.00	480.77
GENTS SHOES PAUL BATA	PAIR	1199.00	1199.00	1199.00	1199.00	1199.00	1199.00	1199.00
GENTS SANDAL BATA	PAIR	699.00	699.00	699.00	699.00	699.00	699.00	699.00
GENTS SPOUNG CHAPPAL BATA	PAIR	179.00	179.00	179.00	179.00	179.00	179.00	179.00
LADIES SANDAL BATA	PAIR	499.00	499.00	499.00	499.00	499.00	499.00	499.00
LADIES SPOUNG CHAPPAL BATA	PAIR	179.00	179.00	179.00	179.00	179.00	179.00	179.00
CHILD SHOE POWER LITE BATA	PAIR	599.00	599.00	599.00	599.00	599.00	599.00	599.00
GENTS SHOE, ART 1109 SERVICE	PAIR	999.00	999.00	999.00	999.00	999.00	999.00	999.00

Contd.

7.11 Intercity Consumer Prices March, 2015

Description	Unit	Vehari	Sargodha	Mianwali	Bahawal- pur	Bahawal- nagar	R.Y. Khan	Karachi
NYLON JOGGER 27 SIZE 2-5 ***	PAIR	1299.00	1299.00	1299.00	1299.00	1299.00	1299.00	1299.00
CHINA FOOT WEAR AV. QLTY (MALE) *	PAIR	675.00	550.00	400.00	1150.00	500.00	500.00	730.77
CHINA FOOT WEAR AV. QLTY (FEMALE) *	PAIR	325.00	550.00	400.00	1150.00	400.00	400.00	630.77
CHINA FOOT WEAR AV. QLTY (CHILDREN) *	PAIR	262.50	400.00	400.00	875.00	400.00	400.00	565.38
SHOE REPAIR HALF SOLE	PAIR	55.00	150.00	80.00	110.00	100.00	100.00	106.15
SHOES POLISH CHARGES AVERAGE SHOP	PAIR	15.00	20.00	15.00	20.00	20.00	20.00	20.00
HOUSE RENT (combined)	MONTH	4593.00	5741.00	3825.00	7182.00	4285.00	3741.00	10077.00
rent 2	pm	4593.00	5741.00	3825.00	7182.00	4285.00	3741.00	10077.00
RENT3	PM	4593.00	5741.00	3825.00	7182.00	4285.00	3741.00	10077.00
RENT4	PM	4593.00	5741.00	3825.00	7182.00	4285.00	3741.00	10077.00
RENT5	PM	4593.00	5741.00	3825.00	7182.00	4285.00	3741.00	10077.00
RENT6	PM	4593.00	5741.00	3825.00	7182.00	4285.00	3741.00	10077.00
SYNTHETIC ENEMAL ROBIALAC BALTI 3.64 LTR.	EACH	2087.00	1947.74	1700.00	2087.00	2083.00	2085.00	1750.00
SYNTHETIC ENEMAL ICI BALTI 3.64 LTR.	EACH	2165.00	1938.84	1950.00	2080.00	2165.00	2165.00	1730.00
CEMENT (LOCAL) SPECIFY BRAND NAME	BAG	500.00	492.50	500.00	505.00	492.50	490.00	543.08
BRICKS (NEW) IST CLASS	P/1000	5175.00	6225.00	4900.00	4900.00	4550.00	5000.00	0.00
CEMENT BLOCKS (6"x8"x12")	P/100	0.00	0.00	0.00	0.00	0.00	0.00	2861.54
BAJREE	100CFT	5200.00	3100.00	2500.00	4700.00	5500.00	5000.00	3592.31
SAND (BLACK PIT SAND)	K100CFT	1500.00	1500.00	2500.00	2200.00	2000.00	1600.00	0.00
TIMBER SHESHAM LOG IST QUALITY	cubmt.	42377.00	63566.00	44000.00	45909.50	56496.00	56494.00	54000.00
IRON BAR (M.S. BAR) 1/2"	P/TON	83000.00	73000.00	78000.00	79750.00	75000.00	75000.00	76615.38
CARPANTER WAGE RATE	P/DAY	575.00	700.00	800.00	600.00	675.00	700.00	861.54
MASON (RAJ) WAGE RATE	P/DAY	600.00	775.00	800.00	675.00	675.00	700.00	1061.54
UNSKILLED LABOUR WAGE RATE	P/DAY	350.00	450.00	400.00	425.00	375.00	400.00	630.77
PLUMBER WAGE RSTE	P/DAY	575.00	700.00	800.00	600.00	700.00	700.00	861.54
ELECTICIAN WAGE RATE PER DAY **	P/DAY	575.00	600.00	800.00	0.00	600.00	0.00	700.00
ELECTICIAN WAGE RATE PER POINT **	P/PNT	70.00	110.00	100.00	95.00	100.00	70.00	159.23
WATER CHARGES PER HOUSE	P/MONTH	50.00	25.00	65.00	60.00	50.00	50.00	117.50
ELECT.CHARGES UPTO 50 UNITS	P/UNIT	2.00	2.00	2.00	2.00	2.00	2.00	2.00
ELECT.CHARGES 01 - 100 UNIT	P/UNIT	5.79	5.79	5.79	5.79	5.79	5.79	5.79
ELECT.CHARGES 101 - 300 UNIT	P/UNIT	9.90	9.90	9.90	9.90	9.90	9.90	9.90
ELECT.CHARGES 301 - 1000 UNIT	P/UNIT	15.63	15.63	15.63	15.63	15.63	15.63	15.63
ELECT.CHARGES ABOVE 1000 UNIT	P/UNIT	17.71	17.71	17.71	17.71	17.71	17.71	17.71
ELEC	PM	10.21	10.21	10.21	10.21	10.21	10.21	10.21
GAS CHRg upto 3.3719 MMBTU	MMBTU	0.00	124.18	0.00	124.18	0.00	124.18	124.18
GAS CHRg 3.3719 - 6.7438 MMBTU	MMBTU	0.00	248.37	0.00	248.37	0.00	248.37	248.37
GAS CHRg 6.7438 - 10.1157 MMBTU	MMBTU	0.00	248.37	0.00	248.37	0.00	248.37	248.37
GAS CHRg10.1157 - 13.4876 MMBTU	MMBTU	0.00	620.91	0.00	620.91	0.00	620.91	620.91
GAS	PM	0.00	620.91	0.00	620.91	0.00	620.91	620.91
GAS	PM	0.00	372.55	0.00	372.55	0.00	372.55	372.55
KEROSENE OIL	LTR	86.50	85.00	95.00	84.00	87.00	88.00	101.85
FIREWOOD WHOLE	40 KG.	470.00	475.00	400.00	620.00	600.00	500.00	556.15
CHAIR SHESHAM WOOD WITH ARMS **	EACH	1900.00	2100.00	1800.00	2900.00	2500.00	1400.00	1430.77
CHAIR PLASTIC (CHAIRMAN) AVERAGE QUALITY	EACH	650.00	900.00	800.00	1150.00	800.00	850.00	780.77
TABLE SHESHAM WOOD (4X2X5") ***	EACH	3000.00	3750.00	3600.00	7800.00	10000.00	6000.00	6000.00
SOFASET WOODEN WITH FOAM SEAT **	SET	14500.00	18000.00	15000.00	27500.00	18000.00	20000.00	16000.00
COT IRON (WITH NIWAR)AV.QLTY.	EACH	1450.00	1900.00	2000.00	3900.00	2200.00	2350.00	2000.00
ALMIRAH (STEEL) 6'X3' 20 GUAGE	EACH	12000.00	11000.00	8500.00	14500.00	12000.00	7750.00	9307.69
DINNING TABLE 6 CHAIRS A.QLTY	SET	21000.00	23500.00	12000.00	29500.00	25000.00	30000.00	14615.38
SINGLE BED WITHOUT FOAM MED.	EACH	5000.00	5500.00	4000.00	9250.00	7000.00	6500.00	4500.00
MATRESS SINGLE(4"THICK)	EACH	5100.00	4900.00	4500.00	5700.00	5700.00	5700.00	5200.00
FARSHI DARI 12'X9' AV.QLTY	EACH	1175.00	1250.00	1500.00	1950.00	1500.00	1300.00	1361.54
DARI COTTON (6'x2 1/2') AV.QL	EACH	325.00	550.00	725.00	1550.00	1200.00	450.00	495.00
CARPET PLAIN AV. QLTY	SQFT.	29.00	37.50	55.00	27.50	42.00	35.00	60.00
QUILT (LIHAF) 3 KG. COTTON	EACH	775.00	1400.00	1000.00	1350.00	1200.00	750.00	1530.77
BLANKET (90" x 54")	EACH	4250.00	4500.00	3200.00	4900.00	4400.00	4000.00	2792.31
BEDSHEET SINGLE BED SUP.QLTY	EACH	625.00	700.00	500.00	1350.00	800.00	500.00	730.77
BED SHEET DOUBLE WITH TWO PILLOW COVERS SUP QLTY	SET	1225.00	1350.00	850.00	2150.00	2500.00	1800.00	1292.31
TOWEL(3'x2') AV. QALTY	EACH	275.00	190.00	280.00	187.50	300.00	300.00	226.15
CEILING FAN 48" SUPER QLTY **	EACH	3095.00	3400.00	3350.00	2550.00	3095.00	2800.00	3400.00
PEDESTAL FAN 22" SUPER QLTY	EACH	4750.00	4000.00	3500.00	3775.00	4720.00	3850.00	4400.00
REFG. DAWLENCE 10 CFT. D.DOOR	EACH	29200.00	33000.00	28000.00	30500.00	32000.00	30500.00	31100.00

Contd.

7.11 Intercity Consumer Prices March, 2015

Description	Unit	Vehari	Sargodha	Mianwali	Bahawal- pur	Bahawal- nagar	R.Y. Khan	Karachi
D-FREEZER WAVES 8 CFT.	EACH	30200.00	28500.00	25000.00	30500.00	30500.00	31000.00	28100.00
AIRCONDITIONER 1.5 TON PEL	EACH	35000.00	35000.00	41000.00	38500.00	38500.00	41000.00	40000.00
SPLIT AIR CONDITIONER 1.5 TON (SPECIFY BRAND NAME)	EACH	42500.00	42250.00	41000.00	45000.00	47000.00	43000.00	44000.00
AIRCOOLER SUPER ASIA	EACH	14400.00	13250.00	10000.00	14600.00	14500.00	11000.00	9200.00
WASHING MACHINE SINGER	EACH	15600.00	15900.00	15000.00	15700.00	15600.00	14700.00	15600.00
SEWING MACHINE(SINGER)	EACH	6210.00	5810.00	5210.00	5250.00	6260.00	6260.00	6200.00
GIZER LARGE SIZE 30 GALLON CAPACITY SUP QLTY	EACH	22900.00	19000.00	12500.00	16400.00	16500.00	20900.00	21000.00
GAS BURNER DOUBLE SPFY.BRAND	EACH	1250.00	1800.00	1550.00	1750.00	2200.00	1500.00	1861.54
ELECT. IRON PHILIPS MDL.1120	EACH	1500.00	2500.00	1600.00	1400.00	2100.00	2100.00	1600.00
ELECTRIC JUICER FOR APPLE	EACH	8250.00	4250.00	6375.00	4800.00	6000.00	4500.00	4200.00
S.STEEL DEGHCHI MEDIUM SIZE ***	EACH	737.50	475.00	525.00	1150.00	570.00	570.00	686.15
ALUMINIUM COOKING PAN (DEGCHI) MED SIZE	EACH	565.00	475.00	500.00	1050.00	1500.00	1500.00	646.15
NON STICK COOKING PAN (DEGCHI) SUP. QLTY	EACH	765.00	725.00	800.00	2000.00	1450.00	1450.00	886.15
FRYING PAN STEEL AVG. QLTY MED. SIZE	EACH	255.00	225.00	350.00	700.00	570.00	570.00	306.15
TAWA IORN (MEDIUM SIZE) AVG. QLTY	EACH	210.00	237.50	350.00	325.00	360.00	235.00	265.38
S.STEEL PLATE A.QLTY.(M.SIZE)	EACH	72.50	65.00	90.00	95.00	75.00	75.00	83.08
TABLE SPOON S.STEEL SUP.QLTY.	DOZEN	390.00	400.00	300.00	587.50	450.00	360.00	270.00
WATER SET JUG+6 GLASSES (OMROC)	SET	465.00	800.00	400.00	675.00	450.00	466.00	615.38
TEA SET PAK. CHINAWARE 21 PCS.	SET	2050.00	1900.00	1500.00	2300.00	2000.00	2000.00	1624.62
DINNER SET PLASTIC 72 PIECES SUPERIOR QLTY	SET	5500.00	5250.00	4500.00	7250.00	7800.00	7800.00	5653.85
HOTPOT SET PLASTIC 3 PCS.	SET	1425.00	1350.00	1200.00	2050.00	1250.00	1250.00	1311.54
BUCKET(BALTI) PLASTIC MED.SIZ	EACH	312.50	375.00	250.00	462.50	370.00	220.00	359.23
LOTA PLASTIC (MED SIZE) AVERAGE QUALITY	EACH	52.50	50.00	60.00	55.00	80.00	50.00	73.08
PRESURE COOKER 4 LTR.	EACH	1650.00	1300.00	1225.00	2100.00	1580.00	1580.00	1661.54
WATER COOLER 9/10 LTR.PLASTIC ***	EACH	575.00	675.00	750.00	925.00	600.00	480.00	615.38
THERMOS STARVAC 1 LTR	EACH	462.50	450.00	400.00	600.00	450.00	250.00	393.85
BULB PHILIPS 100-WATTS	EACH	30.00	27.50	25.00	30.00	30.00	30.00	35.00
TUBE LIGHT PHILIPS 40 WATTS	EACH	99.00	100.00	100.00	100.00	100.00	100.00	100.00
ELECTRIC BLUBS "0" WATTE LOCAL	EACH	20.00	20.00	20.00	20.00	25.00	25.00	25.00
ELECTRIC BLUB ENERGY SAVER 14 WATTS	EACH	170.00	165.00	150.00	175.00	180.00	175.00	170.00
WASHING SOAP 250 GMS SPECIFY BRAND NAME	EACH	40.00	40.00	35.00	40.00	40.00	40.00	20.00
SURF EXCEL 400 GMS POLY BAG	EACH	125.00	125.00	125.00	125.00	125.00	125.00	125.00
WASHING POWDER 1000 GRM	EACH	185.00	185.00	185.00	185.00	185.00	185.00	185.00
WASHING POWDER (WHEEL/ BONUS) 100 GRAMS	EACH	95.00	95.00	95.00	95.00	95.00	95.00	95.00
CLEANSER POWDER VIM 1000 GM	PKT.	77.78	77.78	72.22	77.78	72.22	72.22	72.22
FINIS 500 ML	BOTTLE	170.00	225.00	155.00	237.50	180.00	175.00	160.00
PHNYLE TYPHONE/FINIS/CARRANITE 3 LITRES	BOTTLE	145.00	145.00	169.09	165.00	150.00	160.00	120.00
HARPIC	BOTTLE	145.00	145.00	135.00	145.00	135.00	135.00	135.00
BOOT POLISH CHERRY/KIWI 50ML	EACH	111.11	100.00	100.00	111.11	100.00	100.00	100.00
ROBIN BLUE (35 GRAMS)	PKT.	50.00	45.00	50.00	50.00	45.00	45.00	35.00
TISSU PAPER PERFUMED 100 PCS.	PKT	95.00	95.00	110.00	105.00	115.00	99.00	123.08
TOILET PAPER ROLL (R.PETEL)	P/ROLL	38.00	38.00	40.00	38.00	38.00	40.00	35.00
BOOT POLISH LIQUID CHEERY BLOSSOM KIWI 75 ML	BOTTLE	150.00	130.00	150.00	150.00	140.00	140.00	140.00
MATCH BOX SMALL	EACH	2.00	2.00	2.00	2.50	2.00	2.00	2.00
DRY CELL 1.5 VOLT(LOCAL)	EACH	25.00	22.50	25.00	20.00	30.00	25.00	15.00
HAND STITCHING NEEDLE M.SIZE	PACKET	10.00	10.00	9.00	10.00	6.00	6.00	6.00
SEWING MACHINE NEEDLE (SINGER)	EACH	5.00	5.00	5.00	5.00	8.50	8.50	5.00
HOUSEHOLD SERVANT FEMALE P/T	P/MNTH	1500.00	3250.00	2000.00	1900.00	1800.00	1000.00	2153.85
MARRIAGE HALL WITH FURNITURE	P/HEAD	110.00	165.00	60.00	95.00	105.00	70.00	301.54
SEPTRAN TABLETS	10TAB.	16.00	15.00	16.00	16.00	16.00	16.00	15.00
BRUFEN TABS 200-MG.	10TAB.	10.00	10.00	10.00	10.00	10.00	10.00	10.00
PANADOL TAB. EXTRA/PLAIN	10TAB.	10.00	10.00	10.00	10.00	10.00	10.00	10.00
DISPRIN TAB.	10TAB.	10.00	10.00	10.00	10.00	10.00	10.00	10.00
TRISIL TAB.	10 TAB	10.00	10.00	10.00	10.00	10.00	10.00	10.00
FLAGYL TAB. 200 MG.	10TAB.	10.00	10.00	10.00	10.00	10.00	10.00	10.00
VENTOLIN TAB. 2MG.	10TAB.	9.00	9.00	9.00	9.00	9.00	9.00	9.00
DAONIL TAB. 5 MG.	10TAB.	17.00	17.00	17.00	17.00	17.00	17.00	17.00
ENTOX TAB.	10TAB.	10.00	10.00	10.00	10.00	10.00	10.00	10.00
RENITEC TAB. 5 MG.	10TAB.	59.00	59.00	59.00	59.00	59.00	59.00	59.00
CAC. 1000 TAB	BOTTLE	122.00	122.00	122.00	122.00	122.00	122.00	122.00
AMOXIL CAPSOLE 250 MG.S	10CAP.	36.00	36.00	36.00	36.00	36.00	36.00	36.00
CALCIUM SYRUP SANDOZ	BOTTLE	64.00	64.00	64.00	64.00	64.00	64.00	64.00

Contd.

7.11 Intercity Consumer Prices March, 2015

Description	Unit	Vehari	Sargodha	Mianwali	Bahawal-pur	Bahawal-nagar	R.Y. Khan	Karachi
LEDERPLEX SYRUP	BOTTLE	35.00	35.00	35.00	35.00	35.00	35.00	35.00
SANCOS SYRUP (50 ML.)	BOTTLE	30.00	30.00	30.00	30.00	30.00	30.00	30.00
PHENERGAN SYRUP 120 ML.	BOTTLE	33.00	33.00	33.00	33.00	33.00	33.00	33.00
CALPOL SYRUP 60 ML.	BOTTLE	28.00	28.00	28.00	28.00	28.00	28.00	28.00
HYDRYLIN SYRUP 120 ML.	BOTTLE	65.00	65.00	65.00	65.00	65.00	65.00	65.00
POLYFAX EYE OINTMENT	TUBE	21.00	21.00	21.00	21.00	21.00	21.00	21.00
BETNESOL EYE DROPS	BOTTLE	33.89	33.89	33.89	33.89	33.89	33.89	33.89
EAR DROPS (CARDISPORINE) ***	BOTTLE	21.00	21.00	21.00	21.00	21.00	21.00	21.00
BETNOVATE-N OINTMENT 5 GMS	TUBE	16.00	16.00	16.00	16.00	16.00	16.00	16.00
BURNOL CREAM 30 GRM	TUBE	16.00	16.00	16.00	16.00	16.00	16.00	16.00
VICKS VAPORUB/BALM	BOTTLE	36.00	36.00	36.00	36.00	36.00	36.00	36.00
GLYCRINE SMALL BOTTLE	BOTTLE	15.00	20.00	25.00	20.00	25.00	20.00	20.00
JOUHAR JOSHANDA	PKT.	8.00	8.00	8.00	8.00	8.00	8.00	8.00
GALXOS-D (450 GRMS)	PKT.	157.50	157.50	151.88	168.75	157.50	157.50	157.50
GRIPE-WATER WOODWARDS	BOTTLE	55.00	50.00	55.00	55.00	55.00	55.00	55.00
SANIPLAST ONE PUTTY	EACH	2.00	2.00	2.00	2.00	1.50	1.50	2.00
O.R.S. (NIMCOL)	PKT.	17.00	15.00	17.00	17.00	17.00	15.00	15.00
DETTOL (MEDIUM)	BOTTLE	46.80	46.80	46.80	46.80	46.80	46.80	46.80
COTTON BANDAGE 2" - 4"	EACH	8.00	5.00	10.00	7.00	8.00	8.00	8.62
THERMOMETER CHINA	EACH	45.00	50.00	50.00	50.00	40.00	40.00	40.00
DOCTOR (MBBS) CLINIC FEE	P/PAT.	100.00	175.00	300.00	200.00	200.00	300.00	100.00
URINE TEST (DR) CHARGES	P/TEST	50.00	50.00	60.00	90.00	50.00	60.00	100.00
BLOOD TEST (CP) CHARGES	P/TEST	237.50	225.00	210.00	225.00	120.00	100.00	230.00
SUGAR TEST (RANDOM/FASTING BOTH) CHARGES	P/TEST	60.00	90.00	120.00	120.00	100.00	150.00	256.15
ECG CHARGES	P/TEST	150.00	225.00	225.00	175.00	150.00	150.00	265.38
X-RAY (CHEST) CHARGES	P/X-RAY	200.00	350.00	300.00	200.00	200.00	250.00	300.00
CAR SUZUKI 800 CC (W/O. A/C)	EACH	651800.00	625000.00	625000.00	650800.00	645000.00	640000.00	625000.00
CAR SUZUKI 1000 CC	EACH	1076800.00	1050000.00	1050000.00	1075800.00	1040000.00	1070000.00	1034000.00
CAR TOYOTA 1300 CC	EACH	0.00	1645500.00	1441000.00	1643000.00	1570000.00	1620000.00	1682500.00
CAR HONDA CIVIC	EACH	0.00	2142000.00	0.00	0.00	2125000.00	2150000.00	2035000.00
MOTORCYCLE HONDA CD-70.	EACH	69900.00	69900.00	68500.00	69900.00	69900.00	69900.00	69900.00
MOTORCYCLE YAMAHA 100CC.	EACH	79500.00	79500.00	79500.00	80500.00	84500.00	85000.00	78600.00
MOTOR CYCLE HERO 70 CC	EACH	43000.00	42500.00	44500.00	47500.00	50000.00	48500.00	46000.00
BICYCLE WITH TYRES & TUBES	EACH	7550.00	7350.00	7500.00	7350.00	7800.00	7500.00	6000.00
TYRE CAR WITH TUBE GENERAL	EACH	3800.00	3750.00	3200.00	3800.00	3000.00	2950.00	3500.00
TYRE MOTOR CYCLE WITHOUT TUBE	EACH	1165.00	1150.00	1250.00	1283.00	1300.00	1230.00	1357.69
TYRE CYCLE SPECIFY BRAND NAME	EACH	372.50	400.00	350.00	350.00	350.00	360.00	300.00
TYRE CAR W/O TUBE	EACH	2965.00	3250.00	2800.00	4200.00	2800.00	2950.00	2730.77
PETROL SUPER	LITRE	70.29	70.29	70.29	70.29	70.29	70.29	70.29
HIGH SPEED DIESEL HSD	LITRE	80.61	80.61	80.61	80.61	80.61	80.61	80.61
CNG	K.G.	0.00	0.00	0.00	0.00	0.00	71.50	71.50
GAS CYLINDER STAND. SIZE	EACH	980.00	1100.00	1500.00	1100.00	1200.00	1150.00	990.00
MOTOR CYCLE SERVICE CHARGES	EACH	190.00	275.00	300.00	225.00	250.00	250.00	350.00
CAR SERVICE CHARGES	EACH	250.00	325.00	400.00	300.00	250.00	250.00	365.38
TYRE PUNCTURE CHARGES	EACH	45.00	50.00	50.00	55.00	80.00	50.00	50.00
CYCLE OVERHAULING CHARGES	EACH	195.00	325.00	350.00	200.00	300.00	150.00	200.00
CAR TAX FOR 800CC TO 1300CC	YEARLY	2650.00	2650.00	2650.00	2650.00	2650.00	2650.00	1750.00
TRAIN FARE ECO. 1-100 KM.	P/KM.	0.68	0.68	0.68	0.68	0.00	0.68	0.68
TRAIN FARE ECO. 101-500 KM.	P/KM.	0.98	0.98	0.98	0.98	0.00	0.98	0.98
TRAIN FARE ECO. > 500 KM.	P/KM.	0.89	0.89	0.89	0.89	0.00	0.89	0.89
TRAIN FARE IST SLP. 1-100KM	P/KM.	2.10	2.10	2.10	2.10	0.00	2.10	2.10
TRAIN FARE IST SLP.101-500 KM	P/KM.	2.59	2.59	2.59	2.59	0.00	2.59	2.59
TRAIN FARE IST SLP. > 500 KM	P/KM.	1.99	1.99	1.99	1.99	0.00	1.99	1.99
TRAIN FARE A/C SLP. 1-100KM.	P/KM	5.76	5.76	5.76	5.76	0.00	5.76	5.76
TRAIN FARE A/C SLP.101-500KM	P/KM.	4.59	4.59	4.59	4.59	0.00	4.59	4.59
TRAIN FARE A/C SLP > 500KM.	P/KM	4.16	4.16	4.16	4.16	0.00	4.16	4.16
PLATEFORM TICKET	EACH	10.00	10.00	10.00	10.00	0.00	10.00	10.00
AUTO RICKSHAW FARES	KM/MIN	35.00	60.00	60.00	80.00	50.00	50.00	75.00
FULL TONGA CHARGES	KM/MIN	0.00	0.00	75.00	70.00	0.00	0.00	70.00
TAXI 4 SEATER FARE	KM/MIN	50.00	50.00	50.00	60.00	100.00	100.00	75.00
BUS FARE MIN (WITHIN CITY)	TICKET	0.00	15.00	0.00	0.00	0.00	0.00	10.00
BUS FARE MAX (WITHIN CIT	TICKET	0.00	27.50	0.00	0.00	0.00	25.00	15.00

Contd.

7.11 Intercity Consumer Prices March, 2015

Description	Unit	Vehari	Sargodha	Mianwali	Bahawal-pur	Bahawal-nagar	R.Y. Khan	Karachi
BUS FARE OUTSIDE CITY	P/KM.	0.93	0.93	0.93	0.92	0.93	0.93	0.88
A/C BUS FARE OUTSIDE CITY	P/KM.	1.37	2.00	1.20	1.51	1.00	1.33	1.50
MINIBUS FARE MIN.WITH IN CITY	TICKET	0.00	0.00	0.00	0.00	0.00	0.00	10.00
MINIBUS FARE MAX.WITH IN CITY	TICKET	0.00	0.00	0.00	0.00	0.00	0.00	16.00
SUZUKI FARE MIN.WITH IN CITY	TICKET	0.00	10.00	15.00	10.00	10.00	0.00	10.00
SUZUKI FARE MAXIMUM W.IN CITY	TICKET	0.00	15.00	25.00	20.00	25.00	0.00	16.54
AIR FARE ECONOMY CLASS.	P/KM.	0.00	0.00	0.00	0.00	0.00	0.00	19.26
POSTAL ENVELOPE DOMESTIC	EACH	8.00	8.00	8.00	8.00	8.00	8.00	8.00
ENVELOPE FOR SAUDI ARABIA	EACH	50.00	50.00	50.00	50.00	50.00	50.00	50.00
POSTAL REGISTRATION CHARGES	EACH	28.00	28.00	28.00	28.00	28.00	28.00	28.00
U.M.S. REG CHARGES MIN.	EACH	59.00	59.00	59.00	59.00	59.00	59.00	58.00
T.C.S. CH. MIN.WITH IN ZONE	EACH	150.00	150.00	110.00	150.00	150.00	150.00	120.00
TELEPHONE CHARGES LOCAL CALL	P/CALL	3.94	3.94	3.94	3.94	3.94	3.94	3.94
TEL CHARGES OUT SIDE CITY	P/CALL	3.94	3.94	3.94	3.94	3.94	3.94	3.94
INTERNET CHARGES	P/HOUR	60.00	50.00	45.00	40.00	27.50	27.50	20.00
MOBILE CELL CHARGES	P/UNIT	3.00	3.00	3.00	4.50	2.50	3.06	3.00
FAX CHARGES (LOCAL)	P/PAGE	20.00	20.00	15.00	10.00	17.50	17.50	15.00
TELEPHONE SET AV. QLTY	EACH	975.00	825.00	525.00	1150.00	825.00	650.00	815.38
MOBILE SET NOKIA/SONY/ERICSON/SAMSUNG WITHOUT CAMERA	EACH	3200.00	2300.00	3200.00	5200.00	3650.00	3650.00	2600.00
T.V. 20" COLORED WEGA H-A21.	EACH	19000.00	22000.00	23250.00	23800.00	18000.00	17500.00	19500.00
T.V 20" COLOR CHINA/KORIA)	EACH	6650.00	6850.00	14250.00	15300.00	13000.00	12000.00	12000.00
V.C.P. PANASONIC/LG/NAT	EACH	0.00	0.00	6500.00	5500.00	5000.00	0.00	4000.00
DVD/VCD PLAYER PANASONIC/LG	EACH	4100.00	5500.00	4500.00	4950.00	5000.00	5500.00	4500.00
RADIO WITH C.PLAYER NATIONAL	EACH	1500.00	4500.00	3000.00	2100.00	1800.00	1250.00	2000.00
PERSONNEL COMPUTER (BRANDED)	EACH	40000.00	25000.00	43250.00	35000.00	66000.00	50000.00	40000.00
VID. CASSETTE BLK. TDK/SONY	EACH	190.00	165.00	150.00	200.00	180.00	100.00	140.00
COM. C.D. (TDK/IMATION)	EACH	95.00	45.00	30.00	45.00	50.00	35.00	50.00
TAPE RECORDER CASSETTE BLANK	EACH	75.00	50.00	50.00	55.00	50.00	40.00	50.00
VIDEO GAME SEGA 16 BYTE	EACH	1300.00	0.00	1500.00	1650.00	1150.00	1150.00	1400.00
CINEMA A/C. HIGH CLASS	TICKET	0.00	100.00	0.00	0.00	0.00	0.00	150.00
CINEMA NON-A/C HIGH CLASS	TICKET	0.00	0.00	0.00	35.00	0.00	30.00	120.00
CABLE CHARGES	PER MONT	300.00	250.00	250.00	275.00	300.00	250.00	400.00
TV.LICENCE FEE DOMESTIC	YEARLY	420.00	420.00	420.00	420.00	420.00	420.00	420.00
ENGLISH BOOK CLASS V1	EACH	77.00	77.00	77.00	77.00	77.00	77.00	35.10
ENGLISH BOOK CLASS IX OR X	EACH	129.00	129.00	129.00	129.00	129.00	129.00	40.30
ENG. BOOK IST.YR COMPLETE SET	EACH	82.00	82.00	82.00	82.00	82.00	82.00	118.15
ENGLISH BOOK BA/B.SC	EACH	178.00	178.00	178.00	178.00	178.00	178.00	150.00
URDU BOOK CLASS V (T.B.BORD)	EACH	70.00	70.00	70.00	70.00	70.00	70.00	54.10
URDU BOOK CLASS IX/X(T.B.B)	EACH	137.00	137.00	137.00	137.00	137.00	137.00	50.55
URDU BOOK IST.YEAR/INTER	EACH	51.00	51.00	51.00	51.00	51.00	51.00	43.30
URDU BOOK BA/B.SC	EACH	140.00	140.00	140.00	140.00	140.00	140.00	120.00
MATHS BOOK CALSS V (T.B.B)	EACH	84.00	84.00	84.00	84.00	84.00	84.00	50.90
MATHS BOOK CLASS IX OR X	EACH	236.00	236.00	236.00	236.00	236.00	236.00	187.20
MATHS BOOK IST.YEAR (T.B.B)	EACH	156.00	156.00	156.00	156.00	156.00	156.00	112.45
PAKISTAN STUDIES BOOK BA/B.SC	EACH	125.00	125.00	125.00	125.00	125.00	125.00	125.00
DAILY "DAWN"	P/COPY	19.00	19.00	19.00	19.00	19.00	19.00	19.00
DAILY "JANG"	P/COPY	12.00	12.00	12.00	12.00	12.00	12.00	12.00
DAILY "NAWA-E-WAQT"	P/COPY	12.00	12.00	12.00	12.00	12.00	12.00	12.00
WEEKLY "AKHBAR-E-JAHAN"	P/COPY	55.00	55.00	55.00	55.00	55.00	55.00	55.00
WEEKLY "MAG"	P/COPY	45.00	45.00	45.00	45.00	45.00	45.00	45.00
MONTHLY "NAUNEHAL DIGEST"	P/COPY	35.00	35.00	35.00	35.00	35.00	35.00	35.00
PAPER FOOLSCAPE (27"x17")	QUIRE	47.50	55.00	45.00	27.50	50.00	50.00	46.54
EXERCISE.BOOK LINED 80/100 PGS	EACH	45.00	60.00	45.00	70.00	70.00	70.00	31.54
PENCILGOLDFISH/DEER	EACH	6.00	6.00	6.00	5.00	7.00	7.00	6.00
PEN INK DOLLOR 57 ML BOTTLE	EACH	20.00	20.00	20.00	20.00	25.00	25.00	20.00
PHOTOSTATE PAPER 70 GM	PRT	295.00	365.00	310.00	280.00	350.00	350.00	460.00
BALL PEN (local)	EACH	5.00	7.00	6.00	5.00	8.00	7.00	8.00
FOUNTAIN PEN HERO/WINGS/CHINA	EACH	50.00	47.50	45.00	45.00	50.00	50.00	40.00
PRIVATE SCHOOL FEE ENGLISH MED. AVG. STND.(CLASS I)	P/MONTH	1125.00	900.00	800.00	2920.00	875.00	1000.00	761.54
PRIVATE SCHOOL FEE ENGLISH MED. AVG. STND (CLASS V)	P/MONTH	1125.00	1250.00	1000.00	2945.00	1087.50	1400.00	861.54
PRIVATE SCHOOL FEE ENGLISHMED. AVG. STND (CLASS VI)	P/MONTH	1350.00	1350.00	1300.00	2995.00	1125.00	1500.00	1261.54
PRIVATE SCHOOL FEE ENGLISH MED. AVG. STND (CLASS X)	P/MONTH	1425.00	1750.00	1800.00	3150.00	1650.00	1700.00	1723.08

Contd.

7.11 Intercity Consumer Prices March, 2015

Description	Unit	Vehari	Sargodha	Mianwali	Bahawal- pur	Bahawal- nagar	R.Y. Khan	Karachi
PRIVATE MEDICLE COLLEGE FEE MBBS (1ST YEAR)	P/MONTH	0.00	0.00	0.00	0.00	0.00	0.00	54166.66
PRIVATE ENGINEERING COLLEGE FEE (1STR YEAR)	P/MONTH	0.00	0.00	0.00	0.00	0.00	0.00	8333.33
GOVT. COLLEGE FEE 1ST. YEAR	MONTH	50.00	50.00	50.00	50.00	50.00	50.00	45.00
GOVT. COLLEGE FEE 4TH. YEAR	MONTH	60.00	60.00	60.00	60.00	60.00	60.00	75.00
GOVT. UNIVERSITY FEE MSC.	MONTH	183.33	80.00	100.00	110.00	110.00	110.00	1300.00
GOVT. MED. COLLEGE FEE MBBS	MONTH	0.00	0.00	0.00	1289.00	0.00	1050.00	2417.00
GOVT. ENGG. COLL. FEE I YEAR	MONTH	0.00	600.00	0.00	2000.00	0.00	500.00	1480.00
COACHING FEE FOR CLASS IX/X	P/MONTH	1200.00	400.00	1500.00	1500.00	1100.00	500.00	1800.00
COACHING CHARGES FOR CLASS 1ST YEAR/INTER (SCIENCE)	P/MONTH	1800.00	900.00	2500.00	1750.00	1500.00	700.00	2000.00
COACHING CHARGES FOR CLASS 1ST YEAR/INTER (COMMERCE)	P/MONTH	1500.00	600.00	1000.00	1500.00	1500.00	600.00	1800.00
I.T. TUITION FEES	P/MONTH	2583.00	1500.00	0.00	2417.00	0.00	2000.00	3000.00
MBA TUITION FEES	P/MONTH	2583.00	0.00	0.00	2750.00	0.00	4585.00	8153.85
BREAD TANDOORI ST. SIZE	EACH	5.00	6.50	6.00	5.00	7.00	6.00	8.31
COOKED MUTTON (AV. HOTEL)	PLATE	120.00	200.00	140.00	95.00	150.00	150.00	126.15
COOKED BEEF (AV. HOTEL)	PLATE	70.00	95.00	100.00	65.00	120.00	70.00	71.54
COOKED DAL (AV. HOTEL)	PLATE	40.00	40.00	40.00	40.00	50.00	52.50	53.08
CHICKEN BIRYANI FULL/DOUBLE	PLATE	145.00	120.00	140.00	110.00	150.00	120.00	153.08
TEA PREPARED (ORDINARY)	CUP	15.00	20.00	15.00	15.00	20.00	20.00	18.62
HAIRCUT CHARGES FOR MEN	P/CUT	65.00	70.00	50.00	95.00	60.00	60.00	66.15
BEAUTY PORL HAIR STYL CHARGE	P/STY.	262.50	200.00	250.00	390.00	300.00	300.00	380.77
SHAVING CHARGES	PER SHV	30.00	50.00	30.00	35.00	30.00	30.00	43.08
LIPSTICK S.MISS/MEDORA	EACH	110.00	110.00	110.00	90.00	120.00	120.00	90.00
NAIL POLISH S.MISS/MEDORA	EACH	60.00	110.00	95.00	95.00	60.00	60.00	90.00
PERFUME MED.SIZE MEDORA/BROACH	EACH	200.00	200.00	120.00	200.00	220.00	200.00	186.15
HAIR-OIL AMLA/CHAMBELI	BOTTLE	110.00	110.00	110.00	110.00	110.00	120.00	115.00
TOILET SOAP LUX 95 GRAMS	EACH	40.38	40.38	40.38	40.38	40.38	40.38	40.38
TOILET SOAP LIFEBOUY 140 GRM	EACH	36.00	36.00	36.00	36.00	36.00	36.00	36.00
TOILET SOAP SAFEGUARD BATH SIZE	EACH	50.00	48.00	50.00	50.00	48.00	48.00	46.00
TOOTHPASTE MACKLINES 70 GRM	EACH	50.00	50.00	50.00	50.00	50.00	50.00	50.00
TOOTHPAST MED SIZE CLGATE 70 GMS	EACH	60.67	60.67	60.67	60.67	60.67	60.67	60.67
TOOTHBRUSH SHEILD A/PLAQUE	EACH	47.50	37.50	50.00	25.00	30.00	25.00	35.00
TOOTHPOWDER DENTONIC 90 GRM	EACH	28.00	25.00	25.00	28.00	28.00	28.00	25.00
HAIR-COLOUR BEGIN (6 GMS)	EACH	95.00	95.00	100.00	100.00	100.00	100.00	95.00
HAIR COLOUR (KALAKOLA)	BOTTLE	120.00	130.00	120.00	130.00	120.00	120.00	120.00
FACECREAM PONDS (MEDIUM)	EACH	110.00	110.00	110.00	110.00	110.00	110.00	110.00
TALC POWDER VICE ROAY,B.CAT	EACH	140.00	150.00	120.00	135.00	135.00	150.00	120.00
BLADE TREET ORDINARY 10'S	PKT.	35.00	40.00	30.00	30.00	35.00	30.00	38.00
BLADE 7-O-CLOCK STAIN. 5'S	PKT.	30.00	30.00	35.00	30.00	35.00	30.00	35.00
SHAMPOO SUNSILK/PAINTIN 100 ML	BOTTLE	110.00	110.00	110.00	110.00	110.00	110.00	110.00
BEAUTY CREAM (FAIR & LOVELY)	EACH	155.00	155.00	155.00	155.00	155.00	155.00	99.00
HAIR REMOVING CREAM (EU-CREAM)	TUBE	60.00	60.00	65.00	60.00	65.00	60.00	60.00
GEL MEDIUM SIZE	BOTTLE	60.00	85.00	85.00	100.00	130.00	100.00	60.00
DISPOSABLE RAZOR GILLET-II	EACH	45.00	40.00	45.00	40.00	45.00	42.00	35.00
SHAVING CREAM TOUCH-ME/ADM.	EACH	60.00	60.00	60.00	65.00	65.00	60.00	60.00
GOLD TEZABI 24 CT	10 GM.	39437.00	44350.00	40000.00	39851.00	39695.00	39679.00	39780.00
SILVER TEZABI 24 CT	10 GM.	600.00	725.00	700.00	574.00	600.00	578.00	580.00
ARTIFICIAL JEWELLARY SET	SET	525.00	550.00	900.00	725.00	1000.00	300.00	1261.54
WRIST WATCH GENTS CITIZEN (ORIGINAL) ***	EACH	3500.00	7000.00	4100.00	7200.00	3200.00	3000.00	2000.00
WRIST WATCH LADIES CITIZEN (ORIGINAL) ***	EACH	3500.00	7000.00	4100.00	7000.00	3200.00	3000.00	2000.00
WALL CLOCK QUARTZ AV.QLTY	EACH	525.00	550.00	600.00	1100.00	600.00	500.00	400.00
SUITCASE REXIN (24"x16"x6")	EACH	810.00	1750.00	1000.00	1600.00	1500.00	1200.00	1061.54
TRUNK MEDIUM SIZE ***	EACH	962.50	1800.00	1990.00	1800.00	1400.00	1200.00	1592.31
PURSE LADIES (LEATHER) AVERAGE QUALITY	EACH	512.50	550.00	700.00	1100.00	1200.00	1100.00	1061.54

7.11 Intercity Consumer Prices March, 2015

Description	Unit	Hyder- abad	Nawab- shah	Mirpurkhas	Mithi	Sukkar	Larkana	Dadu
WHEAT	10 KG.	320.00	350.00	300.00	300.00	340.00	312.50	350.00
WHEAT FLOUR FINE/SUPERIOR.	KG.	48.75	42.00	48.00	48.00	40.00	40.00	40.00
WHEAT FLOUR AVG. QLTY	KG.	41.50	40.00	38.00	38.00	38.00	38.00	38.00
WHEAT FLOUR BAG	10 KG.	415.00	420.00	380.00	380.00	370.00	380.00	400.00
MAIDA	KG.	50.00	50.00	48.00	55.00	50.00	45.00	50.00
SUJI	KG.	50.63	60.00	48.00	48.00	55.00	50.00	50.00
BESAN AV. QLTY.	KG.	80.00	80.00	70.00	72.00	80.00	85.00	80.00
RICE BASMATI SUP. QLTY.	KG.	130.00	130.00	125.00	130.00	140.00	140.00	140.00
RICE BASMATI 385/386	KG.	76.88	70.00	60.00	65.00	75.00	75.00	70.00
RICE BASMATI BROKEN AV.QLTY	KG.	77.50	70.00	40.00	40.00	65.00	80.00	55.00
RICE IRRI-6 (SINDH/PUNJAB)	KG.	50.00	35.00	35.00	37.00	47.50	32.00	40.00
VERMICELLI	KG.	80.00	80.00	85.00	85.00	80.00	70.00	70.00
BREAD PLAIN MEDIUM SIZE	EACH	44.00	48.00	45.00	45.00	50.00	40.00	45.00
RUSK (PAPAY)	KG.	160.00	200.00	140.00	150.00	230.00	200.00	240.00
BISCUITS-PACKED	PKT	35.00	35.00	35.00	35.00	35.00	35.00	35.00
BISCUIT-BAKERY (LOOSE)	250 GM	63.75	90.00	50.00	50.00	60.00	100.00	60.00
CORNFLAKS FAUJI 225 GM.	PKT	166.50	225.00	180.00	180.00	176.40	180.00	166.50
SAMOSA (VEGATABLE)	EACH	10.00	7.00	10.00	8.00	11.00	12.00	15.00
PASTRY AV.QLTY.	EACH	18.00	20.00	15.00	10.00	12.50	37.50	20.00
PATTIES (VEGATABLES)	EACH	10.50	6.00	15.00	10.00	12.50	18.00	10.00
NIMCO	250 GM	52.50	90.00	60.00	60.00	70.00	60.00	50.00
CHIPS	250 GM	70.00	90.00	60.00	60.00	75.00	80.00	60.00
BEEF WITH BONE AV.QLTY.	KG	300.00	350.00	240.00	0.00	290.00	290.00	280.00
MUTTON AV.QLTY.	KG	575.00	550.00	550.00	500.00	535.00	600.00	600.00
CHICKEN FARM BROILER (LIVE)	KG	125.00	130.00	124.00	134.00	136.00	135.00	150.00
FISH-RAHU MEDIUM SIZE	KG	300.00	350.00	275.00	300.00	325.00	275.00	360.00
MILK FRESH (UNBOILED)	LTR.	80.00	80.00	70.00	60.00	75.00	80.00	80.00
CURD	KG.	106.00	100.00	80.00	78.00	90.00	95.00	100.00
MILK TETRA PACK 1/2 LTR.	PKT.	50.00	60.00	60.00	60.00	60.00	60.00	60.00
LACTOGEN 400 GRAMS	PKT.	425.00	415.00	400.00	400.00	425.00	425.00	430.00
POWDER MILK NIDO 400GM.	PKT	350.00	340.00	325.00	325.00	350.00	350.00	350.00
MILK POWDER LOOSE/PACKED	KG.	562.50	560.00	480.00	480.00	480.00	450.00	370.00
BUTTER LOCAL PACKED	50 GM.	25.00	52.00	25.00	25.00	27.50	27.00	30.00
EGGS FARM	DOZ	100.00	100.00	90.00	100.00	94.00	90.00	100.00
MUSTARD OIL AV.QLTY.	KG.	140.00	170.00	125.00	125.00	125.00	200.00	160.00
COOKING OIL (DALDA)	2.5LTR	492.50	520.00	550.00	550.00	515.00	530.00	500.00
COOKING OIL (PAKWAN) OTHER BRAND SPECIFY	2.5 LTR	492.50	480.00	540.00	540.00	515.00	410.00	500.00
VEGETABLE GHEE TIN	2.5KG.	477.50	485.00	530.00	530.00	505.00	520.00	500.00
VEGETABLE GHEE (LOOSE)	KG.	140.00	135.00	150.00	150.00	145.00	130.00	110.00
DATES AV.QLTY.	KG.	152.50	220.00	90.00	80.00	230.00	155.00	200.00
PISTACHIO AV.QLTY.	50 GM.	130.00	100.00	90.00	95.00	150.00	130.00	120.00
ALMONDS WHOLE AV.QLTY.	KG.	575.00	600.00	650.00	660.00	850.00	1200.00	620.00
COCONUT DRY AV.QLTY.	KG.	292.50	220.00	250.00	250.00	280.00	260.00	280.00
RAISINS AV.QLTY.	50 GM.	20.00	25.00	20.00	15.00	27.50	20.00	25.00
GROUNDNUTS (WITH SHELL)	KG.	160.00	130.00	120.00	125.00	240.00	150.00	130.00
MALTA/MOSAMBI	DOZ	120.00	100.00	150.00	145.00	120.00	70.00	150.00
KINNU	DOZ	65.00	60.00	80.00	90.00	90.00	80.00	130.00
APPLE	KG	82.50	120.00	100.00	100.00	135.00	100.00	120.00
ALOO BUKHARA	KG	0.00	0.00	0.00	0.00	0.00	0.00	0.00
POMEGRANATE (ANNAR)	KG	0.00	0.00	0.00	0.00	0.00	0.00	0.00
GRAPES	KG	0.00	0.00	0.00	0.00	0.00	0.00	0.00
BANANAS	DOZ	53.75	80.00	50.00	50.00	50.00	55.00	30.00
MANGO KALMI	KG	0.00	0.00	0.00	0.00	0.00	0.00	0.00
GUAVA	KG	42.50	60.00	50.00	60.00	50.00	35.00	50.00
WATERMELON (TURBOOZ)	KG	0.00	0.00	0.00	0.00	0.00	0.00	0.00
MUSKMELON (KHARBOOZA)	KG	0.00	0.00	0.00	0.00	0.00	0.00	0.00
SWEETMELON (GARMA)	KG	0.00	0.00	0.00	0.00	0.00	0.00	0.00
PULSE MASOOR (WHOLE)	KG.	108.75	100.00	110.00	130.00	115.00	105.00	110.00
PULSE MASOOR (WASHED)	KG.	131.25	120.00	130.00	120.00	140.00	120.00	120.00
PULSE MOONG (WASHED)	KG.	173.13	160.00	176.00	178.00	165.00	155.00	160.00
PULSE MASH (WASHED)	KG.	150.00	160.00	145.00	145.00	150.00	150.00	140.00
PULSE GRAM	KG.	80.00	80.00	80.00	78.00	85.00	75.00	80.00

Contd.

7.11 Intercity Consumer Prices March, 2015

Description	Unit	Hyder- abad	Nawab- shah	Mirpurkhas	Mithi	Sukkar	Larkana	Dadu
GRAM WHOLE BLACK AV QLTY.	KG.	72.50	70.00	65.00	60.00	85.00	90.00	70.00
GRAM WHOLE YELLOW AV.QLTY	KG.	112.50	100.00	90.00	100.00	110.00	105.00	100.00
BEANS (LAL LOBIA)	KG.	132.50	100.00	100.00	105.00	155.00	140.00	140.00
POTATOES	KG	20.00	25.00	15.00	15.00	20.00	20.00	15.00
ONION	KG	18.75	20.00	20.00	20.00	20.00	22.50	22.50
TURNIP	KG	35.00	30.00	30.00	30.00	20.00	20.00	20.00
RADISH	KG	30.00	20.00	20.00	15.00	20.00	20.00	30.00
TOMATOES	KG	46.25	50.00	40.00	45.00	55.00	60.00	50.00
CABBAGE	KG	44.38	50.00	25.00	30.00	30.00	40.00	20.00
CAULIFLOWER	KG	45.00	40.00	30.00	30.00	35.00	30.00	20.00
BRINJAL	KG	0.00	0.00	0.00	0.00	0.00	0.00	0.00
PUMPKIN	KG	0.00	0.00	0.00	0.00	0.00	0.00	0.00
BOTTLEGOURD	KG	0.00	0.00	0.00	0.00	0.00	0.00	0.00
LADY FINGER	KG	0.00	0.00	0.00	0.00	0.00	0.00	0.00
PEAS	KG	43.75	60.00	50.00	50.00	40.00	55.00	70.00
SPINACH	KG	0.00	0.00	0.00	0.00	0.00	0.00	0.00
TINDA	KG	0.00	0.00	0.00	0.00	0.00	0.00	0.00
TURAI	KG	0.00	0.00	0.00	0.00	0.00	0.00	0.00
KARAILA	KG	0.00	0.00	0.00	0.00	0.00	0.00	0.00
ARVI	KG	0.00	0.00	0.00	0.00	0.00	0.00	0.00
CHILLIES GREEN	KG	160.00	100.00	140.00	150.00	120.00	110.00	110.00
CARROT	KG	32.50	30.00	25.00	25.00	27.50	30.00	20.00
COCUMBER (KHEERA)	KG	43.75	40.00	40.00	50.00	30.00	40.00	50.00
LEMON	250GM	42.50	40.00	40.00	50.00	20.00	30.00	30.00
SUGAR REFINED	KG.	52.00	52.00	51.00	52.00	52.00	52.00	52.00
GUR AV.QLTY	KG.	86.25	70.00	65.00	75.00	67.50	65.00	70.00
HONEY LANGANESE 500 GM.	BOTTLE	800.00	800.00	740.00	740.00	750.00	820.00	750.00
MILO 200 GM.	BOTTLE	150.00	170.00	209.00	190.00	206.00	220.00	200.00
CUSTARD POWDER RAFHAN 300 GM.	PKT	75.00	70.00	75.00	75.00	75.00	70.00	75.00
TOFFEE (HILAL)	EACH	1.00	1.00	1.00	1.00	1.00	2.00	1.00
CHOWKELATE CANDY (SMALL SIZE)	EACH	5.00	5.00	5.00	5.00	5.00	5.00	5.00
SWEETMEAT (MIXED)	KG	332.50	350.00	300.00	300.00	380.00	440.00	350.00
ICE CREAM WALLS	CUP.	40.00	40.00	40.00	40.00	40.00	40.00	40.00
ICE	KG	10.00	8.00	10.00	10.00	7.00	15.00	10.00
JAM AHMED/MITCHELLES	BOTTLE	130.00	120.00	120.00	120.00	130.00	120.00	125.00
SQUASH-MITCHELLES	BOTTLE	150.00	140.00	135.00	135.00	150.00	135.00	135.00
ROOH AFZA	BOTTLE	140.00	150.00	140.00	140.00	145.00	140.00	150.00
JAM-E-SHIREEN	BOTTLE	150.00	150.00	145.00	145.00	150.00	140.00	150.00
SAUNF	50 GM	20.00	20.00	12.00	16.00	20.00	20.00	20.00
CINAMON LOOSE AV. QLTY	50 GM.	25.00	35.00	25.00	25.00	20.00	20.00	20.00
CUMINSEED WHITE NATIONAL	50 GM.	52.00	50.00	50.00	50.00	52.00	50.00	54.00
PEPPER BLACK NATIONAL	50 GM.	96.00	96.00	92.00	92.00	96.00	96.00	96.00
CLOVES LOOSE AV.QLTY	50 GM.	89.38	90.00	75.00	85.00	90.00	95.00	100.00
CARDAMOM LARGE LOOSE AV.QLTY	50 GM.	161.25	100.00	150.00	150.00	110.00	130.00	90.00
CARDAMOM SMALL AV.QLTY	50 GM.	98.75	100.00	60.00	65.00	80.00	105.00	80.00
SALT-POWDERED (LAHORI) LOOSE	KG.	10.00	8.00	8.00	10.00	9.00	10.00	10.00
SALT POWDERED (NATIONAL/SHAN)	PKT	25.00	25.00	20.00	20.00	25.00	25.00	25.00
CHILLIES POWD.NATIONAL 200GM	PKT	105.00	105.00	105.00	105.00	105.00	105.00	105.00
CHILLIES POWDER LOOS	KG.	286.25	250.00	240.00	230.00	250.00	225.00	260.00
CORRIANDER SEED POWD.NATIONAL	PKT	88.00	88.00	78.00	78.00	104.00	78.00	104.00
CORRIANDER SEED (LOOSE)	KG.	210.00	250.00	240.00	240.00	220.00	235.00	240.00
TURMERIC POWD.NATIONAL 50GM	PKT.	35.00	35.00	35.00	35.00	35.00	35.00	35.00
CURRY POWD. NATIONAL 200 GM	PKT.	87.00	86.00	86.00	86.00	86.00	86.00	86.00
TOMATO KETCHUP AHMED/MITCHL	BOTTLE	75.00	100.00	85.00	85.00	80.00	102.50	90.00
PICKLES AHMED/MITCHELLES	BOTTLE	105.00	95.00	90.00	90.00	110.00	110.00	125.00
VINEGAR SYNTHETIC (SIRKA)	BOTTLE	50.00	80.00	50.00	55.00	90.00	85.00	85.00
GARLIC	KG	142.50	170.00	140.00	150.00	120.00	120.00	120.00
GINGER	KG	153.75	230.00	160.00	170.00	140.00	140.00	130.00
TAPAL DANEDAR TEA 200GM PACKET	PKT	129.47	129.47	129.47	129.47	126.32	126.32	126.32
TEA LIPTON YELLOW LABEL 200GM.	PKT.	138.95	131.58	138.95	138.95	131.58	128.42	128.42
TEA LOOSE KENYA AV.QLTY 250GM.	PKT.	120.00	125.00	150.00	150.00	130.00	125.00	135.00
COFFEE-NESCAFE 75 GM. **	BOTTLE	300.00	320.00	300.00	300.00	320.00	345.00	360.00

Contd.

7.11 Intercity Consumer Prices March, 2015

Description	Unit	Hyder- abad	Nawab- shah	Mirpurkhas	Mithi	Sukkar	Larkana	Dadu
COLD DRINK (STANDARD SIZ)	BOTTLE	25.00	20.00	25.00	25.00	25.00	25.00	25.00
FRUIT JUICE TETRA PACK	PKT.	18.00	15.00	15.00	15.00	15.00	15.00	15.00
MINERAL WATER NESTLE 1.5 LTR	BOTTLE	45.00	50.00	45.00	45.00	45.00	45.00	50.00
CIGARETTES K-2 10'S **	PKT	46.00	46.00	50.00	50.00	45.00	45.00	46.00
CIGARETTES CAPSTAN 10'S **	PKT	50.00	50.00	50.00	50.00	45.00	50.00	48.00
CIGARETTES GOLD LEAF 20'S	PKT	105.00	100.00	100.00	100.00	96.00	97.50	100.00
CIGARETTES MORVEN GOLD 20'S	PKT	50.00	50.00	50.00	50.00	45.00	50.00	48.00
BETEL LEAVES	50GM.	62.50	70.00	60.00	65.00	70.00	70.00	80.00
BETEL NUTS	KG.	260.00	240.00	260.00	265.00	350.00	230.00	300.00
LONG CLOTH 57" GUL AHMED/AL-KARAM	METER	210.00	300.00	170.00	170.00	230.00	195.00	230.00
SHIRTING AV.QLTY.	METER	130.00	200.00	100.00	100.00	120.00	130.00	130.00
PANT CLOTH W & WEAR AV.QLTY	METER	387.50	450.00	300.00	300.00	450.00	350.00	300.00
LAWN PRINTED GUL AHMED/AL-KARAM	METER	215.00	360.00	215.00	220.00	375.00	333.00	230.00
GEORGETTE AV.QLTY	METER	110.00	225.00	130.00	140.00	150.00	130.00	100.00
LINEN AV.QLTY ***	METER	130.00	150.00	140.00	150.00	140.00	175.00	120.00
HEAVY WT SUITING LAWERNCPUR AVG QLTY	METER	1250.00	1400.00	1400.00	1400.00	1250.00	1100.00	900.00
HEAVY WT SUITING LAWERNCPUR SUP QLTY	METER	2250.00	2300.00	1500.00	1500.00	1500.00	1300.00	1300.00
TROPICAL SUITING LAW.PUR	METER	1100.00	925.00	900.00	900.00	1000.00	900.00	750.00
PANT BOY 24"/26" LENGTH.	EACH	343.75	900.00	300.00	325.00	400.00	325.00	500.00
SHIRT BOY 24"/26" LENGTH	EACH	300.00	800.00	250.00	250.00	400.00	320.00	400.00
SCHOOL UNI. PANT,SHIRT BOYS	SUIT	583.33	900.00	600.00	650.00	600.00	500.00	540.00
SCHOOL UNI. KAMEEZ,SHAL.BOYS	SUIT	583.33	800.00	500.00	500.00	600.00	520.00	475.00
SCHOOL UNI. KAMEEZ,SHAL.GIRL	SUIT	500.00	900.00	650.00	680.00	600.00	520.00	540.00
FROCK W/WEAR GIRLS	EACH	983.33	850.00	550.00	400.00	900.00	480.00	630.00
AWAMI-SUIT W & W(BOY) 24"/26	SUIT	600.00	850.00	700.00	700.00	900.00	570.00	685.00
AWAMI-SUIT W&W (GENTS)AV.QLTY	SUIT	1000.00	1200.00	1000.00	800.00	1000.00	820.00	960.00
PULLOVER GENTS OXFORD/BON.	EACH	2410.00	2800.00	2000.00	2000.00	2200.00	2085.00	2800.00
PULLOVER LADIES OXFORD/BON.	EACH	2310.00	2500.00	1800.00	1800.00	2000.00	1800.00	2400.00
PULLOVER (GENTS) OTHERS A.QTY	EACH	900.00	1500.00	600.00	700.00	800.00	700.00	600.00
SECOND-HAND COAT FOR MEN	EACH	300.00	350.00	400.00	525.00	400.00	400.00	300.00
SECONDHAND SWEETER FOR MEN DUP QLTY	EACH	140.00	300.00	300.00	325.00	225.00	290.00	200.00
SECONDHAND WINTER JACKET	EACH	225.00	450.00	280.00	260.00	400.00	425.00	250.00
UNDERWEAR AV.QLTY MEDIUM SIZE	EACH	76.88	150.00	70.00	70.00	110.00	140.00	60.00
VEST FOR MEN AV.QLTY.	EACH	95.00	100.00	60.00	60.00	100.00	95.00	100.00
VEST/SHAMEEZ (WOMEN) AVG. QLTY	EACH	100.00	350.00	60.00	65.00	120.00	140.00	140.00
SOCKS NYLON (PAKISTANI)	PAIR	60.00	100.00	50.00	50.00	90.00	82.50	50.00
BRASSIER AV.QLTY.	EACH	106.25	250.00	125.00	80.00	135.00	180.00	100.00
BRASSIER SUP QLTY	EACH	200.00	400.00	300.00	300.00	300.00	280.00	200.00
DOPATTA GEORGETTE AV.QLTY.	EACH	200.00	350.00	300.00	300.00	225.00	300.00	250.00
DOPATTA COTTON AV GLTY	EACH	150.00	300.00	190.00	200.00	175.00	220.00	200.00
CHADDAR (W/WEAR) (2x2.5 MTR)	EACH	312.50	1000.00	350.00	300.00	275.00	520.00	350.00
LUNGI/DHOTI(COTTON) AVG. QLTY	EACH	287.50	300.00	350.00	310.00	250.00	480.00	250.00
HANDKERCHIEF AVG. QLTY PAK	EACH	30.00	60.00	40.00	40.00	50.00	50.00	45.00
HANDKERCHIEF SUP. QLTY PAK	EACH	60.00	120.00	65.00	60.00	77.50	75.00	120.00
GLOVES AV QLTY	PAIR	60.00	80.00	70.00	60.00	90.00	55.00	100.00
AZARBAND COTTON AVG. QLTY	EACH	11.00	25.00	10.00	8.00	20.00	22.50	15.00
SEWING THREAD/REEL(ASLI PARI)	EACH	6.00	7.00	5.00	5.00	7.00	7.00	7.00
WASHING CHARGES PAINT & SHIRT	SUIT	95.00	50.00	60.00	50.00	55.00	60.00	40.00
DRY CLEANING SUIT COAT PANT	SUIT	246.67	150.00	200.00	200.00	250.00	270.00	160.00
WASHING CH. (KAMIZ-SHALWAR)	PAIR	65.00	80.00	50.00	50.00	50.00	50.00	30.00
TAILORING SHIRT	EACH	325.00	350.00	200.00	250.00	400.00	350.00	200.00
TAILORING CHARGES PANT (MEN)	EACH	525.00	500.00	250.00	250.00	600.00	500.00	300.00
TAILORING COAT-PANT SUIT	SUIT	3450.00	4000.00	3000.00	3000.00	4000.00	3200.00	3200.00
TAILORING AWAMI-SUIT (MALE)	SUIT	475.00	600.00	350.00	300.00	550.00	575.00	475.00
TAILORING SUIT FEMALE	SUIT	287.50	500.00	350.00	300.00	550.00	575.00	250.00
GENTS SHOES PAUL BATA	PAIR	1199.00	1199.00	1199.00	1199.00	1199.00	1199.00	1199.00
GENTS SANDAL BATA	PAIR	699.00	699.00	699.00	699.00	699.00	699.00	699.00
GENTS SPOUNG CHAPPAL BATA	PAIR	179.00	179.00	179.00	179.00	179.00	179.00	179.00
LADIES SANDAL BATA	PAIR	499.00	499.00	499.00	499.00	499.00	499.00	499.00
LADIES SPOUNG CHAPPAL BATA	PAIR	179.00	179.00	179.00	179.00	179.00	179.00	179.00
CHILD SHOE POWER LITE BATA	PAIR	599.00	599.00	599.00	599.00	599.00	599.00	599.00
GENTS SHOE, ART 1109 SERVICE	PAIR	999.00	999.00	999.00	999.00	999.00	999.00	999.00

Contd.

7.11 Intercity Consumer Prices March, 2015

Description	Unit	Hyder- abad	Nawab- shah	Mirpurkhas	Mithi	Sukkar	Larkana	Dadu
NYLON JOGGER 27 SIZE 2-5 ***	PAIR	1299.00	1299.00	1299.00	1299.00	1299.00	1299.00	1299.00
CHINA FOOT WEAR AV. QLTY (MALE) *	PAIR	550.00	600.00	450.00	400.00	500.00	750.00	800.00
CHINA FOOT WEAR AV. QLTY (FEMALE) *	PAIR	400.00	400.00	250.00	240.00	425.00	300.00	450.00
CHINA FOOT WEAR AV. QLTY (CHILDREN) *	PAIR	400.00	380.00	200.00	220.00	425.00	300.00	591.00
SHOE REPAIR HALF SOLE	PAIR	80.00	80.00	70.00	50.00	65.00	150.00	50.00
SHOES POLISH CHARGES AVERAGE SHOP	PAIR	11.00	20.00	12.50	10.00	15.00	20.00	10.00
HOUSE RENT (combined)	MONTH	5475.00	3500.00	4604.00	3159.00	5438.00	3934.00	3193.00
rent 2	pm	5475.00	3500.00	4604.00	3159.00	5438.00	3934.00	3193.00
RENT3	PM	5475.00	3500.00	4604.00	3159.00	5438.00	3934.00	3193.00
RENT4	PM	5475.00	3500.00	4604.00	3159.00	5438.00	3934.00	3193.00
RENT5	PM	5475.00	3500.00	4604.00	3159.00	5438.00	3934.00	3193.00
RENT6	PM	5475.00	3500.00	4604.00	3159.00	5438.00	3934.00	3193.00
SYNTHETIC ENEMAL ROBIALAC BALTI 3.64 LTR.	EACH	1609.50	1580.00	1850.00	1850.00	1900.00	2100.00	1450.00
SYNTHETIC ENEMAL ICI BALTI 3.64 LTR.	EACH	2070.00	1890.00	1850.00	1850.00	1900.00	2100.00	1450.00
CEMENT (LOCAL) SPECIFY BRAND NAME	BAG	535.00	535.00	550.00	550.00	550.00	540.00	540.00
BRICKS (NEW) IST CLASS	P/1000	5000.00	5500.00	4000.00	5000.00	5000.00	4500.00	3850.00
CEMENT BLOCKS (6"x8"x12")	P/100	0.00	0.00	0.00	0.00	0.00	0.00	0.00
BAJREE	100CFT	2862.50	2200.00	2800.00	4600.00	2650.00	4000.00	2500.00
SAND (BLACK PIT SAND)	K100CFT	0.00	2000.00	0.00	2000.00	1500.00	1200.00	2000.00
TIMBER SHESHAM LOG IST QUALITY	cubmt.	38845.00	0.00	0.00	0.00	37044.00	42377.00	55500.00
IRON BAR (M.S. BAR) 1/2"	P/TON	76000.00	76000.00	75000.00	76000.00	72000.00	72000.00	72000.00
CARPANTER WAGE RATE	P/DAY	800.00	900.00	700.00	600.00	750.00	800.00	600.00
MASON (RAJ) WAGE RATE	P/DAY	800.00	1000.00	700.00	600.00	750.00	800.00	800.00
UNSKILLED LABOUR WAGE RATE	P/DAY	500.00	450.00	400.00	400.00	375.00	400.00	350.00
PLUMBER WAGE RSTE	P/DAY	800.00	800.00	700.00	600.00	750.00	600.00	450.00
ELECTICIAN WAGE RATE PER DAY **	P/DAY	700.00	700.00	0.00	0.00	0.00	600.00	400.00
ELECTICIAN WAGE RATE PER POINT **	P/PNT	90.00	160.00	100.00	75.00	87.50	120.00	60.00
WATER CHARGES PER HOUSE	P/MONTH	191.00	40.00	40.00	200.00	57.50	150.00	35.00
ELECT.CHARGES UPTO 50 UNITS	P/UNIT	2.00	2.00	2.00	2.00	2.00	2.00	2.00
ELECT.CHARGES 01 - 100 UNIT	P/UNIT	5.79	5.79	5.79	5.79	5.79	5.79	5.79
ELECT.CHARGES 101 - 300 UNIT	P/UNIT	9.90	9.90	9.90	9.90	9.90	9.90	9.90
ELECT.CHARGES 301 - 1000 UNIT	P/UNIT	15.63	15.63	15.63	15.63	15.63	15.63	15.63
ELECT.CHARGES ABOVE 1000 UNIT	P/UNIT	17.71	17.71	17.71	17.71	17.71	17.71	17.71
ELEC	PM	10.21	10.21	10.21	10.21	10.21	10.21	10.21
GAS CHRg upto 3.3719 MMBUT	MMBTU	124.18	124.18	124.18	0.00	124.18	124.18	124.18
GAS CHRg 3.3719 - 6.7438 MMBUT	MMBTU	248.37	248.37	248.37	0.00	248.37	248.37	248.37
GAS CHRg 6.7438 - 10.1157 MMBUT	MMBTU	248.37	248.37	248.37	0.00	248.37	248.37	248.37
GAS CHRg10.1157 - 13.4876 MMBUT	MMBTU	620.91	620.91	620.91	0.00	620.91	620.91	620.91
GAS	PM	620.91	620.91	620.91	0.00	620.91	620.91	620.91
GAS	PM	372.55	372.55	372.55	0.00	372.55	372.55	372.55
KEROSENE OIL	LTR	90.00	100.00	75.00	77.00	82.00	90.00	105.00
FIREWOOD WHOLE	40 KG.	425.00	400.00	400.00	350.00	400.00	400.00	400.00
CHAIR SHESHAM WOOD WITH ARMS **	EACH	900.00	2000.00	1000.00	1100.00	1750.00	2450.00	1250.00
CHAIR PLASTIC (CHAIRMAN) AVERAGE QUALITY	EACH	650.00	800.00	500.00	650.00	700.00	850.00	800.00
TABLE SHESHAM WOOD (4X2X5") ***	EACH	3616.67	6000.00	2600.00	2800.00	4500.00	7700.00	5500.00
SOFASET WOODEN WITH FOAM SEAT **	SET	11166.67	18000.00	12000.00	12000.00	12500.00	15000.00	20000.00
COT IRON (WITH NIWAR)AV.QLTY.	EACH	1500.00	2500.00	2000.00	2000.00	2250.00	3200.00	2600.00
ALMIRAH (STEEL) 6'X3' 20 GUAGE	EACH	6416.67	10000.00	6500.00	7000.00	12000.00	9600.00	14000.00
DINNING TABLE 6 CHAIRS A.QLTY	SET	13500.00	21000.00	11000.00	11000.00	19500.00	17000.00	25000.00
SINGLE BED WITHOUT FOAM MED.	EACH	5533.33	6800.00	3500.00	3800.00	8000.00	5000.00	6500.00
MATRESS SINGLE(4"THICK)	EACH	4750.00	4800.00	6100.00	6100.00	4500.00	4900.00	6100.00
FARSHI DARI 12'X9' AV.QLTY	EACH	866.67	1450.00	800.00	800.00	900.00	1300.00	800.00
DARI COTTON (6'x2 1/2') AV.QL	EACH	323.33	700.00	400.00	500.00	350.00	575.00	300.00
CARPET PLAIN AV. QLTY	SQFT.	36.00	38.00	35.00	40.00	32.50	90.00	22.00
QUILT (LIHAF) 3 KG. COTTON	EACH	512.50	900.00	600.00	700.00	900.00	780.00	600.00
BLANKET (90" x 54")	EACH	2500.00	4000.00	2000.00	2200.00	3750.00	3100.00	3500.00
BEDSHEET SINGLE BED SUP.QLTY	EACH	316.67	700.00	400.00	400.00	500.00	850.00	600.00
BED SHEET DOUBLE WITH TWO PILLOW COVERS SUP QLTY	SET	525.00	1300.00	600.00	600.00	900.00	1250.00	1100.00
TOWEL(3'x2') AV. QALTY	EACH	180.00	300.00	100.00	110.00	237.50	235.00	150.00
CEILING FAN 48" SUPER QLTY **	EACH	2480.00	3000.00	2500.00	2500.00	2850.00	3600.00	2500.00
PEDESTAL FAN 22" SUPER QLTY	EACH	3700.00	3800.00	4000.00	4000.00	3850.00	4600.00	3600.00
REFG. DAWLENCE 10 CFT. D.DOOR	EACH	30400.00	27500.00	27000.00	27300.00	32500.00	32000.00	28500.00

Contd.

7.11 Intercity Consumer Prices March, 2015

Description	Unit	Hyder- abad	Nawab- shah	Mirpurkhas	Mithi	Sukkar	Larkana	Dadu
D-FREEZER WAVES 8 CFT.	EACH	27900.00	28000.00	28900.00	29000.00	30000.00	33000.00	25000.00
AIRCONDITIONER 1.5 TON PEL	EACH	41800.00	41000.00	41800.00	41800.00	52000.00	47000.00	55000.00
SPLIT AIR CONDITIONER 1.5 TON (SPECIFY BRAND NAME)	EACH	40000.00	45000.00	46000.00	46500.00	41000.00	43500.00	43000.00
AIRCOOLER SUPER ASIA	EACH	8500.00	9000.00	10000.00	9000.00	12300.00	12000.00	11000.00
WASHING MACHINE SINGER	EACH	15600.00	14700.00	15600.00	15600.00	15900.00	15600.00	14700.00
SEWING MACHINE(SINGER)	EACH	5895.00	5200.00	5860.00	5860.00	5860.00	5860.00	5200.00
GIZER LARGE SIZE 30 GALLON CAPACITY SUP QLTY	EACH	22100.00	20000.00	15500.00	15600.00	16000.00	15600.00	14000.00
GAS BURNER DOUBLE SPFY.BRAND	EACH	1500.00	1800.00	1400.00	1500.00	1900.00	1650.00	2000.00
ELECT. IRON PHILIPS MDL.1120	EACH	1700.00	1600.00	1200.00	1500.00	1700.00	2100.00	2000.00
ELECTRIC JUICER FOR APPLE	EACH	3600.00	6000.00	3000.00	3000.00	1700.00	5000.00	3500.00
S.STEEL DEGHCHI MEDIUM SIZE ***	EACH	450.00	700.00	480.00	490.00	600.00	500.00	500.00
ALUMINIUM COOKING PAN (DEGCHI) MED SIZE	EACH	450.00	360.00	370.00	380.00	450.00	460.00	450.00
NON STICK COOKING PAN (DEGCHI) SUP. QLTY	EACH	500.00	1000.00	550.00	560.00	550.00	560.00	900.00
FRYING PAN STEEL AVG. QLTY MED. SIZE	EACH	200.00	350.00	260.00	260.00	300.00	445.00	190.00
TAWA IORN (MEDIUM SIZE) AVG. QLTY	EACH	218.75	350.00	250.00	250.00	300.00	400.00	190.00
S.STEEL PLATE A.QLTY.(M.SIZE)	EACH	40.63	80.00	55.00	60.00	70.00	120.00	80.00
TABLE SPOON S.STEEL SUP.QLTY.	DOZEN	250.00	320.00	250.00	280.00	350.00	505.00	250.00
WATER SET JUG+6 GLASSES (OMROC)	SET	350.00	480.00	350.00	370.00	550.00	370.00	600.00
TEA SET PAK. CHINAWARE 21 PCS.	SET	950.00	1700.00	1250.00	1450.00	1750.00	1450.00	2000.00
DINNER SET PLASTIC 72 PIECES SUPERIOR QLTY	SET	3000.00	5000.00	2600.00	2200.00	6250.00	2800.00	6200.00
HOTPOT SET PLASTIC 3 PCS.	SET	1012.50	1200.00	1000.00	1000.00	1500.00	1450.00	1200.00
BUCKET(BALTI) PLASTIC MED.SIZ	EACH	270.00	700.00	280.00	275.00	300.00	450.00	300.00
LOTA PLASTIC (MED SIZE) AVERAGE QUALITY	EACH	50.00	60.00	50.00	50.00	67.50	55.00	50.00
PRESURE COOKER 4 LTR.	EACH	900.00	1800.00	850.00	900.00	1500.00	1000.00	1300.00
WATER COOLER 9/10 LTR.PLASTIC ***	EACH	400.00	800.00	500.00	525.00	600.00	500.00	500.00
THERMOS STARVAC 1 LTR	EACH	300.00	550.00	350.00	350.00	650.00	460.00	500.00
BULB PHILIPS 100-WATTS	EACH	30.00	32.00	30.00	30.00	30.00	30.00	35.00
TUBE LIGHT PHILIPS 40 WATTS	EACH	100.00	110.00	110.00	110.00	97.50	95.00	120.00
ELECTRIC BLUBS "0" WATTE LOCAL	EACH	25.00	25.00	20.00	20.00	22.00	20.00	20.00
ELECTRIC BLUB ENERGY SAVER 14 WATTS	EACH	160.00	160.00	110.00	110.00	155.00	175.00	120.00
WASHING SOAP 250 GMS SPECIFY BRAND NAME	EACH	30.00	35.00	27.00	25.00	30.00	35.00	30.00
SURF EXCEL 400 GMS POLY BAG	EACH	125.00	125.00	125.00	125.00	125.00	125.00	125.00
WASHING POWDER 1000 GRM	EACH	185.00	175.00	175.00	175.00	185.00	185.00	185.00
WASHING POWDER (WHEEL/ BONUS) 100 GRAMS	EACH	95.00	90.00	85.00	85.00	95.00	85.00	90.00
CLEANSER POWDER VIM 1000 GM	PKT.	72.22	72.22	66.67	66.67	72.22	66.67	66.67
FINIS 500 ML	BOTTLE	225.00	200.00	125.00	125.00	180.00	165.00	180.00
PHNYLE TYPHONE/FINIS/CARRANITE 3 LITRES	BOTTLE	120.00	150.00	110.00	110.00	135.00	120.00	140.00
HARPIC	BOTTLE	145.00	125.00	125.00	125.00	135.00	135.00	125.00
BOOT POLISH CHERRY/KIWI 50ML	EACH	111.11	100.00	80.00	80.00	100.00	100.00	100.00
ROBIN BLUE (35 GRAMS)	PKT.	25.67	35.00	30.00	30.00	30.00	30.00	45.00
TISSU PAPER PERFUMED 100 PCS.	PKT	110.00	100.00	90.00	90.00	100.00	100.00	95.00
TOILET PAPER ROLL (R.PETEL)	P/ROLL	32.00	40.00	35.00	35.00	35.00	35.00	30.00
BOOT POLISH LIQUID CHEERY BLOSSOM KIWI 75 ML	BOTTLE	135.00	150.00	120.00	120.00	120.00	120.00	130.00
MATCH BOX SMALL	EACH	2.00	2.00	2.00	2.00	2.00	2.00	2.00
DRY CELL 1.5 VOLT(LOCAL)	EACH	15.00	25.00	20.00	20.00	25.00	20.00	25.00
HAND STITCHING NEEDLE M.SIZE	PACKET	6.00	8.00	5.00	5.00	10.00	9.00	6.00
SEWING MACHINE NEEDLE (SINGER)	EACH	6.00	8.00	5.00	5.00	8.00	7.00	5.00
HOUSEHOLD SERVANT FEMALE P/T	P/MNTH	950.00	2000.00	600.00	800.00	1500.00	1250.00	1500.00
MARRIAGE HALL WITH FURNITURE	P/HEAD	95.63	70.00	90.00	60.00	100.00	150.00	60.00
SEPTRAN TABLETS	10TAB.	15.00	15.00	15.00	15.00	15.00	15.00	15.00
BRUFEN TABS 200-MG.	10TAB.	10.00	10.00	10.00	10.00	10.00	10.00	10.00
PANADOL TAB. EXTRA/PLAIN	10TAB.	10.00	10.00	10.00	10.00	10.00	10.00	10.00
DISPRIN TAB.	10TAB.	10.00	10.00	10.00	10.00	10.00	10.00	10.00
TRISIL TAB.	10 TAB	10.00	10.00	10.00	10.00	10.00	10.00	10.00
FLAGYL TAB. 200 MG.	10TAB.	10.00	10.00	10.00	10.00	10.00	10.00	10.00
VENTOLIN TAB. 2MG.	10TAB.	9.00	9.00	9.00	9.00	9.00	9.00	9.00
DAONIL TAB. 5 MG.	10TAB.	17.00	17.00	17.00	17.00	17.00	17.00	17.00
ENTOX TAB.	10TAB.	10.00	10.00	10.00	10.00	10.00	10.00	10.00
RENITEC TAB. 5 MG.	10TAB.	59.00	59.00	59.00	59.00	59.00	59.00	59.00
CAC. 1000 TAB	BOTTLE	122.00	122.00	122.00	122.00	122.00	122.00	122.00
AMOXIL CAPSOLE 250 MG.S	10CAP.	36.00	36.00	36.00	36.00	36.00	36.00	36.00
CALCIUM SYRUP SANDOZ	BOTTLE	64.00	64.00	64.00	64.00	64.00	64.00	64.00

Contd.

7.11 Intercity Consumer Prices March, 2015

Description	Unit	Hyder- abad	Nawab- shah	Mirpurkhas	Mithi	Sukkar	Larkana	Dadu
LEDERPLEX SYRUP	BOTTLE	35.00	35.00	35.00	35.00	35.00	35.00	35.00
SANCOS SYRUP (50 ML.)	BOTTLE	30.00	30.00	30.00	30.00	30.00	30.00	30.00
PHENERGAN SYRUP 120 ML.	BOTTLE	33.00	33.00	33.00	33.00	33.00	33.00	33.00
CALPOL SYRUP 60 ML.	BOTTLE	28.00	28.00	28.00	28.00	28.00	28.00	28.00
HYDRYLIN SYRUP 120 ML.	BOTTLE	65.00	65.00	65.00	65.00	65.00	65.00	65.00
POLYFAX EYE OINTMENT	TUBE	21.00	21.00	21.00	21.00	21.00	21.00	21.00
BETNESOL EYE DROPS	BOTTLE	33.89	33.89	33.89	33.89	33.89	33.89	33.89
EAR DROPS (CARDISPORINE) ***	BOTTLE	21.00	21.00	21.00	21.00	21.00	21.00	21.00
BETNOVATE-N OINTMENT 5 GMS	TUBE	16.00	16.00	16.00	16.00	16.00	16.00	16.00
BURNOL CREAM 30 GRM	TUBE	16.00	16.00	16.00	16.00	16.00	16.00	16.00
VICKS VAPORUB/BALM	BOTTLE	36.00	36.00	36.00	36.00	36.00	36.00	36.00
GLYCRINE SMALL BOTTLE	BOTTLE	25.00	25.00	20.00	15.00	15.00	15.00	27.50
JOUHAR JOSHANDA	PKT.	8.00	6.00	6.00	6.00	8.00	6.00	6.00
GALXOS-D (450 GRMS)	PKT.	157.50	151.88	151.88	151.88	157.50	157.50	151.88
GRIPE-WATER WOODWARDS	BOTTLE	50.00	50.00	50.00	50.00	55.00	50.00	55.00
SANIPLAST ONE PUTTY	EACH	2.00	2.00	1.00	1.00	2.00	2.00	2.00
O.R.S. (NIMCOL)	PKT.	15.00	15.00	15.00	15.00	15.00	15.00	15.00
DETTOL (MEDIUM)	BOTTLE	46.80	46.80	46.80	46.80	46.80	46.80	46.80
COTTON BANDAGE 2" - 4"	EACH	6.00	8.00	15.00	15.00	12.50	15.00	10.00
THERMOMETER CHINA	EACH	30.00	40.00	40.00	35.00	40.00	35.00	50.00
DOCTOR (MBBS) CLINIC FEE	P/PAT.	100.00	200.00	100.00	100.00	100.00	300.00	150.00
URINE TEST (DR) CHARGES	P/TEST	90.00	140.00	70.00	70.00	170.00	100.00	50.00
BLOOD TEST (CP) CHARGES	P/TEST	212.50	300.00	200.00	200.00	290.00	200.00	200.00
SUGAR TEST (RANDOM/FASTING BOTH) CHARGES	P/TEST	160.00	240.00	200.00	200.00	200.00	240.00	120.00
ECG CHARGES	P/TEST	213.13	350.00	200.00	200.00	350.00	200.00	200.00
X-RAY (CHEST) CHARGES	P/X-RAY	209.38	400.00	200.00	200.00	300.00	350.00	200.00
CAR SUZUKI 800 CC (W/O. A/C)	EACH	625000.00	625000.00	625000.00	0.00	625000.00	632000.00	0.00
CAR SUZUKI 1000 CC	EACH	1034000.00	1044000.00	1044000.00	0.00	0.00	0.00	0.00
CAR TOYOTA 1300 CC	EACH	1561500.00	1568000.00	0.00	0.00	0.00	0.00	0.00
CAR HONDA CIVIC	EACH	0.00	2033000.00	0.00	0.00	0.00	0.00	0.00
MOTORCYCLE HONDA CD-70.	EACH	69900.00	69000.00	68000.00	68500.00	70000.00	70000.00	69000.00
MOTORCYCLE YAMAHA 100CC.	EACH	79300.00	79300.00	0.00	0.00	78500.00	79300.00	0.00
MOTOR CYCLE HERO 70 CC	EACH	43000.00	44000.00	44500.00	0.00	43000.00	42500.00	0.00
BICYCLE WITH TYRES & TUBES	EACH	7550.00	9300.00	7500.00	7900.00	7600.00	7900.00	7000.00
TYRE CAR WITH TUBE GENERAL	EACH	2800.00	3800.00	3300.00	3400.00	3200.00	3800.00	4000.00
TYRE MOTOR CYCLE WITHOUT TUBE	EACH	950.00	1210.00	1250.00	1280.00	1200.00	1300.00	1300.00
TYRE CYCLE SPECIFY BRAND NAME	EACH	325.00	400.00	400.00	415.00	350.00	415.00	420.00
TYRE CAR W/O TUBE	EACH	2700.00	3200.00	3200.00	3200.00	2700.00	3200.00	3600.00
PETROL SUPER	LITRE	70.29	70.29	70.29	70.29	70.29	70.29	70.29
HIGH SPEED DIESEL HSD	LITRE	80.61	80.61	80.61	80.61	80.61	80.61	80.61
CNG	K.G.	71.50	0.00	71.50	0.00	71.50	71.50	71.50
GAS CYLINDER STAND. SIZE	EACH	1100.00	1100.00	1450.00	1500.00	1100.00	1188.00	1430.00
MOTOR CYCLE SERVICE CHARGES	EACH	250.00	250.00	250.00	250.00	250.00	350.00	250.00
CAR SERVICE CHARGES	EACH	350.00	500.00	300.00	300.00	350.00	550.00	400.00
TYRE PUNCTURE CHARGES	EACH	60.00	70.00	60.00	50.00	70.00	75.00	80.00
CYCLE OVERHAULING CHARGES	EACH	250.00	275.00	200.00	200.00	200.00	300.00	200.00
CAR TAX FOR 800CC TO 1300CC	YEARLY	1750.00	1750.00	1750.00	1750.00	1750.00	1750.00	1750.00
TRAIN FARE ECO. 1-100 KM.	P/KM.	0.68	0.68	0.68	0.00	0.68	0.68	0.68
TRAIN FARE ECO. 101-500 KM.	P/KM.	0.98	0.98	0.98	0.00	0.98	0.98	0.98
TRAIN FARE ECO. > 500 KM.	P/KM.	0.89	0.89	0.89	0.00	0.89	0.89	0.89
TRAIN FARE IST SLP. 1-100KM	P/KM.	2.10	2.10	2.10	0.00	2.10	2.10	2.10
TRAIN FARE IST SLP.101-500 KM	P/KM.	2.59	2.59	2.59	0.00	2.59	2.59	2.59
TRAIN FARE IST SLP. > 500 KM	P/KM.	1.99	1.99	1.99	0.00	1.99	1.99	1.99
TRAIN FARE A/C SLP. 1-100KM.	P/KM	5.76	5.76	5.76	0.00	5.76	5.76	5.76
TRAIN FARE A/C SLP.101-500KM	P/KM.	4.59	4.73	4.59	0.00	4.59	4.59	4.59
TRAIN FARE A/C SLP > 500KM.	P/KM	4.16	4.16	4.16	0.00	4.16	4.16	4.16
PLATEFORM TICKET	EACH	10.00	10.00	10.00	0.00	10.00	10.00	10.00
AUTO RICKSHAW FARES	KM/MIN	40.00	80.00	60.00	90.00	80.00	50.00	40.00
FULL TONGA CHARGES	KM/MIN	60.00	35.00	40.00	0.00	80.00	65.00	0.00
TAXI 4 SEATER FARE	KM/MIN	60.00	100.00	90.00	90.00	80.00	60.00	60.00
BUS FARE MIN (WITHIN CITY)	TICKET	10.00	0.00	10.00	0.00	0.00	0.00	0.00
BUS FARE MAX (WITHIN CIT	TICKET	15.00	0.00	15.00	0.00	0.00	0.00	0.00

Contd.

7.11 Intercity Consumer Prices March, 2015

Description	Unit	Hyder- abad	Nawab- shah	Mirpurkhas	Mithi	Sukkar	Larkana	Dadu
BUS FARE OUTSIDE CITY	P/KM.	0.88	0.88	0.88	0.88	0.88	0.88	0.88
A/C BUS FARE OUTSIDE CITY	P/KM.	1.50	1.50	1.50	1.50	1.50	1.50	1.50
MINIBUS FARE MIN.WITH IN CITY	TICKET	10.00	0.00	0.00	0.00	0.00	0.00	0.00
MINIBUS FARE MAX.WITH IN CITY	TICKET	16.00	0.00	0.00	0.00	0.00	0.00	0.00
SUZUKI FARE MIN.WITH IN CITY	TICKET	10.00	0.00	10.00	0.00	7.00	10.00	0.00
SUZUKI FARE MAXIMUM W.IN CITY	TICKET	15.00	0.00	10.00	0.00	15.00	10.00	0.00
AIR FARE ECONOMY CLASS.	P/KM.	19.26	19.26	0.00	0.00	19.26	19.26	0.00
POSTAL ENVELOPE DOMESTIC	EACH	8.00	8.00	8.00	8.00	8.00	8.00	8.00
ENVELOPE FOR SAUDI ARABIA	EACH	50.00	50.00	50.00	50.00	50.00	50.00	45.00
POSTAL REGISTRATION CHARGES	EACH	28.00	28.00	28.00	28.00	28.00	28.00	28.00
U.M.S. REG CHARGES MIN.	EACH	59.00	58.00	58.00	58.00	59.00	58.00	58.00
T.C.S. CH. MIN.WITH IN ZONE	EACH	110.00	110.00	110.00	110.00	110.00	110.00	110.00
TELEPHONE CHARGES LOCAL CALL	P/CALL	3.94	3.94	3.94	3.94	3.94	3.94	3.94
TEL CHARGES OUT SIDE CITY	P/CALL	3.94	3.94	3.94	3.94	3.94	3.94	3.94
INTERNET CHARGES	P/HOUR	25.00	30.00	20.00	20.00	30.00	20.00	30.00
MOBILE CELL CHARGES	P/UNIT	3.00	3.06	3.00	3.00	3.00	3.50	3.06
FAX CHARGES (LOCAL)	P/PAGE	20.00	15.00	15.00	20.00	20.00	20.00	20.00
TELEPHONE SET AV. QLTY	EACH	500.00	500.00	600.00	650.00	575.00	875.00	550.00
MOBILE SET NOKIA/SONY/ERICSON/SAMSUNG WITHOUT CAMERA	EACH	2200.00	2500.00	2250.00	2300.00	2700.00	3200.00	2400.00
T.V. 20" COLORED WEGA H-A21.	EACH	17300.00	18000.00	18000.00	18000.00	17500.00	20500.00	17000.00
T.V 20" COLOR CHINA/KORIA)	EACH	10750.00	11000.00	10000.00	10000.00	12000.00	9000.00	11000.00
V.C.P. PANASONIC/LG/NAT	EACH	5000.00	5000.00	6000.00	6000.00	5600.00	4800.00	4500.00
DVD/VCD PLAYER PANASONIC/LG	EACH	3500.00	5000.00	3500.00	3000.00	4500.00	3000.00	2750.00
RADIO WITH C.PLAYER NATIONAL	EACH	3500.00	3500.00	1500.00	1500.00	2000.00	2900.00	2000.00
PERSONNEL COMPUTER (BRANDED)	EACH	31200.00	58000.00	46000.00	46000.00	45000.00	45000.00	27000.00
VID. CASSETTE BLK. TDK/SONY	EACH	120.00	200.00	120.00	120.00	140.00	170.00	160.00
COM. C.D. (TDK/IMATION)	EACH	80.00	60.00	50.00	55.00	50.00	55.00	40.00
TAPE RECORDER CASSETTE BLANK	EACH	60.00	50.00	50.00	55.00	50.00	55.00	50.00
VIDEO GAME SEGA 16 BYTE	EACH	1000.00	1100.00	1800.00	0.00	1200.00	1500.00	1150.00
CINEMA A/C. HIGH CLASS	TICKET	60.00	0.00	30.00	0.00	0.00	0.00	0.00
CINEMA NON-A/C HIGH CLASS	TICKET	40.00	50.00	20.00	0.00	0.00	60.00	20.00
CABLE CHARGES	PER MONT	300.00	250.00	300.00	200.00	300.00	375.00	300.00
TV.LICENCE FEE DOMESTIC	YEARLY	420.00	420.00	420.00	420.00	420.00	420.00	420.00
ENGLISH BOOK CLASS V1	EACH	35.10	35.10	35.10	35.10	35.10	35.10	35.10
ENGLISH BOOK CLASS IX OR X	EACH	40.30	40.30	40.30	40.30	40.30	40.30	40.30
ENG. BOOK IST.YR COMPLETE SET	EACH	118.15	118.15	118.15	118.15	118.15	118.15	118.15
ENGLISH BOOK BA/B.SC	EACH	150.00	150.00	150.00	150.00	150.00	150.00	150.00
URDU BOOK CLASS V (T.B.BORD)	EACH	54.10	54.10	54.10	54.10	54.10	54.10	54.10
URDU BOOK CLASS IX/X(T.B.B)	EACH	50.55	50.55	50.55	50.55	50.55	50.55	50.55
URDU BOOK IST.YEAR/INTER	EACH	43.30	43.30	43.30	43.30	43.30	43.30	43.30
URDU BOOK BA/B.SC	EACH	120.00	120.00	120.00	120.00	120.00	120.00	120.00
MATHS BOOK CALSS V (T.B.B)	EACH	50.90	50.90	50.90	50.90	50.90	50.90	50.90
MATHS BOOK CLASS IX OR X	EACH	187.20	187.20	187.20	187.20	187.20	187.20	187.20
MATHS BOOK IST.YEAR (T.B.B)	EACH	112.45	112.45	112.45	112.45	112.45	112.45	112.45
PAKISTAN STUDIES BOOK BA/B.SC	EACH	125.00	125.00	125.00	125.00	125.00	125.00	125.00
DAILY "DAWN"	P/COPY	19.00	19.00	19.00	19.00	19.00	19.00	19.00
DAILY "JANG"	P/COPY	12.00	12.00	12.00	12.00	12.00	12.00	12.00
DAILY "NAWA-E-WAQT"	P/COPY	12.00	12.00	12.00	12.00	12.00	12.00	12.00
WEEKLY "AKHBAR-E-JAHAN"	P/COPY	55.00	55.00	55.00	55.00	55.00	55.00	55.00
WEEKLY "MAG"	P/COPY	45.00	45.00	45.00	45.00	45.00	45.00	45.00
MONTHLY "NAUNEHAL DIGEST"	P/COPY	35.00	35.00	35.00	35.00	35.00	35.00	35.00
PAPER FOOLSCAPE (27"x17")	QUIRE	30.00	27.00	30.00	25.00	45.00	50.00	35.00
EXERCISE.BOOK LINED 80/100 PGS	EACH	18.00	30.00	15.00	15.00	40.00	20.00	20.00
PENCILGOLDFISH/DEER	EACH	6.00	6.00	7.00	7.00	6.00	6.00	5.00
PEN INK DOLLOR 57 ML BOTTLE	EACH	20.00	20.00	25.00	25.00	25.00	25.00	20.00
PHOTOSTATE PAPER 70 GM	PRT	225.00	360.00	300.00	325.00	400.00	340.00	340.00
BALL PEN (local)	EACH	6.00	7.00	5.00	5.00	7.00	5.50	8.00
FOUNTAIN PEN HERO/WINGS/CHINA	EACH	25.00	50.00	20.00	25.00	40.00	42.50	30.00
PRIVATE SCHOOL FEE ENGLISH MED. AVG. STND.(CLASS I)	P/MONTH	912.50	1550.00	500.00	350.00	700.00	775.00	1665.00
PRIVATE SCHOOL FEE ENGLISH MED. AVG. STND (CLASS V)	P/MONTH	918.75	1550.00	700.00	450.00	900.00	775.00	1665.00
PRIVATE SCHOOL FEE ENGLISHMED. AVG. STND (CLASS VI	P/MONTH	862.50	1550.00	800.00	500.00	900.00	775.00	1965.00
PRIVATE SCHOOL FEE ENGLISH MED. AVG. STND (CLASS X)	P/MONTH	1162.50	2000.00	1000.00	500.00	1100.00	775.00	2100.00

Contd.

7.11 Intercity Consumer Prices March, 2015

Description	Unit	Hyder- abad	Nawab- shah	Mirpurkhas	Mithi	Sukkar	Larkana	Dadu
PRIVATE MEDICLE COLLEGE FEE MBBS (IST YEAR)	P/MONTH	50000.00	0.00	29166.00	0.00	0.00	0.00	0.00
PRIVATE ENGINEERING COLLEGE FEE (ISTR YEAR)	P/MONTH	0.00	0.00	0.00	0.00	0.00	0.00	0.00
GOVT. COLLEGE FEE IST. YEAR	MONTH	35.00	40.00	35.00	35.00	35.00	35.00	35.00
GOVT. COLLEGE FEE 4TH. YEAR	MONTH	75.00	67.50	67.50	70.00	67.50	75.00	75.00
GOVT. UNIVERSITY FEE MSC.	MONTH	385.00	1550.00	354.17	354.17	0.00	0.00	354.17
GOVT. MED. COLLEGE FEE MBBS	MONTH	2200.00	2000.00	0.00	2000.00	2000.00	4200.00	2000.00
GOVT. ENGG. COLL. FEE I YEAR	MONTH	1000.00	333.33	0.00	0.00	0.00	1500.00	0.00
COACHING FEE FOR CLASS IX/X	P/MONTH	500.00	1200.00	500.00	600.00	1000.00	600.00	500.00
COACHING CHARGES FOR CLASS IST YEAR/INTER (SCIENCE)	P/MONTH	1000.00	1200.00	800.00	700.00	2000.00	700.00	500.00
COACHING CHARGES FOR CLASS IST YEAR/INTER (COMMERCE)	P/MONTH	600.00	1200.00	600.00	600.00	1080.00	600.00	500.00
I.T. TUITION FEES	P/MONTH	2000.00	1600.00	0.00	0.00	1500.00	1500.00	600.00
MBA TUITION FEES	P/MONTH	2500.00	0.00	0.00	0.00	6300.00	2500.00	0.00
BREAD TANDOORI ST. SIZE	EACH	10.00	7.00	7.00	7.00	8.00	7.00	6.00
COOKED MUTTON (AV. HOTEL)	PLATE	123.75	150.00	120.00	130.00	150.00	100.00	70.00
COOKED BEEF (AV. HOTEL)	PLATE	65.00	70.00	80.00	50.00	100.00	70.00	50.00
COOKED DAL (AV. HOTEL)	PLATE	41.25	60.00	50.00	50.00	50.00	60.00	40.00
CHICKEN BIRYANI FULL/DOUBLE	PLATE	90.00	100.00	100.00	100.00	150.00	190.00	120.00
TEA PREPARED (ORDINARY)	CUP	20.00	20.00	25.00	25.00	20.00	22.50	20.00
HAIRCUT CHARGES FOR MEN	P/CUT	67.50	100.00	50.00	50.00	60.00	95.00	50.00
BEAUTY PORL HAIR STYL CHARGE	P/STY.	193.75	250.00	150.00	100.00	175.00	325.00	250.00
SHAVING CHARGES	PER SHV	30.00	50.00	20.00	20.00	35.00	50.00	30.00
LIPSTICK S.MISS/MEDORA	EACH	110.00	120.00	110.00	110.00	100.00	110.00	90.00
NAIL POLISH S.MISS/MEDORA	EACH	60.00	95.00	80.00	80.00	85.00	80.00	50.00
PERFUME MED.SIZE MEDORA/BROACH	EACH	120.00	200.00	190.00	210.00	120.00	210.00	185.00
HAIR-OIL AMLA/CHAMBELI	BOTTLE	110.00	120.00	110.00	110.00	120.00	110.00	120.00
TOILET SOAP LUX 95 GRAMS	EACH	40.38	40.38	40.38	40.38	40.38	40.38	40.38
TOILET SOAP LIFEBOUY 140 GRM	EACH	36.00	36.00	36.00	36.00	36.00	36.00	36.00
TOILET SOAP SAFEGUARD BATH SIZE	EACH	48.00	50.00	48.00	48.00	50.00	48.00	50.00
TOOTHPASTE MACKLINES 70 GRM	EACH	50.00	50.00	50.00	50.00	50.00	50.00	50.00
TOOTHPAST MED SIZE CLGATE 70 GMS	EACH	60.67	60.67	60.67	60.67	60.67	60.67	60.67
TOOTHBRUSH SHEILD A/PLAUQUE	EACH	35.00	40.00	35.00	40.00	45.00	40.00	35.00
TOOTHPOWDER DENTONIC 90 GRM	EACH	28.00	25.00	25.00	25.00	28.00	25.00	25.00
HAIR-COLOUR BEGIN (6 GMS)	EACH	95.00	100.00	100.00	100.00	100.00	95.00	90.00
HAIR COLOUR (KALAKOLA)	BOTTLE	120.00	120.00	120.00	120.00	130.00	120.00	120.00
FACECREAM PONDS (MEDIUM)	EACH	110.00	110.00	110.00	110.00	120.00	110.00	110.00
TALC POWDER VICE ROAY,B.CAT	EACH	130.00	130.00	130.00	135.00	130.00	150.00	140.00
BLADE TREET ORDINARY 10'S	PKT.	35.00	40.00	35.00	30.00	45.00	45.00	40.00
BLADE 7-O-CLOCK STAIN. 5'S	PKT.	30.00	40.00	30.00	32.00	30.00	32.50	35.00
SHAMPOO SUNSILK/PAINTIN 100 ML	BOTTLE	110.00	110.00	110.00	110.00	95.00	110.00	110.00
BEAUTY CREAM (FAIR & LOVELY)	EACH	155.00	155.00	155.00	155.00	155.00	155.00	155.00
HAIR REMOVING CREAM (EU-CREAM)	TUBE	60.00	60.00	60.00	60.00	65.00	60.00	60.00
GEL MEDIUM SIZE	BOTTLE	55.00	67.50	55.00	75.00	70.00	75.00	120.00
DISPOSABLE RAZOR GILLET-II	EACH	40.00	35.00	35.00	35.00	40.00	37.50	35.00
SHAVING CREAM TOUCH-ME/ADM.	EACH	55.00	55.00	55.00	60.00	55.00	60.00	60.00
GOLD TEZABI 24 CT	10 GM.	37660.00	40975.00	39200.00	39200.00	40295.00	40120.00	39742.00
SILVER TEZABI 24 CT	10 GM.	503.00	700.00	520.00	520.00	660.00	648.00	630.00
ARTIFICIAL JEWELLARY SET	SET	400.00	1700.00	350.00	500.00	600.00	975.00	250.00
WRIST WATCH GENTS CITIZEN (ORIGINAL) ***	EACH	3100.00	3750.00	2500.00	2600.00	2600.00	3050.00	2500.00
WRIST WATCH LADIES CITIZEN (ORIGINAL) ***	EACH	3050.00	3750.00	2500.00	2600.00	2500.00	2500.00	2500.00
WALL CLOCK QUARTZ AV.QLTY	EACH	312.50	500.00	350.00	300.00	475.00	475.00	200.00
SUITCASE REXIN (24"x16"x6")	EACH	750.00	1600.00	800.00	850.00	1275.00	1150.00	900.00
TRUNK MEDIUM SIZE ***	EACH	1057.14	1600.00	1000.00	950.00	2000.00	1000.00	1150.00
PURSE LADIES (LEATHER) AVERAGE QUALITY	EACH	375.00	800.00	500.00	450.00	600.00	965.00	300.00

7.11 Intercity Consumer Prices March, 2015

Description	Unit	Peshawar	Mardan	Abbotta- bad	Bannu	D.I. Khan	Mingora
WHEAT	10 KG.	350.00	350.00	425.00	340.00	330.00	345.00
WHEAT FLOUR FINE/SUPERIOR.	KG.	44.17	42.50	50.00	42.00	40.50	45.00
WHEAT FLOUR AVG. QLTY	KG.	39.17	38.50	44.00	40.00	37.00	40.00
WHEAT FLOUR BAG	10 KG.	389.17	380.00	426.25	400.00	400.00	385.00
MAIDA	KG.	54.08	51.00	55.00	62.50	50.00	50.00
SUJI	KG.	53.83	52.50	56.25	54.00	50.00	52.50
BESAN AV. QLTY.	KG.	84.17	85.00	80.00	87.50	80.00	80.00
RICE BASMATI SUP. QLTY.	KG.	130.83	125.00	150.00	125.00	110.00	122.50
RICE BASMATI 385/386	KG.	110.00	107.50	116.00	120.00	100.00	75.00
RICE BASMATI BROKEN AV.QLTY	KG.	67.92	77.50	82.50	51.00	65.00	57.50
RICE IRRI-6 (SINDH/PUNJAB)	KG.	42.50	42.50	47.50	52.50	65.00	48.75
VERMICELLI	KG.	74.17	80.00	85.00	70.00	70.00	80.00
BREAD PLAIN MEDIUM SIZE	EACH	35.00	35.00	35.00	35.00	30.00	35.00
RUSK (PAPAY)	KG.	178.33	200.00	145.00	140.00	140.00	300.00
BISCUITS-PACKED	PKT	35.00	35.00	35.00	35.00	35.00	35.00
BISCUIT-BAKERY (LOOSE)	250 GM	68.33	60.00	50.00	52.50	55.00	65.00
CORNFLAKS FAUJI 225 GM.	PKT	171.00	207.00	166.50	110.00	165.00	170.00
SAMOSA (VEGATABLE)	EACH	6.67	8.00	10.00	17.50	10.00	10.00
PASTRY AV.QLTY.	EACH	24.17	30.00	17.50	20.00	25.00	20.00
PATTIES (VEGATABLES)	EACH	23.33	22.50	20.00	30.00	20.00	15.00
NIMCO	250 GM	53.33	60.00	60.00	50.00	50.00	50.00
CHIPS	250 GM	61.67	50.00	80.00	85.00	55.00	60.00
BEEF WITH BONE AV.QLTY.	KG	280.00	270.00	257.50	280.00	270.00	280.00
MUTTON AV.QLTY.	KG	600.00	500.00	525.00	500.00	575.00	400.00
CHICKEN FARM BROILER (LIVE)	KG	144.00	150.00	145.00	160.00	126.00	145.00
FISH-RAHU MEDIUM SIZE	KG	238.33	210.00	225.00	300.00	280.00	250.00
MILK FRESH (UNBOILED)	LTR.	73.33	72.50	72.50	72.50	70.00	80.00
CURD	KG.	80.00	82.50	80.00	82.50	80.00	95.00
MILK TETRA PACK 1/2 LTR.	PKT.	60.00	60.00	70.00	56.00	60.00	55.00
LACTOGEN 400 GRAMS	PKT.	425.00	425.00	430.00	425.00	425.00	425.00
POWDER MILK NIDO 400GM.	PKT	350.00	350.00	350.00	350.00	350.00	350.00
MILK POWDER LOOSE/PACKED	KG.	518.33	450.00	516.67	525.00	430.00	625.00
BUTTER LOCAL PACKED	50 GM.	25.00	25.00	25.00	40.00	35.00	25.00
EGGS FARM	DOZ	86.67	90.00	88.00	90.00	95.00	90.00
MUSTARD OIL AV.QLTY.	KG.	216.67	210.00	250.00	190.00	190.00	220.00
COOKING OIL (DALDA)	2.5LTR	520.00	520.00	525.00	540.00	435.00	531.25
COOKING OIL (PAKWAN) OTHER BRAND SPECIFY	2.5 LTR	380.00	370.00	440.00	470.00	492.00	320.00
VEGETABLE GHEE TIN	2.5KG.	485.00	485.00	510.00	510.00	500.00	410.00
VEGETABLE GHEE (LOOSE)	KG.	155.83	157.50	170.00	160.00	157.50	157.50
DATES AV.QLTY.	KG.	190.00	170.00	220.00	207.50	185.00	185.00
PISTACHIO AV.QLTY.	50 GM.	79.17	90.00	90.00	80.00	60.00	110.00
ALMONDS WHOLE AV.QLTY.	KG.	700.00	700.00	400.00	500.00	400.00	660.00
COCONUT DRY AV.QLTY.	KG.	280.00	290.00	300.00	240.00	300.00	250.00
RAISINS AV.QLTY.	50 GM.	20.33	17.50	19.00	12.50	14.50	25.00
GROUNDNUTS (WITH SHELL)	KG.	178.33	155.00	200.00	127.50	150.00	137.50
MALTA/MOSAMBI	DOZ	113.33	130.00	110.00	120.00	150.00	127.50
KINNU	DOZ	66.67	82.50	55.00	75.00	100.00	80.00
APPLE	KG	110.00	125.00	105.00	132.50	130.00	132.50
ALOO BUKHARA	KG	0.00	0.00	0.00	0.00	0.00	0.00
POMEGRANATE (ANNAR)	KG	0.00	0.00	0.00	0.00	0.00	0.00
GRAPES	KG	0.00	0.00	0.00	0.00	0.00	0.00
BANANAS	DOZ	61.67	70.00	75.00	66.25	65.00	60.00
MANGO KALMI	KG	0.00	0.00	0.00	0.00	0.00	0.00
GUAVA	KG	85.83	80.00	65.00	55.00	65.00	77.50
WATERMELON (TURBOOZ)	KG	0.00	0.00	0.00	0.00	0.00	0.00
MUSKMELON (KHARBOOZA)	KG	0.00	0.00	0.00	0.00	0.00	0.00
SWEETMELON (GARMA)	KG	0.00	0.00	0.00	0.00	0.00	0.00
PULSE MASOOR (WHOLE)	KG.	125.83	135.00	124.00	140.00	110.00	110.00
PULSE MASOOR (WASHED)	KG.	126.25	135.00	125.00	140.00	120.00	120.00
PULSE MOONG (WASHED)	KG.	162.17	162.50	165.00	160.00	170.00	130.00
PULSE MASH (WASHED)	KG.	163.58	162.50	165.00	152.50	150.00	140.00

7.11 Intercity Consumer Prices March, 2015

Description	Unit	Peshawar	Mardan	Abbotta- bad	Bannu	D.I. Khan	Mingora
PULSE GRAM	KG.	81.25	80.00	75.00	75.00	80.00	70.00
GRAM WHOLE BLACK AV QLTY.	KG.	89.17	85.00	75.00	55.00	50.00	70.00
GRAM WHOLE YELLOW AV.QLTY	KG.	110.00	97.50	97.50	95.00	110.00	105.00
BEANS (LAL LOBIA)	KG.	109.17	97.50	155.00	107.50	140.00	120.00
POTATOES	KG	28.33	22.50	27.50	20.00	20.00	25.00
ONION	KG	30.00	35.00	27.50	27.50	30.00	40.00
TURNIP	KG	21.67	17.50	17.50	27.50	20.00	20.00
RADISH	KG	18.33	17.50	17.50	20.00	15.00	27.50
TOMATOES	KG	59.17	50.00	55.00	43.75	40.00	62.50
CABBAGE	KG	33.33	40.00	30.00	30.00	22.50	30.00
CAULIFLOWER	KG	31.67	30.00	27.50	32.50	35.00	40.00
BRINJAL	KG	0.00	0.00	0.00	0.00	0.00	0.00
PUMPKIN	KG	0.00	0.00	0.00	0.00	0.00	0.00
BOTTLEGOURD	KG	0.00	0.00	0.00	0.00	0.00	0.00
LADY FINGER	KG	0.00	0.00	0.00	0.00	0.00	0.00
PEAS	KG	55.00	55.00	40.00	43.75	27.50	65.00
SPINACH	KG	0.00	0.00	0.00	0.00	0.00	0.00
TINDA	KG	0.00	0.00	0.00	0.00	0.00	0.00
TURAI	KG	0.00	0.00	0.00	0.00	0.00	0.00
KARAILA	KG	0.00	0.00	0.00	0.00	0.00	0.00
ARVI	KG	0.00	0.00	0.00	0.00	0.00	0.00
CHILLIES GREEN	KG	110.00	110.00	110.00	120.00	125.00	140.00
CARROT	KG	30.83	45.00	27.50	25.00	22.50	40.00
COCUMBER (KHEERA)	KG	50.00	45.00	37.50	32.50	32.50	40.00
LEMON	250GM	28.33	27.50	20.00	27.50	20.00	20.00
SUGAR REFINED	KG.	55.00	55.50	55.50	54.00	52.00	59.00
GUR AV.QLTY	KG.	87.50	75.00	100.00	85.00	72.50	80.00
HONEY LANGANESE 500 GM.	BOTTLE	860.00	860.00	850.00	350.00	860.00	500.00
MILO 200 GM.	BOTTLE	170.00	170.00	200.00	200.00	220.00	200.00
CUSTARD POWDER RAFHAN 300 GM.	PKT	75.00	75.00	75.00	75.00	75.00	75.00
TOFFEE (HILAL)	EACH	1.50	1.50	1.00	1.00	1.00	1.00
CHOWKELATE CANDY (SMALL SIZE)	EACH	5.00	5.00	5.00	5.00	5.00	5.00
SWEETMEAT (MIXED)	KG	276.67	250.00	230.00	180.00	242.50	250.00
ICE CREAM WALLS	CUP.	40.00	40.00	40.00	40.00	40.00	40.00
ICE	KG	11.67	12.00	8.00	12.00	9.00	15.00
JAM AHMED/MITCHELLES	BOTTLE	135.00	140.00	130.00	110.00	130.00	120.00
SQUASH-MITCHELLES	BOTTLE	150.00	150.00	150.00	140.00	150.00	150.00
ROOH AFZA	BOTTLE	140.00	140.00	145.00	145.00	130.00	145.00
JAM-E-SHIREEN	BOTTLE	145.00	145.00	145.00	145.00	145.00	145.00
SAUNF	50 GM	20.00	17.50	20.00	15.00	12.00	10.00
CINAMON LOOSE AV. QLTY	50 GM.	20.00	20.00	27.50	30.00	20.00	20.00
CUMINSEED WHITE NATIONAL	50 GM.	54.00	54.00	52.00	52.00	52.00	50.00
PEPPER BLACK NATIONAL	50 GM.	96.00	96.00	96.00	96.00	96.00	96.00
CLOVES LOOSE AV.QLTY	50 GM.	110.00	120.00	125.00	100.00	60.00	85.00
CARDAMOM LARGE LOOSE AV.QLTY	50 GM.	210.83	195.00	140.00	90.00	90.00	85.00
CARDAMOM SMALL AV.QLTY	50 GM.	125.00	110.00	115.00	120.00	75.00	87.50
SALT-POWDERED (LAHORI) LOOSE	KG.	10.00	10.00	10.00	8.00	5.00	15.00
SALT POWDERED (NATIONAL/SHAN)	PKT	25.00	25.00	25.00	20.00	25.00	20.00
CHILLIES POWD.NATIONAL 200GM	PKT	105.00	105.00	105.00	105.00	105.00	105.00
CHILLIES POWDER LOOS	KG.	230.00	250.00	290.00	280.00	230.00	220.00
CORRIANDER SEED POWD.NATIONAL	PKT	78.00	78.00	88.00	77.00	88.00	104.00
CORRIANDER SEED (LOOSE)	KG.	250.00	255.00	290.00	280.00	200.00	230.00
TURMERIC POWD.NATIONAL 50GM	PKT.	35.00	35.00	35.00	35.00	35.00	39.00
CURRY POWD. NATIONAL 200 GM	PKT.	87.00	87.00	87.00	86.00	86.00	87.00
TOMATO KETCHUP AHMED/MITCHL	BOTTLE	101.67	100.00	80.00	70.00	100.00	105.00
PICKLES AHMED/MITCHELLES	BOTTLE	110.00	120.00	100.00	100.00	95.00	102.50
VINEGAR SYNTHETIC (SIRKA)	BOTTLE	78.33	60.00	75.00	40.00	47.50	86.25
GARLIC	KG	158.33	145.00	145.00	145.00	140.00	145.00
GINGER	KG	183.33	165.00	155.00	380.00	220.00	200.00
TAPAL DANEDAR TEA 200GM PACKET	PKT	129.47	129.47	126.32	129.47	126.32	126.32
TEA LIPTON YELLOW LABEL 200GM.	PKT.	138.95	138.95	131.58	131.58	138.95	128.42

7.11 Intercity Consumer Prices March, 2015

Description	Unit	Peshawar	Mardan	Abbotta- bad	Bannu	D.I. Khan	Mingora
LADIES SPOUNG CHAPPAL BATA	PAIR	179.00	179.00	179.00	179.00	179.00	179.00
CHILD SHOE POWER LITE BATA	PAIR	599.00	599.00	599.00	599.00	599.00	599.00
GENTS SHOE, ART 1109 SERVICE	PAIR	999.00	999.00	999.00	999.00	999.00	999.00
NYLON JOGGER 27 SIZE 2-5 ***	PAIR	1299.00	1299.00	1299.00	1299.00	1299.00	1299.00
CHINA FOOT WEAR AV. QLTY (MALE) *	PAIR	937.50	950.00	900.00	875.00	750.00	1350.00
CHINA FOOT WEAR AV. QLTY (FEMALE) *	PAIR	825.00	875.00	837.50	725.00	475.00	512.50
CHINA FOOT WEAR AV. QLTY (CHILDREN) *	PAIR	508.33	525.00	500.00	475.00	325.00	475.00
SHOE REPAIR HALF SOLE	PAIR	131.67	110.00	100.00	80.00	95.00	156.25
SHOES POLISH CHARGES AVERAGE SHOP	PAIR	20.00	20.00	20.00	17.50	10.00	20.00
HOUSE RENT (combined)	MONTH	7436.00	3140.00	8477.00	3491.00	4603.00	3381.00
rent 2	pm	7436.00	3140.00	8477.00	3491.00	4603.00	3381.00
RENT3	PM	7436.00	3140.00	8477.00	3491.00	4603.00	3381.00
RENT4	PM	7436.00	3140.00	8477.00	3491.00	4603.00	3381.00
RENT5	PM	7436.00	3140.00	8477.00	3491.00	4603.00	3381.00
RENT6	PM	7436.00	3140.00	8477.00	3491.00	4603.00	3381.00
SYNTHETIC ENEMAL ROBIALAC BALTI 3.64 LTR.	EACH	1800.00	1800.00	1950.00	1775.00	1922.50	1912.50
SYNTHETIC ENEMAL ICI BALTI 3.64 LTR.	EACH	1880.00	1900.00	1950.00	1825.00	1989.00	1950.00
CEMENT (LOCAL) SPECIFY BRAND NAME	BAG	496.67	495.00	510.00	505.00	500.00	517.50
BRICKS (NEW) IST CLASS	P/1000	7750.00	6800.00	7800.00	6200.00	6200.00	9600.00
CEMENT BLOCKS (6"x8"x12")	P/100	0.00	0.00	0.00	0.00	0.00	3025.00
BAJREE	100CFT	3200.00	3000.00	3050.00	1800.00	3000.00	2450.00
SAND (BLACK PIT SAND)	K100CFT	1800.00	1300.00	2550.00	1400.00	1500.00	2550.00
TIMBER SHESHAM LOG IST QUALITY	cbmt.	42378.00	42378.00	0.00	35000.00	32700.00	0.00
IRON BAR (M.S. BAR) 1/2"	P/TON	72833.33	72000.00	74000.00	80500.00	74500.00	71750.00
CARPANTER WAGE RATE	P/DAY	741.67	750.00	800.00	850.00	950.00	950.00
MASON (RAJ) WAGE RATE	P/DAY	900.00	800.00	800.00	1200.00	950.00	1000.00
UNSKILLED LABOUR WAGE RATE	P/DAY	483.33	450.00	400.00	450.00	500.00	500.00
PLUMBER WAGE RSTE	P/DAY	900.00	850.00	0.00	850.00	900.00	900.00
ELECTICIAN WAGE RATE PER DAY **	P/DAY	933.33	850.00	0.00	700.00	900.00	900.00
ELECTICIAN WAGE RATE PER POINT **	P/PNT	100.00	100.00	122.50	90.00	70.00	155.00
WATER CHARGES PER HOUSE	P/MONTH	150.00	120.00	175.00	200.00	100.00	130.00
ELECT.CHARGES UPTO 50 UNITS	P/UNIT	2.00	2.00	2.00	2.00	2.00	2.00
ELECT.CHARGES 01 - 100 UNIT	P/UNIT	5.79	5.79	5.79	5.79	5.79	5.79
ELECT.CHARGES 101 - 300 UNIT	P/UNIT	9.90	9.90	9.90	9.90	9.90	9.90
ELECT.CHARGES 301 - 1000 UNIT	P/UNIT	15.63	15.63	15.63	15.63	15.63	15.63
ELECT.CHARGES ABOVE 1000 UNIT	P/UNIT	17.71	17.71	17.71	17.71	17.71	17.71
ELEC	PM	10.21	10.21	10.21	10.08	10.21	10.21
GAS CHRGR upto 3.3719 MMBTU	MMBTU	124.18	124.18	124.18	124.18	0.00	124.18
GAS CHRGR 3.3719 - 6.7438 MMBTU	MMBTU	248.37	248.37	248.37	248.37	0.00	248.37
GAS CHRGR 6.7438 - 10.1157 MMBTU	MMBTU	248.37	248.37	248.37	248.37	0.00	248.37
GAS CHRGR10.1157 - 13.4876 MMBTU	MMBTU	620.91	620.91	620.91	620.91	0.00	620.91
GAS	PM	620.91	620.91	620.91	620.91	0.00	620.91
GAS	PM	372.55	372.55	372.55	372.55	0.00	372.55
KEROSENE OIL	LTR	86.17	92.50	95.00	90.00	80.00	85.00
FIREWOOD WHOLE	40 KG.	675.00	550.00	400.00	490.00	350.00	550.00
CHAIR SHESHAM WOOD WITH ARMS **	EACH	1833.33	1800.00	1600.00	1050.00	2550.00	1450.00
CHAIR PLASTIC (CHAIRMAN) AVERAGE QUALITY	EACH	1091.67	1150.00	915.00	660.00	800.00	500.00
TABLE SHESHAM WOOD (4X2X5") ***	EACH	6166.67	6000.00	6000.00	6000.00	4500.00	5000.00
SOFASET WOODEN WITH FOAM SEAT **	SET	24083.33	19000.00	16500.00	14750.00	18000.00	17250.00
COT IRON (WITH NIWAR)AV.QLTY.	EACH	2100.00	2100.00	2200.00	1737.50	2300.00	1750.00
ALMIRAH (STEEL) 6'X3' 20 GUAGE	EACH	9000.00	8500.00	14500.00	9250.00	9300.00	9375.00
DINNING TABLE 6 CHAIRS A.QLTY	SET	28500.00	27500.00	17000.00	11500.00	17000.00	18500.00
SINGLE BED WITHOUT FOAM MED.	EACH	6666.67	6250.00	3750.00	3500.00	5700.00	4750.00
MATRESS SINGLE(4"THICK)	EACH	4796.67	4750.00	4800.00	4200.00	3350.00	3800.00
FARSHI DARI 12'X9' AV.QLTY	EACH	1416.67	1150.00	1400.00	1450.00	1100.00	1450.00
DARI COTTON (6'x2 1/2') AV.QL	EACH	350.00	375.00	300.00	450.00	400.00	1175.00
CARPET PLAIN AV. QLTY	SQFT.	38.83	41.50	47.50	44.50	35.00	45.00
QUILT (LIHAF) 3 KG. COTTON	EACH	1075.00	1125.00	850.00	900.00	600.00	650.00
BLANKET (90" x 54")	EACH	2483.33	2500.00	3000.00	2800.00	2900.00	4650.00
BEDSHEET SINGLE BED SUP.QLTY	EACH	866.67	825.00	575.00	475.00	500.00	650.00
BED SHEET DOUBLE WITH TWO PILLOW COVERS SUP QLTY	SET	1633.33	1650.00	2200.00	1300.00	1075.00	1250.00

7.11 Intercity Consumer Prices March, 2015

Description	Unit	Peshawar	Mardan	Abbotta- bad	Bannu	D.I. Khan	Mingora
TOWEL(3'x2') AV. QALTY	EACH	300.00	225.00	475.00	260.00	275.00	250.00
CELING FAN 48" SUPER QLTY **	EACH	2933.33	3000.00	2895.00	3500.00	3250.00	2975.00
PEDESTAL FAN 22" SUPER QLTY	EACH	4700.00	4350.00	4390.00	4200.00	4730.00	3550.00
REFG. DAWLENCE 10 CFT. D.DOOR	EACH	30000.00	30000.00	30400.00	30000.00	33500.00	26500.00
D-FREEZER WAVES 8 CFT.	EACH	30000.00	30500.00	28900.00	30500.00	29000.00	30000.00
AIRCONDITIONER 1.5 TON PEL	EACH	40000.00	41000.00	40000.00	45000.00	44000.00	44000.00
SPLIT AIR CONDITIONER 1.5 TON (SPECIFY BRAND NAME)	EACH	42500.00	45000.00	44000.00	45000.00	43000.00	44000.00
AIRCOOLER SUPER ASIA	EACH	14500.00	14500.00	10500.00	10500.00	14900.00	9750.00
WASHING MACHINE SINGER	EACH	15500.00	15600.00	15600.00	14700.00	14700.00	14700.00
SEWING MACHINE(SINGER)	EACH	5905.00	5860.00	5860.00	5910.00	5210.00	5700.00
GIZER LARGE SIZE 30 GALLON CAPACITY SUP QLTY	EACH	22900.00	22600.00	20500.00	15200.00	18500.00	15000.00
GAS BURNER DOUBLE SPFY.BRAND	EACH	3406.67	2500.00	1725.00	2500.00	1800.00	1500.00
ELECT. IRON PHILIPS MDL.1120	EACH	2733.33	1600.00	1650.00	1500.00	1000.00	1500.00
ELECTRIC JUICER FOR APPLE	EACH	4533.33	4500.00	4000.00	4700.00	3625.00	1700.00
S.STEEL DEGHCHI MEDIUM SIZE ***	EACH	788.33	650.00	525.00	560.00	500.00	575.00
ALUMINIUM COOKING PAN (DEGCHI) MED SIZE	EACH	675.00	650.00	350.00	585.00	425.00	725.00
NON STICK COOKING PAN (DEGCHI) SUP. QLTY	EACH	1016.67	625.00	600.00	562.50	525.00	725.00
FRYING PAN STEEL AVG. QLTY MED. SIZE	EACH	441.67	375.00	325.00	470.00	352.50	275.00
TAWA IORN (MEDIUM SIZE) AVG. QLTY	EACH	383.33	425.00	400.00	590.00	355.00	325.00
S.STEEL PLATE A.QLTY.(M.SIZE)	EACH	71.67	67.50	75.00	65.00	55.00	62.50
TABLE SPOON S.STEEL SUP.QLTY.	DOZEN	483.33	425.00	300.00	470.00	265.00	550.00
WATER SET JUG+6 GLASSES (OMROC)	SET	466.67	450.00	450.00	475.00	500.00	450.00
TEA SET PAK. CHINAWARE 21 PCS.	SET	2466.67	2200.00	2100.00	1350.00	1550.00	2525.00
DINNER SET PLASTIC 72 PIECES SUPERIOR QLTY	SET	8666.67	8000.00	5250.00	3900.00	3250.00	3750.00
HOTPOT SET PLASTIC 3 PCS.	SET	1200.00	1175.00	1500.00	1525.00	1025.00	1775.00
BUCKET(BALTI) PLASTIC MED.SIZ	EACH	375.00	400.00	375.00	405.00	290.00	350.00
LOTA PLASTIC (MED SIZE) AVERAGE QUALITY	EACH	53.33	47.50	48.75	40.00	35.00	55.00
PRESURE COOKER 4 LTR.	EACH	1300.00	1150.00	933.33	1400.00	1100.00	1200.00
WATER COOLER 9/10 LTR.PLASTIC ***	EACH	508.33	500.00	575.00	450.00	600.00	475.00
THERMOS STARVAC 1 LTR	EACH	500.00	425.00	550.00	450.00	500.00	675.00
BULB PHILIPS 100-WATTS	EACH	40.00	40.00	30.00	30.00	27.50	35.00
TUBE LIGHT PHILIPS 40 WATTS	EACH	100.00	100.00	110.00	95.00	95.00	150.00
ELECTRIC BLUBS "0" WATTE LOCAL	EACH	21.67	25.00	20.00	20.00	20.00	25.00
ELECTRIC BLUB ENERGY SAVER 14 WATTS	EACH	170.00	170.00	160.00	160.00	150.00	175.00
WASHING SOAP 250 GMS SPECIFY BRAND NAME	EACH	40.00	40.00	40.00	37.00	30.00	33.75
SURF EXCEL 400 GMS POLY BAG	EACH	125.00	125.00	125.00	125.00	125.00	125.00
WASHING POWDER 1000 GRM	EACH	185.00	185.00	185.00	175.00	185.00	175.00
WASHING POWDER (WHEEL/ BONUS) 100 GRAMS	EACH	95.00	95.00	95.00	95.00	92.50	85.00
CLEANSER POWDER VIM 1000 GM	PKT.	72.22	72.22	72.22	72.22	72.22	66.67
FINIS 500 ML	BOTTLE	170.00	170.00	180.00	120.00	110.00	110.00
PHNYLE TYPHONE/FINIS/CARRANITE 3 LITRES	BOTTLE	150.00	150.00	125.00	130.00	130.00	120.00
HARPIC	BOTTLE	135.00	135.00	127.50	140.00	130.00	125.00
BOOT POLISH CHERRY/KIWI 50ML	EACH	100.00	100.00	100.00	100.00	100.00	100.00
ROBIN BLUE (35 GRAMS)	PKT.	46.67	45.00	30.00	40.00	28.00	30.00
TISSU PAPER PERFUMED 100 PCS.	PKT	113.33	120.00	110.00	90.00	90.00	90.00
TOILET PAPER ROLL (R.PETEL)	P/ROLL	38.00	38.00	35.00	35.00	35.00	27.50
BOOT POLISH LIQUID CHEERY BLOSSOM KIWI 75 ML	BOTTLE	135.00	135.00	130.00	120.00	135.00	120.00
MATCH BOX SMALL	EACH	1.67	1.50	1.25	1.50	1.00	1.00
DRY CELL 1.5 VOLT(LOCAL)	EACH	25.00	25.00	20.00	23.50	20.00	20.00
HAND STITCHING NEEDLE M.SIZE	PACKET	5.83	6.00	9.00	6.00	6.00	5.00
SEWING MACHINE NEEDLE (SINGER)	EACH	5.83	6.00	7.50	5.00	5.00	5.00
HOUSEHOLD SERVANT FEMALE P/T	P/MNTH	1516.67	1200.00	2500.00	1500.00	2750.00	2750.00
MARRIAGE HALL WITH FURNITURE	P/HEAD	233.33	250.00	105.00	85.00	100.00	60.00
SEPTRAN TABLETS	10TAB.	15.00	15.00	15.00	15.00	16.00	15.00
BRUFEN TABS 200-MG.	10TAB.	10.00	10.00	10.00	10.00	10.00	10.00
PANADOL TAB. EXTRA/PLAIN	10TAB.	10.00	10.00	10.00	10.00	10.00	10.00
DISPRIN TAB.	10TAB.	10.00	10.00	10.00	10.00	10.00	10.00
TRISIL TAB.	10 TAB	10.00	10.00	10.00	10.00	10.00	10.00
FLAGYL TAB. 200 MG.	10TAB.	10.00	10.00	10.00	10.00	10.00	10.00
VENTOLIN TAB. 2MG.	10TAB.	9.00	9.00	9.00	9.00	9.00	9.00
DAONIL TAB. 5 MG.	10TAB.	17.00	17.00	17.00	17.00	17.00	17.00

7.11 Intercity Consumer Prices March, 2015

Description	Unit	Peshawar	Mardan	Abbotta- bad	Bannu	D.I. Khan	Mingora
ENTOX TAB.	10TAB.	10.00	10.00	10.00	10.00	10.00	10.00
RENITEC TAB. 5 MG.	10TAB.	59.00	59.00	59.00	59.00	59.00	59.00
CAC. 1000 TAB	BOTTLE	122.00	122.00	122.00	122.00	122.00	122.00
AMOXIL CAPSOLE 250 MG.S	10CAP.	36.00	36.00	36.00	36.00	36.00	36.00
CALCIUM SYRUP SANDOZ	BOTTLE	64.00	64.00	64.00	64.00	64.00	64.00
LEDERPLEX SYRUP	BOTTLE	35.00	35.00	35.00	35.00	35.00	35.00
SANCOS SYRUP (50 ML.)	BOTTLE	30.00	30.00	30.00	30.00	30.00	30.00
PHENERGAN SYRUP 120 ML.	BOTTLE	33.00	33.00	33.00	33.00	33.00	33.00
CALPOL SYRUP 60 ML.	BOTTLE	28.00	28.00	28.00	28.00	28.00	28.00
HYDRYLIN SYRUP 120 ML.	BOTTLE	65.00	65.00	65.00	65.00	65.00	65.00
POLYFAX EYE OINTMENT	TUBE	21.00	21.00	21.00	21.00	21.00	21.00
BETNESOL EYE DROPS	BOTTLE	33.89	33.89	33.89	33.89	33.89	33.89
EAR DROPS (CARDISPORINE) ***	BOTTLE	21.00	21.00	21.00	21.00	21.00	21.00
BETNOVATE-N OINTMENT 5 GMS	TUBE	16.00	16.00	16.00	16.00	16.00	16.00
BURNOL CREAM 30 GRM	TUBE	16.00	16.00	16.00	16.00	16.00	16.00
VICKS VAPORUB/BALM	BOTTLE	36.00	36.00	36.00	36.00	36.00	36.00
GLYCRINE SMALL BOTTLE	BOTTLE	20.00	20.00	35.00	25.00	15.00	25.00
JOUHAR JOSHANDA	PKT.	8.00	8.00	6.00	6.00	7.00	8.00
GALXOS-D (450 GRMS)	PKT.	157.50	157.50	151.88	157.50	151.88	151.88
GRIPE-WATER WOODWARDS	BOTTLE	50.00	50.00	50.00	50.00	50.00	50.00
SANIPLAST ONE PUTTY	EACH	2.00	2.00	2.00	2.00	2.00	1.50
O.R.S. (NIMCOL)	PKT.	16.33	15.00	15.00	15.00	15.00	15.00
DETTOL (MEDIUM)	BOTTLE	46.80	46.80	46.80	46.80	46.80	46.80
COTTON BANDAGE 2" - 4"	EACH	9.00	9.00	10.50	10.00	5.50	6.00
THERMOMETER CHINA	EACH	41.50	42.00	47.50	40.00	45.00	40.00
DOCTOR (MBBS) CLINIC FEE	P/PAT.	220.83	225.00	150.00	150.00	200.00	250.00
URINE TEST (DR) CHARGES	P/TEST	100.00	100.00	60.00	100.00	120.00	100.00
BLOOD TEST (CP) CHARGES	P/TEST	200.00	200.00	100.00	175.00	130.00	250.00
SUGAR TEST (RANDOM/FASTING BOTH) CHARGES	P/TEST	200.00	200.00	140.00	90.00	140.00	100.00
ECG CHARGES	P/TEST	200.00	200.00	200.00	243.75	300.00	150.00
X-RAY (CHEST) CHARGES	P/X-RAY	216.67	180.00	200.00	200.00	300.00	180.00
CAR SUZUKI 800 CC (W/O. A/C)	EACH	708800.00	708800.00	645000.00	0.00	642000.00	0.00
CAR SUZUKI 1000 CC	EACH	1083000.00	1085800.00	1105000.00	0.00	1052000.00	0.00
CAR TOYOTA 1300 CC	EACH	1648000.00	1648000.00	1590000.00	0.00	1700500.00	0.00
CAR HONDA CIVIC	EACH	2475000.00	2475000.00	2180000.00	0.00	0.00	0.00
MOTORCYCLE HONDA CD-70.	EACH	69900.00	69900.00	69900.00	69000.00	70000.00	70000.00
MOTORCYCLE YAMAHA 100CC.	EACH	80000.00	80000.00	79300.00	84000.00	79300.00	0.00
MOTOR CYCLE HERO 70 CC	EACH	44000.00	43000.00	46000.00	43000.00	45000.00	45000.00
BICYCLE WITH TYRES & TUBES	EACH	8333.33	7700.00	9800.00	8900.00	6825.00	6300.00
TYRE CAR WITH TUBE GENERAL	EACH	3750.00	3550.00	3350.00	4800.00	3500.00	3125.00
TYRE MOTOR CYCLE WITHOUT TUBE	EACH	1300.00	1275.00	1500.00	1325.00	1050.00	1237.50
TYRE CYCLE SPECIFY BRAND NAME	EACH	385.00	375.00	450.00	545.00	325.00	475.00
TYRE CAR W/O TUBE	EACH	3380.00	3250.00	3300.00	4400.00	3600.00	2950.00
PETROL SUPER	LITRE	70.29	70.29	70.29	70.29	70.29	70.29
HIGH SPEED DIESEL HSD	LITRE	80.61	80.61	80.61	80.61	80.61	80.61
CNG	K.G.	76.35	0.00	0.00	0.00	0.00	76.35
GAS CYLINDER STAND. SIZE	EACH	1210.00	1100.00	1350.00	1150.00	1187.50	1462.50
MOTOR CYCLE SERVICE CHARGES	EACH	296.67	280.00	350.00	325.00	275.00	275.00
CAR SERVICE CHARGES	EACH	300.00	300.00	400.00	0.00	400.00	282.50
TYRE PUNCTURE CHARGES	EACH	55.83	50.00	75.00	70.00	50.00	55.00
CYCLE OVERHAULING CHARGES	EACH	350.00	350.00	275.00	550.00	300.00	250.00
CAR TAX FOR 800CC TO 1300CC	YEARLY	1075.00	1075.00	1075.00	1075.00	1075.00	1075.00
TRAIN FARE ECO. 1-100 KM.	P/KM.	0.68	0.00	0.68	0.68	0.00	0.00
TRAIN FARE ECO. 101-500 KM.	P/KM.	0.98	0.00	0.98	0.98	0.00	0.00
TRAIN FARE ECO. > 500 KM.	P/KM.	0.89	0.00	0.89	0.89	0.00	0.00
TRAIN FARE IST SLP. 1-100KM	P/KM.	2.10	0.00	2.10	2.10	0.00	0.00
TRAIN FARE IST SLP.101-500 KM	P/KM.	2.59	0.00	2.59	2.59	0.00	0.00
TRAIN FARE IST SLP. > 500 KM	P/KM.	1.99	0.00	1.99	1.99	0.00	0.00
TRAIN FARE A/C SLP. 1-100KM.	P/KM.	5.76	0.00	5.76	5.76	0.00	0.00
TRAIN FARE A/C SLP.101-500KM	P/KM.	4.59	0.00	4.59	4.59	0.00	0.00
TRAIN FARE A/C SLP > 500KM.	P/KM	4.16	0.00	4.16	4.16	0.00	0.00

7.11 Intercity Consumer Prices March, 2015

Description	Unit	Peshawar	Mardan	Abbotta- bad	Bannu	D.I. Khan	Mingora
PLATEFORM TICKET	EACH	10.00	0.00	10.00	10.00	0.00	0.00
AUTO RICKSHAW FARES	KM/MIN	55.00	60.00	50.00	30.00	50.00	50.00
FULL TONGA CHARGES	KM/MIN	60.00	60.00	60.00	40.00	0.00	0.00
TAXI 4 SEATER FARE	KM/MIN	100.00	100.00	65.00	40.00	150.00	75.00
BUS FARE MIN (WITHIN CITY)	TICKET	10.00	10.00	10.00	10.00	0.00	0.00
BUS FARE MAX (WITHIN CIT	TICKET	20.00	19.00	10.00	20.00	0.00	0.00
BUS FARE OUTSIDE CITY	P/KM.	0.80	0.80	0.80	0.80	0.80	0.80
A/C BUS FARE OUTSIDE CITY	P/KM.	0.90	0.90	0.90	0.90	0.90	0.90
MINIBUS FARE MIN.WITH IN CITY	TICKET	10.00	0.00	0.00	0.00	0.00	0.00
MINIBUS FARE MAX.WITH IN CITY	TICKET	20.00	0.00	0.00	0.00	0.00	0.00
SUZUKI FARE MIN.WITH IN CITY	TICKET	10.00	10.00	10.00	0.00	10.00	10.00
SUZUKI FARE MAXIMUM W.IN CITY	TICKET	20.00	15.00	13.00	0.00	15.00	15.00
AIR FARE ECONOMY CLASS.	P/KM.	19.26	0.00	0.00	0.00	0.00	0.00
POSTAL ENVELOPE DOMESTIC	EACH	8.00	8.00	8.00	8.00	8.00	8.00
ENVELOPE FOR SAUDI ARABIA	EACH	50.00	50.00	50.00	50.00	50.00	50.00
POSTAL REGISTRATION CHARGES	EACH	28.00	28.00	28.00	28.00	28.00	28.00
U.M.S. REG CHARGES MIN.	EACH	58.00	58.00	59.00	59.00	58.00	59.00
T.C.S. CH. MIN.WITH IN ZONE	EACH	150.00	150.00	150.00	110.00	110.00	95.00
TELEPHONE CHARGES LOCAL CALL	P/CALL	3.94	3.94	3.94	3.94	3.94	3.94
TEL CHARGES OUT SIDE CITY	P/CALL	3.94	3.94	3.94	3.94	3.94	3.94
INTERNET CHARGES	P/HOUR	30.00	30.00	30.00	25.00	42.50	30.00
MOBILE CELL CHARGES	P/UNIT	2.88	2.88	4.00	2.88	2.50	2.50
FAX CHARGES (LOCAL)	P/PAGE	20.00	20.00	17.50	15.00	15.00	10.00
TELEPHONE SET AV. QLTY	EACH	1200.00	1250.00	1400.00	1012.50	1300.00	1075.00
MOBILE SET NOKIA/SONY/ERICSON/SAMSUNG WITHOUT CAMERA	EACH	2775.00	2850.00	3550.00	2600.00	2250.00	2487.50
T.V. 20" COLORED WEGA H-A21.	EACH	18600.00	19000.00	20000.00	22000.00	20000.00	24750.00
T.V 20" COLOR CHINA/KORIA)	EACH	8083.33	9000.00	10500.00	9000.00	9550.00	8125.00
V.C.P. PANASONIC/LG/NAT	EACH	3916.67	0.00	6500.00	6500.00	5000.00	0.00
DVD/VCD PLAYER PANASONIC/LG	EACH	3066.67	4000.00	4600.00	2500.00	5500.00	3000.00
RADIO WITH C.PLAYER NATIONAL	EACH	2616.67	2600.00	2800.00	2175.00	1900.00	1450.00
PERSONNEL COMPUTER (BRANDED)	EACH	50000.00	48800.00	35000.00	52000.00	41500.00	33500.00
VID. CASSETTE BLK. TDK/SONY	EACH	100.00	100.00	150.00	110.00	100.00	125.00
COM. C.D. (TDK/IMATION)	EACH	40.00	40.00	50.00	65.00	50.00	50.00
TAPE RECORDER CASSETTE BLANK	EACH	33.33	30.00	60.00	25.00	42.50	70.00
VIDEO GAME SEGA 16 BYTE	EACH	1250.00	1250.00	1800.00	1450.00	1475.00	0.00
CINEMA A/C. HIGH CLASS	TICKET	70.00	30.00	0.00	0.00	0.00	0.00
CINEMA NON-A/C HIGH CLASS	TICKET	70.00	30.00	30.00	40.00	50.00	100.00
CABLE CHARGES	PER MONT	200.00	300.00	250.00	300.00	300.00	200.00
TV.LICENCE FEE DOMESTIC	YEARLY	420.00	420.00	420.00	420.00	420.00	420.00
ENGLISH BOOK CLASS V1	EACH	78.00	78.00	78.00	78.00	78.00	78.00
ENGLISH BOOK CLASS IX OR X	EACH	76.00	76.00	76.00	76.00	76.00	76.00
ENG. BOOK IST.YR COMPLETE SET	EACH	80.00	80.00	80.00	80.00	80.00	80.00
ENGLISH BOOK BA/B.SC	EACH	120.00	120.00	120.00	120.00	120.00	120.00
URDU BOOK CLASS V (T.B.BORD)	EACH	76.00	76.00	76.00	76.00	76.00	76.00
URDU BOOK CLASS IX/X(T.B.B)	EACH	65.50	65.50	65.50	65.50	65.50	65.50
URDU BOOK IST.YEAR/INTER	EACH	76.00	76.00	76.00	76.00	76.00	76.00
URDU BOOK BA/B.SC	EACH	170.00	160.00	160.00	160.00	160.00	160.00
MATHS BOOK CALSS V (T.B.B)	EACH	77.00	77.00	77.00	77.00	77.00	77.00
MATHS BOOK CLASS IX OR X	EACH	133.00	133.00	133.00	133.00	133.00	133.00
MATHS BOOK IST.YEAR (T.B.B)	EACH	160.00	160.00	160.00	160.00	160.00	160.00
PAKISTAN STUDIES BOOK BA/B.SC	EACH	120.00	120.00	120.00	120.00	120.00	120.00
DAILY "DAWN"	P/COPY	19.00	19.00	19.00	19.00	19.00	19.00
DAILY "JANG"	P/COPY	12.00	12.00	12.00	12.00	12.00	12.00
DAILY "NAWA-E-WAQT"	P/COPY	12.00	12.00	12.00	12.00	12.00	12.00
WEEKLY "AKHBAR-E-JAHAN"	P/COPY	55.00	55.00	55.00	55.00	55.00	55.00
WEEKLY "MAG"	P/COPY	45.00	45.00	45.00	45.00	45.00	45.00
MONTHLY "NAUNEHAL DIGEST"	P/COPY	35.00	35.00	35.00	35.00	35.00	35.00
PAPER FOOLSCAPE (27"x17")	QUIRE	20.00	20.00	37.50	32.50	47.50	25.00
EXERCISE.BOOK LINED 80/100 PGS	EACH	70.00	65.00	60.00	55.00	45.00	60.00
PENCILGOLDFISH/DEER	EACH	5.17	5.00	5.50	5.00	5.00	7.50
PEN INK DOLLOR 57 ML BOTTLE	EACH	20.00	20.00	20.00	20.00	20.00	20.00

7.11 Intercity Consumer Prices March, 2015

Description	Unit	Peshawar	Mardan	Abbotta- bad	Bannu	D.I. Khan	Mingora
PHOTOSTATE PAPER 70 GM	PRT	323.33	330.00	320.00	282.50	350.00	350.00
BALL PEN (local)	EACH	5.50	6.00	7.00	6.50	5.00	5.00
FOUNTAIN PEN HERO/WINGS/CHINA	EACH	44.17	50.00	55.00	35.00	40.00	50.00
PRIVATE SCHOOL FEE ENGLISH MED. AVG. STND.(CLASS I)	P/MONTH	1916.67	1800.00	1587.50	550.00	500.00	700.00
PRIVATE SCHOOL FEE ENGLISH MED. AVG. STND (CLASS V)	P/MONTH	2016.67	2000.00	1797.50	650.00	800.00	900.00
PRIVATE SCHOOL FEE ENGLISHMED. AVG. STND (CLASS VI)	P/MONTH	2033.33	2150.00	1847.50	750.00	1000.00	900.00
PRIVATE SCHOOL FEE ENGLISH MED. AVG. STND (CLASS X)	P/MONTH	2125.00	2600.00	2287.50	850.00	1800.00	1300.00
PRIVATE MEDICLE COLLEGE FEE MBBS (IST YEAR)	P/MONTH	50000.00	0.00	50000.00	0.00	0.00	0.00
PRIVATE ENGINEERING COLLEGE FEE (ISTR YEAR)	P/MONTH	15000.00	15000.00	0.00	0.00	0.00	0.00
GOVT. COLLEGE FEE IST. YEAR	MONTH	42.09	42.09	42.09	42.09	42.09	42.09
GOVT. COLLEGE FEE 4TH. YEAR	MONTH	54.90	54.79	50.00	50.00	39.59	39.59
GOVT. UNIVERSITY FEE MSC.	MONTH	1487.93	1487.93	539.58	620.00	540.00	540.00
GOVT. MED. COLLEGE FEE MBBS	MONTH	641.67	641.66	641.66	642.00	641.66	641.66
GOVT. ENGG. COLL. FEE I YEAR	MONTH	595.83	595.83	0.00	404.17	595.83	0.00
COACHING FEE FOR CLASS IX/X	P/MONTH	2500.00	2500.00	1200.00	700.00	1000.00	1750.00
COACHING CHARGES FOR CLASS IST YEAR/INTER (SCIENCE)	P/MONTH	3000.00	3000.00	1500.00	700.00	1100.00	2750.00
COACHING CHARGES FOR CLASS IST YEAR/INTER (COMMERCE)	P/MONTH	3000.00	3000.00	1000.00	750.00	1000.00	950.00
I.T. TUITION FEES	P/MONTH	5277.83	5000.00	4166.00	2500.00	2100.00	0.00
MBA TUITION FEES	P/MONTH	6369.50	6000.00	3000.00	3000.00	2100.00	0.00
BREAD TANDOORI ST. SIZE	EACH	10.00	10.00	10.00	10.00	6.00	10.00
COOKED MUTTON (AV. HOTEL)	PLATE	150.00	120.00	150.00	150.00	140.00	145.00
COOKED BEEF (AV. HOTEL)	PLATE	120.00	100.00	90.00	90.00	100.00	105.00
COOKED DAL (AV. HOTEL)	PLATE	60.00	60.00	57.50	47.50	70.00	50.00
CHICKEN BIRYANI FULL/DOUBLE	PLATE	133.33	120.00	140.00	120.00	145.00	190.00
TEA PREPARED (ORDINARY)	CUP	15.00	20.00	17.50	15.00	15.00	17.50
HAIRCUT CHARGES FOR MEN	P/CUT	141.67	120.00	85.00	65.00	55.00	75.00
BEAUTY PORL HAIR STYL CHARGE	P/STY.	250.00	225.00	400.00	155.00	140.00	450.00
SHAVING CHARGES	PER SHV	76.67	60.00	26.25	37.50	32.50	52.50
LIPSTICK S.MISS/MEDORA	EACH	110.00	120.00	100.00	95.00	100.00	90.00
NAIL POLISH S.MISS/MEDORA	EACH	100.00	100.00	105.00	90.00	100.00	85.00
PERFUME MED.SIZE MEDORA/BROACH	EACH	193.33	200.00	110.00	120.00	180.00	150.00
HAIR-OIL AMLA/CHAMBELI	BOTTLE	115.00	115.00	120.00	100.00	85.00	100.00
TOILET SOAP LUX 95 GRAMS	EACH	40.38	40.38	40.38	40.38	40.38	40.38
TOILET SOAP LIFEBOUY 140 GRM	EACH	36.00	36.00	36.00	36.00	36.00	36.00
TOILET SOAP SAFEGUARD BATH SIZE	EACH	48.00	48.00	48.00	48.00	48.00	48.00
TOOTHPASTE MACKLINES 70 GRM	EACH	50.00	50.00	50.00	50.00	50.00	50.00
TOOTHPAST MED SIZE CLGATE 70 GMS	EACH	60.67	60.67	60.67	60.67	60.67	60.67
TOOTHBRUSH SHEILD A/PLAQUE	EACH	45.00	45.00	42.50	32.50	40.00	46.25
TOOTHPOWDER DENTONIC 90 GRM	EACH	25.00	25.00	25.00	25.00	25.00	25.00
HAIR-COLOUR BEGIN (6 GMS)	EACH	96.67	100.00	90.00	95.00	90.00	100.00
HAIR COLOUR (KALAKOLA)	BOTTLE	130.00	130.00	130.00	120.00	125.00	120.00
FACECREAM PONDS (MEDIUM)	EACH	110.00	110.00	110.00	120.00	110.00	120.00
TALC POWDER VICE ROAY,B.CAT	EACH	120.00	145.00	120.00	120.00	110.00	110.00
BLADE TREET ORDINARY 10'S	PKT.	30.83	35.00	30.00	30.00	30.00	30.00
BLADE 7-O-CLOCK STAIN. 5'S	PKT.	35.00	35.00	30.00	30.00	30.00	32.50
SHAMPOO SUNSILK/PAINTIN 100 ML	BOTTLE	100.00	100.00	100.00	100.00	110.00	110.00
BEAUTY CREAM (FAIR & LOVELY)	EACH	85.00	85.00	155.00	85.00	120.00	115.00
HAIR REMOVING CREAM (EU-CREAM)	TUBE	60.00	60.00	60.00	55.00	55.00	65.00
GEL MEDIUM SIZE	BOTTLE	120.00	120.00	120.00	65.00	85.00	120.00
DISPOSABLE RAZOR GILLET-II	EACH	45.00	45.00	35.00	35.00	40.00	45.00
SHAVING CREAM TOUCH-ME/ADM.	EACH	60.00	60.00	60.00	55.00	55.00	60.00
GOLD TEZABI 24 CT	10 GM.	40833.00	40833.00	40466.00	41200.00	39700.00	40265.00
SILVER TEZABI 24 CT	10 GM.	633.00	666.00	643.00	740.00	590.00	680.00
ARTIFICIAL JEWELLARY SET	SET	950.00	850.00	725.00	750.00	230.00	1425.00
WRIST WATCH GENTS CITIZEN (ORIGINAL) ***	EACH	4000.00	4000.00	2000.00	2500.00	2500.00	2500.00
WRIST WATCH LADIES CITIZEN (ORIGINAL) ***	EACH	4000.00	4000.00	1800.00	2500.00	2500.00	2500.00
WALL CLOCK QUARTZ AV.QLTY	EACH	1350.00	1350.00	525.00	425.00	255.00	650.00
SUITCASE REXIN (24"x16"x6")	EACH	783.33	900.00	1000.00	675.00	725.00	800.00
TRUNK MEDIUM SIZE ***	EACH	4250.00	3800.00	1150.00	1650.00	1300.00	2200.00
PURSE LADIES (LEATHER) AVERAGE QUALITY	EACH	1266.67	975.00	700.00	675.00	500.00	600.00

7.11 Intercity Consumer Prices March, 2015

Description	Unit	Quetta	Turbat	Gawadar	Loralai	Khuzdar	D.M. Jamali
WHEAT	10 KG.	385.00	475.00	480.00	360.00	450.00	315.00
WHEAT FLOUR FINE/SUPERIOR.	KG.	43.00	60.00	58.00	39.00	50.00	37.00
WHEAT FLOUR AVG. QLTY	KG.	41.00	51.00	52.00	37.00	48.00	34.00
WHEAT FLOUR BAG	10 KG.	410.00	500.00	520.00	390.00	480.00	400.00
MAIDA	KG.	60.00	78.00	80.00	60.00	52.00	45.00
SUJI	KG.	60.00	80.00	80.00	60.00	70.00	50.00
BESAN AV. QLTY.	KG.	85.00	110.00	120.00	100.00	110.00	90.00
RICE BASMATI SUP. QLTY.	KG.	145.00	170.00	170.00	120.00	105.00	120.00
RICE BASMATI 385/386	KG.	95.00	90.00	105.00	140.00	65.00	90.00
RICE BASMATI BROKEN AV.QLTY	KG.	85.00	67.50	70.00	80.00	50.00	45.00
RICE IRRI-6 (SINDH/PUNJAB)	KG.	46.00	55.00	56.00	50.00	45.00	37.50
VERMICELLI	KG.	75.00	80.00	70.00	70.00	70.00	70.00
BREAD PLAIN MEDIUM SIZE	EACH	40.00	30.00	30.00	35.00	40.00	30.00
RUSK (PAPAY)	KG.	135.00	160.00	160.00	160.00	150.00	120.00
BISCUITS-PACKED	PKT	35.00	35.00	35.00	35.00	35.00	35.00
BISCUIT-BAKERY (LOOSE)	250 GM	55.00	56.00	60.00	55.00	80.00	70.00
CORNFLAKS FAUJI 225 GM.	PKT	162.00	153.00	154.00	120.00	153.00	180.00
SAMOSA (VEGATABLE)	EACH	12.00	7.00	6.00	15.00	6.00	10.00
PASTRY AV.QLTY.	EACH	22.50	20.00	20.00	22.50	15.00	20.00
PATTIES (VEGATABLES)	EACH	25.00	20.00	20.00	20.00	15.00	17.00
NIMCO	250 GM	45.00	70.00	70.00	75.00	80.00	65.00
CHIPS	250 GM	50.00	65.00	80.00	60.00	80.00	65.00
BEEF WITH BONE AV.QLTY.	KG	365.00	350.00	380.00	300.00	320.00	260.00
MUTTON AV.QLTY.	KG	600.00	650.00	650.00	560.00	520.00	540.00
CHICKEN FARM BROILER (LIVE)	KG	160.00	250.00	270.00	280.00	210.00	135.00
FISH-RAHU MEDIUM SIZE	KG	330.00	365.00	340.00	260.00	240.00	275.00
MILK FRESH (UNBOILED)	LTR.	85.00	110.00	110.00	85.00	80.00	80.00
CURD	KG.	100.00	120.00	120.00	90.00	90.00	120.00
MILK TETRA PACK 1/2 LTR.	PKT.	60.00	64.00	60.00	60.00	50.00	50.00
LACTOGEN 400 GRAMS	PKT.	425.00	425.00	425.00	435.00	395.00	435.00
POWDER MILK NIDO 400GM.	PKT	350.00	350.00	350.00	350.00	350.00	345.00
MILK POWDER LOOSE/PACKED	KG.	400.00	500.00	495.00	480.00	675.00	475.00
BUTTER LOCAL PACKED	50 GM.	24.00	30.00	30.00	0.00	30.00	30.00
EGGS FARM	DOZ	105.00	115.00	110.00	150.00	110.00	90.00
MUSTARD OIL AV.QLTY.	KG.	190.00	200.00	210.00	200.00	190.00	190.00
COOKING OIL (DALDA)	2.5LTR	505.00	510.00	520.00	485.00	550.00	490.00
COOKING OIL (PAKWAN) OTHER BRAND SPECIFY	2.5 LTR	450.00	520.00	535.00	500.00	550.00	460.00
VEGETABLE GHEE TIN	2.5KG.	495.00	520.00	520.00	475.00	550.00	485.00
VEGETABLE GHEE (LOOSE)	KG.	200.00	180.00	175.00	150.00	150.00	170.00
DATES AV.QLTY.	KG.	185.00	100.00	120.00	200.00	90.00	200.00
PISTACHIO AV.QLTY.	50 GM.	60.00	60.00	65.00	60.00	130.00	55.00
ALMONDS WHOLE AV.QLTY.	KG.	445.00	530.00	525.00	600.00	800.00	725.00
COCONUT DRY AV.QLTY.	KG.	240.00	200.00	200.00	220.00	400.00	350.00
RAISINS AV.QLTY.	50 GM.	22.50	20.00	20.00	14.00	60.00	27.50
GROUNDNUTS (WITH SHELL)	KG.	140.00	145.00	150.00	180.00	200.00	240.00
MALTA/MOSAMBI	DOZ	50.00	160.00	165.00	50.00	70.00	140.00
KINNU	DOZ	50.00	100.00	100.00	55.00	60.00	110.00
APPLE	KG	110.00	120.00	125.00	120.00	75.00	120.00
ALOO BUKHARA	KG	0.00	0.00	0.00	0.00	0.00	0.00
POMEGRANATE (ANNAR)	KG	0.00	0.00	0.00	0.00	0.00	0.00
GRAPES	KG	0.00	0.00	0.00	0.00	0.00	0.00
BANANAS	DOZ	60.00	80.00	75.00	55.00	50.00	60.00
MANGO KALMI	KG	0.00	0.00	0.00	0.00	0.00	0.00
GUAVA	KG	60.00	80.00	80.00	70.00	60.00	40.00
WATERMELON (TURBOOZ)	KG	0.00	0.00	0.00	0.00	0.00	0.00
MUSKMELON (KHARBOOZA)	KG	0.00	0.00	0.00	0.00	0.00	0.00
SWEETMELON (GARMA)	KG	0.00	0.00	0.00	0.00	0.00	0.00
PULSE MASOOR (WHOLE)	KG.	140.00	125.00	125.00	140.00	100.00	140.00
PULSE MASOOR (WASHED)	KG.	145.00	130.00	135.00	120.00	105.00	155.00
PULSE MOONG (WASHED)	KG.	185.00	140.00	140.00	160.00	140.00	180.00
PULSE MASH (WASHED)	KG.	185.00	150.00	152.50	130.00	135.00	145.00

Contd.

7.11 Intercity Consumer Prices March, 2015

Description	Unit	Quetta	Turbat	Gawadar	Loralai	Khuzdar	D.M. Jamali
PULSE GRAM	KG.	95.00	95.00	100.00	121.25	80.00	80.00
GRAM WHOLE BLACK AV QLTY.	KG.	105.00	120.00	120.00	120.00	150.00	110.00
GRAM WHOLE YELLOW AV.QLTY	KG.	150.00	160.00	160.00	120.00	170.00	160.00
BEANS (LAL LOBIA)	KG.	140.00	90.00	90.00	140.00	140.00	125.00
POTATOES	KG	25.00	30.00	40.00	20.00	30.00	17.50
ONION	KG	20.00	35.00	40.00	20.00	25.00	20.00
TURNIP	KG	20.00	55.00	60.00	20.00	25.00	15.00
RADISH	KG	20.00	25.00	30.00	30.00	30.00	10.00
TOMATOES	KG	50.00	65.00	75.00	60.00	45.00	35.00
CABBAGE	KG	25.00	75.00	80.00	50.00	30.00	30.00
CAULIFLOWER	KG	27.50	85.00	95.00	40.00	25.00	12.50
BRINJAL	KG	0.00	0.00	0.00	0.00	0.00	0.00
PUMPKIN	KG	0.00	0.00	0.00	0.00	0.00	0.00
BOTTLEGOURD	KG	0.00	0.00	0.00	0.00	0.00	0.00
LADY FINGER	KG	0.00	0.00	0.00	0.00	0.00	0.00
PEAS	KG	47.50	85.00	85.00	40.00	60.00	45.00
SPINACH	KG	0.00	0.00	0.00	0.00	0.00	0.00
TINDA	KG	0.00	0.00	0.00	0.00	0.00	0.00
TURAI	KG	0.00	0.00	0.00	0.00	0.00	0.00
KARAILA	KG	0.00	0.00	0.00	0.00	0.00	0.00
ARVI	KG	0.00	0.00	0.00	0.00	0.00	0.00
CHILLIES GREEN	KG	82.50	100.00	110.00	50.00	75.00	70.00
CARROT	KG	25.00	35.00	55.00	30.00	30.00	25.00
COCUMBER (KHEERA)	KG	37.50	105.00	110.00	40.00	0.00	40.00
LEMON	250GM	47.50	80.00	75.00	25.00	80.00	45.00
SUGAR REFINED	KG.	53.00	65.00	67.50	55.00	57.00	52.00
GUR AV.QLTY	KG.	85.00	95.00	90.00	75.00	80.00	65.00
HONEY LANGANESE 500 GM.	BOTTLE	740.00	650.00	700.00	610.00	500.00	800.00
MILO 200 GM.	BOTTLE	185.00	150.00	150.00	200.00	200.00	220.00
CUSTARD POWDER RAFHAN 300 GM.	PKT	75.00	80.00	80.00	80.00	70.00	75.00
TOFFEE (HILAL)	EACH	1.00	2.00	2.50	1.00	1.00	2.00
CHOWKELATE CANDY (SMALL SIZE)	EACH	5.00	5.00	5.00	5.00	5.00	5.00
SWEETMEAT (MIXED)	KG	250.00	350.00	350.00	250.00	300.00	285.00
ICE CREAM WALLS	CUP.	40.00	40.00	40.00	40.00	40.00	40.00
ICE	KG	15.00	10.00	10.00	12.00	20.00	10.00
JAM AHMED/MITCHELLES	BOTTLE	140.00	115.00	115.00	140.00	190.00	125.00
SQUASH-MITCHELLES	BOTTLE	145.00	142.50	150.00	150.00	150.00	150.00
ROOH AFZA	BOTTLE	145.00	150.00	155.00	140.00	145.00	150.00
JAM-E-SHIREEN	BOTTLE	145.00	150.00	150.00	145.00	155.00	150.00
SAUNF	50 GM	13.50	14.50	14.00	15.00	30.00	15.00
CINAMON LOOSE AV. QLTY	50 GM.	22.50	30.00	40.00	25.00	30.00	22.50
CUMINSEED WHITE NATIONAL	50 GM.	50.00	51.00	50.00	52.00	50.00	54.00
PEPPER BLACK NATIONAL	50 GM.	96.00	74.00	75.00	96.00	80.00	96.00
CLOVES LOOSE AV.QLTY	50 GM.	86.00	50.00	50.00	100.00	80.00	120.00
CARDAMOM LARGE LOOSE AV.QLTY	50 GM.	145.00	60.00	70.00	150.00	160.00	105.00
CARDAMOM SMALL AV.QLTY	50 GM.	180.00	150.00	150.00	150.00	180.00	65.00
SALT-POWDERED (LAHORI) LOOSE	KG.	10.00	10.00	10.00	12.00	10.00	10.00
SALT POWDERED (NATIONAL/SHAN)	PKT	25.00	20.00	25.00	25.00	25.00	25.00
CHILLIES POWD.NATIONAL 200GM	PKT	105.00	105.00	105.00	105.00	105.00	105.00
CHILLIES POWDER LOOS	KG.	290.00	350.00	350.00	300.00	200.00	255.00
CORRIANDER SEED POWD.NATIONAL	PKT	80.00	80.00	80.00	58.00	100.00	87.00
CORRIANDER SEED (LOOSE)	KG.	230.00	150.00	290.00	240.00	300.00	245.00
TURMERIC POWD.NATIONAL 50GM	PKT.	35.00	35.00	35.00	35.00	39.00	35.00
CURRY POWD. NATIONAL 200 GM	PKT.	87.00	86.00	86.00	86.00	86.00	86.00
TOMATO KETCHUP AHMED/MITCHL	BOTTLE	85.00	80.00	80.00	90.00	90.00	95.00
PICKLES AHMED/MITCHELLES	BOTTLE	105.00	100.00	100.00	110.00	110.00	92.50
VINEGAR SYNTHETIC (SIRKA)	BOTTLE	85.00	50.00	60.00	80.00	50.00	75.00
GARLIC	KG	120.00	155.00	160.00	100.00	150.00	120.00
GINGER	KG	120.00	190.00	200.00	200.00	180.00	240.00
TAPAL DANEDAR TEA 200GM PACKET	PKT	113.68	126.32	126.32	126.32	126.32	129.47
TEA LIPTON YELLOW LABEL 200GM.	PKT.	131.58	131.58	131.58	131.58	131.58	131.58

Contd.

7.11 Intercity Consumer Prices March, 2015

Description	Unit	Quetta	Turbat	Gawadar	Loralai	Khuzdar	D.M. Jamali
TEA LOOSE KENYA AV.QLTY 250GM.	PKT.	112.50	160.00	170.00	120.00	140.00	160.00
COFFEE-NESCAFE 75 GM. **	BOTTLE	300.00	290.00	300.00	300.00	270.00	275.00
COLD DRINK (STANDARD SIZ)	BOTTLE	25.00	30.00	30.00	25.00	25.00	25.00
FRUIT JUICE TETRA PACK	PKT.	15.00	20.00	20.00	16.50	20.00	15.00
MINERAL WATER NESTLE 1.5 LTR	BOTTLE	45.00	50.00	50.00	45.00	45.00	50.00
CIGARETTES K-2 10'S **	PKT	50.00	45.00	45.00	45.00	45.00	45.00
CIGARETTES CAPSTAN 10'S **	PKT	50.00	62.50	60.00	50.00	50.00	50.00
CIGARETTES GOLD LEAF 20'S	PKT	100.00	105.00	105.00	100.00	100.00	102.50
CIGARETTES MORVEN GOLD 20'S	PKT	50.00	60.00	60.00	50.00	50.00	50.00
BETEL LEAVES	50GM.	40.00	40.00	40.00	35.00	50.00	55.00
BETEL NUTS	KG.	235.00	240.00	240.00	240.00	350.00	200.00
LONG CLOTH 57" GUL AHMED/AL-KARAM	METER	170.00	180.00	180.00	171.25	190.00	225.00
SHIRTING AV.QLTY.	METER	150.00	150.00	150.00	135.00	160.00	155.00
PANT CLOTH W & WEAR AV.QLTY	METER	300.00	270.00	300.00	370.00	180.00	200.00
LAWN PRINTED GUL AHMED/AL-KARAM	METER	180.00	150.00	150.00	190.00	180.00	205.00
GEORGETTE AV.QLTY	METER	105.00	80.00	80.00	145.00	95.00	70.00
LINEN AV.QLTY ***	METER	85.00	70.00	75.00	130.00	140.00	100.00
HEAVY WT SUITING LAWERNCPUR AVG QLTY	METER	1100.00	1100.00	1100.00	1000.00	1100.00	900.00
HEAVY WT SUITING LAWERNCPUR SUP QLTY	METER	1300.00	1300.00	1300.00	1500.00	1300.00	1300.00
TROPICAL SUITING LAW.PUR	METER	950.00	950.00	950.00	1000.00	950.00	950.00
PANT BOY 24"/26" LENGTH.	EACH	375.00	300.00	360.00	500.00	800.00	325.00
SHIRT BOY 24"/26" LENGTH	EACH	275.00	300.00	330.00	300.00	800.00	325.00
SCHOOL UNI. PANT,SHIRT BOYS	SUIT	475.00	750.00	700.00	550.00	800.00	485.00
SCHOOL UNI. KAMEEZ,SHAL.BOYS	SUIT	450.00	700.00	680.00	500.00	450.00	350.00
SCHOOL UNI. KAMEEZ,SHAL.GIRL	SUIT	475.00	750.00	800.00	495.00	800.00	500.00
FROCK W/WEAR GIRLS	EACH	450.00	200.00	245.00	475.00	700.00	350.00
AWAMI-SUIT W & W(BOY) 24"/26	SUIT	475.00	900.00	800.00	500.00	500.00	550.00
AWAMI-SUIT W&W (GENTS)AV.QLTY	SUIT	675.00	850.00	850.00	700.00	700.00	1100.00
PULLOVER GENTS OXFORD/BON.	EACH	3250.00	2000.00	2000.00	2800.00	2000.00	1900.00
PULLOVER LADIES OXFORD/BON.	EACH	3350.00	2150.00	2175.00	3000.00	2750.00	1700.00
PULLOVER (GENTS) OTHERS A.QLTY	EACH	725.00	500.00	575.00	1100.00	750.00	1500.00
SECOND-HAND COAT FOR MEN	EACH	300.00	250.00	250.00	343.75	280.00	225.00
SECONDHAND SWEETER FOR MEN DUP QLTY	EACH	350.00	200.00	200.00	350.00	220.00	200.00
SECONDHAND WINTER JACKET	EACH	325.00	275.00	275.00	275.00	220.00	275.00
UNDERWEAR AV.QLTY MEDIUM SIZE	EACH	65.00	90.00	90.00	70.00	170.00	65.00
VEST FOR MEN AV.QLTY.	EACH	75.00	115.00	105.00	86.25	150.00	130.00
VEST/SHAMEEZ (WOMEN) AVG. QLTY	EACH	105.00	160.00	170.00	105.00	300.00	100.00
SOCKS NYLON (PAKISTANI)	PAIR	67.50	120.00	120.00	75.00	70.00	55.00
BRASSIER AV.QLTY.	EACH	100.00	120.00	120.00	107.50	200.00	130.00
BRASSIER SUP QLTY	EACH	250.00	190.00	200.00	300.00	300.00	212.50
DOPATTA GEORGETTE AV.QLTY.	EACH	210.00	280.00	300.00	185.00	250.00	190.00
DOPATTA COTTON AV GLTY	EACH	125.00	190.00	215.00	112.50	250.00	140.00
CHADDAR (W/WEAR) (2x2.5 MTR)	EACH	230.00	280.00	300.00	290.00	300.00	525.00
LUNGI/DHOTI(COTTON) AVG. QLTY	EACH	240.00	245.00	270.00	450.00	275.00	200.00
HANDKERCHIEF AVG. QLTY PAK	EACH	30.00	50.00	45.00	32.50	50.00	45.00
HANDKERCHIEF SUP. QLTY PAK	EACH	50.00	65.00	70.00	45.00	70.00	65.00
GLOVES AV QLTY	PAIR	55.00	85.00	85.00	60.00	200.00	45.00
AZARBAND COTTON AVG. QLTY	EACH	12.50	20.00	20.00	13.50	20.00	30.00
SEWING THREAD/REEL(ASLI PARI)	EACH	4.00	7.00	7.00	7.00	6.00	5.50
WASHING CHARGES PAINT & SHIRT	SUIT	65.00	45.00	50.00	75.00	170.00	55.00
DRY CLEANING SUIT COAT PANT	SUIT	150.00	200.00	245.00	150.00	175.00	155.00
WASHING CH. (KAMIZ-SHALWAR)	PAIR	40.00	45.00	45.00	45.00	55.00	55.00
TAILORING SHIRT	EACH	265.00	250.00	250.00	300.00	250.00	275.00
TAILORING CHARGES PANT (MEN)	EACH	425.00	375.00	375.00	400.00	375.00	500.00
TAILORING COAT-PANT SUIT	SUIT	3250.00	3250.00	3250.00	3500.00	3250.00	3500.00
TAILORING AWAMI-SUIT (MALE)	SUIT	475.00	550.00	550.00	500.00	450.00	475.00
TAILORING SUIT FEMALE	SUIT	475.00	400.00	400.00	500.00	375.00	325.00
GENTS SHOES PAUL BATA	PAIR	1199.00	1199.00	1199.00	1199.00	1199.00	1199.00
GENTS SANDAL BATA	PAIR	699.00	699.00	699.00	699.00	699.00	699.00
GENTS SPOUNG CHAPPAL BATA	PAIR	179.00	179.00	179.00	179.00	179.00	179.00
LADIES SANDAL BATA	PAIR	499.00	499.00	499.00	499.00	499.00	499.00

Contd.

7.11 Intercity Consumer Prices March, 2015

Description	Unit	Quetta	Turbat	Gawadar	Loralai	Khuzdar	D.M. Jamali
LADIES SPOUNG CHAPPAL BATA	PAIR	179.00	179.00	179.00	179.00	179.00	179.00
CHILD SHOE POWER LITE BATA	PAIR	599.00	599.00	599.00	599.00	599.00	599.00
GENTS SHOE, ART 1109 SERVICE	PAIR	999.00	999.00	999.00	999.00	999.00	999.00
NYLON JOGGER 27 SIZE 2-5 ***	PAIR	1299.00	1299.00	1299.00	1299.00	1299.00	1299.00
CHINA FOOT WEAR AV. QLTY (MALE) *	PAIR	475.00	850.00	750.00	500.00	200.00	550.00
CHINA FOOT WEAR AV. QLTY (FEMALE) *	PAIR	300.00	600.00	600.00	350.00	200.00	425.00
CHINA FOOT WEAR AV. QLTY (CHILDREN) *	PAIR	285.00	550.00	600.00	300.00	200.00	275.00
SHOE REPAIR HALF SOLE	PAIR	90.00	120.00	100.00	55.00	80.00	85.00
SHOES POLISH CHARGES AVERAGE SHOP	PAIR	20.00	30.00	30.00	17.50	20.00	12.50
HOUSE RENT (combined)	MONTH	9621.00	3569.00	5429.00	4054.00	1997.00	3312.00
rent 2	pm	9621.00	3569.00	5429.00	4054.00	1997.00	3312.00
RENT3	PM	9621.00	3569.00	5429.00	4054.00	1997.00	3312.00
RENT4	PM	9621.00	3569.00	5429.00	4054.00	1997.00	3312.00
RENT5	PM	9621.00	3569.00	5429.00	4054.00	1997.00	3312.00
RENT6	PM	9621.00	3569.00	5429.00	4054.00	1997.00	3312.00
SYNTHETIC ENEMAL ROBIALAC BALTI 3.64 LTR.	EACH	1615.00	1600.00	1600.00	1550.00	1900.00	1700.00
SYNTHETIC ENEMAL ICI BALTI 3.64 LTR.	EACH	1875.00	1700.00	1750.00	1650.00	1900.00	1450.00
CEMENT (LOCAL) SPECIFY BRAND NAME	BAG	560.00	550.00	560.00	470.00	550.00	515.00
BRICKS (NEW) IST CLASS	P/1000	6250.00	0.00	0.00	6500.00	5000.00	6000.00
CEMENT BLOCKS (6"x8"x12")	P/100	0.00	1900.00	2000.00	0.00	1700.00	0.00
BAJREE	100CFT	4250.00	3400.00	3900.00	2775.00	4600.00	2200.00
SAND (BLACK PIT SAND)	K100CFT	3250.00	3000.00	3000.00	2300.00	0.00	2000.00
TIMBER SHESHAM LOG IST QUALITY	cubmt.	55582.00	0.00	0.00	0.00	0.00	0.00
IRON BAR (M.S. BAR) 1/2"	P/TON	76000.00	77000.00	77500.00	74500.00	90000.00	80000.00
CARPANTER WAGE RATE	P/DAY	900.00	1000.00	1000.00	1000.00	1000.00	600.00
MASON (RAJ) WAGE RATE	P/DAY	1100.00	1250.00	1400.00	900.00	950.00	700.00
UNSKILLED LABOUR WAGE RATE	P/DAY	550.00	650.00	650.00	550.00	350.00	375.00
PLUMBER WAGE RSTE	P/DAY	800.00	1000.00	1000.00	1100.00	1000.00	650.00
ELECTICIAN WAGE RATE PER DAY **	P/DAY	750.00	1000.00	1050.00	700.00	0.00	550.00
ELECTICIAN WAGE RATE PER POINT **	P/PNT	150.00	100.00	100.00	175.00	100.00	125.00
WATER CHARGES PER HOUSE	P/MONTH	125.00	150.00	250.00	0.00	190.00	300.00
ELECT.CHARGES UPTO 50 UNITS	P/UNIT	2.00	2.00	2.00	2.00	2.00	2.00
ELECT.CHARGES 01 - 100 UNIT	P/UNIT	5.79	5.79	5.79	5.79	5.79	5.79
ELECT.CHARGES 101 - 300 UNIT	P/UNIT	9.90	9.90	9.90	9.90	9.90	9.90
ELECT.CHARGES 301 - 1000 UNIT	P/UNIT	15.63	15.63	15.63	15.63	15.63	15.63
ELECT.CHARGES ABOVE 1000 UNIT	P/UNIT	17.71	17.71	17.71	17.71	17.71	17.71
ELEC	PM	10.21	10.21	10.21	10.21	10.21	10.21
GAS CHRg upto 3.3719 MMBUT	MMBTU	124.18	0.00	0.00	0.00	0.00	124.18
GAS CHRg 3.3719 - 6.7438 MMBUT	MMBTU	248.37	0.00	0.00	0.00	0.00	248.37
GAS CHRg 6.7438 - 10.1157 MMBUT	MMBTU	248.37	0.00	0.00	0.00	0.00	248.37
GAS CHRg10.1157 - 13.4876 MMBUT	MMBTU	620.91	0.00	0.00	0.00	0.00	620.91
GAS	PM	620.91	0.00	0.00	0.00	0.00	620.91
GAS	PM	372.55	0.00	0.00	0.00	0.00	372.55
KEROSENE OIL	LTR	72.00	120.00	120.00	90.00	90.00	110.00
FIREWOOD WHOLE	40 KG.	575.00	360.00	400.00	400.00	400.00	375.00
CHAIR SHESHAM WOOD WITH ARMS **	EACH	1150.00	2000.00	2000.00	1350.00	1400.00	1550.00
CHAIR PLASTIC (CHAIRMAN) AVERAGE QUALITY	EACH	550.00	700.00	750.00	587.50	1200.00	750.00
TABLE SHESHAM WOOD (4X2X5") ***	EACH	5500.00	3900.00	3700.00	4500.00	4500.00	5625.00
SOFASET WOODEN WITH FOAM SEAT **	SET	28000.00	10000.00	8500.00	10000.00	12000.00	12000.00
COT IRON (WITH NIWAR)AV.QLTY.	EACH	2600.00	2500.00	2450.00	2550.00	2000.00	2500.00
ALMIRAH (STEEL) 6'X3' 20 GUAGE	EACH	9000.00	10000.00	10000.00	6750.00	11000.00	13000.00
DINNING TABLE 6 CHAIRS A.QLTY	SET	13000.00	24000.00	20000.00	11000.00	10500.00	15500.00
SINGLE BED WITHOUT FOAM MED.	EACH	6500.00	3700.00	3600.00	4500.00	8000.00	5750.00
MATRESS SINGLE(4"THICK)	EACH	3750.00	3500.00	2950.00	3900.00	4000.00	5000.00
FARSHI DARI 12'X9' AV.QLTY	EACH	1000.00	500.00	500.00	1000.00	2500.00	1200.00
DARI COTTON (6'x2 1/2') AV.QL	EACH	475.00	383.33	300.00	500.00	1500.00	425.00
CARPET PLAIN AV. QLTY	SQFT.	61.25	48.67	50.00	35.00	35.00	45.00
QUILT (LIHAF) 3 KG. COTTON	EACH	700.00	550.00	500.00	625.00	1200.00	675.00
BLANKET (90" x 54")	EACH	2000.00	2500.00	2500.00	2000.00	3000.00	3750.00
BEDSHEET SINGLE BED SUP.QLTY	EACH	575.00	380.00	380.00	500.00	1000.00	550.00
BED SHEET DOUBLE WITH TWO PILLOW COVERS SUP QLTY	SET	575.00	490.00	445.00	550.00	1200.00	800.00

Contd.

7.11 Intercity Consumer Prices March, 2015

Description	Unit	Quetta	Turbat	Gawadar	Loralai	Khuzdar	D.M. Jamali
TOWEL(3'x2') AV. QALTY	EACH	150.00	200.00	215.00	206.25	350.00	120.00
CELING FAN 48" SUPER QLTY **	EACH	2650.00	3700.00	3600.00	2500.00	3000.00	3150.00
PEDESTAL FAN 22" SUPER QLTY	EACH	3600.00	3500.00	3500.00	3500.00	3500.00	4100.00
REFG. DAWLENCE 10 CFT. D.DOOR	EACH	29500.00	34000.00	33500.00	26300.00	38000.00	32000.00
D-FREEZER WAVES 8 CFT.	EACH	25000.00	31000.00	33000.00	25000.00	35000.00	25500.00
AIRCONDITIONER 1.5 TON PEL	EACH	39500.00	43500.00	43300.00	40000.00	46000.00	44500.00
SPLIT AIR CONDITIONER 1.5 TON (SPECIFY BRAND NAME)	EACH	40000.00	45000.00	45500.00	43500.00	40000.00	46000.00
AIRCOOLER SUPER ASIA	EACH	11500.00	9500.00	9500.00	11500.00	10500.00	10000.00
WASHING MACHINE SINGER	EACH	15200.00	14700.00	14700.00	15000.00	14700.00	14700.00
SEWING MACHINE(SINGER)	EACH	5210.00	5400.00	5250.00	5400.00	5210.00	5210.00
GIZER LARGE SIZE 30 GALLON CAPACITY SUP QLTY	EACH	12500.00	10000.00	10000.00	12000.00	17000.00	14750.00
GAS BURNER DOUBLE SPFY.BRAND	EACH	1250.00	1350.00	1200.00	1700.00	2000.00	1500.00
ELECT. IRON PHILIPS MDL.1120	EACH	1150.00	1300.00	1200.00	1200.00	1200.00	1450.00
ELECTRIC JUICER FOR APPLE	EACH	3800.00	3700.00	3600.00	3500.00	2500.00	4000.00
S.STEEL DEGHCHI MEDIUM SIZE ***	EACH	500.00	700.00	700.00	500.00	600.00	575.00
ALUMINIUM COOKING PAN (DEGCHI) MED SIZE	EACH	425.00	550.00	600.00	400.00	900.00	500.00
NON STICK COOKING PAN (DEGCHI) SUP. QLTY	EACH	350.00	725.00	700.00	345.00	400.00	550.00
FRYING PAN STEEL AVG. QLTY MED. SIZE	EACH	260.00	250.00	200.00	200.00	800.00	375.00
TAWA IORN (MEDIUM SIZE) AVG. QLTY	EACH	200.00	275.00	275.00	200.00	400.00	300.00
S.STEEL PLATE A.QLTY.(M.SIZE)	EACH	85.00	90.00	80.00	42.50	110.00	65.00
TABLE SPOON S.STEEL SUP.QLTY.	DOZEN	325.00	240.00	250.00	300.00	450.00	420.00
WATER SET JUG+6 GLASSES (OMROC)	SET	340.00	400.00	400.00	750.00	900.00	450.00
TEA SET PAK. CHINAWARE 21 PCS.	SET	1100.00	1200.00	800.00	2500.00	1250.00	1950.00
DINNER SET PLASTIC 72 PIECES SUPERIOR QLTY	SET	4750.00	3350.00	2650.00	3000.00	2100.00	4450.00
HOTPOT SET PLASTIC 3 PCS.	SET	1050.00	900.00	900.00	1150.00	1300.00	1900.00
BUCKET(BALTI) PLASTIC MED.SIZ	EACH	285.00	370.00	365.00	350.00	300.00	275.00
LOTA PLASTIC (MED SIZE) AVERAGE QUALITY	EACH	40.00	60.00	60.00	50.00	60.00	60.00
PRESURE COOKER 4 LTR.	EACH	1100.00	950.00	750.00	1400.00	1250.00	1225.00
WATER COOLER 9/10 LTR.PLASTIC ***	EACH	500.00	435.00	475.00	550.00	500.00	850.00
THERMOS STARVAC 1 LTR	EACH	375.00	490.00	580.00	425.00	500.00	350.00
BULB PHILIPS 100-WATTS	EACH	30.00	30.00	30.00	25.00	30.00	25.00
TUBE LIGHT PHILIPS 40 WATTS	EACH	100.00	135.00	130.00	110.00	100.00	95.00
ELECTRIC BLUBS "0" WATTE LOCAL	EACH	20.00	25.00	20.00	20.00	20.00	25.00
ELECTRIC BLUB ENERGY SAVER 14 WATTS	EACH	180.00	120.00	130.00	140.00	150.00	180.00
WASHING SOAP 250 GMS SPECIFY BRAND NAME	EACH	30.00	24.00	25.00	29.50	30.00	30.00
SURF EXCEL 400 GMS POLY BAG	EACH	125.00	125.00	125.00	125.00	125.00	125.00
WASHING POWDER 1000 GRM	EACH	175.00	190.00	185.00	175.00	175.00	185.00
WASHING POWDER (WHEEL/ BONUS) 100 GRAMS	EACH	85.00	98.00	100.00	90.00	85.00	95.00
CLEANSER POWDER VIM 1000 GM	PKT.	72.22	72.22	72.22	66.67	66.67	66.67
FINIS 500 ML	BOTTLE	187.50	190.00	180.00	123.75	170.00	165.00
PHNYLE TYPHONE/FINIS/CARRANITE 3 LITRES	BOTTLE	120.00	135.00	140.00	150.00	150.00	115.00
HARPIC	BOTTLE	130.00	132.50	135.00	135.00	125.00	130.00
BOOT POLISH CHERRY/KIWI 50ML	EACH	100.00	80.00	80.00	80.00	80.00	100.00
ROBIN BLUE (35 GRAMS)	PKT.	35.00	25.00	30.00	50.00	25.00	25.00
TISSU PAPER PERFUMED 100 PCS.	PKT	100.00	100.00	95.00	118.75	110.00	90.00
TOILET PAPER ROLL (R.PETEL)	P/ROLL	35.00	35.00	40.00	37.50	40.00	40.00
BOOT POLISH LIQUID CHEERY BLOSSOM KIWI 75 ML	BOTTLE	120.00	120.00	120.00	120.00	120.00	140.00
MATCH BOX SMALL	EACH	1.00	2.00	2.00	2.00	1.50	1.50
DRY CELL 1.5 VOLT(LOCAL)	EACH	15.00	15.00	15.00	25.00	25.00	20.00
HAND STITCHING NEEDLE M.SIZE	PACKET	5.00	8.00	8.00	6.00	10.00	5.00
SEWING MACHINE NEEDLE (SINGER)	EACH	5.00	6.00	6.00	5.00	6.00	5.00
HOUSEHOLD SERVANT FEMALE P/T	P/MNTH	1350.00	4000.00	4000.00	1500.00	3000.00	900.00
MARRIAGE HALL WITH FURNITURE	P/HEAD	80.00	50.00	50.00	50.00	50.00	50.00
SEPTRAN TABLETS	10TAB.	15.00	15.00	15.00	16.00	15.00	16.00
BRUFEN TABS 200-MG.	10TAB.	10.00	10.00	10.00	10.00	10.00	10.00
PANADOL TAB. EXTRA/PLAIN	10TAB.	10.00	10.00	10.00	10.00	10.00	10.00
DISPRIN TAB.	10TAB.	10.00	10.00	10.00	10.00	10.00	10.00
TRISIL TAB.	10 TAB	10.00	10.00	10.00	10.00	10.00	10.00
FLAGYL TAB. 200 MG.	10TAB.	10.00	10.00	10.00	10.00	10.00	10.00
VENTOLIN TAB. 2MG.	10TAB.	9.00	9.00	9.00	9.00	9.00	9.00
DAONIL TAB. 5 MG.	10TAB.	17.00	17.00	17.00	17.00	17.00	17.00

Contd.

7.11 Intercity Consumer Prices March, 2015

Description	Unit	Quetta	Turbat	Gawadar	Loralai	Khuzdar	D.M. Jamali
ENTOX TAB.	10TAB.	10.00	10.00	10.00	10.00	10.00	10.00
RENITEC TAB. 5 MG.	10TAB.	59.00	59.00	59.00	59.00	59.00	59.00
CAC. 1000 TAB	BOTTLE	122.00	122.00	122.00	122.00	122.00	122.00
AMOXIL CAPSOLE 250 MG.S	10CAP.	36.00	36.00	36.00	36.00	36.00	36.00
CALCIUM SYRUP SANDOZ	BOTTLE	64.00	64.00	64.00	64.00	64.00	64.00
LEDERPLEX SYRUP	BOTTLE	35.00	35.00	35.00	35.00	35.00	35.00
SANCOS SYRUP (50 ML.)	BOTTLE	30.00	30.00	30.00	30.00	30.00	30.00
PHENERGAN SYRUP 120 ML.	BOTTLE	33.00	33.00	33.00	33.00	33.00	33.00
CALPOL SYRUP 60 ML.	BOTTLE	28.00	28.00	28.00	28.00	28.00	28.00
HYDRYLIN SYRUP 120 ML.	BOTTLE	65.00	65.00	65.00	65.00	65.00	65.00
POLYFAX EYE OINTMENT	TUBE	21.00	21.00	21.00	21.00	21.00	21.50
BETNESOL EYE DROPS	BOTTLE	33.89	33.89	33.89	33.89	33.89	33.89
EAR DROPS (CARDISPORINE) ***	BOTTLE	21.00	21.00	21.00	21.00	21.00	21.00
BETNOVATE-N OINTMENT 5 GMS	TUBE	16.00	16.00	16.00	16.00	16.00	16.00
BURNOL CREAM 30 GRM	TUBE	16.00	16.00	16.00	16.00	16.00	16.00
VICKS VAPORUB/BALM	BOTTLE	36.00	36.00	37.00	36.00	36.00	36.00
GLYCRINE SMALL BOTTLE	BOTTLE	45.00	20.00	20.00	30.00	25.00	15.00
JOUHAR JOSHANDA	PKT.	6.00	7.00	7.00	8.00	7.00	6.00
GALXOS-D (450 GRMS)	PKT.	151.88	151.88	151.88	151.88	157.50	157.50
GRIPE-WATER WOODWARDS	BOTTLE	50.00	55.00	55.00	55.00	50.00	55.00
SANIPLAST ONE PUTTY	EACH	1.50	3.00	3.00	2.00	2.00	1.45
O.R.S. (NIMCOL)	PKT.	15.00	15.00	15.00	15.00	15.00	15.00
DETTOL (MEDIUM)	BOTTLE	46.80	46.80	46.80	46.80	46.80	46.80
COTTON BANDAGE 2" - 4"	EACH	10.00	15.00	15.00	13.00	12.00	10.00
THERMOMETER CHINA	EACH	35.00	50.00	50.00	35.00	50.00	40.00
DOCTOR (MBBS) CLINIC FEE	P/PAT.	200.00	350.00	300.00	200.00	200.00	90.00
URINE TEST (DR) CHARGES	P/TEST	80.00	250.00	300.00	100.00	100.00	85.00
BLOOD TEST (CP) CHARGES	P/TEST	200.00	350.00	350.00	200.00	125.00	225.00
SUGAR TEST (RANDOM/FASTING BOTH) CHARGES	P/TEST	175.00	300.00	300.00	150.00	150.00	200.00
ECG CHARGES	P/TEST	175.00	400.00	400.00	200.00	300.00	150.00
X-RAY (CHEST) CHARGES	P/X-RAY	300.00	350.00	350.00	250.00	230.00	350.00
CAR SUZUKI 800 CC (W/O. A/C)	EACH	0.00	0.00	0.00	0.00	0.00	0.00
CAR SUZUKI 1000 CC	EACH	1044000.00	0.00	0.00	0.00	0.00	0.00
CAR TOYOTA 1300 CC	EACH	1568000.00	0.00	0.00	0.00	0.00	0.00
CAR HONDA CIVIC	EACH	2035000.00	0.00	0.00	0.00	0.00	0.00
MOTORCYCLE HONDA CD-70.	EACH	69500.00	70000.00	69000.00	70000.00	0.00	69750.00
MOTORCYCLE YAMAHA 100CC.	EACH	80600.00	81000.00	81750.00	81000.00	0.00	0.00
MOTOR CYCLE HERO 70 CC	EACH	45000.00	50000.00	0.00	50000.00	0.00	0.00
BICYCLE WITH TYRES & TUBES	EACH	7062.50	6000.00	5200.00	7000.00	0.00	7000.00
TYRE CAR WITH TUBE GENERAL	EACH	3250.00	4000.00	4000.00	3300.00	3000.00	3300.00
TYRE MOTOR CYCLE WITHOUT TUBE	EACH	1050.00	1300.00	1400.00	1100.00	1250.00	1100.00
TYRE CYCLE SPECIFY BRAND NAME	EACH	350.00	300.00	300.00	350.00	450.00	475.00
TYRE CAR W/O TUBE	EACH	3137.50	3500.00	3500.00	2500.00	6600.00	2800.00
PETROL SUPER	LITRE	70.29	70.29	70.29	70.29	70.29	70.29
HIGH SPEED DIESEL HSD	LITRE	80.61	80.61	80.61	80.61	80.61	80.61
CNG	K.G.	76.35	0.00	0.00	0.00	0.00	76.35
GAS CYLINDER STAND. SIZE	EACH	1600.00	1100.00	1100.00	1700.00	1500.00	1700.00
MOTOR CYCLE SERVICE CHARGES	EACH	275.00	200.00	200.00	200.00	300.00	200.00
CAR SERVICE CHARGES	EACH	450.00	300.00	500.00	375.00	400.00	300.00
TYRE PUNCTURE CHARGES	EACH	45.00	80.00	85.00	50.00	75.00	65.00
CYCLE OVERHAULING CHARGES	EACH	190.00	150.00	155.00	190.00	200.00	100.00
CAR TAX FOR 800CC TO 1300CC	YEARLY	400.00	400.00	400.00	400.00	400.00	400.00
TRAIN FARE ECO. 1-100 KM.	P/KM.	0.68	0.68	0.68	0.00	0.00	0.68
TRAIN FARE ECO. 101-500 KM.	P/KM.	0.98	0.00	0.98	0.00	0.00	0.98
TRAIN FARE ECO. > 500 KM.	P/KM.	0.89	0.89	0.89	0.00	0.00	0.89
TRAIN FARE IST SLP. 1-100KM	P/KM.	2.10	2.10	2.10	0.00	0.00	2.10
TRAIN FARE IST SLP.101-500 KM	P/KM.	2.59	2.59	2.59	0.00	0.00	2.59
TRAIN FARE IST SLP. > 500 KM	P/KM.	1.99	1.99	1.99	0.00	0.00	1.99
TRAIN FARE A/C SLP. 1-100KM.	P/KM.	5.76	5.76	5.76	0.00	0.00	5.76
TRAIN FARE A/C SLP.101-500KM	P/KM.	4.59	4.59	4.59	0.00	0.00	4.59
TRAIN FARE A/C SLP > 500KM.	P/KM.	4.16	4.16	4.16	0.00	0.00	4.16

Contd.

7.11 Intercity Consumer Prices March, 2015

Description	Unit	Quetta	Turbat	Gawadar	Loralai	Khuzdar	D.M. Jamali
PLATFORM TICKET	EACH	10.00	0.00	10.00	0.00	0.00	10.00
AUTO RICKSHAW FARES	KM/MIN	65.00	40.00	55.00	50.00	65.00	50.00
FULL TONGA CHARGES	KM/MIN	80.00	0.00	0.00	50.00	0.00	0.00
TAXI 4 SEATER FARE	KM/MIN	60.00	50.00	60.00	60.00	60.00	60.00
BUS FARE MIN (WITHIN CITY)	TICKET	20.00	0.00	0.00	0.00	0.00	0.00
BUS FARE MAX (WITHIN CIT	TICKET	20.00	0.00	0.00	0.00	0.00	0.00
BUS FARE OUTSIDE CITY	P/KM.	0.90	0.90	0.90	0.90	0.90	0.90
A/C BUS FARE OUTSIDE CITY	P/KM.	1.35	1.35	1.35	1.35	1.35	1.35
MINIBUS FARE MIN.WITH IN CITY	TICKET	20.00	0.00	35.00	0.00	0.00	0.00
MINIBUS FARE MAX.WITH IN CITY	TICKET	20.00	0.00	0.00	0.00	0.00	0.00
SUZUKI FARE MIN.WITH IN CITY	TICKET	0.00	10.00	10.00	0.00	10.00	0.00
SUZUKI FARE MAXIMUM W.IN CITY	TICKET	0.00	30.00	30.00	0.00	30.00	0.00
AIR FARE ECONOMY CLASS.	P/KM.	19.26	19.26	19.26	0.00	19.26	0.00
POSTAL ENVELOPE DOMESTIC	EACH	8.00	8.00	8.00	8.00	8.00	8.00
ENVELOPE FOR SAUDI ARABIA	EACH	50.00	50.00	50.00	45.00	50.00	45.00
POSTAL REGISTRATION CHARGES	EACH	28.00	28.00	28.00	28.00	28.00	28.00
U.M.S. REG CHARGES MIN.	EACH	59.00	58.00	58.00	58.00	58.00	58.00
T.C.S. CH. MIN.WITH IN ZONE	EACH	110.00	150.00	150.00	110.00	150.00	150.00
TELEPHONE CHARGES LOCAL CALL	P/CALL	3.94	3.94	3.94	3.94	3.94	3.94
TEL CHARGES OUT SIDE CITY	P/CALL	3.94	3.94	3.94	3.94	3.94	3.94
INTERNET CHARGES	P/HOUR	25.00	30.00	30.00	38.75	20.00	20.00
MOBILE CELL CHARGES	P/UNIT	3.00	3.00	3.00	3.00	4.00	3.00
FAX CHARGES (LOCAL)	P/PAGE	15.00	25.00	25.00	20.00	20.00	15.00
TELEPHONE SET AV. QLTY	EACH	575.00	750.00	800.00	675.00	500.00	850.00
MOBILE SET NOKIA/SONY/ERICSON/SAMSUNG WITHOUT CAMERA	EACH	3000.00	2000.00	2100.00	2750.00	3000.00	3750.00
T.V. 20" COLORED WEGA H-A21.	EACH	18000.00	17000.00	17000.00	18000.00	17500.00	20000.00
T.V 20" COLOR CHINA/KORIA)	EACH	13000.00	8000.00	8000.00	12000.00	8500.00	16500.00
V.C.P. PANASONIC/LG/NAT	EACH	6900.00	4500.00	0.00	6000.00	0.00	6500.00
DVD/VCD PLAYER PANASONIC/LG	EACH	5200.00	3000.00	0.00	4800.00	3000.00	4750.00
RADIO WITH C.PLAYER NATIONAL	EACH	1925.00	1600.00	1675.00	2000.00	1900.00	1650.00
PERSONNEL COMPUTER (BRANDED)	EACH	42000.00	28000.00	28000.00	28000.00	28000.00	28000.00
VID. CASSETTE BLK. TDK/SONY	EACH	155.00	150.00	150.00	150.00	0.00	0.00
COM. C.D. (TDK/IMATION)	EACH	72.50	60.00	35.00	70.00	50.00	65.00
TAPE RECORDER CASSETTE BLANK	EACH	40.00	35.00	37.50	35.00	45.00	30.00
VIDEO GAME SEGA 16 BYTE	EACH	1150.00	900.00	900.00	1250.00	1000.00	0.00
CINEMA A/C. HIGH CLASS	TICKET	0.00	0.00	0.00	0.00	0.00	0.00
CINEMA NON-A/C HIGH CLASS	TICKET	150.00	0.00	0.00	20.00	0.00	0.00
CABLE CHARGES	PER MONT	400.00	350.00	300.00	300.00	300.00	300.00
TV.LICENCE FEE DOMESTIC	YEARLY	420.00	420.00	420.00	420.00	420.00	420.00
ENGLISH BOOK CLASS V1	EACH	59.00	59.00	59.00	59.00	59.00	59.00
ENGLISH BOOK CLASS IX OR X	EACH	72.00	72.00	72.00	72.00	72.00	72.00
ENG. BOOK IST.YR COMPLETE SET	EACH	65.00	65.00	65.00	65.00	65.00	65.00
ENGLISH BOOK BA/B.SC	EACH	175.00	175.00	175.00	175.00	175.00	175.00
URDU BOOK CLASS V (T.B.BORD)	EACH	82.00	82.00	82.00	82.00	82.00	82.00
URDU BOOK CLASS IX/X(T.B.B)	EACH	85.00	85.00	85.00	85.00	85.00	85.00
URDU BOOK IST.YEAR/INTER	EACH	85.00	85.00	85.00	85.00	85.00	85.00
URDU BOOK BA/B.SC	EACH	175.00	175.00	175.00	175.00	175.00	175.00
MATHS BOOK CALSS V (T.B.B)	EACH	55.00	55.00	55.00	55.00	55.00	55.00
MATHS BOOK CLASS IX OR X	EACH	130.50	130.50	130.50	130.50	130.50	130.50
MATHS BOOK IST.YEAR (T.B.B)	EACH	138.00	138.00	138.00	138.00	138.00	138.00
PAKISTAN STUDIES BOOK BA/B.SC	EACH	300.00	300.00	300.00	300.00	300.00	300.00
DAILY "DAWN"	P/COPY	19.00	19.00	19.00	19.00	19.00	19.00
DAILY "JANG"	P/COPY	12.00	12.00	12.00	12.00	12.00	12.00
DAILY "NAWA-E-WAQT"	P/COPY	12.00	12.00	12.00	12.00	12.00	12.00
WEEKLY "AKHBAR-E-JAHAN"	P/COPY	55.00	55.00	55.00	55.00	55.00	55.00
WEEKLY "MAG"	P/COPY	45.00	45.00	45.00	45.00	45.00	45.00
MONTHLY "NAUNEHAL DIGEST"	P/COPY	35.00	35.00	35.00	35.00	35.00	35.00
PAPER FOOLSCAPE (27"x17")	QUIRE	27.50	25.00	25.00	35.00	50.00	35.00
EXERCISE.BOOK LINED 80/100 PGS	EACH	37.50	40.00	40.00	40.00	50.00	27.50
PENCILGOLDFISH/DEER	EACH	5.00	5.00	5.00	5.00	5.00	4.50
PEN INK DOLLOR 57 ML BOTTLE	EACH	20.00	20.00	20.00	20.00	20.00	20.00

Contd.

7.11 Intercity Consumer Prices March, 2015

Description	Unit	Quetta	Turbat	Gawadar	Loralai	Khuzdar	D.M. Jamali
PHOTOSTATE PAPER 70 GM	PRT	355.00	530.00	550.00	400.00	400.00	350.00
BALL PEN (local)	EACH	5.00	7.00	7.00	5.00	5.00	5.00
FOUNTAIN PEN HERO/WINGS/CHINA	EACH	35.00	40.00	40.00	35.00	40.00	37.50
PRIVATE SCHOOL FEE ENGLISH MED. AVG. STND.(CLASS I)	P/MONTH	750.00	625.00	700.00	500.00	350.00	375.00
PRIVATE SCHOOL FEE ENGLISH MED. AVG. STND (CLASS V)	P/MONTH	1150.00	725.00	800.00	700.00	560.00	550.00
PRIVATE SCHOOL FEE ENGLISHMED. AVG. STND (CLASS VI	P/MONTH	1200.00	825.00	900.00	1000.00	675.00	700.00
PRIVATE SCHOOL FEE ENGLISH MED. AVG. STND (CLASS X)	P/MONTH	1400.00	925.00	1000.00	1200.00	635.00	850.00
PRIVATE MEDICLE COLLEGE FEE MBBS (1ST YEAR)	P/MONTH	0.00	0.00	0.00	0.00	0.00	0.00
PRIVATE ENGINEERING COLLEGE FEE (ISTR YEAR)	P/MONTH	5700.00	0.00	0.00	0.00	0.00	0.00
GOVT. COLLEGE FEE 1ST. YEAR	MONTH	60.00	7.50	7.50	7.50	7.50	7.00
GOVT. COLLEGE FEE 4TH. YEAR	MONTH	80.00	9.00	9.00	9.00	9.00	9.00
GOVT. UNIVERSITY FEE MSC.	MONTH	350.00	350.00	350.00	350.00	350.00	350.00
GOVT. MED. COLLEGE FEE MBBS	MONTH	950.00	0.00	950.00	0.00	0.00	950.00
GOVT. ENGG. COLL. FEE I YEAR	MONTH	850.00	0.00	3850.00	0.00	850.00	850.00
COACHING FEE FOR CLASS IX/X	P/MONTH	500.00	1000.00	1000.00	600.00	600.00	1000.00
COACHING CHARGES FOR CLASS 1ST YEAR/INTER (SCIENCE)	P/MONTH	1000.00	0.00	1000.00	0.00	0.00	1500.00
COACHING CHARGES FOR CLASS 1ST YEAR/INTER (COMMERCE)	P/MONTH	1000.00	0.00	1000.00	0.00	0.00	1500.00
I.T. TUITION FEES	P/MONTH	1800.00	0.00	920.00	0.00	0.00	0.00
MBA TUITION FEES	P/MONTH	0.00	0.00	0.00	0.00	0.00	0.00
BREAD TANDOORI ST. SIZE	EACH	10.00	10.00	10.00	10.00	15.00	10.00
COOKED MUTTON (AV. HOTEL)	PLATE	150.00	120.00	160.00	200.00	200.00	115.00
COOKED BEEF (AV. HOTEL)	PLATE	80.00	90.00	130.00	120.00	160.00	80.00
COOKED DAL (AV. HOTEL)	PLATE	60.00	70.00	75.00	50.00	60.00	40.00
CHICKEN BIRYANI FULL/DOUBLE	PLATE	150.00	120.00	140.00	100.00	85.00	90.00
TEA PREPARED (ORDINARY)	CUP	21.00	10.00	10.00	20.00	20.00	20.00
HAIRCUT CHARGES FOR MEN	P/CUT	80.00	100.00	100.00	60.00	60.00	55.00
BEAUTY PORL HAIR STYL CHARGE	P/STY.	350.00	300.00	350.00	250.00	250.00	150.00
SHAVING CHARGES	PER SHV	40.00	35.00	45.00	40.00	30.00	25.00
LIPSTICK S.MISS/MEDORA	EACH	120.00	90.00	100.00	90.00	100.00	90.00
NAIL POLISH S.MISS/MEDORA	EACH	95.00	80.00	80.00	80.00	80.00	80.00
PERFUME MED.SIZE MEDORA/BROACH	EACH	100.00	100.00	100.00	100.00	160.00	180.00
HAIR-OIL AMLA/CHAMBELI	BOTTLE	100.00	90.00	80.00	100.00	100.00	110.00
TOILET SOAP LUX 95 GRAMS	EACH	40.38	40.38	40.38	40.38	40.38	40.38
TOILET SOAP LIFEBOUY 140 GRM	EACH	36.00	36.00	36.00	36.00	36.00	36.00
TOILET SOAP SAFEGUARD BATH SIZE	EACH	50.00	46.00	46.00	48.00	46.00	48.00
TOOTHPASTE MACKLINES 70 GRM	EACH	50.00	50.00	50.00	50.00	50.00	50.00
TOOTHPAST MED SIZE CLGATE 70 GMS	EACH	56.00	56.00	56.00	56.00	56.00	56.00
TOOTHBRUSH SHEILD A/PLAUQUE	EACH	50.00	50.00	50.00	40.00	50.00	47.50
TOOTHPOWDER DENTONIC 90 GRM	EACH	25.00	25.00	25.00	25.00	25.00	25.00
HAIR-COLOUR BEGIN (6 GMS)	EACH	95.00	90.00	90.00	95.00	90.00	95.00
HAIR COLOUR (KALAKOLA)	BOTTLE	120.00	120.00	120.00	120.00	120.00	120.00
FACECREAM PONDS (MEDIUM)	EACH	120.00	100.00	100.00	120.00	160.00	110.00
TALC POWDER VICE ROAY,B.CAT	EACH	135.00	130.00	120.00	120.00	160.00	130.00
BLADE TREET ORDINARY 10'S	PKT.	30.00	30.00	30.00	35.00	45.00	30.00
BLADE 7-O-CLOCK STAIN. 5'S	PKT.	35.00	35.00	35.00	35.00	60.00	30.00
SHAMPOO SUNSILK/PAINTIN 100 ML	BOTTLE	110.00	115.00	110.00	100.00	100.00	110.00
BEAUTY CREAM (FAIR & LOVELY)	EACH	135.00	85.00	115.00	100.00	100.00	155.00
HAIR REMOVING CREAM (EU-CREAM)	TUBE	65.00	55.00	55.00	65.00	55.00	57.50
GEL MEDIUM SIZE	BOTTLE	80.00	60.00	60.00	80.00	120.00	120.00
DISPOSABLE RAZOR GILLET-II	EACH	45.00	45.00	47.50	45.00	45.00	40.00
SHAVING CREAM TOUCH-ME/ADM.	EACH	60.00	50.00	60.00	60.00	70.00	60.00
GOLD TEZABI 24 CT	10 GM.	39800.00	48000.00	47000.00	48000.00	40100.00	38920.00
SILVER TEZABI 24 CT	10 GM.	600.00	1000.00	1100.00	0.00	650.00	530.00
ARTIFICIAL JEWELLARY SET	SET	480.00	500.00	525.00	520.00	400.00	500.00
WRIST WATCH GENTS CITIZEN (ORIGINAL) ***	EACH	2550.00	2550.00	2500.00	2550.00	2500.00	2500.00
WRIST WATCH LADIES CITIZEN (ORIGINAL) ***	EACH	2550.00	2500.00	2500.00	2500.00	2500.00	2500.00
WALL CLOCK QUARTZ AV.QLTY	EACH	475.00	325.00	325.00	500.00	500.00	475.00
SUITCASE REXIN (24"x16"x6")	EACH	1500.00	950.00	950.00	1000.00	1950.00	900.00
TRUNK MEDIUM SIZE ***	EACH	675.00	650.00	700.00	650.00	1500.00	1200.00
PURSE LADIES (LEATHER) AVERAGE QUALITY	EACH	400.00	325.00	300.00	330.00	300.00	325.00

7.11 Inter-city Consumer Prices March, 2015

Value in Rupees

Description	Unit	Average	% Change
FOOD & NON-ALCOHOLIC BEVERAGES			
WHEAT	10 KG.	349.03	-0.7196
WHEAT FLOUR FINE/SUPERIOR.	KG.	44.48	-0.3807
WHEAT FLOUR AVG. QLTY	KG.	39.5	-0.3532
WHEAT FLOUR BAG	10 KG.	396.06	-0.2192
MAIDA	KG.	52.81	-0.4524
SUJI	KG.	54.05	-0.4787
BESAN AV. QLTY.	KG.	82.33	-1.9764
RICE BASMATI SUP. QLTY.	KG.	127.47	-2.2319
RICE BASMATI 385/386	KG.	88.95	-1.0347
RICE BASMATI BROKEN AV.QLTY	KG.	67.65	-1.0386
RICE IRRI-6 (SINDH/PUNJAB)	KG.	48.41	-1.1234
VERMICELLI	KG.	78.57	0.0000
BREAD PLAIN MEDIUM SIZE	EACH	39.61	0.0000
RUSK (PAPAY)	KG.	185.07	0.1136
BISCUITS-PACKED	PKT	35	0.0000
BISCUIT-BAKERY (LOOSE)	250 GM	74.66	0.2551
CORNFLAKS FAUJI 225 GM.	PKT	172.21	0.1920
SAMOSA (VEGATABLE)	EACH	12.44	0.0000
PASTRY AV.QLTY.	EACH	25.34	0.0000
PATTIES (VEGATABLES)	EACH	20.81	0.0000
NIMCO	250 GM	65.04	0.0000
CHIPS	250 GM	76.29	0.1707
BEEF WITH BONE AV.QLTY.	KG	289.13	0.0173
MUTTON AV.QLTY.	KG	565.27	0.0442
CHICKEN FARM BROILER (LIVE)	KG	144.48	1.9187
FISH-RAHU MEDIUM SIZE	KG	286.51	-1.1319
MILK FRESH (UNBOILED)	LTR.	74.56	0.0268
CURD	KG.	87.72	0.0000
MILK TETRA PACK 1/2 LTR.	PKT.	59.38	0.0000
LACTOGEN 400 GRAMS	PKT.	427.56	0.0585
POWDER MILK NIDO 400GM.	PKT	352.63	0.4987
MILK POWDER LOOSE/PACKED	KG.	498.51	-0.2840
BUTTER LOCAL PACKED	50 GM.	28.89	0.0000
EGGS FARM	DOZ	93.18	-8.0612
MUSTARD OIL AV.QLTY.	KG.	182.87	-0.9264
COOKING OIL (DALDA)	2.5LTR	507.28	-0.5392
COOKING OIL (PAKWAN) OTHER BRAND SPECIFY	2.5 LTR	472.35	-1.1386
VEGETABLE GHEE TIN	2.5KG.	492.83	-0.3276
VEGETABLE GHEE (LOOSE)	KG.	153.13	-0.2085
DATES AV.QLTY.	KG.	178.81	-0.0727
PISTACHIO AV.QLTY.	50 GM.	105.79	-1.2877
ALMONDS WHOLE AV.QLTY.	KG.	586.69	0.5329
COCONUT DRY AV.QLTY.	KG.	281.82	-1.3408
RAISINS AV.QLTY.	50 GM.	21.75	-0.2751
GROUNDNUTS (WITH SHELL)	KG.	181.27	-1.7187
MALTA/MOSAMBI	DOZ	126.46	9.9843
KINNU	DOZ	84.66	12.3557
APPLE	KG	117.88	4.3371
ALOO BUKHARA	KG	0	
POMEGRANATE (ANNAR)	KG	0	
GRAPES	KG	0	
BANANAS	DOZ	67.04	6.1768
MANGO KALMI	KG	0	
GUAVA	KG	64.28	0.3748
WATERMELON (TURBOOZ)	KG	0	
MUSKMELON (KHARBOOZA)	KG	0	
SWEETMELON (GARMA)	KG	0	

Contd.

7.11 Inter-city Consumer Prices March, 2015

Value in Rupees

Description	Unit	Average	% Change
PULSE MASOOR (WHOLE)	KG.	122.2	-1.1327
PULSE MASOOR (WASHED)	KG.	133.42	-1.5569
PULSE MOONG (WASHED)	KG.	163.62	-0.5712
PULSE MASH (WASHED)	KG.	158.33	-0.7086
PULSE GRAM	KG.	78.67	-2.1152
GRAM WHOLE BLACK AV QLTY.	KG.	79.23	-1.3079
GRAM WHOLE YELLOW AV.QLTY	KG.	111.93	-0.8328
BEANS (LAL LOBIN)	KG.	141.14	-0.4163
POTATOES	KG	22.41	-6.3519
ONION	KG	28.13	23.9207
TURNIP	KG	23.29	-0.3423
RADISH	KG	20.59	-0.2422
TOMATOES	KG	56	8.1917
CABBAGE	KG	33.67	-4.9944
CAULIFLOWER	KG	40.08	26.1965
BRINJAL	KG	0	
PUMPKIN	KG	0	
BOTTLEGOURD	KG	0	
LADY FINGER	KG	0	
PEAS	KG	42.49	1.4081
SPINACH	KG	0	
TINDA	KG	0	
TURAI	KG	0	
KARAILA	KG	0	
ARVI	KG	0	
CHILLIES GREEN	KG	119.65	45.5596
CARROT	KG	28.62	4.3003
COCUMBER (KHEERA)	KG	42.62	-27.2696
LEMON	250GM	32.86	3.0417
SUGAR REFINED	KG.	54.41	-0.4027
GUR AV.QLTY	KG.	79.6	-0.5124
HONEY LANGANESE 500 GM.	BOTTLE	782.31	0.0000
MILO 200 GM.	BOTTLE	199.85	0.3767
CUSTARD POWDER RAFHAN 300 GM.	PKT	75	0.0000
TOFFEE (HILAL)	EACH	1.39	6.1069
CHOWKELATE CANDY (SMALL SIZE)	EACH	5	0.0000
SWEETMEAT (MIXED)	KG	305.33	0.3616
ICE CREAM WALLS	CUP.	40	0.0000
ICE	KG	10	0.0000
JAM AHMED/MITCHELLES	BOTTLE	133.41	1.6147
SQUASH-MITCHELLES	BOTTLE	147.81	0.8529
ROOH AFZA	BOTTLE	145.38	2.1070
JAM-E-SHIREEN	BOTTLE	149.88	1.5241
SAUNF	50 GM	17.42	0.0000
CINAMON LOOSE AV. QLTY	50 GM.	24.91	0.0000
CUMINSEED WHITE NATIONAL	50 GM.	52	0.0962
PEPPER BLACK NATIONAL	50 GM.	94.43	0.0000
CLOVES LOOSE AV.QLTY	50 GM.	94.3	0.1806
CARDAMOM LARGE LOOSE AV.QLTY	50 GM.	144.28	1.6343
CARDAMOM SMALL AV.QLTY	50 GM.	106.13	-0.4316
SALT-POWDERED (LAHORI) LOOSE	KG.	9.82	0.0000
SALT POWDERED (NATIONAL/SHAN)	PKT	24.38	0.0000
CHILLIES POWD.NATIONAL 200GM	PKT	105	0.0000
CHILLIES POWDER LOOS	KG.	262.96	-0.5710
CORRIANDER SEED POWD.NATIONAL	PKT	88.23	1.7061
CORRIANDER SEED (LOOSE)	KG.	262.23	0.4790
TURMERIC POWD.NATIONAL 50GM	PKT.	35.2	0.0000
CURRY POWD. NATIONAL 200 GM	PKT.	86.65	0.0000
TOMATO KETCHUP AHMED/MITCHL	BOTTLE	90.1	1.1905

Contd.

7.11 Inter-city Consumer Prices March, 2015

Value in Rupees			
Description	Unit	Average	% Change
PICKLES AHMED/MITCHELLES	BOTTLE	104.75	0.8375
VINEGAR SYNTHETIC (SIRKA)	BOTTLE	73.59	1.0019
GARLIC	KG	142.42	0.0773
GINGER	KG	180.89	2.2208
TAPAL DANEDAR TEA 200GM PACKET	PKT	128.05	0.4550
TEA LIPTON YELLOW LABEL 200GM.	PKT.	135.63	1.1183
TEA LOOSE KENYA AV.QLTY 250GM.	PKT.	134.36	1.2281
COFFEE-NESCAFE 75 GM. **	BOTTLE	325.63	0.0000
COLD DRINK (STANDARD SIZ)	BOTTLE	23.92	0.0000
FRUIT JUICE TETRA PACK	PKT.	17.74	0.0000
MINERAL WATER NESTLE 1.5 LTR	BOTTLE	47.44	0.0000
ALCOHOLIC BEVERAGES & TOBACCO			
CIGARETTES K-2 10'S **	PKT	46	0.0000
CIGARETTES CAPSTAN 10'S **	PKT	50.13	0.0000
CIGARETTES GOLD LEAF 20'S	PKT	99.88	0.0000
CIGARETTES MORVEN GOLD 20'S	PKT	50.06	0.0000
BETEL LEAVES	50GM.	63.64	0.0000
BETEL NUTS	KG.	311.41	-0.0802
CLOTHING & FOOTWEAR			
LONG CLOTH 57" GUL AHMED/AL-KARAM	METER	213.65	0.4136
SHIRTING AV.QLTY.	METER	168.19	1.7053
PANT CLOTH W & WEAR AV.QLTY	METER	378.52	0.0000
LAWN PRINTED GUL AHMED/AL-KARAM	METER	261.38	0.9072
GEORGETTE AV.QLTY	METER	133.14	0.0000
LINEN AV.QLTY ***	METER	148.69	0.0000
HEAVY WT SUITING LAWERNCPUR SUP QLTY	METER	1275.7	0.9896
HEAVY WT SUITING LAWERNCPUR AV QLTY	METER	1717.88	0.0000
TROPICAL SUITING LAW.PUR	METER	1082.63	0.9323
PANT BOY 24"/26" LENGTH.	EACH	475.73	0.3968
SHIRT BOY 24"/26" LENGTH	EACH	369.97	0.3907
SCHOOL UNI. PANT,SHIRT BOYS	SUIT	630.35	0.0000
SCHOOL UNI. KAMEEZ,SHAL.BOYS	SUIT	593.67	0.0000
SCHOOL UNI. KAMEEZ,SHAL.GIRL	SUIT	626.29	0.0000
FROCK W/WEAR GIRLS	EACH	934.47	0.2908
AWAMI-SUIT W & W(BOY) 24"/26	SUIT	918.77	0.4098
AWAMI-SUIT W&W (GENTS)AV.QLTY	SUIT	1234.71	0.3046
PULLOVER GENTS OXFORD/BON.	EACH	2741.9	-0.3905
PULLOVER LADIES OXFORD/BON.	EACH	2605.96	-0.1865
PULLOVER (GENTS) OTHERS A.QTY	EACH	929.66	0.0000
SECOND-HAND COAT FOR MEN	EACH	426.49	0.0000
SECONDHAND SWEETER FOR MEN DUP QLTY	EACH	298.21	0.0000
SECONDHAND WINTER JACKET	EACH	414.99	0.0000
UNDERWEAR AV.QLTY MEDIUM SIZE	EACH	124.35	0.0000
VEST FOR MEN AV.QLTY.	EACH	127.44	0.2438
VEST/SHAMEEZ (WOMEN) AVG. QLTY	EACH	150.95	0.7475
SOCKS NYLON (PAKISTANI)	PAIR	82.94	0.0000
BRASSIER AV.QLTY.	EACH	146.96	0.0000
BRASSIER SUP QLTY	EACH	336.32	0.0357
DOPATTA GEORGETTE AV.QLTY.	EACH	284.51	-0.1824
DOPATTA COTTON AV GLTY	EACH	223.24	0.2785
CHADDAR (W/WEAR) (2x2.5 MTR)	EACH	437.87	0.0000
LUNGI/DHOTI(COTTON) AVG. QLTY	EACH	299.3	0.1238
HANDKERCHIEF AVG. QLTY PAK	EACH	38.31	0.1569
HANDKERCHIEF SUP. QLTY PAK	EACH	61.03	0.6100
GLOVES AV QLTY	PAIR	97.45	0.0000
AZARBAND COTTON AVG. QLTY	EACH	16.94	0.0000
SEWING THREAD/REEL(ASLI PARI)	EACH	6.65	0.0000
WASHING CHARGES PAINT & SHIRT	SUIT	93.53	0.3541
DRY CLEANING SUIT COAT PANT	SUIT	307.61	0.1074

Contd.

7.11 Inter-city Consumer Prices March, 2015

Value in Rupees

Description	Unit	Average	% Change
WASHING CH. (KAMIZ-SHALWAR)	PAIR	66.04	0.7014
TAILORING SHIRT	EACH	333.97	0.0000
TAILORING CHARGES PANT (MEN)	EACH	568.07	0.1110
TAILORING COAT-PANT SUIT	SUIT	3597.05	0.0000
TAILORING AWAMI-SUIT (MALE)	SUIT	512.5	0.0000
TAILORING SUIT FEMALE	SUIT	432.31	0.0463
GENTS SHOES PAUL BATA	PAIR	1199	0.0000
GENTS SANDAL BATA	PAIR	699	0.0000
GENTS SPOUNG CHAPPAL BATA	PAIR	179	0.0000
LADIES SANDAL BATA	PAIR	499	0.0000
LADIES SPOUNG CHAPPAL BATA	PAIR	179	0.0000
CHILD SHOE POWER LITE BATA	PAIR	599	0.0000
GENTS SHOE, ART 1109 SERVICE	PAIR	999	0.0000
NYLON JOGGER 27 SIZE 2-5 ***	PAIR	1299	0.0000
CHINA FOOT WEAR AV. QLTY (MALE) *	PAIR	671.99	0.3734
CHINA FOOT WEAR AV. QLTY (FEMALE) *	PAIR	516.46	0.4864
CHINA FOOT WEAR AV. QLTY (CHILDREN) *	PAIR	431.24	0.0000
SHOE REPAIR HALF SOLE	PAIR	98.12	0.2554
SHOES POLISH CHARGES AVERAGE SHOP	PAIR	17.71	0.0000
HOUSING, WATER, ELECT,GAS & OTH FUEL			
HOUSE RENT (combined)	MONTH	6305.05	0.0000
rent 2	pm	6305.05	0.0000
RENT3	PM	6305.05	0.0000
RENT4	PM	6305.05	0.0000
RENT5	PM	6305.05	0.0000
RENT6	PM	6305.05	0.0000
SYNTHETIC ENEMAL ROBIALAC BALTI 3.64 LTR.	EACH	1827.58	0.0684
SYNTHETIC ENEMAL ICI BALTI 3.64 LTR.	EACH	1918.12	0.3043
CEMENT (LOCAL) SPECIFY BRAND NAME	BAG	515.83	0.1242
BRICKS (NEW) IST CLASS	P/1000	6256.21	0.2961
CEMENT BLOCKS (6"x8"x12")	P/100	2297.31	0.0000
BAJREE	100CFT	3698.25	0.2940
SAND (BLACK PIT SAND)	K100CFT	2161.87	0.4302
TIMBER SHESHAM LOG IST QUALITY	cubmt.	52256.87	0.2322
IRON BAR (M.S. BAR) 1/2"	P/TON	75604.97	-1.6824
CARPANTER WAGE RATE	P/DAY	788.34	0.0000
MASON (RAJ) WAGE RATE	P/DAY	860.33	0.0000
UNSKILLED LABOUR WAGE RATE	P/DAY	463.48	0.0000
PLUMBER WAGE RSTE	P/DAY	785.5	0.0000
ELECTICIAN WAGE RATE PER DAY **	P/DAY	714.04	0.0000
ELECTICIAN WAGE RATE PER POINT **	P/PNT	114.86	0.0000
WATER CHARGES PER HOUSE	P/MONTH	115.26	0.0000
ELECT.CHARGES UPTO 50 UNITS	P/UNIT	2	0.0000
ELECT.CHARGES 01 - 100 UNIT	P/UNIT	5.79	0.0000
ELECT.CHARGES 101 - 300 UNIT	P/UNIT	9.9	0.0000
ELECT.CHARGES 301 - 1000 UNIT	P/UNIT	15.63	0.0000
ELECT.CHARGES ABOVE 1000 UNIT	P/UNIT	17.71	0.0000
ELEC	PM	10.21	0.0000
GAS CHRg upto 3.3719 MMBTU	MMBTU	124.18	0.0000
GAS CHRg 3.3719 - 6.7438 MMBTU	MMBTU	248.37	0.0000
GAS CHRg 6.7438 - 10.1157 MMBTU	MMBTU	248.37	0.0000
GAS CHRg10.1157 - 13.4876 MMBTU	MMBTU	620.91	0.0000
GAS	PM	620.91	0.0000
GAS	PM	372.55	0.0000
KEROSENE OIL	LTR	88.44	-0.7630
FIREWOOD WHOLE	40 KG.	512.73	-0.4852
FURNISHING HOUSE HOLD EQUIPMENTS			
CHAIR SHESHAM WOOD WITH ARMS **	EACH	1893.28	0.0000
CHAIR PLASTIC (CHAIRMAN) AVERAGE QUALITY	EACH	749	0.0000

Contd.

7.11 Inter-city Consumer Prices March, 2015

Value in Rupees

Description	Unit	Average	% Change
TABLE SHESHAM WOOD (4X2X5") ***	EACH	5390.6	0.0000
SOFASET WOODEN WITH FOAM SEAT **	SET	16613.39	0.0000
COT IRON (WITH NIWAR)AV.QLTY.	EACH	2127.29	0.5317
ALMIRAH (STEEL) 6'X3' 20 GUAGE	EACH	9574.3	0.0523
DINNING TABLE 6 CHAIRS A.QLTY	SET	19391.25	0.0000
SINGLE BED WITHOUT FOAM MED.	EACH	5847.59	0.0000
MATRESS SINGLE(4"THICK)	EACH	4831.42	0.0000
FARSHI DARI 12'X9' AV.QLTY	EACH	1262.81	0.0000
DARI COTTON (6'x2 1/2') AV.QL	EACH	575.37	0.0000
CARPET PLAIN AV. QLTY	SQFT.	39.7	0.0000
QUILT (LIHAF) 3 KG. COTTON	EACH	892.86	0.0000
BLANKET (90" x 54")	EACH	3322.52	0.0000
BEDSHEET SINGLE BED SUP.QLTY	EACH	597.51	0.0000
BED SHEET DOUBLE WITH TWO PILLOW COVERS SUP QLTY	SET	1164.09	0.0000
TOWEL(3'x2') AV. QALTY	EACH	236.47	0.0000
CEILING FAN 48" SUPER QLTY **	EACH	2991.83	0.0000
PEDESTAL FAN 22" SUPER QLTY	EACH	4042.5	0.0000
REFG. DAWLENCE 10 CFT. D.DOOR	EACH	30557.5	0.0000
D-FREEZER WAVES 8 CFT.	EACH	29206.25	0.0000
AIRCONDITIONER 1.5 TON PEL	EACH	41552.5	0.0000
SPLIT AIR CONDITIONER 1.5 TON (SPECIFY BRAND NAME)	EACH	43876.25	0.0000
AIRCOOLER SUPER ASIA	EACH	11493.75	0.0000
WASHING MACHINE SINGER	EACH	15371.25	0.0244
SEWING MACHINE(SINGER)	EACH	5795.25	0.1923
GIZER LARGE SIZE 30 GALLON CAPACITY SUP QLTY	EACH	18071.25	0.0000
GAS BURNER DOUBLE SPFY.BRAND	EACH	1709.73	0.0000
ELECT. IRON PHILIPS MDL.1120	EACH	1715.96	0.0000
ELECTRIC JUICER FOR APPLE	EACH	5219.58	0.0000
S.STEEL DEGHCHI MEDIUM SIZE ***	EACH	599.86	0.0417
ALUMINIUM COOKING PAN (DEGCHI) MED SIZE	EACH	578.36	0.0657
NON STICK COOKING PAN (DEGCHI) SUP. QLTY	EACH	838.62	0.2247
FRYING PAN STEEL AVG. QLTY MED. SIZE	EACH	376.2	0.0532
TAWA IORN (MEDIUM SIZE) AVG. QLTY	EACH	304.52	0.2469
S.STEEL PLATE A.QLTY.(M.SIZE)	EACH	73.82	0.0000
TABLE SPOON S.STEEL SUP.QLTY.	DOZEN	363.58	0.3782
WATER SET JUG+6 GLASSES (OMROC)	SET	491.63	0.1712
TEA SET PAK. CHINAWARE 21 PCS.	SET	1757.88	0.4285
DINNER SET PLASTIC 72 PIECES SUPERIOR QLTY	SET	5132.24	0.0487
HOTPOT SET PLASTIC 3 PCS.	SET	1293.47	0.1448
BUCKET(BALTI) PLASTIC MED.SIZ	EACH	330.23	0.0000
LOTA PLASTIC (MED SIZE) AVERAGE QUALITY	EACH	53	0.0000
PRESURE COOKER 4 LTR.	EACH	1366.93	0.0608
WATER COOLER 9/10 LTR.PLASTIC ***	EACH	579.24	0.0000
THERMOS STARVAC 1 LTR	EACH	470.44	0.1320
BULB PHILIPS 100-WATTS	EACH	30.7	1.2199
TUBE LIGHT PHILIPS 40 WATTS	EACH	103.98	0.0000
ELECTRIC BLUBS "0" WATTE LOCAL	EACH	21.93	0.0000
ELECTRIC BLUB ENERGY SAVER 14 WATTS	EACH	158.25	0.0000
WASHING SOAP 250 GMS SPECIFY BRAND NAME	EACH	32.41	0.0000
SURF EXCEL 400 GMS POLY BAG	EACH	125	0.0000
WASHING POWDER 1000 GRM	EACH	183.13	0.0000
WASHING POWDER (WHEEL/ BONUS) 100 GRAMS	EACH	96.26	0.0000
CLEANSER POWDER VIM 1000 GM	PKT.	72.31	0.0000
FINIS 500 ML	BOTTLE	181.78	0.0000
PHNYLE TYPHONE/FINIS/CARRANITE 3 LITRES	BOTTLE	142.47	1.0497
HARPIC	BOTTLE	136.25	2.0599
BOOT POLISH CHERRY/KIWI 50ML	EACH	100.33	0.0000
ROBIN BLUE (35 GRAMS)	PKT.	40.38	0.9248
TISSU PAPER PERFUMED 100 PCS.	PKT	101.4	0.9960

Contd.

7.11 Inter-city Consumer Prices March, 2015

Value in Rupees

Description	Unit	Average	% Change
TOILET PAPER ROLL (R.PETEL)	P/ROLL	37.94	3.2381
BOOT POLISH LIQUID CHEERY BLOSSOM KIWI 75 ML	BOTTLE	135.75	1.4953
MATCH BOX SMALL	EACH	1.67	0.0000
DRY CELL 1.5 VOLT(LOCAL)	EACH	22.56	0.0000
HAND STITCHING NEEDLE M.SIZE	PACKET	7.65	0.0000
SEWING MACHINE NEEDLE (SINGER)	EACH	6.09	0.0000
HOUSEHOLD SERVANT FEMALE P/T	P/MNTH	1788.25	0.0000
MARRIAGE HALL WITH FURNITURE	P/HEAD	109.61	0.0000
HEALTH			
SEPTRAN TABLETS	10TAB.	15.54	0.0000
BRUFEN TABS 200-MG.	10TAB.	10	0.0000
PANADOL TAB. EXTRA/PLAIN	10TAB.	10	0.0000
DISPRIN TAB.	10TAB.	10	0.0000
TRISIL TAB.	10 TAB	10	0.0000
FLAGYL TAB. 200 MG.	10TAB.	10	0.0000
VENTOLIN TAB. 2MG.	10TAB.	9	0.0000
DAONIL TAB. 5 MG.	10TAB.	17	0.0000
ENTOX TAB.	10TAB.	10	0.0000
RENITEC TAB. 5 MG.	10TAB.	59	0.0000
CAC. 1000 TAB	BOTTLE	122	0.0000
AMOXIL CAPSOLE 250 MG.S	10CAP.	36	0.0000
CALCIUM SYRUP SANDOZ	BOTTLE	64	0.0000
LEDERPLEX SYRUP	BOTTLE	35	0.0000
SANCOS SYRUP (50 ML.)	BOTTLE	30	0.0000
PHENERGAN SYRUP 120 ML.	BOTTLE	33	0.0000
CALPOL SYRUP 60 ML.	BOTTLE	28	0.0000
HYDRYLLIN SYRUP 120 ML.	BOTTLE	65	0.2313
POLYFAX EYE OINTMENT	TUBE	21.01	0.0000
BETNESOL EYE DROPS	BOTTLE	33.89	0.0000
EAR DROPS (CARDISPORINE) ***	BOTTLE	21.00	0.0000
BETNOVATE-N OINTMENT 5 GMS	TUBE	16.00	0.0000
BURNOL CREAM 30 GRM	TUBE	16.00	0.0000
VICKS VAPORUB/BALM	BOTTLE	36.03	0.0000
GLYCRINE SMALL BOTTLE	BOTTLE	22.69	0.0000
JOUHAR JOSHANDA	PKT.	7.40	1.3699
GALXOS-D (450 GRMS)	PKT.	158.49	0.0000
GRIPE-WATER WOODWARDS	BOTTLE	52.88	0.7238
SANIPLAST ONE PUTTY	EACH	1.86	0.5405
O.R.S. (NIMCOL)	PKT.	15.78	0.0000
DETTOL (MEDIUM)	BOTTLE	46.80	0.0000
COTTON BANDAGE 2" - 4"	EACH	9.20	0.0000
THERMOMETER CHINA	EACH	42.34	0.0000
DOCTOR (MBBS) CLINIC FEE	P/PAT.	171.31	0.0000
URINE TEST (DR) CHARGES	P/TEST	101.91	0.0000
BLOOD TEST (CP) CHARGES	P/TEST	239.88	0.0000
SUGAR TEST (RANDOM/FASTING BOTH) CHARGES	P/TEST	170.03	0.0000
ECG CHARGES	P/TEST	228.11	0.0000
X-RAY (CHEST) CHARGES	P/X-RAY	281.86	0.0000
TRANSPORT			
CAR SUZUKI 800 CC (W/O. A/C)	EACH	645371.43	0.0000
CAR SUZUKI 1000 CC	EACH	1065288.89	0.0000
CAR TOYOTA 1300 CC	EACH	1631960.00	0.0000
CAR HONDA CIVIC	EACH	2098315.79	0.0000
MOTORCYCLE HONDA CD-70.	EACH	69688.46	0.0000
MOTORCYCLE YAMAHA 100CC.	EACH	80060.29	0.0000
MOTOR CYCLE HERO 70 CC	EACH	45448.53	0.0000
BICYCLE WITH TYRES & TUBES	EACH	7473.61	0.0000
TYRE CAR WITH TUBE GENERAL	EACH	3416.25	0.0000
TYRE MOTOR CYCLE WITHOUT TUBE	EACH	1207.20	0.0000

Contd.

7.11 Inter-city Consumer Prices March, 2015

Value in Rupees

Description	Unit	Average	% Change
TYRE CYCLE SPECIFY BRAND NAME	EACH	375.02	0.0000
TYRE CAR W/O TUBE	EACH	3261.88	0.0000
PETROL SUPER	LITRE	70.29	0.0000
HIGH SPEED DIESEL HSD	LITRE	80.61	0.0000
CNG	K.G.	73.04	0.0000
GAS CYLINDER STAND. SIZE	EACH	1235.08	-5.4665
MOTOR CYCLE SERVICE CHARGES	EACH	256.83	0.0000
CAR SERVICE CHARGES	EACH	332.32	0.0000
TYRE PUNCTURE CHARGES	EACH	61.27	0.0980
CYCLE OVERHAULING CHARGES	EACH	287.91	0.0000
CAR TAX FOR 800CC TO 1300CC	YEARLY	1840.80	0.0000
TRAIN FARE ECO. 1-100 KM.	P/KM.	0.68	0.0000
TRAIN FARE ECO. 101-500 KM.	P/KM.	0.98	0.0000
TRAIN FARE ECO. > 500 KM.	P/KM.	0.89	0.0000
TRAIN FARE IST SLP. 1-100KM	P/KM.	2.1	0.0000
TRAIN FARE IST SLP.101-500 KM	P/KM.	2.59	0.0000
TRAIN FARE IST SLP. > 500 KM	P/KM.	1.99	0.0000
TRAIN FARE A/C SLP. 1-100KM.	P/KM	5.76	0.0000
TRAIN FARE A/C SLP.101-500KM	P/KM.	4.59	0.0000
TRAIN FARE A/C SLP > 500KM.	P/KM	4.16	0.0000
PLATEFORM TICKET	EACH	10	0.0000
AUTO RICKSHAW FARES	KM/MIN	56.41	0.0000
FULL TONGA CHARGES	KM/MIN	61.68	0.0000
TAXI 4 SEATER FARE	KM/MIN	79.23	0.0000
BUS FARE MIN (WITHIN CITY)	TICKET	11.47	0.0000
BUS FARE MAX (WITHIN CIT	TICKET	19.89	-1.0940
BUS FARE OUTSIDE CITY	P/KM.	0.9	0.0000
A/C BUS FARE OUTSIDE CITY	P/KM.	1.37	-0.7246
MINIBUS FARE MIN.WITH IN CITY	TICKET	13.55	0.0000
MINIBUS FARE MAX.WITH IN CITY	TICKET	19.8	0.0000
SUZUKI FARE MIN.WITH IN CITY	TICKET	10.74	0.0000
SUZUKI FARE MAXIMUM W.IN CITY	TICKET	18.36	0.0000
AIR FARE ECONOMY CLASS.	P/KM.	19.26	0.0000
COMMUNICATION			
POSTAL ENVELOPE DOMESTIC	EACH	8	0.0000
ENVELOPE FOR SAUDI ARABIA	EACH	49.63	0.0000
POSTAL REGISTRATION CHARGES	EACH	28	0.0000
U.M.S. REG CHARGES MIN.	EACH	58.45	0.0000
T.C.S. CH. MIN.WITH IN ZONE	EACH	130.88	0.0000
TELEPHONE CHARGES LOCAL CALL	P/CALL	3.94	0.0000
TEL CHARGES OUT SIDE CITY	P/CALL	3.94	0.0000
INTERNET CHARGES	P/HOUR	28.71	0.0000
MOBILE CELL CHARGES	P/UNIT	3.07	0.0000
FAX CHARGES (LOCAL)	P/PAGE	17.38	0.0000
TELEPHONE SET AV. QLTY	EACH	756.95	0.0000
MOBILE SET NOKIA/SONY/ERICSON/SAMSUNG WITHOUT CAMERA	EACH	2803.02	0.0000
RECREATION AND CULTURE			
T.V. 20" COLORED WEGA H-A21.	EACH	19452.71	0.0000
T.V 20" COLOR CHINA/KORIA)	EACH	11280.21	0.0000
V.C.P. PANASONIC/LG/NAT	EACH	5436.31	0.0000
DVD/VCD PLAYER PANASONIC/LG	EACH	4163.58	0.0000
RADIO WITH C.PLAYER NATIONAL	EACH	2221.47	0.0000
PERSONNEL COMPUTER (BRANDED)	EACH	43315.5	0.0000
VID. CASSETTE BLK. TDK/SONY	EACH	144.9	0.0000
COM. C.D. (TDK/IMATION)	EACH	53.77	0.0000
TAPE RECORDER CASSETTE BLANK	EACH	46.65	0.0000
VIDEO GAME SEGA 16 BYTE	EACH	1280.88	0.5771
CINEMA A/C. HIGH CLASS	TICKET	93.81	9.7450
CINEMA NON-A/C HIGH CLASS	TICKET	56.65	8.0694

Contd.

7.11 Inter-city Consumer Prices March, 2015

Value in Rupees

Description	Unit	Average	% Change
CABLE CHARGES	PER MONT	290.63	0.0000
TV.LICENCE FEE DOMESTIC	YEARLY	420	0.0000
ENGLISH BOOK CLASS V1	EACH	66.07	0.0000
ENGLISH BOOK CLASS IX OR X	EACH	94.76	0.0000
ENG. BOOK IST.YR COMPLETE SET	EACH	86.38	0.0000
ENGLISH BOOK BA/B.SC	EACH	163.25	0.0000
URDU BOOK CLASS V (T.B.BORD)	EACH	69.52	0.0000
URDU BOOK CLASS IX/X(T.B.B)	EACH	101.19	0.0000
URDU BOOK IST.YEAR/INTER	EACH	58.31	0.0000
URDU BOOK BA/B.SC	EACH	144.50	0.0000
MATHS BOOK CALSS V (T.B.B)	EACH	71.98	0.0000
MATHS BOOK CLASS IX OR X	EACH	194.97	0.0000
MATHS BOOK IST.YEAR (T.B.B)	EACH	145.04	0.0000
PAKISTAN STUDIES BOOK BA/B.SC	EACH	150.50	0.0000
DAILY "DAWN"	P/COPY	19.00	0.0000
DAILY "JANG"	P/COPY	12.00	0.0000
DAILY "NAWA-E-WAQT"	P/COPY	12.00	0.0000
WEEKLY "AKHBAR-E-JAHAN"	P/COPY	55.00	0.0000
WEEKLY "MAG"	P/COPY	45	0.0000
MONTHLY "NAUNEHAL DIGEST"	P/COPY	35	0.0000
PAPER FOOLSCAPE (27"x17")	QUIRE	37.71	0.0000
EXERCISE.BOOK LINED 80/100 PGS	EACH	44.8	0.0000
PENCILGOLDFISH/DEER	EACH	6	1.6949
PEN INK DOLLOR 57 ML BOTTLE	EACH	21.25	0.0000
PHOTOSTATE PAPER 70 GM	PRT	344.83	0.0000
BALL PEN (local)	EACH	6.15	0.0000
FOUNTAIN PEN HERO/WINGS/CHINA	EACH	42.64	0.0000
EDUCATION			
PRIVATE SCHOOL FEE ENGLISH MEDIUM AVERAGE STANDARD (CLASS I)	PER MONTH	1161.26	0.2157
PRIVATE SCHOOL FEE ENGLISH MEDIUM AVERAGE STANDARD (CLASS V)	PER MONTH	1287.94	0.0000
PRIVATE SCHOOL FEE ENGLISH MEDIUM AVERAGE STANDARD (CLASS VI)	PER MONTH	1393.85	0.0000
PRIVATE SCHOOL FEE ENGLISH MEDIUM AVERAGE STANDARD (CLASS X)	PER MONTH	1642.53	0.0000
PRIVATE MEDICLE COLLEGE FEE MBBS (IST YEAR)	PER MONTH	44426.99	0.0000
PRIVATE ENGINEERING COLLEGE FEE (ISTR YEAR)	PER MONTH	11971.7	0.0000
GOVT. COLLEGE FEE IST. YEAR	MONTH	44.99	0.0000
GOVT. COLLEGE FEE 4TH. YEAR	MONTH	59.03	0.0000
GOVT. UNIVERSITY FEE MSC.	MONTH	401.64	0.0000
GOVT. MED. COLLEGE FEE MBBS	MONTH	1302.55	0.0000
GOVT. ENGG. COLL. FEE I YEAR	MONTH	1082.49	0.0000
COACHING FEE FOR CLASS IX/X	PER MONTH	1165.4	0.0000
COACHING CHARGES FOR CLASS IST YEAR/INTER (SCIENCE)	PER MONTH	1678.96	0.0000
COACHING CHARGES FOR CLASS IST YEAR/INTER (COMMERCE)	PER MONTH	1425.28	0.0000
I.T. TUITION FEES	PER MONTH	2448.1	0.0000
MBA TUITION FEES	PER MONTH	6285.11	0.0000
RESTAURANTS AND HOTELS			
BREAD TANDOORI ST. SIZE	EACH	7.61	0.0000
COOKED MUTTON (AV. HOTEL)	PLATE	140.2	1.8155
COOKED BEEF (AV. HOTEL)	PLATE	84.98	1.3356
COOKED DAL (AV. HOTEL)	PLATE	49.9	0.0000
CHICKEN BIRYANI FULL/DOUBLE	PLATE	125.8	0.5998
TEA PREPARED (ORDINARY)	CUP	18.6	0.0000
MISCELLANEOUS GOODS AND SERVICES			
HAIRCUT CHARGES FOR MEN	P/CUT	72.22	1.5752
BEAUTY PORL HAIR STYL CHARGE	P/STY.	264.81	0.2385
SHAVING CHARGES	PER SHV	38.36	1.1337
LIPSTICK S.MISS/MEDORA	EACH	106.5	0.0000
NAIL POLISH S.MISS/MEDORA	EACH	86.94	0.0000
PERFUME MED.SIZE MEDORA/BROACH	EACH	166.11	0.1507
HAIR-OIL AMLA/CHAMBELI	BOTTLE	108.5	0.2309

Contd.

7.11 Inter-city Consumer Prices March, 2015

Description	Unit	Value in Rupees	
		Average	% Change
TOILET SOAP LUX 95 GRAMS	EACH	40.38	0.0000
TOILET SOAP LIFEBOUY 140 GRM	EACH	36	0.0000
TOILET SOAP SAFEGUARD BATH SIZE	EACH	48.7	0.0000
TOOTHPASTE MACKLINES 70 GRM	EACH	50	0.0000
TOOTHPAST MED SIZE CLGATE 70 GMS	EACH	61.40	0.0000
TOOTHBRUSH SHEILD A/PLAUQUE	EACH	39.42	0.0000
TOOTHPOWDER DENTONIC 90 GRM	EACH	26.13	0.0000
HAIR-COLOUR BEGIN (6 GMS)	EACH	96.92	0.2586
HAIR COLOUR (KALAKOLA)	BOTTLE	124.13	0.2018
FACECREAM PONDS (MEDIUM)	EACH	111.88	0.0000
TALC POWDER VICE ROAY,B.CAT	EACH	133.5	0.1876
BLADE TREET ORDINARY 10'S	PKT.	33.7	0.0000
BLADE 7-O-CLOCK STAIN. 5'S	PKT.	33.48	0.0000
SHAMPOO SUNSILK/PAINTIN 100 ML	BOTTLE	108.25	0.0000
BEAUTY CREAM (FAIR & LOVELY)	EACH	125.43	0.0000
HAIR REMOVING CREAM (EU-CREAM)	TUBE	61.19	0.2129
GEL MEDIUM SIZE	BOTTLE	89.63	0.0000
DISPOSABLE RAZOR GILLET-II	EACH	40.05	0.0000
SHAVING CREAM TOUCH-ME/ADM.	EACH	60.5	1.0354
GOLD TEZABI 24 CT	10 GM.	40523.6	-2.6976
SILVER TEZABI 24 CT	10 GM.	632.03	-2.9527
ARTIFICIAL JEWELLARY SET	SET	695.12	0.3609
WRIST WATCH GENTS CITIZEN (ORIGINAL) ***	EACH	3419.64	0.0000
WRIST WATCH LADIES CITIZEN (ORIGINAL) ***	EACH	3408.75	0.0000
WALL CLOCK QUARTZ AV.QLTY	EACH	528.65	0.0000
SUITCASE REXIN (24"x16"x6")	EACH	1078.24	0.2324
TRUNK MEDIUM SIZE ***	EACH	1565.22	0.0000
PURSE LADIES (LEATHER) AVERAGE QUALITY	EACH	680.79	0.0191

8. PUBLIC FINANCE

8.1 Customs Revenue Receipts

(Million Rupees)

S.No.	Description	Annual				
		2009-10	2010-11	2011-12	2012-13	2013-14
1	Meat, fish and their preparations	41.12	54.90	93.75	151.69	253.87
2	Milk, butter, cheese and honey	1370.56	2769.09	2478.59	2235.00	2879.15
3	Fruits, nuts and vegetables	1340.92	1265.68	1427.16	1554.43	2368.46
4	Coffee, nuts and vegetables	2736.07	3542.19	3547.64	3730.56	3713.70
5	Oil-seeds and miscellaneous fruits	100.26	150.60	120.73	146.20	176.67
6	Vegetable plaiting materials	442.08	472.21	616.43	868.55	998.91
7	Animal and vegetable fats and oil	15512.16	17262.76	18417.04	20247.00	20658.72
8	Sugar and confectionery	211.88	285.07	372.89	291.17	383.73
9	Edible, preparation of cereal & vegetables	2452.93	2862.84	2916.04	3099.12	3991.29
10	Beverages, spirits and vinegars	160.84	221.28	192.14	176.65	179.36
11	Residues on waste from the food industries prepared animal fodder	91.93	61.26	53.16	59.44	141.58
12	Tobacco	256.98	494.52	251.94	144.14	213.57
13	Mineral, fuel, oils and products thereof	19021.22	21401.96	19140.05	20398.80	16760.58
14	Chemicals and chemical products	6666.36	6870.42	6798.82	7327.76	8239.32
15	Pharmaceutical products	1429.65	1565.36	1822.78	1893.71	2111.88
16	Dyes, colours, paints and varnishes	2418.02	2681.43	2538.32	2671.14	3611.13
17	Perfumery, soap and toilet preparations	4303.13	4908.71	3912.94	3778.08	4894.55
18	Albuminodal substances modified stareehes gulesenzymes	174.67	196.53	202.99	215.36	287.14
19	Matches and other explosives	34.88	39.84	22.32	22.61	25.30
20	Photographic and cinematographic goods	1250.49	1336.10	1178.39	1254.43	1583.89
22	Rubber and articles thereof	1710.06	2147.93	2352.45	8820.77	2395.14
23	Leather articles and footwear	1139.60	1835.37	1937.81	2143.80	2051.86
24	Wood & articles of wood wood charcoal	481.10	552.34	557.80	2010.44	542.99
25	Wood, paper and stationery	5001.87	7423.54	6730.50	475.48	6085.09
26	Silk yarn and fabrics	146.12	205.57	130.81	5357.43	139.29
27	Fabrics of wool, flax ramle metal vegetable	262.87	394.64	473.08	136.97	706.41
28	Cotton, Textile fabrics, Paper Yarn	91.55	340.77	786.13	490.74	2065.56
29	Yarn and fabrics of man-made fiber	4072.87	7666.13	7616.66	1422.08	8773.16
30	Carpets & other floor covering	289.14	345.04	432.76	6523.28	285.80
31	Special Woven Fabrics and Variety (58)	222.49	388.49	434.56	274.42	352.95
31	Plastic and articles thereof	7219.28	8831.53	8807.12	349.73	11055.67
32	Textile articles including knitted & crocheted goods	1323.39	2142.72	2254.15	1969.33	2627.81
33	Other madeup textile articles, set worm clothing & textile articles rugs	762.91	1255.90	1336.37	1093.49	1375.49
34	Glass and earthen-ware	2794.13	3132.55	3522.41	3198.22	4459.56
35	Precious metal, stones, pearls & imitation jewellery	90.78	95.09	28.71	40.01	65.58
36	Iron and steel manufactures	10920.60	9677.83	10048.48	10545.65	9211.16
37	Metals other than gold,silver,iron & steel	999.53	1386.38	1144.22	1253.23	1866.33
38	Cutlery, tools articles of base metals	847.20	1038.53	1002.80	1015.61	1324.08
39	Machinery and mechanical appliances	10468.17	10928.56	11605.92	12362.55	13742.20
40	Electric machinery and equipment	9442.90	9528.38	9928.03	10396.39	11325.52
41	Railway and tramway plant and rolling stock	29.06	25.04	125.87	393.05	447.75
42	Motor and other vehicles	25234.13	28097.49	43090.45	42305.56	36314.43
43	Ships, boats and aircraft's	60.68	136.17	117.96	108.57	79.44
44	Clocks and watches and parts thereof	56.51	66.18	47.19	60.14	66.04
45	Arms and ammunitions	371.66	498.63	464.96	507.58	317.19
46	Toys, games and sports goods	408.91	416.83	324.33	278.43	346.34
47	Sub-total (1 to 46)	144463.66	167000.38	181405.65	183798.79	191495.64
48	All other articles	22808.02	26179.32	46869.49	66022.29	58234.50
49	Gross Collection (47 to 48)	167271.68	193179.70	228275.14	249821.08	249730.14
50	Refund & Rebates	5782.91	8527.42	8453.67	10362.12	8731.76
51	Net collection (54-55)	161488.77	184652.28	219821.47	239458.96	240998.38
52	Total imports duty	156554.36	179722.75	213285.30	...	233783.87
53	1 % Ware House Charges	995.88	1598.29	1660.09	...	1182.93
54	Miscellaneous	2987.49	3636.25	3870.35	...	4469.01
55	Export duties	862.40	390.71	471.07	...	475.78
56	25% Export Development Charges	3691.55	5174.30	5291.13	...	6119.22
57	Regularity Duty	2179.98	2544.84	2111.14	...	3699.32

Contd.

8.1 Customs Revenue Receipts

(Million Rupees)

S.No.	Description	Monthly			
		Mar,2014	Apr,2014	May,2014	Jun,2014
1	Meat, fish and other preparations	16.70	22.21	14.05	14.84
2	Milk, Butter, Cheese and Honey	266.93	133.68	282.79	271.74
3	Fruits, nuts and vegetables	234.99	305.55	194.91	189.68
4	Coffee, nuts and vegetables	358.68	308.61	303.36	351.35
5	Oil-seeds & miscellaneous fruits	10.63	8.11	12.78	28.60
6	Vegetable plaiting Materials	110.75	83.51	46.12	50.11
7	Animal and vegetable fats and oil	1567.08	1802.42	1344.88	2585.21
8	Sugar and confectionery	35.96	36.4	43.77	39.63
9	Edible, preparation of cereals and vegetables	395.18	436.68	310.4	360.69
10	Beverages, spirits and vinegars	14.23	16.83	30.13	17.87
11	Residues an Waste from the food industries, Prepared animal fodder	19.59	16.22	7.27	42.13
12	Tobacco	21.65	15.72	3.74	29.26
13	Minerals, fuel, oils and products thereof	1258.04	575.51	1854.4	1719.55
14	Chemicals and chemicals products	805.69	794.45	757.32	666.81
15	Pharmaceutical products	188.93	201.58	191.63	153.68
16	Dyes, colours, paints and varnishes	308.93	326.89	345.83	346.80
17	Perfumery, soap and toilet preparations	461.02	474.55	536.36	449.51
18	Albuminoidal substances modified starches, glues,enzymes	27.06	34.66	24.68	26.33
19	Matches and other explosives	1.84	12.72	0.07	0.07
20	Photographic and cinematographic goods	130.31	144.13	113.82	144.56
21	Plastic and articles thereof	1004.41	980.76	1103.6	1136.35
22	Rubber and articles thereof	179.29	192.31	171.73	223.08
23	Leather articles and footwear	61.62	119.87	190.13	248.47
24	Wood & articles of wood; wood charcoal	46.41	60.84	49.56	55.75
25	Wood, paper and stationery	540.89	555.57	603.56	603.37
26	Silk yarn and fabrics	6.77	12.75	12.36	21.48
27	Fabrics of Wool, flax, ramle metal, vegetable	50.92	73.59	81.25	74.03
28	Cotton, textile, fibre & other paper & veg yarn	108.81	266.55	317.3	113.25
29	Yarn and fabrics of man-made fiber	732.85	854.56	831.16	790.60
30	Carpets & other floor covering	32.97	28.18	30.54	23.80
31	Special Woven Fabrics and Variety	23.82	29.42	36.08	34.21
32	Textile articles including knitted & crocheted goods	179.93	219.66	275.75	276.07
33	Other made up textile articles;set;worn colothing & textile articles;rugs	100.54	95.37	108.31	110.79
34	Glasses and earthen/ware	352.24	428.19	418.61	396.39
35	Precious metals,stones,pearls & imitation jewellery	3.47	5.95	5.57	12.63
36	Iron & steel manufactures thereof	830.21	875.39	1062.45	1009.74
37	Metals other than gold, silver, iron & steel	201.53	141.58	172.24	161.12
38	Cutlery, tools articles of base metals	107.49	117.84	131.5	140.52
39	Machinery and mechanical appliances	1153.93	1197.33	1320.77	1311.33
40	Electric machinery and equipment	919.89	938.05	1161.31	1616.02
41	Railway and tramway plant and rolling stock	7.52	216.85	2.1	102.07
42	Motor and other vehicles	3473.89	3010.08	2849.85	4154.50
43	Ships, boats and Air crafts	2.21	3.98	4.22	33.74
44	Clocks, watches and parts thereof	6.75	5.7	7.62	4.21
45	Arms and ammunitions	26.03	52.06	16.93	38.82
46	Toys, games and sports goods	17.31	34.19	37.08	38.82
47	Sub total (1 to 46)	16405.89	16267.05	17419.89	20219.58
48	All other articles	6609.20	6609.31	4302.29	12152.68
49	Total Import Duty	21670.70	17630.14	20353.8	30091.19
50	Warehouse Charges	99.04	108.59	97.63	71.64
51	Regularity Duty	160.35	355.07	267.08	362.43
52	Miscellienous	507.01	348.68	439.57	1199.07
53	0.25 % Export Development Charges	524.33	489.93	509.18	557.62
54	Export Duties	53.75	41.48	54.93	90.28
55	Gross	23015.18	18973.89	21722.19	3272.23
56	Refund	21.85	15.66	17.99	45.48
57	Rebate	625.33	550.22	535.5	167.88
58	Refund & Rebate	647.18	565.88	553.49	213.36
59	Net	22368.00	18408.01	21168.70	3058.87

Contd.

8.1 Customs Revenue Receipts

(Million Rupees)

S.No	Description	Monthly			
		Jul,2014	Aug,2014	Sep.,2014	Oct,2014
1	Meat, fish and other preparations	12.98	19.81	26.68	30.89
2	Milk, Butter, Cheese and Honey	427.71	272.58	179.07	345.79
3	Fruits, nuts and vegetables	262.03	175.33	253.75	298.69
4	Coffee, nuts and vegetables	283.77	310.15	403.13	370.42
5	Oil-seeds & miscellaneous fruits	19.74	182.22	171.81	67.77
6	Vegetable plaiting Materials	58.24	64.24	68.06	76.25
7	Animal and vegetable fats and oil	1352.52	1828.05	2104.21	1855.01
8	Sugar and confectionery	43.18	42.42	39.95	37.47
9	Edible, preparation of cereals and vegetables	423.37	425.45	407.18	433.37
10	Beverages, spirits and vinegars	17.77	26.71	27.21	7.07
11	Residues an Waste from the food industries, Prepared animal fodder	250.55	252.85	384.32	139.78
12	Tobacco	4.64	10.17	32.90	9.95
13	Minerals, fuel, oils and products thereof	404.45	1612.87	1538.05	1554.15
14	Chemicals and chemicals products	755.49	857.95	867.72	946.05
15	Pharmaceutical products	190.44	225.55	229.62	210.96
16	Dyes, colours, paints and varnishes	344.16	399.82	317.39	278.21
17	Perfumery, soap and toilet preparations	449.21	574.62	539.57	591.89
18	Albuminoidal substances modified starches, glues,enzymes	43.94	44.39	36.97	45.80
19	Matches and other explosives	0.34	0.18	0.36	1.86
20	Photographic and cinematographic goods	146.92	170.59	157.64	154.68
21	Plastic and articles thereof	1052.05	1235.66	1035.36	1029.67
22	Rubber and articles thereof	236.40	306.82	303.35	274.98
23	Leather articles and footwear	224.64	183.57	339.28	258.17
24	Wood & articles of wood; wood charcoal	50.18	61.16	64.98	56.27
25	Wood, paper and stationery	605.24	716.91	806.02	722.50
26	Silk yarn and fabrics	21.54	19.81	22.04	24.48
27	Fabrics of Wool, flax, ramle metal, vegetable	74.60	76.38	85.35	91.14
28	Cotton, textile, fibre & other paper & veg yarn	72.30	56.99	61.44	71.51
29	Yarn and fabrics of man-made fiber	1090.82	1077.94	1011.16	993.00
30	Carpets & other floor covering	26.47	24.07	24.61	24.42
31	Special Woven Fabrics and Variety	41.96	43.70	43.95	37.91
32	Textile articles including knitted & crocheted goods	246.39	258.34	355.29	368.43
33	Other made up textile articles;set;worn colothing & textile articles;rugs	86.55	142.87	147.60	128.63
34	Glasses and earthen/ware	477.58	474.52	514.30	453.06
35	Precious metals,stones,pearls & imitation jewellery	9.93	6.06	5.62	10.76
36	Iron & steel manufactures thereof	926.77	1198.61	1341.61	1155.63
37	Metals other than gold, silver, iron & steel	162.86	226.02	201.35	202.87
38	Cutlery, tools articles of base metals	136.48	126.66	133.03	124.70
39	Machinery and mechanical appliances	1290.88	1462.62	1604.48	1530.84
40	Electric machinery and equipment	1772.51	2272.13	2327.26	1877.58
41	Railway and tramway plant and rolling stock	197.67	76.66	18.70	133.19
42	Motor and other vehicles	2490.15	3913.49	4299.60	3895.38
43	Ships, boats and Air crafts	17.44	109.90	125.67	87.13
44	Clocks, watches and parts thereof	4.33	4.14	5.38	4.29
45	Arms and ammunitions	12.76	44.37	50.76	25.90
46	Toys, games and sports goods	41.25	31.84	36.31	31.17
47	Sub total (1 to 46)	16861.20	21647.19	22750.09	21069.67
48	All other articles	1053.88	1112.05	4378.10	1506.27
49	Total Import Duty	16880.19	21536.14	25195.40	21263.33
50	Warehouse Charges	51.06	60.90	81.84	76.79
51	Regularity Duty	374.05	409.68	448.88	394.35
52	Miscellienous	206.77	234.30	836.78	269.70
53	0.25 % Export Development Charges	392.42	491.84	537.22	504.42
54	Export Duties	10.59	26.39	28.06	67.32
55	Gross	17915.08	22759.25	27128.18	22575.91
56	Refund	97.21	23.30	137.90	3.67
57	Rebate	1038.57	1060.12	922.04	746.40
58	Refund & Rebate	1135.78	1083.42	1059.94	750.07
59	Net	16779.30	21675.83	26068.24	21825.84

Contd.

8.1 Customs Revenue Receipts

(Million Rupees)

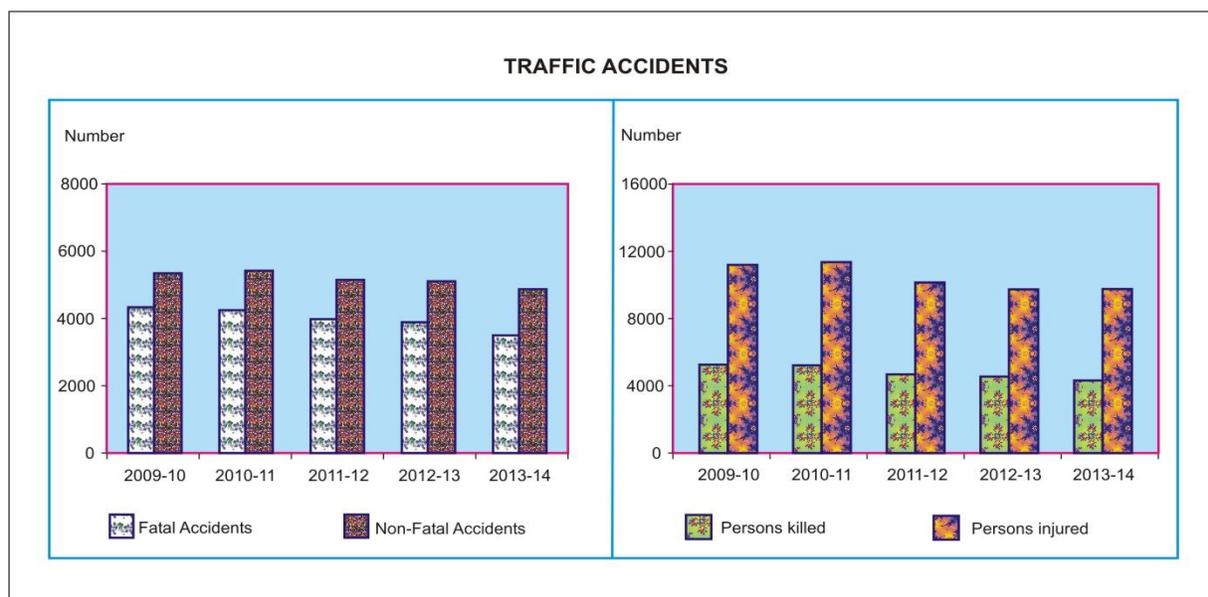
.0.	Description	Monthly				
		Nov, 2014	Dec, 2014	Jan, 2015	Feb, 2015	Mar, 2015
1	Meat, fish and other preparations	31.99	36.03	40.23	40.44	18.28
2	Milk, Butter, Cheese and Honey	325.24	535.15	622.74	252.93	389.62
3	Fruits, nuts and vegetables	233.24	229.56	202.28	172.61	185.20
4	Coffee, nuts and vegetables	277.03	402.46	402.28	326.54	428.59
5	Oil-seeds & miscellaneous fruits	119.20	106.58	71.62	51.60	70.66
6	Vegetable plaiting Materials	70.06	68.00	65.36	69.78	79.22
7	Animal and vegetable fats and oil	1806.09	1813.21	1397.76	1544.07	1628.37
8	Sugar and confectionery	39.22	51.58	48.99	35.37	31.60
9	Edible, preparation of cereals and vegetables	405.91	376.03	429.35	420.89	376.30
10	Beverages, spirits and vinegars	13.02	12.31	14.44	10.97	26.96
11	Residues an Waste from the food industries, Prepared animal fodder	293.21	196.84	129.57	261.94	199.87
12	Tobacco	10.62	11.90	13.06	6.61	7.13
13	Minerals, fuel, oils and products thereof	1696.47	1386.53	1121.12	1049.68	1275.65
14	Chemicals and chemicals products	790.64	936.73	737.16	789.15	861.17
15	Pharmaceutical products	242.59	196.35	137.79	179.86	228.16
16	Dyes, colours, paints and varnishes	240.00	340.85	355.99	315.23	355.76
17	Perfumery, soap and toilet preparations	499.55	505.78	453.01	433.66	493.66
18	Albuminoidal substances modified starches, glues,enzymes	39.18	39.63	43.60	36.09	38.39
19	Matches and other explosives	1.50	0.26	0.58	4.96	1.55
20	Photographic and cinematographic goods	109.42	152.21	158.28	138.01	140.68
21	Plastic and articles thereof	1035.43	1038.57	926.68	997.36	1150.04
22	Rubber and articles thereof	250.11	269.47	225.98	180.10	281.01
23	Leather articles and footwear	188.61	202.68	163.75	197.34	109.04
24	Wood & articles of wood; wood charcoal	71.37	66.48	78.20	60.73	68.88
25	Wood, paper and stationery	671.38	626.72	535.32	700.61	692.41
26	Silk yarn and fabrics	26.21	28.00	44.00	33.11	16.83
27	Fabrics of Wool, flax, ramle metal, vegetable	71.84	87.85	98.55	91.67	79.57
28	Cotton, textile, fibre & other paper & veg yarn	85.58	82.14	80.03	104.62	114.72
29	Yarn and fabrics of man-made fiber	899.77	942.72	917.70	937.12	816.64
30	Carpets & other floor covering	23.04	28.92	32.81	24.22	32.81
31	Special Woven Fabrics and Variety	41.78	36.34	34.74	40.24	32.94
32	Textile articles including knitted & crocheted goods	314.24	294.89	271.36	320.94	236.11
33	Other made up textile articles;set;worn colothng & textile articles;rugs	140.84	171.55	175.46	127.64	126.53
34	Glasses and earthen/ware	437.63	630.75	560.82	475.74	411.69
35	Precious metals,stones,pearls & imitation jewellery	9.07	5.37	5.73	6.17	5.22
36	Iron & steel manufactures thereof	1114.59	1273.81	1403.72	828.49	1053.98
37	Metals other than gold, silver, iron & steel	160.54	240.26	156.09	222.59	195.87
38	Cutlery, tools articles of base metals	121.93	152.36	134.88	128.97	139.57
39	Machinery and mechanical appliances	1598.54	1703.19	1568.77	1827.42	1825.21
40	Electric machinery and equipment	1813.17	1848.15	2052.09	1450.86	1605.12
41	Railway and tramway plant and rolling stock	10.50	122.34	22.36	328.33	14.75
42	Motor and other vehicles	3663.75	3625.32	4718.72	3224.99	3832.66
43	Ships, boats and Air crafts	94.16	29.35	31.94	105.61	113.61
44	Clocks, watches and parts thereof	6.14	8.79	4.35	4.47	2.95
45	Arms and ammunitions	32.87	57.98	32.28	12.98	13.75
46	Toys, games and sports goods	29.42	36.42	37.66	45.61	50.89
47	Sub total (1 to 46)	20156.69	21008.41	20759.20	18618.32	19859.62
48	All other articles	2492.11	6569.86	3406.01	4377.11	8922.17
49	Total Import Duty	21421.55	26119.72	22514.52	20401.38	25285.22
50	Warehouse Charges	72.97	61.15	69.64	86.67	62.64
51	Regularity Duty	388.60	418.89	639.32	1689.43	2491.35
52	Miscellienous	287.83	387.30	364.39	350.08	364.54
53	0.25 % Export Development Charges	453.38	552.21	542.77	430.91	535.18
54	Export Duties	35.93	44.78	34.55	36.93	43.23
55	Gross	22660.26	27584.05	24165.19	22995.40	28782.16
56	Refund	60.71	3.92	25.14	34.11	45.30
57	Rebate	672.19	559.31	779.47	853.44	572.35
58	Refund & Rebate	732.90	563.23	804.61	887.55	617.65
59	Net	21927.36	27020.82	23360.58	22107.85	28164.51

Source: Federal Board of Revenue, Islamabad.

9. SOCIAL

9.1 Data on Traffic Accidents

Year/Month	Total Number of Accidents	Accident		Persons		Total Number of Vehicles Involved
		Fatal	Non - Fatal	Killed	Injured	
PAKISTAN						
2009-10	9747	4378	5369	5280	11173	10496
2010-11	9723	4280	5443	5271	11383	10822
2011-12	9140	3966	5174	4758	10145	9986
2012-13*	8988	3884	5104	4719	9710	9876
2013-14*	8359	3500	4859	4348	9777	9423
2014 Mar	526	217	309	290	654	611
Apr	607	235	372	331	759	705
May	617	231	386	311	773	730
Jun	712	291	421	377	905	821
Jul	674	265	409	336	752	778
Aug	613	246	367	310	855	699
Sep	606	245	361	284	732	695
Oct	771	312	459	376	1012	896
Nov	609	280	329	388	862	711
Dec	628	252	376	291	730	723
2015 Jan	569	236	333	288	675	653
Feb	562	218	344	266	681	596
Mar	636	273	363	347	797	712



Note: Data from July,2012 onward includes ICTs.

Contd.

* Included Islamabad

9.1 Data on Traffic Accidents

Year/Month	Total Number of Accidents	Accident		Persons		Total Number of Vehicles Involved
		Fatal	Non - Fatal	Killed	Injured	
2012-13	201	107	94	109	180	212
2013-14	256	120	136	132	206	256
ISLAMABAD						
2014 Mar	13	5	8	5	13	13
Apr	24	10	14	12	23	24
May	22	8	14	8	18	22
Jun	20	11	9	11	13	20
Jul	17	12	5	13	17	18
Aug	9	5	4	6	6	9
Sep	10	4	6	4	8	10
Oct	22	9	13	10	19	22
Nov	20	10	10	11	12	20
Dec	20	8	12	8	12	20
2015 Jan	21	11	10	11	6	21
Feb	21	9	12	11	44	21
Mar	13	6	7	7	10	13
PUNJAB						
2009-10	5344	2590	2754	3083	5856	5344
2010-11	5420	2591	2829	3167	5809	5420
2011-12	4990	2361	2629	2888	5071	4990
2012-13	4587	2213	2374	2692	4515	4587
2013-14	3696	1717	1979	2145	3941	3696
2014 Mar	233	102	131	123	295	233
Apr	258	106	152	135	232	258
May	235	101	134	145	273	235
Jun	267	118	149	158	290	267
Jul	235	113	122	140	216	235
Aug	229	105	124	126	272	229
Sep	233	112	121	134	306	233
Oct	324	145	179	169	430	324
Nov	223	116	107	149	317	223
Dec	249	108	141	128	296	249
2015 Jan	207	106	101	133	236	207
Feb	228	98	130	117	287	228
Mar	278	141	137	175	367	278
SINDH						
2009-10	1465	883	582	1031	1261	1580
2010-11	1270	758	512	927	1071	1541
2011-12	1054	681	373	756	681	1121
2012-13	935	582	353	696	637	960
2013-14	945	613	332	791	893	1103
2014 Mar	70	43	27	56	62	88
Apr	66	42	24	98	158	92
May	72	45	27	55	83	113
Jun	70	47	23	70	136	91
Jul	72	46	26	60	51	84
Aug	65	44	21	62	48	78
Sep	75	49	26	56	53	94
Oct	55	41	14	54	54	62
Nov	69	45	24	105	108	84
Dec	76	48	28	53	84	94
2015 Jan	77	50	27	55	96	83
Feb	85	56	29	68	59	93
Mar	74	48	26	71	78	86

Contd.

9.1 Data on Traffic Accidents

Year/Month	Total Number of Accidents	Accident		Persons		Total Number of Vehicles Involved
		Fatal	Non - Fatal	Killed	Injured	
KHYBER P.K.						
2009-10	2559	712	1847	921	3560	3128
2010-11	2722	773	1949	986	4153	3479
2011-12	2772	785	1987	953	3913	3501
2012-13	2968	846	2122	1059	4016	3736
2013-14	3120	877	2243	1033	4257	3934
2014 Mar	184	50	134	59	253	239
Apr	230	61	169	70	306	298
May	261	67	194	91	360	328
Jun	320	99	221	114	396	388
Jul	326	83	243	112	444	411
Aug	277	78	199	102	491	345
Sep	257	67	190	75	321	314
Oct	343	103	240	116	449	450
Nov	280	95	185	108	395	362
Dec	256	72	184	85	294	325
2015 Jan	245	64	181	79	300	319
Feb	209	49	160	59	257	236
Mar	241	66	175	77	308	297
BALUCHISTAN						
2009-10	379	193	186	245	496	444
2010-11	311	158	153	191	350	382
2011-12	324	139	185	161	480	374
2012-13	297	136	161	163	362	381
2013-14	342	173	169	247	480	434
2014 Mar	26	17	9	47	31	38
Apr	29	16	13	16	40	33
May	27	10	17	12	39	32
Jun	35	16	19	24	70	55
Jul	24	11	13	11	24	30
Aug	33	14	19	14	38	38
Sep	31	13	18	15	44	44
Oct	27	14	13	27	60	38
Nov	17	14	3	15	30	22
Dec	27	16	11	17	44	35
2015 Jan	19	5	14	10	37	23
Feb	19	6	13	8	34	18
Mar	30	12	18	17	34	38

Source: Provincial Police Departments & ICT Police.

9.2 Data on Telecommunication 2015

Months	Distribution of Cellular Mobile Subscribers					
	Total	Moblink	CM Pak	Ufone	Telenor	Warid
Jan	136482096	38384557	27406675	21782905	36509373	12398586
Feb	136630891	38378938	27693987	21718480	36724230	12115256
Mar	134907976	38184925	27429830	21507765	36598171	11187285
Apr						
May						
Jun						
Jul						
Aug						
Sep						
Oct						
Nov						
Dec						

9.3 Visitors at Archaeological Museum in Pakistan

Area/ attraction	January,2015		February,2015		March,2015	
	Foreigner	National	Foreigner	National	Foreigner	National
PAKISTAN	1031	101763	1257	110359	1664	130802
ISLAMABAD	295	52217	430	52363	564	48144
Pakistan Museum of Natural History	17	6375	8	4033	14	3651
Lok Virsa Heritage Museum	157	13269	135	15726	283	15377
Pakistan Monument Museum	71	32223	167	32231	170	28679
Pakistan Railway Heritage Museum	50	350	120	373	97	437
PUNJAB	421	34994	469	45582	651	65205
Lahore Museum Lahore	192	12889	130	13877	264	22381
Allama Iqbal Library & Museum, Sialkot.	3	1050	2	800	2	590
Museum, Taxila, Rawalpindi	42	3200	40	3200	50	4700
Museum, Harappa, Sahiwal.	34	3574	47	7903	51	8353
Allama Iqbal Museum, Javid Manzil, Lahore	6	2668	7	2397	8	2791
PMDC Khewara Mines Museum, Chakwal	144	11613	243	17405	276	26390
SINDH	302	13463	344	10890	445	15985
National Museum of Pakistan, Karachi	21	2282	35	2927	86	1762
Sindh Provincial Museum, Hyderabad.	17	2245	20	1930	14	2150
Museum, Banbhore, Thatta.	-	673	2	541	4	741
Museum, Moenjodaro, Larkana.	-	5655	16	2511	121	9476
Museum Umerkot, Tharparkar.	2	1552	-	1603	-	930
Quid-e-Azam Birth Place, Karachi.	2	301	2	78	5	76
Quid-e-Azam House Museum, Karachi.	260	755	269	1300	215	850
KHYBER PAKHTUNKHWA	13	959	14	1499	4	1428
Peshawar Museum, Peshawar.	13	842	14	1132	4	1072
Museum Saidu Sharif, Swat.	NIL	NIL	-	123	-	174
Dir Museum, Chakdara	-	117	-	244	-	182
BALUCHISTAN	-	130	-	25	-	40
Museum Balochistan, Quetta.	-	130	-	25	-	40

* = Quaid-e-Azam Birth place is closed for purpose of renovation work therefore no person visited the monument
 NIL = Due to Law and order situation.

Source:-Department of Archaeology and Museum, Government of Pakistan & Provincial Government

9.4 Visitors at Heritage Site in Pakistan

Area/ attraction	January,2015		February,2015		March,2015	
	Foreigner	National	Foreigner	National	Foreigner	National
PAKISTAN	319	92705	378	79720	801	105763
PUNJAB	245	70224	293	60819	359	81196
Jahangir's Tomb, Lahore	20	5600	30	6500	50	8000
Shalimar Garden, Lahore	39	34850	41	18366	58	34140
Royal Fort (Shahi Qila), Lahore	100	15000	120	15350	130	15503
Hiran Minar & Tank, Sheikhpura	10	8000	15	9500	20	10500
Harappa, Sahiwal	34	3574	47	7903	51	8353
Taxila, Rawalpindi	42	3200	40	3200	50	4700
SINDH	10	11630	33	8497	375	12347
Banbhore , Thatta.	-	673	2	541	4	741
Makli Hill Monument, Thatta	8	3750	15	3842	250	1200
Moenjodaro, Larkana.	-	5655	16	2511	121	9476
Umerkot Fort, Tharparkar.	2	1552	-	1603	-	930
KHYBER PAKHTUNKHWA.	64	10851	52	10404	67	12220
Remains of Takht-i-Bhai, Mardan	12	10000	2	9800	7	11500
Butkara Site Museum, Saidu Sharif, Swat	2	151	-	4	-	20
Julian Site, Haripur	50	700	50	600	60	700
BALUCHISTAN						

Source: Department of Archaeology and Museum.
Government of Pakistan & Provincial Government.

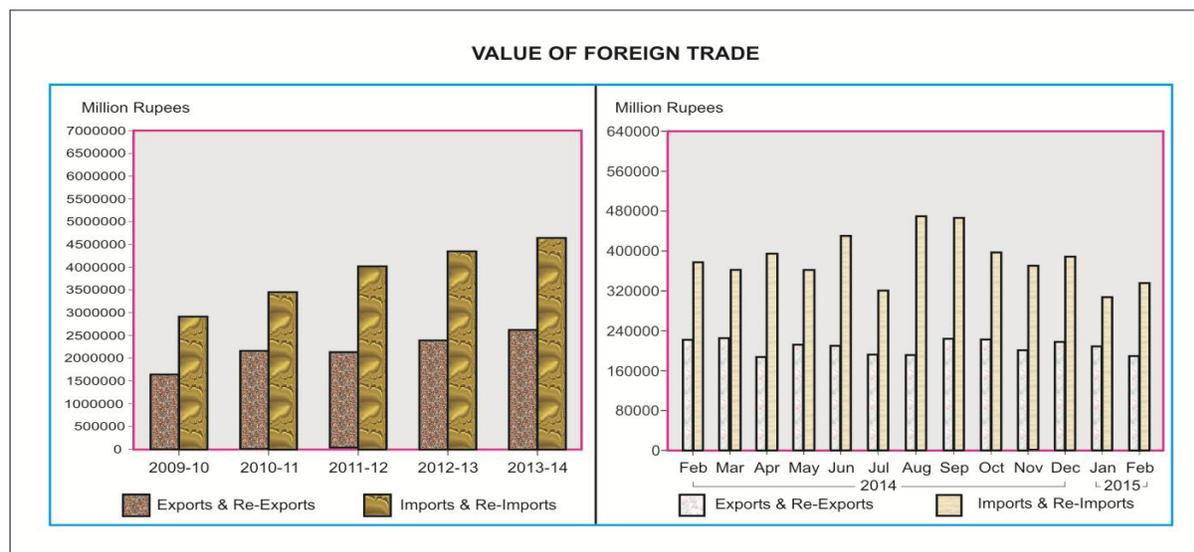
10. TRADE

10.1 Value of Foreign Trade

(Million Rupees)

Year / Month	Exports	Re-Exports	Imports	Re-Imports	Balance of Trade
2009-10	1,617,457.6	23,470.1	2,910,975.3	14.3	-1,270,061.9
2010-11	2,120,846.7	30,576.3	3,455,285.6	2,072.6	-1,305,935.2
2011-12	2,110,605.5	18,570.2	4,009,093.0	--	-1,883,049.0
2012-13	2,366,477.8	9,946.3	4,349,879.5	--	-1,973,455.4
2013-14	2,583,463.2	16,369.1	4,630,520.8	1,855.7	-2,032,544.2
2014 Feb	227,292.7	1,226.4	377,909.2	22.4	-149,412.5
Mar	223,104.2	2,577.1	362,608.8	22.3	-136,949.8
Apr	185,909.4	2,396.8	395,104.7	113.5	-206,912.0
May	208,315.8	3,769.7	361,817.2	2.1	-149,733.8
Jun	198,680.7	2,303.5	425,228.9	1,695.5	-225,940.2
Jul	189,756.5	2,293.2	319,670.1	1,827.6	-129,448.0
Aug	190,351.2	1,903.5	469,537.5	1,999.0	-279,281.8
Sep	222,613.8	1,243.3	464,876.3	1,898.8	-242,918.0
Oct	200,455.8	1,746.2	435,657.9	1,808.0	-235,263.9
Nov	199,310.3	820.7	366,214.90	1,966.3	-168,050.2
Dec	216,620.3	1,318.0	386,514.6	1,857.8	-170,434.1
2015 Jan	207,163.2	1,697.7	306,222.9	1,547.5	-98,909.5
Feb *	190,530.2	2,308.9	334,335.3	1,854.1	-143,350.3

* Provisional



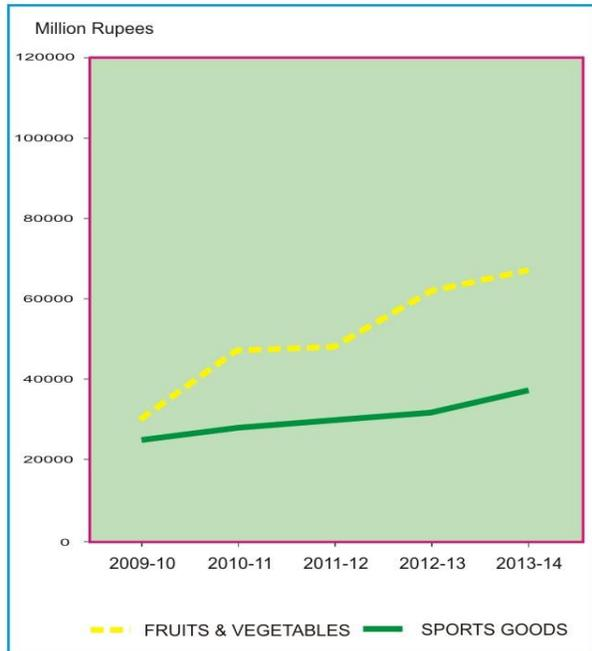
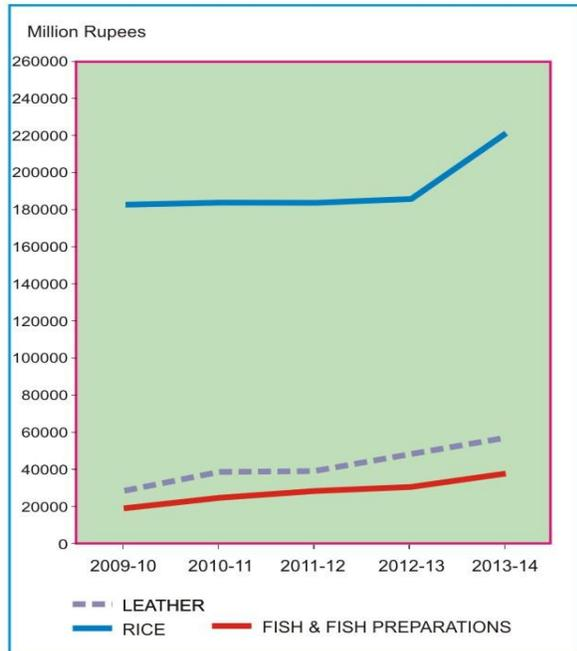
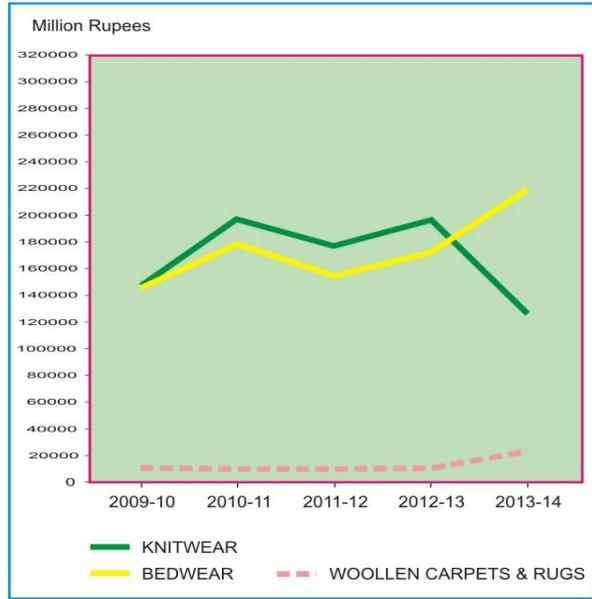
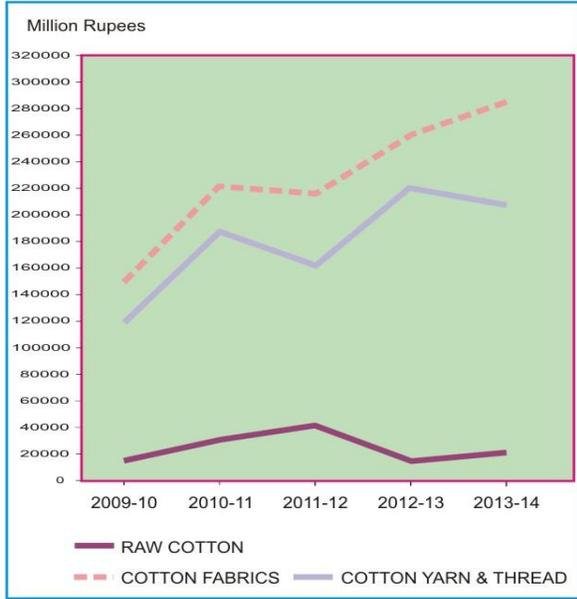
10.2 Exports by Commodity/Group

(Million Rupees)

Year/Month	Raw Cotton	Cotton Fabrics	Cotton Yarn and Thread	Knitwear	Bedwear	Woollen Carpets & Rugs	Leather	Rice	Fish & Fish Preparations	Fruits & Vegetables	Sports goods
2009-10	16,365.5	150,935.5	120,767.9	147,864.8	146,195.1	11,119.1	28,698.3	183,370.3	19,049.8	30,243.8	25,020.8
2010-11	31,168.4	224,257.0	188,271.8	197,144.5	178,596.0	11,034.4	39,744.3	184,674.6	25,313.9	47,895.6	28,208.4
2011-12	41,392.6	218,159.8	163,403.5	176,652.4	155,108.3	10,113.5	39,841.2	184,405.0	28,597.6	48,321.8	30,241.0
2012-13	14,888.1	260,237.5	219,017.0	197,434.3	172,724.2	11,484.6	48,455.7	186,623.1	30,759.1	62,126.8	32,375.2
2013-14	21,352.5	285,130.2	207,199.9	235,564.7	219,961.7	12,616.2	56,496.4	222,906.7	37,917.6	66,703.9	37,259.6
2014 Feb	949.8	25,195.3	17,868.1	18,398.4	17,692.2	1,114.9	4,796.9	25,052.9	2,478.5	8,817.7	3,570.0
Mar	1,885.9	24,921.0	18,762.0	18,398.4	18,533.1	913.1	5,283.2	21,663.6	3,069.5	7,078.2	3,529.0
Apr	1,381.7	21,209.4	13,349.7	16,875.5	15,509.6	870.4	4,988.7	17,870.3	3,836.9	3,777.0	4,012.3
May	752.2	22,338.1	14,704.1	24,682.8	18,870.4	1,051.2	5,943.4	16,072.9	4,180.2	3,219.6	3,781.1
Jun	135.7	19,462.9	13,335.5	20,095.7	17,627.5	739.2	5,102.2	14,747.0	3,247.0	2,668.0	3,495.5
Jul	329.6	20,936.9	13,344.6	23,137.3	19,620.5	962.0	3,845.4	12,368.3	2,091.6	2,903.3	3,440.3
Aug	1,615.0	19,224.8	16,201.8	17,462.7	15,357.5	704.7	3,762.2	10,462.1	1,976.3	3,268.4	2,383.9
Sep	3,117.6	23,207.9	17,870.6	22,584.1	20,639.1	860.7	4,785.7	13,596.0	3,865.8	3,132.6	2,853.2
Oct	2,555.1	20,973.9	17,561.8	21,445.4	18,430.1	999.1	3,999.2	15,892.3	3,531.9	3,145.8	1,994.7
Nov	2,356.3	19,434.6	18,725.7	19,040.1	17,521.5	1,354.6	4,150.3	22,515.7	3,591.2	4,047.4	2,156.6
Dec	1,585.7	21,282.7	17,378.4	21,313.2	16,949.6	1,734.0	4,642.8	24,020.2	3,157.0	9,362.0	2,902.4
2015 Jan	1,905.8	20,796.4	17,098.6	20,459.6	18,280.6	1,024.3	4,365.0	20,600.6	2,823.3	10,718.4	2,774.1
Feb *	681.9	22,347.3	17,411.4	18,327.4	16,273.6	563.1	3,345.5	17,560.0	1,947.2	9,916.9	2,848.8

* Provisional

EXPORTS BY COMMODITY/GROUP

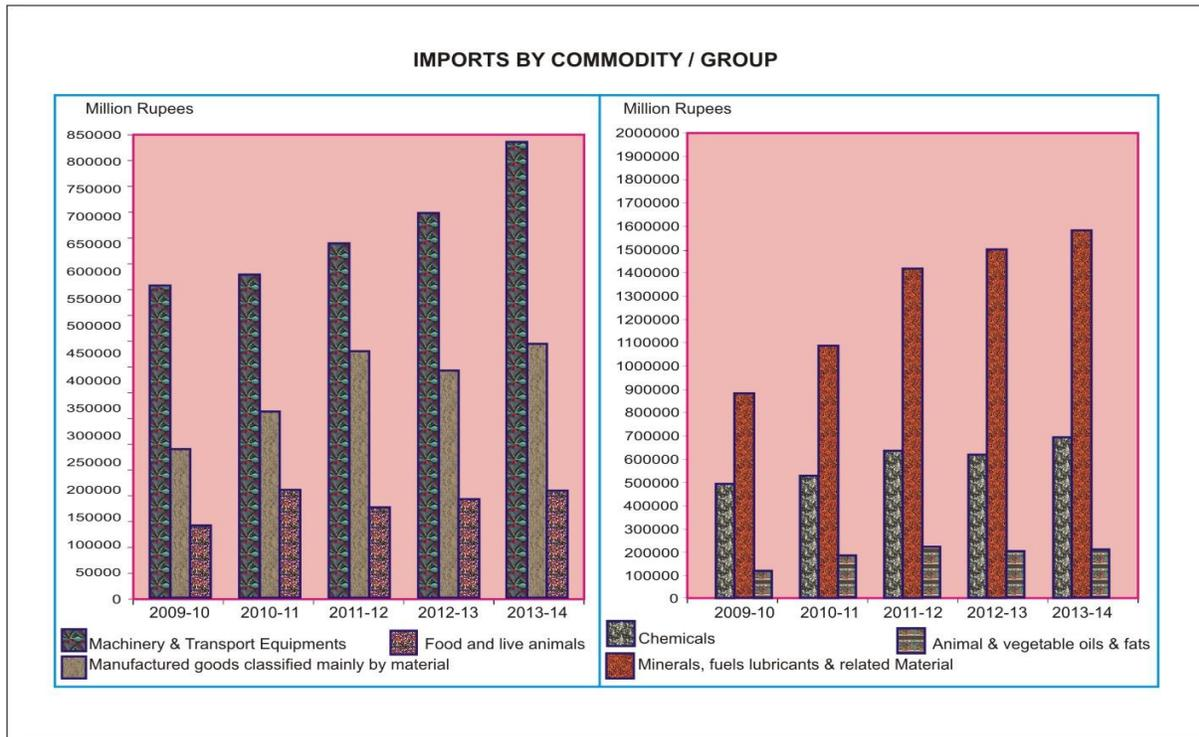


10.3 Imports by Commodity/Group

(Million Rupees)

Year/Month	Machinery and Transport equipment	Manufactured goods classified mainly by material	Food and Live animals	Chemicals	Mineral Fuels, Lubricants and related materials	Animal or Vegetable oils & fats
2009-10	616,893.3	294,972.2	141,005.7	492,227.1	883,653.4	120,975.4
2010-11	639,389.0	369,322.2	214,132.4	528,988.9	1,084,764.7	190,133.7
2011-12	699,993.9	482,498.6	179,555.6	637,823.7	1,420,173.6	228,731.4
2012-13	783,966.3	444,919.9	190,555.4	621,466.0	1,504,034.0	205,311.0
2013-14	886,479.3	496,850.9	221,052.9	691,397.7	1,570,968.0	213,427.6
2014 Feb	65,719.5	41,569.2	18,029.9	50,805.3	132,054.1	15,645.9
Mar	66,202.0	49,455.2	22,109.7	57,946.6	102,889.0	16,516.7
Apr	80,773.6	45,007.3	17,651.1	56,791.1	130,314.2	18,553.8
May	71,020.1	44,858.7	14,418.7	57,466.7	121,108.5	14,707.6
Jun	84,048.6	45,276.6	21,065.8	58,056.7	148,501.6	27,051.9
Jul	64,019.1	41,103.5	21,926.6	53,074.5	94,054.8	13,988.1
Aug	89,770.0	47,987.5	21,194.0	69,577.2	164,361.5	18,946.4
Sep	84,001.0	52,860.9	32,409.1	64,611.4	151,853.8	20,450.8
Oct	93,907.2	46,191.5	33,891.0	72,678.8	131,710.2	17,323.8
Nov	75,153.8	45,485.3	24,174.4	59,429.4	102,987.1	16,598.9
Dec	89,189.9	49,005.4	22,955.5	70,029.1	89,607.7	16,460.9
2015 Jan	76,282.9	45,445.9	20,431.4	48,730.7	62,162.6	12,815.7
Feb *	83,370.8	43,542.6	20,085.0	61,756.5	74,516.8	13,836.8

* Provisional



10.4 Exports by Selected Commodities in Dollars

(In Thousand Dollar)

GROUPS/COMMODITIES	UNIT	FEBRUARY, 2015		CUML, FROM JUL, 2014		FEBRUARY, 2014		CUML, FROM JUL., 2013	
		QUANTITY	VALUE	QUANTITY	VALUE	QUANTITY	VALUE	QUANTITY	VALUE
GRAND TOTAL			1879643		15995108		2163446		16840625
A.PRIMARY COMMODITIES			357294		2791199		399265		2759800
01.RICE	MT	311690	173235	2493160	1354694	411002	238462	2631904	1450358
(I) RICE BASMATI	MT	49082	58106	342468	410074	82212	97471	418502	465959
(II) RICE OTHER VARIETIES	MT	262608	115129	2150692	944620	328790	140990	2213402	984400
02.FISH AND FISH PREPARATIONS	KG	8200094	19210	88721700	226936	10992874	23591	90070842	224027
03.FRUILS & VEGETABLES INCL.JUICES	KG	231211211	99581	963409874	482793	191637177	86796	1047297455	500063
(I) FRUILS	KG	118224069	64119	518798374	339150	116271628	57162	618451754	337633
(II) VEGETABLES	KG	111590564	33715	417953984	121066	73156951	26768	400843179	137464
(III) FRUIT & VEGETABLE JUICES	KG	1396578	1747	26657516	22577	2208598	2867	28002522	24966
04.WHEAT	MT	3001	979	3192	1047	210	89	20037	7008
05.WHEAT FLOUR	MT	44205	16134	416164	167190	14540	6752	320745	123453
06.SPICES(INCL. CHILLIES)	KG	1320988	5018	12398646	41362	1309442	4403	10732580	33256
07.OIL SEEDS, NUTS AND KERNALS	KG	4106849	6499	31609895	54279	5858901	7750	52339112	67573
08.LEGUMINOUS VEGETABLE	KG					510	1	3227075	2820
09.FLOWERS	KG	22915	60	229979	550			139799	308
10.RAW HIDES AND SKINS	KG			13250	302	2783	55	240502	663
11.RAW WOOL AND ANIMAL HAIR	KG	573012	824	5105049	6639	958678	1376	7862111	9939
(I) RAW WOOL	KG	65402	97	1507152	2127	868712	1253	3942426	5137
(II) ANIMAL HAIR	KG	507610	727	3597897	4512	89966	123	3919685	4802
12.CRUDE ANIMAL MATERIAL	KG	1455675	2871	10576192	24190	1384263	4226	9071642	36472
13.CRUDE FERTILIZER	MT	1731	141	14023	1159			6436	844
14.MOLASSES	KG			48942888	6380	23544210	2905	171705231	21149
15.RAW COTTON	MT	4617	6727	89265	139337	5406	9041	92400	163093
16.COTTON WASTE	MT	3739	3798	27936	32774	5563	6545	46304	51495
17.PETROLEUM CRUDE	MT	29800	13859	279505	197399				
18.MARBLES AND STONES	MT	32566	5143	285219	43417	49834	5892	407823	56595
19.TOBACCO	KG	213127	726	2392653	8261	389114	1315	3671253	10543
(I) UN-MANUFACTURED	KG	195992	657	2262104	7682	363217	1247	3488242	9897
(II) MANUFACTURED EXCL.CIGARETTE	KG	17135	70	130549	580	25897	68	183011	646
20.COKE	MT	20000	2489	20000	2489	135	65	949	141
B.TEXTILES MANUFACTURES			1058095		8796855		1083851		8741690
01.COTTON YARN	KG	57151256	171727	468343780	1333131	57323689	170000	461798083	1394099
02.COTTON CLOTH	SQM	189042164	220464	1390784169	1664225	207959415	239817	1769424901	1878951
03.ARTICLES OF APPAREL & CLOTHING ACCESSORIES (EXCL. KNITWEARS)	DOZ	2662491	174933	20713210	1382343	2198726	155266	18777443	1252246
04.ART SILK AND SYNTHETIC TEXTILES	SQM	7094728	9676	189202655	227157	32119112	36846	232719371	246234
05.COTTON THREAD	KG	7862	43	1692937	7464	18085	75	2247994	9203
06.TEXTILE FABRICS WOVEN(OTHER THAN COTTON & ARTIFICIAL FABRICS	--		211		1831		460		2375
07.TULE, LACE, EMBROIDERY ETC	--		1013		8735		1272		10439
08.COTTON BAGS/SACKS	MT	374	744	4566	9149	168	327	4333	7975
09.TENTS & OTHER CANVAS GOODS	KG	2195794	6011	34618721	96346	2136542	5851	19403531	52237
10.BED WEAR	KG	24799880	160544	216796945	1415707	25387668	168400	213458150	1422874
11.TOWELS	KG	15423756	66417	112520658	524879	13991728	65634	107804881	494320
12.TEXTILE MADE UPS (EXCL. TOWELS & BED WEAR)	--		57175		434808		54820		427214
13.KNITWEARS	DOZ	8265967	180806	70844191	1620839	8902491	175122	73113560	1482117
14.WASTE MATERIAL OF TEXTILE FIBRES/FABRICS	KG	1973332	1960	25648214	19218	2699885	2004	23641046	15604
15.YARN OTHER THAN COTTON YARN	KG	1148085	3173	9351865	29501	1470698	4867	7708175	25854
16.KINTTED OR CROCHATED FABRICS	SQM	960426	3198	5206029	21523	974802	3091	7629400	19948

Contd.

10.4 Exports by Selected Commodities in Dollars

(In Thousand Dollar)

GROUPS/COMMODITIES	UNIT	FEBRUARY, 2015		CUML, FROM JUL, 2014		FEBRUARY, 2014		CUML, FROM JUL., 2013	
		QUANTITY	VALUE	QUANTITY	VALUE	QUANTITY	VALUE	QUANTITY	VALUE
C.OTHER MANUFACTURES			267393		2714568		439589		3570876
01.CIGARETTES	THNO	900	19	23137	516	950	19	73536	1381
02.LEATHER	SQM	1168856	33005	14588727	325431	2260573	45658	18317778	335302
03.CARPETS,RUGS AND TAPESTRIES ETC	SQM	94263	5832	1757618	83362	246458	10878	2406183	87885
(I) WOOLLEN CARPETS AND RUGS	SQM	78901	5555	1572857	81162	215220	10612	2160431	85929
(II) WOOLLEN CARPET MACHINE MADE	SQM	155	5	1661	54	222	6	2392	56
(III) TAPESTRY CLOTH	SQM							18	
(IV) CARPETS KNOTTED & OTHER FLOOR COVERING	SQM	15207	272	183100	2145	31016	259	243342	1899
04.PETROLEUM PRODUCTS	MT	7532	6261	267525	255470	36192	28116	610845	514592
05.FEEDING STUFF FOR ANIMALS	KG	23879308	4790	199725857	41355	34283494	8349	299049175	79825
06.CHEMICALS AND PHARMACEUTICAL PRODUCTS	--		55939		614232		110371		790486
(I) PLASTIC MATERIALS	KG	22714102	22867	145555335	177498	19823581	28279	171100451	237939
(II) PHARMACAUTICAL PRODUCTS.	KG	1175314	17442	10358565	140328	1821553	16197	10966874	112886
(III) FERTILIZER MANUFACTURES	MT								
(IV) OTHER CHEMICAL	--		15630		296407		65896		439661
07.RUBBER MANUFACTURES	--		489		7249		322		6713
08.PAPER AND PAPER BOARD	KG	1027098	3736	9666770	27144	2262620	4182	11012516	28333
09.GUAR AND GUAR PRODUCTS	KG	2395803	5053	17576193	42187	2199135	4991	14519807	45603
10.CUTLERY	--		7029		56944		7229		57558
11.GOLD	GM								
12.COPPER AND ARTICLES THEREOF	--		7128		95172		13247		118003
13.MACHINERY & TRANSPORT EQUIPMENT (INCL.ENGINEERING ELECTRICAL GOODS)	--		17244		153065		21805		207963
(I) ELECTRIC FANS	NO	165089	3396	919876	18551	158566	2998	949872	18455
(II) TRANSPORT EQUIPMENT	--		1120		7705		989		8706
(III) OTHER ELECTRICAL MACHINERY	--		4151		44299		6096		53936
(IV) MACHINERY SPECIALIZED	--		2366		21861		1854		23553
PARTICULARS INDUSTRIES									
(V) AUTO PARTS	--		1492		13897		2104		15047
(VI) OTHER MACHINERY	--		4719		46753		7765		88267
14.FOOTWEARS	PAIR	1177061	12077	8756426	89614	1735201	12543	9746422	75337
(I) LEATHER FOOTWEAR	PAIR	614294	10088	4785637	77474	644417	10124	4339774	63085
(II) CANVAS FOOTWEAR	PAIR	18598	68	90790	331	1152	3	19116	79
(III) OTHER FOOTWEAR	PAIR	544169	1921	3879999	11810	1089632	2415	5387532	12173
15.LEATHER MANUFACTURES(EXCL. LEATHER FOOTWEARS)	--		44363		412320		46254		430813
(I) LEATHER GLOVES	DOZ	469014	15104	4684134	144608	504141	13331	5230091	133445
(II) APPAREL & CLOTHING	DOZ	77039	28083	674503	258326	104858	31428	929968	287238
(III) OTHER LEATHER MANUFACTURES	KG	96795	1176	713984	9386	124146	1495	849137	10130
16.HOUSE-HOLD EQUIPMENT	KG	320543	711	3237029	6994	116936	244	1805959	4428
17.SPORTS GOODS	--		28104		211613		33981		213948
(I) FOOT BALLS COMPLETE	DOZ	267528	13587	2070629	105927	383555	18519	2351858	109575
(II) GLOVES (SPORTS)	DOZ	230780	9728	1986183	64476	256324	8927	1832571	63624
(III) OTHER	--		4788		41209		6534		40750
18.SURGICAL GOODS,MEDICAL INSTRUMENTS AND APPLIANCES	NO	13641790	28770	153301922	223402	18460354	28010	164845070	223144
19.ONYX MANUFACTURED	KG	349780	813	2141470	4957	290662	784	2375125	5324
20.HANDICRAFTS	--				3796		624		662
21.TEXTILE PRODUCT & ARTICLE FOR TECHNICAL USE	KG	9797	61	195482	1185	57489	278	249786	1314
22.BOOKS AND PRINTED MATTERS	--		782		4570		553		4405
23.PIG IRON	MT			92	75	1688	1456	3089	2678
24.PRECIOUS/SEMI-PRECIOUS STONE	GM	892475	404	9892604	5405	631232	238	6318041	3695
25.JEWELLERY	--		518		4221		54010		278705
26.ARTICLES OF PLASTIC	KG	1492954	3521	16956712	38363	1896566	4698	18346939	47068
27.FURNITURE	NO	54869	717	230636	5126	25281	685	300965	4802
28.PARTS OF FOOTWEAR	--		26		801		65		910
D.OTHERS	--		196862		1692487		240741		1768258

10.5 Exports by Selected Commodities in Rupees

(In Thousand Rupees)

GROUPS/COMMODITIES	UNIT	FEBRUARY, 2015		CUMUL, FROM JUL, 2014		FEBRUARY, 2014		CUMUL, FROM JUL., 2013	
		QUANTITY	VALUE	QUANTITY	VALUE	QUANTITY	VALUE	QUANTITY	VALUE
GRAND TOTAL			190530214		1616801369		227292739		1767453120
A.PRIMARY COMMODITIES			36217128		282349391		41947012		290197202
01.RICE	MT	311690	17559960	2493160	137015064	411002	25052911	2631904	152552891
(I) RICE BASMATI	MT	49082	5889898	342468	41503625	82212	10240381	418502	48850393
(II) RICE OTHER VARIETIES	MT	262608	11670061	2150692	95511439	328790	14812530	2213402	103702498
02.FISH AND FISH PREPARATIONS	KG	8200094	1947193	88721700	22984237	10992874	2478531	90070842	23583894
03.FRUIITS & VEGETABLES INCL.JUICES	KG	231211211	10093972	963409874	48779298	191637177	9118880	1047297455	52574539
(I) FRUITS	KG	118224069	6499432	518798374	34265085	116271628	6005445	618451754	35530324
(II) VEGETABLES	KG	111590564	3417465	417953984	12229698	73156951	2812224	400843179	14430870
(III) FRUIT & VEGETABLE JUICES	KG	1396578	177076	26657516	2284515	2208598	301211	28002522	2613344
04.WHEAT	MT	3001	99237	3192	106050	210	9371	20037	731940
05.WHEAT FLOUR	MT	44205	1635407	416164	16904275	14540	709382	320745	12908061
06.SPICES(INCL. CHILLIES)	KG	1320988	508619	12398646	4183487	1309442	462586	10732580	3491625
07.OIL SEEDS, NUTS AND KERNALS	KG	4106849	658814	31609895	5497524	5858901	814237	52339112	7158804
08.LEGUMINOUS VEGETABLE	KG					510	85	3227075	291726
09.FLOWERS	KG	22915	6106	229979	55410			139799	32141
10.RAW HIDES AND SKINS	KG			13250	30744	2783	5777	240502	70962
11.RAW WOOL AND ANIMAL HAIR	KG	573012	83503	5105049	669617	958678	144596	7862111	1042635
(I) RAW WOOL	KG	65402	9851	1507152	215226	868712	131624	3942426	542304
(II) ANIMAL HAIR	KG	507610	73652	3597897	454392	89966	12972	3919685	500331
12.CRUDE ANIMAL MATERIAL	KG	1455675	291001	10576192	2441470	1384263	444011	9071642	3832761
13.CRUDE FERTILIZER	MT	1731	14341	14023	116926			6436	88723
14.MOLASSES	KG			48942888	637107	23544210	305188	171705231	2202809
15.RAW COTTON	MT	4617	681861	89265	14146883	5406	949813	92400	17196993
16.COTTON WASTE	MT	3739	385010	27936	3307746	5563	687625	46304	5394160
17.PETROLEUM CRUDE	MT	29800	1404855	279505	20000412				
18.MARBLES AND STONES	MT	32566	521328	285219	4385532	49834	619064	407823	5931628
19.TOBACCO	KG	213127	73640	2392653	835328	389114	138123	3671253	1095934
(I) UN-MANUFACTURED	KG	195992	66591	2262104	776556	363217	130966	3488242	1027999
(II) MANUFACTURED EXCL.CIGARETTE	KG	17135	7049	130549	58772	25897	7157	183011	67935
20.COKE	MT	20000	252280	20000	252280	135	6832	949	14978
B.TEXTILES MANUFACTURES			107253876		889173600		113869914		917224269
01.COTTON YARN	KG	57151256	17407117	468343780	134841204	57323689	17860303	461798083	146096008
02.COTTON CLOTH	SQM	189042164	22347330	1390784169	168204566	207959415	25195282	1769424901	197198884
03.ARTICLES OF APPAREL & CLOTHING ACCESSORIES (EXCL. KNITWEARS)	DOZ	2662491	17732133	20713210	139680815	2198726	16312268	18777443	131362001
04.ART SILK AND SYNTHETIC TEXTILES	SQM	7094728	980840	189202655	22959810	32119112	3871076	232719371	25819176
05.COTTON THREAD	KG	7862	4316	1692937	751728	18085	7838	2247994	952609
06.TEXTILE FABRICS WOVEN(OTHER THAN COTTON & ARTIFICIAL FABRICS)	--		21418		185489		48302		247966
07.TULE, LACE, EMBROIDERY ETC	--		102677		883256		133642		1098230
08.COTTON BAGS/SACKS	MT	374	75429	4566	923237	168	34376	4333	836293
09.TENTS & OTHER CANVAS GOODS	KG	2195794	609321	34618721	9759235	2136542	614671	19403531	5493118
10.BED WEAR	KG	24799880	16273581	216796945	143072477	25387668	17692194	213458150	149421022
11.TOWELS	KG	15423756	6732319	112520658	53071357	13991728	6895507	107804881	51929481
12.TEXTILE MADE UPS (EXCL. TOWELS & BED WEAR)	--		5795499		43959464		5759420		44822900
13.KNITWEARS	DOZ	8265967	18327394	70844191	163769705	8902491	18398437	73113560	155512222
14.WASTE MATERIAL OF TEXTILE FIBRES/FABRICS	KG	1973332	198674	25648214	1943130	2699885	210511	23641046	1638789
15.YARN OTHER THAN COTTON YARN	KG	1148085	321627	9351865	2987024	1470698	511298	7708175	2703383
16.KINTTED OR CROCHATED FABRICS	SQM	960426	324200	5206029	2181105	974802	324786	7629400	2092187

Contd.

10.5 Exports by Selected Commodities in Rupees

(In Thousand Rupees)

GROUPS/COMMODITIES	UNIT	FEBRUARY, 2015		CUMUL, FROM JUL, 2014		FEBRUARY, 2014		CUMUL, FROM JUL., 2013	
		QUANTITY	VALUE	QUANTITY	VALUE	QUANTITY	VALUE	QUANTITY	VALUE
C.OTHER MANUFACTURES			27104284		274201450		46183415		374567051
01.CIGARETTES	THNO	900	1928	23137	52427	950	1949	73536	145295
02.LEATHER	SQM	1168856	3345538	14588727	32896197	2260573	4796856	18317778	35178876
03.CARPETS,RUGS AND TAPESTRIES ETC	SQM	94263	591188	1757618	8424755	246458	1142805	2406183	9248746
(I) WOOLLEN CARPETS AND RUGS	SQM	78901	563110	1572857	8202666	215220	1114875	2160431	9042237
(II) WOOLLEN CARPET MACHINE MADE	SQM	155	485	1661	5389	222	682	2392	5987
(III) TAPESTRY CLOTH	SQM							18	22
(IV) CARPETS KNOTTED & OTHER FLOOR COVERING	SQM	15207	27593	183100	216700	31016	27248	243342	200500
04.PETROLEUM PRODUCTS	MT	7532	634694	267525	25794825	36192	2953883	610845	53876408
05.FEEDING STUFF FOR ANIMALS	KG	23879308	485560	199725857	4176450	34283494	877138	299049175	8388152
06.CHEMICALS AND PHARMACEUTICAL PRODUCTS	--		5670249		62028159		11595674		82820726
(I) PLASTIC MATERIALS	KG	22714102	2317955	145555335	17953055	19823581	2970998	171100451	24997536
(II) PHARMACAUTICAL PRODUCTS.	KG	1175314	1767964	10358565	14185495	1821553	1701622	10966874	11848855
(III) FERTILIZER MANUFACTURES	MT								
(IV) OTHER CHEMICAL	--		1584330		29889609		6923055		45974336
07.RUBBER MANUFACTURES	--		49535		733762		33785		704761
08.PAPER AND PAPER BOARD	KG	1027098	378651	9666770	2742722	2262620	439395	11012516	2963622
09.GUAR AND GUAR PRODUCTS	KG	2395803	512222	17576193	4260174	2199135	524405	14519807	4758819
10.CUTLERY	--		712524		5755127		759457		6041077
11.GOLD	GM								
12.COPPER AND ARTICLES THEREOF	--		722520		9617466		1391752		12453514
13.MACHINERY & TRANSPORT EQUIPMENT (INCL.ENGINEERING ELECTRICAL GOODS)	--		1747907		15439650		2290856		21784247
(I) ELECTRIC FANS	NO	165089	344224	919876	1869188	158566	314928	949872	1924355
(II) TRANSPORT EQUIPMENT	--		113485		777965		103886		910247
(III) OTHER ELECTRICAL MACHINERY	--		420778		4456557		640413		5614949
(IV) MACHINERY SPECIALIZED PARTICULARS INDUSTRIES	--		239839		2207489		194766		2465306
(V) AUTO PARTS	--		151220		1408923		221017		1581412
(VI) OTHER MACHINERY	--		478362		4719528		815845		9287978
14.FOOTWEARS	PAIR	1177061	1224196	8756426	9037457	1735201	1317762	9746422	7890905
(I) LEATHER FOOTWEAR	PAIR	614294	1022554	4785637	7809150	644417	1063668	4339774	6608075
(II) CANVAS FOOTWEAR	PAIR	18598	6895	90790	33425	1152	358	19116	8210
(III) OTHER FOOTWEAR	PAIR	544169	194747	3879999	1194881	1089632	253737	5387532	1274620
15.LEATHER MANUFACTURES(EXCL. LEATHER FOOTWEARS)	--		4496885		41673014		4859478		45202980
(I) LEATHER GLOVES	DOZ	469014	1530968	4684134	14630092	504141	1400554	5230091	13995653
(II) APPAREL & CLOTHING	DOZ	77039	2846682	674503	26094854	104858	3301825	929968	30144145
(III) OTHER LEATHER MANUFACTURES	KG	96795	119235	713984	948068	124146	157099	849137	1063182
16.HOUSE-HOLD EQUIPMENT	KG	320543	72084	3237029	706583	116936	25642	1805959	465112
17.SPORTS GOODS	--		2848790		21353992		3570015		22441630
(I) FOOT BALLS COMPLETE	DOZ	267528	1377291	2070629	10691834	383555	1945642	2351858	11516384
(II) GLOVES (SPORTS)	DOZ	230780	986130	1986183	6500105	256324	937875	1832571	6668359
(III) OTHER	--		485368		4162052		686498		4256887
18.SURGICAL GOODS,MEDICAL INSTRUMENTS AND APPLIANCES	NO	13641790	2916320	153301922	22592765	18460354	2942760	164845070	23417741
19.ONYX MANUFACTURED	KG	349780	82382	2141470	499922	290662	82353	2375125	557105
20.HANDICRAFTS	--				380815		65549		69477
21.TEXTILE PRODUCT & ARTICLE FOR TECHNICAL USE	KG	9797	6194	195482	119789	57489	29169	249786	137521
22.BOOKS AND PRINTED MATTERS	--		79251		462510		58081		462320
23.PIG IRON	MT			92	7591	1688	152947	3089	283158
24.PRECIOUS/SEMI-PRECIOUS STONE	GM	892475	40960	9892604	546576	631232	25016	6318041	387229
25.JEWELLERY	--		52553		426421		5674367		29356506
26.ARTICLES OF PLASTIC	KG	1492954	356868	16956712	3873584	1896566	493559	18346939	4931352
27.FURNITURE	NO	54869	72632	230636	517970	25281	71972	300965	505113
28.PARTS OF FOOTWEAR	--		2654		80749		6790		94658
D.OTHERS	--		19954926		171076928		25292399		185464598

10.6 Imports by Selected Commodities in Dollars

(In Thousand Dollar)

GROUPS/COMMODITIES	UNIT	FEBRUARY, 2015		CUML, FROM JUL, 2014		FEBRUARY, 2014		CUML, FROM JUL, 2013	
		QUANTITY	VALUE	QUANTITY	VALUE	QUANTITY	VALUE	QUANTITY	VALUE
GRAND TOTAL			3298327		30484848		3597064		29405260
A. FOOD GROUP			225961		2217088		229746		1984110
1.MILK AND CREAM	KG	3782201	9571	43193071	116977	5297382	10316	32558380	71679
2.WHEAT UNMILLED	MT	840	221	685116	185061	--	--	377402	107237
3.PULSES	KG	51011058	30425	418666456	254657	36174857	21292	298684113	186452
4.DRY FRUITS	KG	11958419	10304	104056299	67873	10476366	8932	76602445	62341
5.SUGAR REFINED	MT	288	169	7905	5006	964	621	6615	4194
6.TEA	KG	12257121	27131	104855533	225768	13017669	29395	86050788	192891
7.SPICES	KG	10635698	8277	79512179	63888	11265235	9508	70986026	53876
8.MILK FOOD FOR BABIES,INFT.,INVLD	KG	916366	8010	6370577	51415	555421	4251	4657769	35276
9.BEVERAGES	LTR	829615	455	6615154	4575	271978	309	4536858	4041
10.PALM OIL	KG	188102456	131197	1.554E+09	1204624	169016779	143138	1.497E+09	1228728
11.SOYABEAN OIL	KG	167200	201	38125534	37244	1887600	1983	35638269	37395
B. MACHINERY GROUP			822479		6483594		625539		5563915
1.POWER GENERATING MACH.	--		75818		849930		78720		722623
2.AGRICULTURE MACHINERY&IMPLEMENTS	--		6012		68357		4971		43900
3.CONSTRUCTION & MINING MACHINERY	--		17875		185413		15380		165849
4.TEXTILE MACHINERY	--		34655		284454		47938		368236
5.METAL WORKING MACHINERY	--		5224		43612		12735		42709
6.GEN INDUSTRIAL MACH & EQU/PARTS NS	--		195807		1095483		104219		875670
7.OFFICE MACH.INCL.DATA PROS. EQUIP.	--		24285		289597		18495		134558
8.TELECOM & SOUND RECORDING EQUIP	--		115443		962156		107311		833399
9.ELECTRICAL MACHINERY & APPARATUS	--		90756		775662		89320		727385
10.ROAD MOTOR VEHICLES	--		120435		926075		87684		754792
11.RAILWAY VEHICLES	--		64829		180017		204		31391
12.AIRCRAFTS,SHIPS AND BOATS	--		34831		526764		17637		605213
13.OTHER MACHINERY	--		36511		296074		40925		258191
C. PETROLEUM GROUP			692140		8254747		1225369		10007675
1.CRUDE PETROLEUM	MT	235090	165745	3971787	2990440	696909	553012	4919167	3860988
2.PETROLEUM PRODUCTS	MT	849260	510880	7541848	5196137	837665	665185	8167260	6092578
3.GAS NATURAL & MANUFACTURED	--		15515		68170		7173		54109
D. TEXTILE GROUP			112080		965460		113343		873551
1.SYNTHETIC AND REGENERATED FIBRE	KG	20169259	37535	196609135	358992	18696309	38541	139620787	280334
2.SYNTHETIC & ARTIFICIAL SILK YARN	KG	24386738	53568	201469997	437809	20937206	52448	154586976	394448
3.WORN CLOTHING	KG	33535035	8371	301628810	80579	28710370	11066	285985020	113473
4.ARTICLES OF APPAREL & CLOTHING	--		6669		54544		7775		51434
5.BAGS & SACKS OF TEX. MATERIALS	MT	514	666	3824	4685	464	653	4957	5248
6.JUTE	MT	9040	5271	51851	28850	5429	2860	54758	28615
E. AGRICULTURE/OTH. CHEMICAL GROUP			609248		4943447		483581		4388973
1.ORGANIC CHEMICALS	--		125651		1213703		139064		1215526
2.INORGANIC CHEMICALS	--		44164		326202		23729		266323
3.DYEING TANNING & COLOUR MATERIAL	KG	10229078	28788	87264206	256014	9743969	30589	75051398	233837

Contd.

10.6 Imports by Selected Commodities in Dollars

(In Thousand Dollar)

GROUPS/COMMODITIES	UNIT	FEBRUARY, 2015		CUML, FROM JUL, 2014		FEBRUARY, 2014		CUML, FROM JUL, 2013	
		QUANTITY	VALUE	QUANTITY	VALUE	QUANTITY	VALUE	QUANTITY	VALUE
4.MEDICINAL PRODUCTS	KG	1495786	69487	15091322	646043	1636225	58101	14669123	519895
5.ESSENTIAL OIL, PERFUMES TOILT ETC	KG	8284852	21349	67756345	187568	6875871	20807	45146293	149897
6.FERTILIZER MANUFACTURED	MT	281579	127461	1505902	688989	33157	13944	1531704	568731
7.PLASTIC MATERIALS	KG	98455787	136826	683135049	1144395	80603730	143668	591063885	1030584
8.INSECTICIDES	KG	1702746	9133	15407483	90237	1875041	9426	13816704	68767
9.OTHER.CHEMICAL PRODUCTS	--		46389		390297		44254		335413
F. METAL GROUP			257793		2271450		209003		1617589
1.IRON ORES AND CONCENTRATES	MT	25600	4101	132417	21745	--	--	65341	9002
2.IRON AND STEEL SCRAP	MT	198923	69386	1866848	666594	151592	54557	1258857	465109
3.NON FERROUS BASE METAL WASTE & SCR	MT	7512	4212	82072	43278	6194	3607	53778	29770
4.IRON AND STEEL	MT	198302	134527	1509836	1151226	147295	103537	1096766	788986
5.ALUMINIUM WROUGHT & WORKED	--		12030		90196		12741		78177
6.MANUFACTURES OF METAL NES	--		33538		298411		34561		246545
G. MISCELLANEOUS ITEMS			333338		3214953		405973		2693879
1.FEEDING STUFF FOR ANIMALS	KG	119014397	54374	763502321	391079	71966196	40122	439742744	238409
2.HIDES,SKINS AND FURSKINS RAW	KG	1191828	4573	9776364	40520	1851471	6793	13815397	45118
3.OIL SEEDS & OLEAGINOUS FRUITS	KG	59399268	33386	984119123	587732	81460119	46505	383293573	258361
4.RUBBER CRUDE INCL.SYNTH/RECLAIMED	KG	6448908	8712	80704331	97360	11135494	15494	78711335	110771
5.WOOD & CORK	--		8374		61982		4857		40247
6.PULP AND WASTE PAPER	KG	12493640	5702	147932481	73748	20951230	9896	193505459	81292
7.FERTILIZER CRUDE	MT	4974	2382	44914	20782	262	111	118649	23587
8.CRUDE ANIMAL&VEGETABLE MATERIALS	KG	6976778	9582	61242373	91125	13525249	13893	55228297	77086
9.COAL, COKE & BRIQUETTES	MT	354142	42992	3278876	359444	291185	31565	1553163	174711
10.ANIMAL OILS AND FATS	KG	2419612	1838	20154927	15627	963373	748	14190945	11883
11.ANIMAL/VEG, FAT OIL WAX ETC NES	KG	1375842	1663	12183789	15081	2689617	1260	16554938	11964
12.RUBBER TYRES & TUBES	NO	199428	10430	3060557	173358	450717	14854	3251786	145149
13.CORK/WOOD MFG.(EXCL FURNITURE)	KG	7953586	4524	74533877	39353	8025134	4356	61826566	32212
14.PAPER&PAPER BOARD & MANF. THEREOF	KG	35385854	38696	320863237	314359	33633320	32699	269485758	243864
15.CEMENT	MT	5817	1530	30493	8343	5554	1795	25610	6342
16.PREFABRICATED BUILDGS,SANITRY,PLG	--		9212		67404		5449		44026
17.FOOTWEAR	PAIR	1665948	7153	13895731	62600	1329662	6043	11657330	49647
18.PROFESSIONAL,SCIENTFIC & CONTROL	--		45258		333241		36047		241350
19.PHOTO EQPT, OPTICAL GOODS N.E.S.	--		3986		38764		3554		39860
20.PRINTED MATTERS	--		5022		124058		67381		435145
21.ARTICLES N.E.S. OF PLASTICS	KG	2329795	8149	19634269	69870	2219721	7573	18310971	60217
22.BABY CARRIAGES, TOYS GAMES ETC.	--		6448		43368		4331		32014
23.OFFICE STATIONERY SUPPLY N.E.S	--		4041		22772		2069		16023
24.JEWELLERY OFGOLD/SILVERSMITH WEAR	--		996		8476		29249		35842
25.MUSICAL INSTRUMENTS AND PARTS	--		7248		104415		8655		50670
26.ARTICLES & MFG. OF CAVING ETC.	--		4937		35617		10675		15140
27.GOLD.NON-MENETART NOT ORE/CONCEN	GM	53954	2130	357178	14474	--	--	4176891	172950
ALL OTHER ITEMS	--		245287		2134109		304508		2275567

10.7 Imports by Selected Commodities in Rupees

(In Thousand Rupees)

GROUPS/COMMODITIES	UNIT	FEBRUARY, 2015		CUML, FROM JUL, 2014		FEBRUARY, 2014		CUML, FROM JUL, 2013	
		QUANTITY	VALUE	QUANTITY	VALUE	QUANTITY	VALUE	QUANTITY	VALUE
GRAND TOTAL			334335321		3083029551		377909236		3085761115
A. FOOD GROUP			22904536		224365173		24137219		208155539
1.MILK AND CREAM	KG	3782201	970117	43193071	11798119	5297382	1083825	32558380	7552666
2.WHEAT UNMILLED	MT	840	22429	685116	18935833	--	--	377402	11350817
3.PULSES	KG	51011058	3084045	418666456	25731455	36174857	2236996	298684113	19509622
4.DRY FRUITS	KG	11958419	1044483	104056299	6859844	10476366	938452	76602445	6548969
5.SUGAR REFINED	MT	288	17174	7905	507255	964	65198	6615	441807
6.TEA	KG	12257121	2750170	104855533	22825192	13017669	3088243	86050788	20250891
7.SPICES	KG	10635698	838976	79512179	6455316	11265235	998932	70986026	5662097
8.MILK FOOD FOR BABIES,INFT.,INVLD	KG	916366	811901	6370577	5201977	555421	446639	4657769	3704551
9.BEVERAGES	LTR	829615	46120	6615154	461905	271978	32494	4536858	424865
10.PALM OIL	KG	188102456	13298774	1553764283	121834972	169016779	15038116	1497049026	128848066
11.SOYABEAN OIL	KG	167200	20347	38125534	3753305	1887600	208324	35638269	3861188
B. MACHINERY GROUP			83370766		655694804		65719491		584434847
1.POWER GENERATING MACH.	--		7685306		85993704		8270332		76045716
2.AGRICULTURE MACHINERY&IMPLEMENTS	--		609424		6909442		522295		4625308
3.CONSTRUCTION & MINING MACHINERY	--		1811921		18675975		1615880		17106392
4.TEXTILE MACHINERY	--		3512757		28727777		5036375		38764585
5.METAL WORKING MACHINERY	--		529485		4405060		1337932		4491575
6.GEN INDUSTRIAL MACH & EQU/PARTS NS	--		19847985		110832418		10949330		92087522
7.OFFICE MACH.INCL.DATA PROS. EQUIP.	--		2461641		29263156		1943089		14133212
8.TELECOM & SOUND RECORDING EQUIP	--		11701933		97193098		11274146		87478594
9.ELECTRICAL MACHINERY & APPARATUS	--		9199462		78442215		9383984		76440233
10.ROAD MOTOR VEHICLES	--		12207964		93680705		9212173		79310710
11.RAILWAY VEHICLES	--		6571368		18144066		21429		3319475
12.AIRCRAFTS,SHIPS AND BOATS	--		3530613		53517164		1852946		63486160
13.OTHER MACHINERY	--		3700908		29910023		4299580		27145365
C. PETROLEUM GROUP			70158893		834873547		128737912		1049881402
1.CRUDE PETROLEUM	MT	235090	16800726	3971787	302707484	696909	58099702	4919167	405045638
2.PETROLEUM PRODUCTS	MT	849260	51785447	7541848	525253117	837665	69884627	8167260	639133074
3.GAS NATURAL & MANUFACTURED	--		1572720		6912946		753584		5702689
D. TEXTILE GROUP			11360951		97550189		11907918		91754063
1.SYNTHETIC AND REGENERATED FIBRE	KG	20169259	3804702	196609135	36282820	18696309	4049139	139620787	29465440
2.SYNTHETIC & ARTIFICIAL SILK YARN	KG	24386738	5429970	201469997	44214800	20937206	5510215	154586976	41445803
3.WORN CLOTHING	KG	33535035	848545	301628810	8141959	28710370	1162647	285985020	11889071
4.ARTICLES OF APPAREL & CLOTHING	--		675966		5519086		816800		5404357
5.BAGS & SACKS OF TEX. MATERIALS	MT	514	67509	3824	472352	464	68594	4957	552559
6.JUTE	MT	9040	534258	51851	2919172	5429	300523	54758	2996832
E. AGRICULTURE/OTH. CHEMICAL GROUP			61756516		499887585		50805276		461136641
1.ORGANIC CHEMICALS	--		12736653		122696533		14610181		127562400
2.INORGANIC CHEMICALS	--		4476639		32942804		2492997		27875245
3.DYEING TANNING & COLOUR MATERIAL	KG	10229078	2918062	87264206	25846960	9743969	3213647	75051398	24548495
4.MEDICINAL PRODUCTS	KG	1495786	7043560	15091322	65478393	1636225	6104071	14669123	54685554
5.ESSENTIAL OIL, PERFUMES TOILT ETC	KG	8284852	2164040	67756345	18972939	6875871	2186009	45146293	15746058

Contd.

10.7 Imports by Selected Commodities in Rupees

(In Thousand Rupees)

GROUPS/COMMODITIES	UNIT	FEBRUARY, 2015		CUML, FROM JUL, 2014		FEBRUARY, 2014		CUML, FROM JUL, 2013	
		QUANTITY	VALUE	QUANTITY	VALUE	QUANTITY	VALUE	QUANTITY	VALUE
6.FERTILIZER MANUFACTURED	MT	281579	12920145	1505902	69775739	33157	1464964	1531704	60133462
7.PLASTIC MATERIALS	KG	98455787	13869426	683135049	115598672	80603730	15093831	591063885	108145852
8.INSECTICIDES	KG	1702746	925723	15407483	9121193	1875041	990281	13816704	7223072
9.OTHER.CHEMICAL PRODUCTS	--		4702269		39454352		4649296		35216502
F. METAL GROUP			26131258		229715767		21957971		169900353
1.IRON ORES AND CONCENTRATES	MT	25600	415686	132417	2216198	--	--	65341	904477
2.IRON AND STEEL SCRAP	MT	198923	7033278	1866848	67400697	151592	5731824	1258857	48748053
3.NON FERROUS BASE METAL WASTE & SCR	MT	7512	426936	82072	4369390	6194	378945	53778	3120934
4.IRON AND STEEL	MT	198302	13636339	1509836	116435263	147295	10877665	1096766	82990726
5.ALUMINIUM WROUGHT & WORKED	--		1219407		9122051		1338546		8209861
6.MANUFACTURES OF METAL NES	--		3399613		30172168		3630991		25926304
G. MISCELLANEOUS ITEMS			33788795		325119220		42651731		282130484
1.FEEDING STUFF FOR ANIMALS	KG	119014397	5511603	763502321	39525549	71966196	4215219	439742744	25225718
2.HIDES,SKINS AND FURSKINS RAW	KG	1191828	463546	9776364	4092333	1851471	713680	13815397	4763092
3.OIL SEEDS & OLEAGINOUS FRUITS	KG	59399268	3384179	984119123	59533180	81460119	4885886	383293573	27201276
4.RUBBER CRUDE INCL.SYNTH/RECLAIMED	KG	6448908	883089	80704331	9842910	11135494	1627802	78711335	11618900
5.WOOD & CORK	--		848813		6260830		510241		4227886
6.PULP AND WASTE PAPER	KG	12493640	578019	147932481	7441949	20951230	1039689	193505459	8493789
7.FERTILIZER CRUDE	MT	4974	241453	44914	2105903	262	11639	118649	2489927
8.CRUDE ANIMAL&VEGETABLE MATERIALS	KG	6976778	971241	61242373	9223118	13525249	1459624	55228297	8085180
9.COAL, COKE & BRIQUETTES	MT	354142	4357939	3278876	36381027	291185	3316229	1553163	18273355
10.ANIMAL OILS AND FATS	KG	2419612	186273	20154927	1581533	963373	78535	14190945	1245231
11.ANIMAL/VEG, FAT OIL WAX ETC NES	KG	1375842	168538	12183789	1526185	2689617	132392	16554938	1259956
12.RUBBER TYRES & TUBES	NO	199428	1057215	3060557	17515977	450717	1560609	3251786	15258576
13.CORK/WOOD MFG.(EXCL FURNITURE)	KG	7953586	458573	74533877	3978906	8025134	457696	61826566	3386126
14.PAPER&PAPER BOARD & MANF. THEREOF	KG	35385854	3922446	320863237	31784366	33633320	3435419	269485758	25631979
15.CEMENT	MT	5817	155074	30493	843534	5554	188546	25610	666037
16.PREFABRICATED BUILDGS,SANITRY,PLG	--		933766		6824726		572427		4643884
17.FOOTWEAR	PAIR	1665948	725086	13895731	6337467	1329662	634829	11657330	5203900
18.PROFESSIONAL,SCIENTFIC & CONTROL	--		4587625		33690952		3787141		25317692
19.PHOTO EQPT, OPTICAL GOODS N.E.S.	--		404020		3912753		373435		4196466
20.PRINTED MATTERS	--		509009		12491474		7079007		45283964
21.ARTICLES N.E.S. OF PLASTICS	KG	2329795	826048	19634269	7054822	2219721	795651	18310971	6328500
22.BABY CARRIAGES, TOYS GAMES ETC.	--		653578		4377275		454990		3354298
23.OFFICE STATIONERY SUPPLY N.E.S	--		409595		2301763		217340		1688861
24.JEWELLERY OFGOLD/SILVERSMITH WEAR	--		101000		856612		3072884		3757057
25.MUSICAL INSTRUMENTS AND PARTS	--		734716		10554366		909330		5336874
26.ARTICLES & MFG. OF CAVING ETC.	--		500456		3608954		1121490		1590441
27.GOLD.NON-MENETART NOT ORE/CONCEN	GM	53954	215894	357178	1470757	--	--	4176891	17601520
ALL OTHER ITEMS	--		24863605		215823268		31991719		238367786

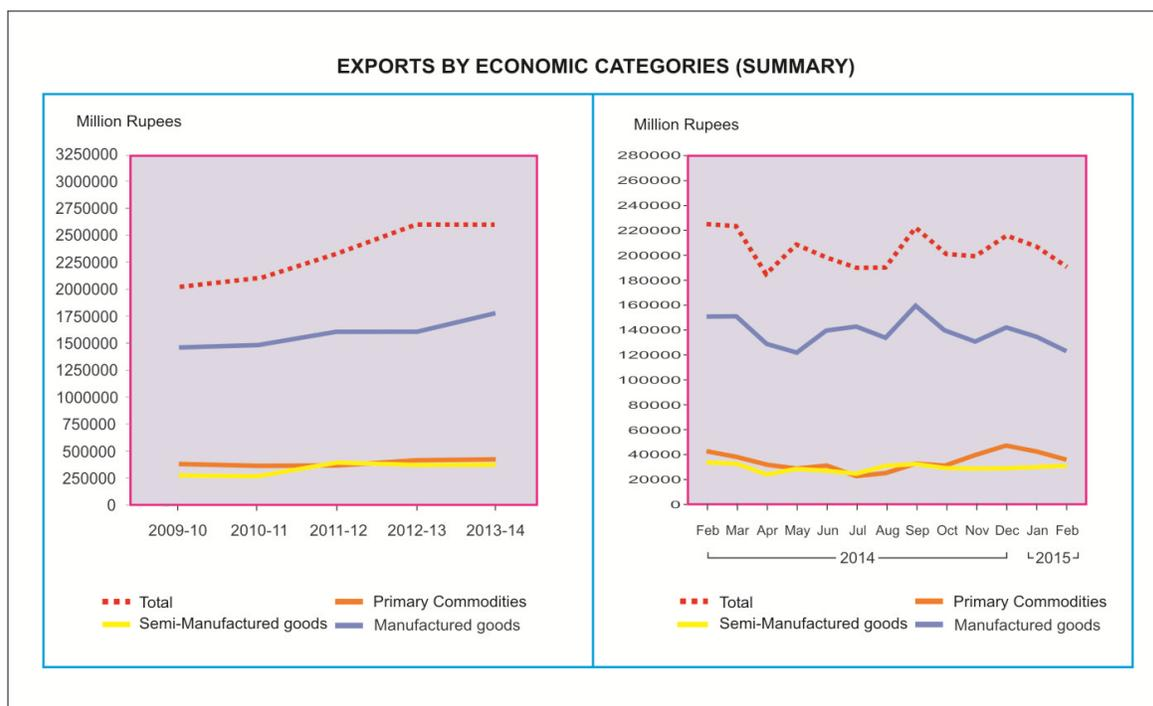
10.8 Exports by Economic Categories (Summary)

(Million Rupees)

Year/Month	Total	Primary commodities	Semi-manufactured goods	Manufactured goods
2009-10	1,617,457.6	287,490.6	170,608.5	1,159,358.5
2010-11	2,120,846.7	377,535.7	274,500.4	1,468,810.5
2011-12	2,110,605.5	362,404.4	261,151.3	1,486,369.7
2012-13	2,366,477.8	364,127.0	391,151.3	1,611,199.5
2013-14	2,583,463.2	420,496.3	369,066.1	1,793,900.8
2014 Feb	227,292.7	42,828.9	33,637.5	150,826.3
Mar	223,104.2	38,377.1	33,432.4	151,294.7
Apr	185,909.4	31,936.4	24,369.5	129,603.5
May	208,315.8	28,812.4	28,424.6	151,078.9
Jun	198,680.7	31,132.4	27,268.3	140,280.1
Jul	189,756.5	22,490.4	24,718.8	142,547.3
Aug	190,351.2	25,366.2	31,020.3	133,964.7
Sep	222,613.8	32,069.5	31,648.4	158,895.9
Oct	200,455.8	31,489.4	29,556.4	139,410.0
Nov	199,310.3	39,304.5	29,094.2	130,911.6
Dec	216,620.3	44,901.3	29,297.3	142,421.7
2015 Jan	207,163.2	42,507.6	29,961.1	134,694.5
Feb *	190,530.2	36,179.6	30,942.2	123,408.4

Note: Total may not tally due to rounding of figures.

* Provisional



10.9 Export by Economic Categories (Details)

COMMODITIES	(In Thousand Rupees)			
	FEBRUARY, 2015	CUML.FROM JULY 2014	FEBRUARY, 2014	CUML.FROM JULY 2013
GRAND TOTAL	190,530,214	1,616,801,369	227,292,739	1,767,453,120
A. PRIMARY COMMODITIES:	36,179,613	274,308,562	42,828,947	290,238,013
RAW COTTON (INCLUDING LINTER & WASTE)	681,861	15,238,116	1,295,795	19,923,523
RAW WOOL (INCLUDING ANIMAL HAIR)	83,503	669,617	144,596	1,042,635
FISH	1,926,622	22,648,672	2,314,545	22,650,369
RICE	17,559,960	137,015,064	25,052,911	152,552,891
HIDES & SKINS (INCLUDING FUR SKINS)	33,064	314,788	45,812	455,599
FRUITS & VEGETABLES	9,767,702	43,339,019	8,518,189	47,865,666
SPICES	508,619	4,183,487	462,586	3,491,625
TOBACCO UN-MANUFACTURED	66,591	776,556	130,966	1,027,999
OTHER PRIMARY COMMODITIES	5,551,690	50,123,242	4,863,546	41,227,706
B. SEMI-MANUFACTURES:	30,942,170	236,238,550	33,637,452	255,571,391
COTTON YARN	17,407,117	134,841,204	17,860,303	146,096,008
LEATHER	3,345,538	32,896,185	4,796,706	35,177,954
MOLASSES		637,107	305,188	2,202,809
OIL CAKES	40,928	600,519	623,701	4,216,234
AGAR, AGAR DUST & WOOD		16		
HENNA LEAVES & POWDER	19,179	2,909,292	16,485	159,042
OTHER SEMI MANUFACTURES	10,129,409	64,354,228	10,035,069	67,719,344
C. MANUFACTURED GOODS:	123,408,431	1,106,254,258	150,826,340	1,221,643,716
COTTON THREAD	4,316	751,728	7,838	952,609
COTTON FABRICS WOVEN	22,281,748	167,412,306	25,068,086	196,300,553
TEXTILE FABRICS (OTHER THAN COTTON FABS)	1,020,508	23,523,947	4,041,172	26,734,497
WOOLLEN CARPETS	563,098	7,614,769	1,052,713	9,833,396
TAPESTRIES	66	5,158		81
MANUFACTURE OF LEATHER	5,410,938	47,876,539	5,812,486	51,601,373
FOOTWEAR	1,224,196	9,037,457	1,317,762	7,890,905
SPORTS GOODS (EXCLUDING INDOOR GAMES)	1,572,711	12,231,856	2,206,224	13,021,493
TOBACCO MANUFACTURED	8,977	111,199	9,106	213,230
MEDICAL INSTRUMENT N.E.S.	169,707	1,688,926	157,386	2,230,160
FRUIT & VEGETABLE PREPARATIONS	326,158	5,282,327	600,775	4,930,141
FISH PREPARATIONS	20,571	335,565	163,986	933,525
CEREAL PREPARATIONS	344,260	3,640,524	361,877	4,116,077
GUAR PRODUCTS	512,222	4,260,174	524,405	4,758,819
FLOUR & MEAL OF OIL SEEDS	744	11,981	1,103	49,956
FISH MEAL & MEAT MEAL	148,352	938,412	63,693	1,200,010
PETROLEUM PRODUCTS	634,694	25,794,825	2,953,883	53,876,408
CHEMICAL & CHEMICAL PREPARATIONS	5,692,230	62,501,858	11,623,935	83,117,149
MACHINERY & TRANSPORT EQUIPMENT	1,749,455	15,502,646	2,296,879	21,839,717
ARTICLES OF APPAREL AND CLOTHING				
ACCESSORIES (INCLUDING HOSIERY)	36,072,933	303,566,742	34,716,860	287,039,860
OTHER MANUFACTURED GOODS	45,650,549	414,165,318	57,846,172	451,003,757

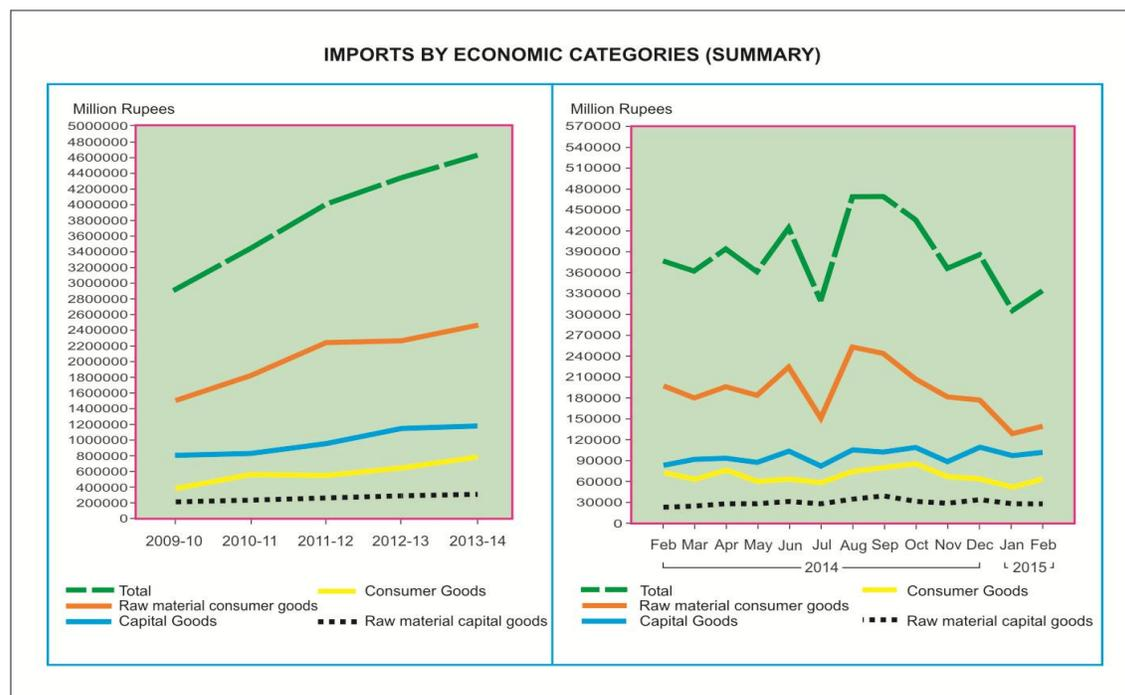
10.10 Imports by Economic Categories (Summary)

(Million rupees)

Year/Month	Total	Consumer goods	Raw material		Capital goods
			Consumer goods	Capital goods	
2009-10	2,910,975.3	380,826.6	1,509,081.1	209,051.4	812,016.2
2010-11	3,455,285.6	560,512.2	1,826,243.4	239,525.0	829,005.0
2011-12	4,009,093.0	552,018.1	2,251,624.0	261,940.8	943,510.1
2012-13	4,349,879.5	652,553.3	2,353,818.1	293,733.6	1,049,774.5
2013-14	4,630,520.8	780,192.2	2,462,189.2	306,810.4	1,081,329.0
2014 Feb	377,909.2	72,862.9	197,700.0	23,455.1	83,891.2
Mar	362,608.8	63,065.0	180,810.2	26,068.0	92,665.6
Apr	395,104.7	76,731.4	196,417.9	28,438.1	93,517.3
May	361,817.2	60,689.4	183,940.7	28,892.1	88,294.9
Jun	425,228.9	63,467.4	225,864.1	31,886.7	104,010.7
Jul	319,670.1	58,685.3	151,072.0	27,793.8	82,119.0
Aug	469,537.5	75,373.3	253,760.6	34,750.0	105,653.6
Sep	464,876.3	79,875.0	244,592.8	38,047.2	102,361.3
Oct	435,657.9	86,593.1	207,506.0	32,235.1	109,323.7
Nov	366,214.9	66,887.8	181,086.1	29,320.7	88,920.3
Dec	386,514.6	64,740.0	177,187.2	34,759.6	109,827.8
2015 Jan	306,222.9	51,715.6	128,819.2	28,296.1	97,392.0
Feb *	334,335.3	63,702.9	140,026.1	28,070.5	102,535.8

Note: Total may not tally due to rounding of figures.

* Provisional



10.11 Imports by Economic Categories (Detail)

(In Thousand Rupees)

ITEMS	FEBRUARY, 2015	FROM JULY, 2014	FEBRUARY, 2014	FROM JULY, 2013
GRAND TOTAL	334335321	3083029551	377909236***	3085761115
1. CONSUMER GOODS TOTAL	63702869	547573107	72862927*	516238966
10121 HORSES		14924		7954
10190 OTHER LIVE ANIMALS		8617		6013
10221 PURE,BRED BREED BOVINE ANIMAL	602378	789762		602756
10229 OTHER LIVE BOVINE ANIMALS	6492	6492		51400
10511 FOWLS OF SPECIES WT UPTO 185G		253143	54326	371830
10599 OTH LIVE POULTRY	196955	461649	48172	260756
20120 OTH CUT WITH BONE BOVIN ANIMAL				2855
20130 MEAT OF BOV ANIM F/CH BON LESS	398	398		
20210 CARCASSES OF BOVIN ANIMAL FROZ		37	220	9044
20220 OTH CUTS WITH BONE IN,BOV FROZ	651	11947	861	8851
20230 MEAT BOV ANIMAL FROZE BONELESS	15009	104940	6954	170238
20410 MEAT OF SHEEP/GOAT,F/CHILL/FRO				32
20430 CARCASSES OF LAMB,FROZEN		12		
20442 OTH CUTS OF SHEEP FROZ BONE IN		131		
20443 OTH MEAT OF SHEEP FROZ BONELES		2227		
20610 EDIBLE OFFAL OF BOV ANIMAL F/C	20167	177898	23204	102388
20622 LIVERS OF BOV ANIMALS FROZEN		19556		267
20629 O, EDIBLE OFFAL BOV ANI FROZEN				130
20714 CUTS & OFFAL OF FOWLS FROZEN	112	2697		6345
20727 CUT & OFFAL OF TURKEY,FROZEN		790		6672
20745 OTH DUCK MEAT FROZEN		3918		6862
21020 OTH MEAT BOV ANIM DRIED/SMOKED		1104		1051
21099 OTH EDI FLOUR/MEAL OF MEAT/OFL			488	1521
30111 ORNAMENTAL FISH	1707	15608	2562	12579
30119 OTHER ORNAMENTAL FISH	726	1327	41	224
30191 TROUT, LIVE		103		
30199 OTHER LIVE FISH	317	1749	348	2247
30219 OTH SALMO FISH,EXCL LIVER F/CH				158
30229 O.FLAT FISH,EX.LIVER&ROES.F/CH	66	274		417
30239 OTH TUSAS EXCL LVR/ROES FR/CHL			82	86
30319 O.SALMONIDAE FROZ,EX.LIVER&ROE	369	419	107	144
30329 O.TILAPIAS.EX.LIVERS&ROES FROZ				697
30339 OTH FLAT FISH,EXCL LIVERS FROZ	176947	1062841	103169	725183
30363 COD FISH EXCL LVR/ROES FROZEN		85	29	264
30390 LIVERS & ROES OF FISH FROZEN	1817	3628		
30439 OTH FISH FILLET/MEAT FRESH/CHI		488		14014
30451 OTH FILLETS OF TILAPIAS.FRE/CH				14071
30459 OTH FILLETS OF OTH FISH.FR/CHI		1696		353
30462 FROZE FILLET/MEAT.CATFISH FISH		6013		66912
30479 FROZ FILLET O.BREGMACER FAMILY				16
30487 FROZEN FILLETS/MEAT OF TUNAS	38	396		149
30489 FROZEN FILLET/MEAT OF OTH FISH		100		
30499 OT FISH FILET/MEAT FRE/CH/FROZ	39537	282444	36892	249899
30510 FLOUR, MEALS & PELLETS OF FISH		362		
30520 LIVERS&ROES,DRIED,SMOKED,SALT		10		16
30531 FISH FILLET,DR,SAL/BR NOT SMOK	71	71		
30539 OTH FISH FILLE/D/S/BR.NOT SMOK		34		
30549 OTH SMOKED FISH&FILLET NOT EDI				5
30559 OTH DRIED FISH SALT NOT SMOKED			21	69

Contd.

10.11 Imports by Economic Categories (Detail)

(In Thousand Rupees)

ITEMS	FEBRUARY, 2015	FROM JULY, 2014	FEBRUARY, 2014	FROM JULY, 2013
30563 ANCHOVIES FISH.SALTED NOT DR/S		39		
30569 OTH FISH SALT,NOT DRIED/SMOKED				36
30579 OTHER EDIBLE FISH OFFALS		49		19
30611 ROCK LOBSTER&SEA CRAWFISH FROZ		99	24	68
30614 CRABS FROZEN FIT FOR HUMAN CON		178		
30616 COLD WATER SHRIMPS&PRAWNS FROZ		414		890
30617 OTHER SHRIMPS & PRAWNS FROZEN		23393		
30619 OTH CRUSTACEAN INCL FLOUR/MEAL				34
30627 OTHER SHRIMPS&PRAWNS.NOT-FROZ		150		
30739 OTH MUSSELS&SCS FROZ,DRIED,SALT		36		
30799 OTH FLOURS MEAL&PEL FOR HUMAN				253
30890 OTHER AQUATIC INVERTEBRATES		10		
40110 MILK&CREAM OF A FAT UPTO 1%	246	895	556	3074
40120 MILK & CREAM OF A FAT 1% TO 6%	47	3088	1823	4577
40140 MILK & CREAM.FAT-6% TO 10%			12	85
40150 MILK & CREAM.FAT-EXCEEDING-10%	559	3097		3346
40210 MILK&CREAM IN POWDER FAT 1.5%	736099	9647322	805983	5842851
40221 MILK&CREAM IN POWDER>1.5% FAT	8545	267760	17070	200059
40229 OTH,MILK&CREAM IN POWDER>1.5%	23741	168888	244	13817
40291 OTH MILK/CREAM NOT SOLID/SWEET	5483	37746	704	21786
40299 OTH MILK/CREAM SOLID,SWEETEND	31581	122426	14646	146313
40310 YOGURT	684	6555	945	6826
40390 BUTTER MILK,CURDLED MILK/CREAM		138		1984
40410 WHEY AND MODIFIED WHEY CON SUG	110269	1074809	238526	1259757
40490 OTH PRODUCT CONSIST NATUR MILK	49401	447359		26756
40510 BUTTER	18440	47335	121	13137
40520 DAIRY SPREADS		15		10
40590 OTH FATS&OIL DERIVED FR MILK	44	5160	153	91775
40610 FRESH CHEESE INCL WHEY,CURD	24783	134693	12787	102543
40620 GRATED OR POWDER CHEESE	713	906		2123
40630 PROCESSED CHEESE NOT GRATED	32189	263166	22106	226655
40690 OTHER CHEESE		444		3805
40711 FERTILIZED EGGS FOR INCUBATION		5114		6837
40719 FERTILIZED EGGS OF OTHER BIRDS		52798		442
40729 OTH FRESH EGGS OF OTHER BIRDS				457
40790 OTH BIRD EGG IN SHELL FR/COKED		25		
40811 EGG YOLKS,DRIED		3685		
40891 OTH BIRDS,EGG,NOT IN SHELL DRY	11099	45132		22395
40900 NATURAL HONEY	8991	90889	11858	76993
70110 POTATO SEEDS		1254753		586730
70190 POTATOES,FRESH OR CHILLED		6118719	874	97839
70200 TOMATOES,FRESH OR CHILLED	487631	7934481	952940	11708439
70310 ONIONS AND SHALLOTS		1212822	6441	1470614
70320 GARLIC	613393	3780830	522807	3226445
70390 LEEK,OTH ALLIACEOUS VEGETABLES		21486		403
70410 CAULIFLOWERS & HEADED BROCCOLI	90	1240		1095
70490 OTH;EDIBLE BRASSICAS,FRESH/CHI	44	8060		88764
70511 CABBAGE LETTUCE(H-LETUC)SALAD	221	3502	311	2501
70519 OTHER; LETTUCE	29	869	678	2193
70610 CARROTS AND TURNIPS	280	6693	235	3548
70690 OTH SALAD.BEETROOT,RADISH ETC	110	1932	151	1313
70700 CUCUMBERS&GHERKINS,FRESH/CHL		60383	22320	74922

Contd.

10.11 Imports by Economic Categories (Detail)

(In Thousand Rupees)

ITEMS	FEBRUARY, 2015	FROM JULY, 2014	FEBRUARY, 2014	FROM JULY, 2013
70810 PEAS FRESH OR CHILLED	45	1119277	311385	496608
70820 BEANS (SAME),FRESH OR CHILLED	819	2009	39051	42317
70890 OTH LEGUMINOUS VEGETABLE FR/CH			129	1614
70920 ASPARAGUS,FRESH OR CHILLED	80	414	80	692
70930 AUBERGINES FRESH OR CHILLED	1446	1510	57125	57163
70940 CELERY OTH THAN CELERIAC,F/CHL		26		
70951 MUSHROOMS,FRESH OR CHILLED	274	1828	117	1315
70959 OTH MUSHROOMS&TRUFFL FRESH/CH		373		39
70960 FRUIT OF GENUS CAPSICUM F/CHLL	6754	109443	229712	549007
70970 SPINACH NEWZEALAND SPINACH FRE	66	243	69	169
70992 OTHER OLIVES FRESH OR CHILLED	61	61		
70993 OTH PUMPKINS SQUASH&GOURDS F/C				168
70999 OTH VEGETABLES FRESH/CHILLED	10600	53212	114454	219668
71010 POTATO, FROZEN.		1887	6090	6684
71029 OTH LEGUMINOUS VEGETABLES FROZ		95		146
71040 SWEET CORN, FROZEN	452	3906		5216
71080 OTHER VEGETABLES,FROZEN		542		259
71090 MIXTURE OF VEGETABLES,FROZEN		1839		52
71120 OLIVES PROVISIONALLY PRESERVED		57	18	198
71140 CUCUMBERS & GHERKINS PRESERVED		6276		
71159 OTH MUSHROOMS & TRUFFLES		49		1268
71190 OTH VEGETABLES, PRESERVED				602
71220 ONION; WHOLE DRIED,CUT	72	41990	2990	26628
71231 MUSHROOM GENUS AGARICUS DRIED		2041	49	2472
71239 OTH TRUFFLE DRYCUT WHOLE SLIC		27575	5809	19242
71290 OTH VEGETABLE MIXTURE DRIED	17751	117238	584	87326
71310 PEAS DRIED SHELLED	1193344	9243739	137078	5302529
71320 CHICK PEAS DRIED SHELLED	130353	1788738	541216	2354208
71331 BEANS OF SPECIES VIGNA MUNGO	10965	99737	3200	53376
71332 SMALL RED (ADZUKI) BEANS		117	9534	9654
71333 KIDNEY BEANS,INCL WHITE BENAS	538405	4071116	563623	4653205
71339 OTHER BEANS	73927	267383	44027	619041
71340 LENTILES	722240	6348156	568552	3860392
71350 BROAD BEANS & HORSE BEAN	5049	27388		23342
71390 OTH DRIED LEGUMINOUS VEGETABLE	409761	3885080	369767	2633876
71420 SWEET POTATOES		56		
71430 YAMS FRESH,CHILLED,FROZEN/DRIE		5247		34
71440 TARO FRESH,CHILLED,FROZEN/DRIE				264
71490 OTHER ROOTS AND TUBERS		1094	36	5606
80111 DESICCATED, COCONUTS	95642	758310	61602	483403
80112 COCONUT IN THE INNER SHELL		37		
80119 OTHER COCONUTS	1241	174886	37402	209335
80131 CASHEW NUT IN SHELL				6001
80132 CASHEW NUT SHELLED	6258	129195	21906	214206
80211 ALMOND IN SHELL	60401	503116	25281	207614
80212 ALMOND,SHELLED (GIRI).	6741	46197	42397	422379
80221 HAZEL NUTS,IN SHELL		90		
80222 HAZEL NUTS,SHELLED				189
80231 WALNUTS IN SHELL(AKHROTE)	1584	3370		457
80232 WAL NUTS SHELLED(AKHROTE)		191	177	332
80251 PISTACHIO IN SHELL	1948	75229	7399	113426
80252 PISTACHIO SHELLED		976	1281	14525

Contd.

10.11 Imports by Economic Categories (Detail)

(In Thousand Rupees)

ITEMS	FEBRUARY, 2015	FROM JULY, 2014	FEBRUARY, 2014	FROM JULY, 2013
80280 ARECA(BETAL NUTS)	866490	5646090	806368	5247247
80290 OTHER EDIBLE NUTS	362	3913	632	3226
80310 PLANTAINS,FRESH OR DRIED		7697		4762
80390 OTHER BANANS FRESH OR DRIED		73249		368
80410 DATES	67467	183052	16854	83445
80420 FIGS		832	168	334
80430 PINEAPPLES	1416	2645	550	3959
80440 AVOCADOS		39		
80450 GUAVAS,MANGOES,MANGOSTEN F/DRY		1272	510	510
80510 ORANGES	744	12642	72	9594
80520 MANDARINS,CLEMENTIN ETC FR/DRY	292	1469		889
80540 GRAPEFRUIT,INCLUDING POMELOS		810	12	424
80550 LEMONS AND LIMES		78	14	808
80610 GRAPES, FRESH	1405	4574324	62665	1774778
80620 GRAPES, DRIED	2133	15010	2269	18619
80711 WATERMELONS		191669	386	74661
80719 OTHER MELONS		1325	81498	88708
80720 PAPAWS;(PAPAYAS/PAPITA)		84		93
80810 APPLE, FRESH	160379	663756	49809	507580
80830 PEARS FRESH	3353	18775	1485	15711
80910 APRICORTS;FRESH(KHUBANI)		631129		287089
80921 SOUR CHERRIES; FRESH		42		
80940 PLUMS AND SLOES	53	444		73
81010 STRAWBERRIES,FRESH				70
81050 KIWIFRUIT, FRESH		786	40	360
81090 OTHER FRESH FRUITS	17671	712751	161799	630053
81110 STRAWBERRIES,FROZEN		1766		315
81120 RASBERRY,BL.BERRY MULBERRY FRZ	46	9537	279	2354
81190 OTHER FRUITS AND NUTS,FROZEN		337		58
81290 OTH FRUIT/NUTS PRESERVED PROVI	3134	3357		1168
81310 APRICOTS DRIED	562	6229	1431	2757
81320 PRUNES DRIED	105	1061	368	2970
81330 APPLES DRIED		6446		3465
81340 OTHER DRIED FRUITS	97899	340399	28334	285783
81350 MIXTURE OF NUTS,DRIED FRUITS		644	441	500
90111 COFFEE NOT ROAST,NOT DECAFEINE	3318	3318	14	134
90121 COFFEE,ROAST,NOT DECAFFEINATED	39	6108	106	5898
90122 COFFEE ROASTED,DECAFFEINATED		96	55	145
90190 OTH COFFEE HUSKS/SKIN/COFE SUB	4625	30863	1044	17057
90210 GREEN TEA PACK < 3 KG	1940	10515	348	4336
90220 OTHER GREEN TEA(NOT FERMENTED)	78325	735097	69784	482623
90230 BLACK TEA & PARTLY FERMENT TEA	233	3937	2833	7710
90240 OTH BLACK TEA,OTH PARTLY F.TEA	2669672	22075644	3015278	19756222
90300 MATE		90		79
90411 PEPPER,NEITHER CRUSH NOR GROND	40210	548232	87077	682050
90412 PEPPER CRUSHED OR GROUND		7963		
90421 FRUIT OF GENUS CAPSICUM DRIED	26358	348078	18	4454
90422 FRUIT OF GENUS CRUCHED/GROUND	7796	63327	468	3904
90611 CINNAMON NOT CRUSHED OR GROUND	3043	16684	1322	11896
90619 OTHER CINNAMON	17188	312445	16078	225795
90620 CINNAMON & TREE FLOWER,CRUSHED				99
90710 CLOVES NEITHER CRUSHED/GROUND	21712	198982	41263	202025

Contd.

10.11 Imports by Economic Categories (Detail)

(In Thousand Rupees)

ITEMS	FEBRUARY, 2015	FROM JULY, 2014	FEBRUARY, 2014	FROM JULY, 2013
90720 CLOVES CRUSHED & GROUND				3186
90811 NUTMEG NEITHER CRUSHED/GROUND	5013	71410	3831	47092
90812 NUTMEG CRUSHED & GROUND		151		2074
90821 MACE NEITHER CRUSHED/GROUND	4323	90171	10677	90452
90831 CARDAMOMS NITHER CRUSHED/GRO	102121	578412	139583	484530
90832 CARDAMOMS CRUSHED & GROUND		4385	1464	2976
90921 SEEDS-CORIANDER NITHER CRU/GRO	18780	200418	28344	332167
90922 SEEDS-CORIANDER CRUSHED/GROUND		8812		11153
90931 SEEDS OF CUMIN (WHITE ZEERA)	54036	333506	82754	313771
90932 SEEDS CUMIN.CRUSH/GRO(W.ZEERA)		1266		24
90961 CARAWAY,ANISE,FENEL,JUNI.N-CR/G	11241	79446	8943	48661
90962 CARAWAY,ANISE,FENEL,JUNI.CR/GR				
91011 GINGER NEITHE CRUSHED/GROUND	504281	3507195	575978	3154445
91012 GINGER. CRUSHED OR GROUND	495	3562		2303
91030 TURMERIC (CURCUMA)	6973	42592	894	18925
91091 MIXTU OF PROD H-09.04 TO 09.10	14147	27936		525
91099 OTHER SPICES	1261	10342	237	19591
100119 DURUM WHEAT	22429	18935833		11322538
100199 OTHER DURUM WHEAT & MESLIN				28279
100290 OTHER RYE		471		
100390 OTHER BARLEY		36975	10700	83010
100490 OTHER OATS	10359	181436		9421
100510 SEED, MAIZE	22138	5033307	4784	4190083
100590 OTHER MAIZE (CORN)	6129	16598	12681	41885
100610 RICE IN HUSK (PADDY OR ROUGH)	42294	370395	73989	710022
100630 SEMI/WHOLLY MILLED RICE/POLIS	878	62162	196	147059
100640 BROKEN RICE		8019		
100710 SEED GRAIN SORGHUM(JAWAR)	22330	34383		2198
100790 OTHER GRAIN SORGHUM(JAWAR)	98804	187205		1194
100810 BUCK WHEAT		4357		103
100821 MILLET (BAJRA)	4758	14383	2571	26364
100829 OTHER MILLET (BAJRA)	13149	105478	8117	36994
100830 CANARY SEED	2124	4779	609	8616
100890 OTHER CEREALS		1354		2949
110100 WHEAT OR MESLIN FLOUR	23147	526691	5444	229576
110220 MAIZE (CORN) FLOUR		355		26
110290 OTHER CEREAL FLOUR		1307	224	4922
110311 GROATS AND MEAL OF WHEAT		3010		68
110313 GROATS&MEAL OF MAIZE (CORN)	2268	13406	2374	16025
110319 GROATS AND MEAL OF OTH CEREAL				45
110412 ROLLED OR FLAKED, OATS.		427		
110419 ROLLED/FLAKED GRAIN/OTH CEREAL		999		
110422 OTHER WORKED GRAIN OF OATS	870	23155	1069	13238
110423 OTH WORK GRAIN OF MAIZE (CORN)	174	407		
110429 OTH WORK GRAIN OF OTH CEREALS		4590		8259
110510 FLOUR,MEAL&POWDER OF POTATOES	43904	275410	26380	238161
110520 FLAKE,GRANULE/PELLETS POTATOES	687	10386	330	4654
110610 FLOUR,MEAL,POWDER,DRY LEGU VEG		215		
110620 FLOUR,MEAL,POWDER OF SAGO/ROOT		34		24
110630 FLOUR,MEAL POWDER PRD CHAPT-8	456	456		1085
110710 MALT NOT ROASTED		3339		
110720 MALT ROASTED		14868		

Contd.

10.11 Imports by Economic Categories (Detail)

(In Thousand Rupees)

ITEMS	FEBRUARY, 2015	FROM JULY, 2014	FEBRUARY, 2014	FROM JULY, 2013
121020 HOP CONES,GROUND POWDER PELLET		7743		2490
121120 GINSENG ROOTS	519	3079	230	2930
121229 OTHER SEAWEDS& OTHER ALGAE		100534		4995
121299 OTHER FRUIT STONE&KERNELS/VEG	297	766	114	528
121300 CEREAL STRAW & HUSKS,IN PELLET	43202	551961	27947	231374
121410 LUCERNE (ALFALFA) MEAL&PELLETS		13484	9701	12026
121490 OTH SWEDES,MANGOLDS,FODDER,HEY		182		192
130120 GUM ARABIC	88	16649	19298	83251
160210 HOMOGENISED PREP MEAT/EDB MEAT		120		
160220 LIVER OF ANIMAL,PREPARED/PRESV		115		
160231 OTH PREP/PRESV MEAT OF TURKEY		259		
160232 OTH PREP/PRESV MEAT OF FOWLS	63140	304580	25295	286530
160239 OTH PREP/PRESV,MEAT OTH POLTRY	7050	51170	6539	78699
160250 OTH PREP/PRES MEAT BOVIN ANIML	78	23868	2342	16890
160290 OTH PREP MEA OFL,BLOOD ANIMAL		75		
160300 EXTRACT/JUICE OF MEAT,FISH ETC		493		
160411 SALMON,FISH,WHOLE/PIE NOT MICE		36		7
160412 HERRING,WHOLE/FIECE NOT MINCED		102		
160413 SARDINE,BRISL/SPRAT W/P N-MINC		27	109	137
160414 TUNAS,SKIPJACK,BONITO,WHOLE/PC	372	1565	59	683
160415 MACKERAL,WHOLE/DIECE NOT MINCE	22	44		
160416 ANCHOVIES,WHOLE/PIECE NOT MINC	125	125		
160419 OTH FISH,WHOLE/PIECE NOT MINCE	2713	25925	1633	19010
160420 OTH FISH PREPARED PRESERVED	162	8684	1376	12880
160510 CRAB,PREPARED OR PRESERVED.	71	8499	33	210
160529 OTH SHRIMPS&PRAWN PREPARED/PRE			58	58
160569 OTH AQUATIC INVERTEBRATES.P/PR	148	554		
170112 BEET SUGAR RAW NOT CONT FLAVOR		306		62
170113 GUR (JAGGERY)N-CON FLAVOUR/COL				74
170191 O.CANE/BEET SUGAR CON.FLAV/COL	1811	3886	278	3933
170199 OTH CANE/BEET SUGAR PURE SUC	15363	503369	64921	437874
170211 LACTOSE & LACTOSE SYRUP WT 99%	65929	745991	140253	667904
170219 OTH,LACTOSE AND LACTOSE SYRUP		26369		21888
170220 MAPLE SUGAR AND MAPLE SYRUP			145	357
170230 GLUS SYP,DRY STAT FRVCT <20%	102761	474104	49451	296076
170240 GLUCOSE/GLUCOSE SYRUP<20% FRUC	1968	2650	53	866
170250 CHEMICALLY PURE FRUCTOSE		824		213
170260 OTH FRUCTOS SYP,50% WT OF FRAC		164		
170290 OTH SUGAR INCL INVERT SUGAR	76038	438277	43392	363131
170310 CANE MOLASSES				290
170390 OTH MOLASSES,FROM REFINING SUG		1042		
170410 CHEWING GUM,WH/NOT SUGA COATED	14752	86125	10825	45551
170490 OTH SUGAR CONFECT NOT CON COCA	60956	511959	47637	336341
180100 COCOA BEANS,WHOLE,BROKEN,ROAST				6
180310 COCOA PASTE,NOT DEFATTED(LICOR	21248	319659	27320	153155
180400 COCOA,BUTTER,FAT AND OIL	110069	840558		298477
180500 COCOA POWDER,NOT CON ADDED SUG	91747	794071	93637	879251
180610 COCOA POWDER,CON ADDED SUGAR	979	2413	65	704
180620 OTH PREPA WT2KG,PAS,BLOCK SLAB	32259	573687	25505	303344
180631 OTH FOOD PREP COCOA BARS FILD	24203	281695	23467	202869
180632 OTH FOOD PREP COC BAR NOT FILD	619	10585		5284
180690 OTH,FOOD PREP CONT COCOA LIQUID	25006	212774	9449	119537

Contd.

10.11 Imports by Economic Categories (Detail)

(In Thousand Rupees)

ITEMS	FEBRUARY, 2015	FROM JULY, 2014	FEBRUARY, 2014	FROM JULY, 2013
190110 FOOD PREP FOR INFANT USE	811901	5201977	446639	3704551
190120 MIXES&DOUGHS FOR PREP BAKER	6663	37800	4221	59459
190190 OTH FOOD PREP OF FLOUR,MEAL	280710	1743572	112124	1139262
190211 UNCOOK PASTA,NUT STUFD CON EGG	39	275	68	618
190219 OTHER,UNCOOKED PASTA.	3993	24367	1416	8165
190220 STUFFED PASTA,WHETH/NOT COOKED		112		12
190230 OTHER PASTA	3469	16406	96	11810
190240 COUSCOUS WHETER OR NOT PREPARE	30	84		46
190300 TAPIOCA&SUBSTI PRE FRM STARCH	3617	42304	3589	41686
190410 PREP FOOD,SWLL/ROAS OF CEREALS	14095	133464	15903	148183
190420 PREP FOOD UNROAST CEREAL FLAKE	49	18832		10688
190430 BULGUR WHEAT				11
190490 OTH PREP FOOD OBTAIN BY CEREAL	18226	97961	38	81984
190510 CRISPBREAD AND BUNS		104		503
190520 GINGER BREAD AND THE LIKE.	13	13		
190531 SWEET BISCUITS	7994	46028	1171	36896
190532 WAFFELS AND WAFERS	12152	81582	15979	66892
190540 RUSK,TOASTED BREAD & PRODUCTS	8267	18012	3017	41475
190590 OTHER BACKERY PRODUCTS	34496	223404	22692	141392
200110 CUCUMBER,GHERKINS PREP/PRESERV	33	347		1720
200190 OTH VEG FRUIT,NUT,PRES VIN/ACE	2303	13611	2144	13464
200210 TOMATOES,WHOLE/PIECE,PREP/PRSV	23	1186	96	1045
200290 OTH,TOMATO/PRE/PRSV O/TH VINGER	44155	279233	71387	298452
200310 MUSHROOM,PREP/PRSV O/TH VINHER	5672	29641	4594	19398
200390 OTH MUSHROOM&TRUFFLE PREPARED	2771	11361	693	3309
200410 POTATO,PREP/PRSV,O/TH VINGERS	36143	304398	49918	354369
200490 OTH VEG MIX/VEG PREP O/TH VING	1038	36768	16523	125787
200510 HOMOGENIZED VEGETABLES		439		11
200520 POTATO PREP O/TH VING NOT FROZ	1960	16436	1496	14813
200540 PEAS PREP O/TH VINGER NOT FROZ	93	3858	945	2913
200551 BEAN SHELD PREP O/TH VING N/FZ	89	2261		404
200559 OTH BEAN PREP O/TH VING NOT FZ	1682	12124	2094	13016
200560 ASPARAGUS,PREP O/TH VING N-FZ				216
200570 OLIVES PREP O/TH VING NOT FROZ	10068	76930	4420	51771
200580 SWEET CORN,PREP/PRESV NOT FROZ	4003	31601	4694	23736
200591 OTH VEGETABLES& MIXTURE OF VEG	88	306		715
200599 OTH VEGE PREPARED OR PRESERVED	2207	16189	1448	11382
200600 VEG,FRUIT,NUTS,PEEL PRE BY SUG	80	1512	86	914
200710 HOMOGENISED PREPARATIONS		476		839
200791 OTH,CITRUS FRUIT COOKED PREP				129
200799 OTH JAM,FRUIT,JELLY,MARMALADE	372	24696	2259	38376
200811 GROUND NUTS,PREP/PRESERVED	1648	2644	77	2715
200819 OTH NUTS/SEED INCL MIXTURES	4098	35053	905	15603
200820 PINEAPPLES,PREPARED/PRESERVED	34626	246937	16787	184125
200830 CITRUS FRUIT,PREPARE/PRESERVED		25422	6335	41073
200840 PEARS,PREPARED OR PRESERVED	31	5448	810	9049
200850 APRICOTS,PREPARED OR PRESERVED		6		49
200860 CHERRIES,PREPARED OR PRESERVED	1203	9417	1715	7687
200870 PEACHES,PRPARED OR PRESERVED		108493	19918	109056
200880 STRAWBERRIES,PREPARE/PRESERVED	1300	6355	1371	5400
200893 CRANBERRIES		66		
200897 MIXTURES OF FRUITS,NUTS&PLANTS	27419	232976	12621	183257

Contd.

10.11 Imports by Economic Categories (Detail)

(In Thousand Rupees)

ITEMS	FEBRUARY, 2015	FROM JULY, 2014	FEBRUARY, 2014	FROM JULY, 2013
200899 OTH FRUITS,NUT/EDIBLE PLANTS	2262	23798	3123	24455
200911 ORANGE JUICE,FROZEN		7192		12288
200919 OTHER ORANG JUICE	39698	417536	48970	370407
200921 GRAPEFRUIT JUICE,BRIX VAL=20		119		40
200929 OTHER GRAPE FRUIT,JUICE		170		496
200931 JUICE OF ANY SINGL CITRUS FRUT				551
200939 OTH JUICE OF ANY CITRUS FRUIT		2670	1295	6585
200949 OTHER PINEAPPLE JUICE	8266	80127	6927	27541
200950 TOMATO JUICE				74
200961 GRAPE JUICE INCL GRAPE MUST		448		
200969 OTHER GRAPE JUICE	37838	262820	51587	346387
200971 APPLE JUICE ,BRIX VAL=20		1513		
200979 OTHER APPLE JUICE	13805	215638	42294	224245
200981 CRANBERRY JUICE				66
200989 OTHER JUICE OF FRUIT/VEGETABLE	15695	82890	9742	62129
200990 MIXTURES OF JUICES	4043	29647	2480	35091
210111 EXTRACT,ESSENCE/CONC COFEE/PRE	3008	299896	10860	263036
210112 PREP WITH A BASIS OF EXTRA/COF	713	5785	1229	9047
210120 EXTACT,ESSENCE ETC OF TEA MATE	1548	14495	3294	5071
210130 ROASTED CHICORY/OTH COFEE/SUB		415		
210210 ACTIVE YEASTS	48268	367026	86718	343735
210220 INACTIVE YEASTS,OTH SINGL CELL	625	983		6698
210230 PREPARED BAKING POWDERS	6446	26162	4138	10043
210310 SOYA SAUCE	19875	145105	7384	111943
210320 TOMATO KETCHUP/OTH TOMATOSAUCE	2614	39327	6025	39903
210330 MUSTARD FLOUR/MEAL/PREP MUSTAR	242	6201	834	7841
210390 OTH SAUCES PREP/MIX SEASONING	17865	142414	9327	103132
210410 SOUPS/BROTHS & PREP THEREOF	89	1326	27	172
210420 HOMOGENISE COMPOSITE FOOD PREP	84	113		78
210500 ICE CREAM,OTH EDIBLE ICE	3462	18036	3316	21436
210610 PROTEIN CONCENTRATE/TEXT PROTN	19	14060	1192	28078
210690 OTH FLAVOURING POWDER/CONCT	424450	5462012	413439	3214084
220110 MINERAL WATERS/AERATED WATERS	91	8902	604	7415
220190 OTH,NATURAL/ARTIFICIAL WATERS		2992	226	1843
220210 WATER,MINERAL/AERATED WATER	39774	345130	11586	245313
220290 OTH WATER/OTH NON ALCOLIC BEVG	4768	63924	6269	58220
220300 BEER MADE FROM MALT	122	6601	2035	23002
220410 SPARKLING WINE	39	11493	8368	20243
220421 OTH WINE OF FRESH GRAPES<2LT	435	599	73	421
220429 OTH WINE OF FRESH GRAPES>2LT	890	1566		4776
220430 OTH GRAPE MUST INFERMENATION				116
220820 SPIRIT OBT BY DISTIL GRAPEWINE		4343	482	7488
220830 WHISKIES		12867	1645	29478
220840 RUM&OTH SPIRITS DISTILL SUGAR		49		226
220850 GIN AND GENEVA		559	163	3078
220860 VODKA		1794	238	2366
220870 LIQUEURS AND CORDIALS		437	71	1737
220890 OTH SPIRIT/SPIRITOUS BEVERAGES		650	732	19145
220900 VINEGAR&SUBSTITUTE,ACTIC ACID	474	8512	872	5149
230110 FLOURS,MEALS,PELLETS,OF MEAT		7		
230120 FLOURS,MEALS,PELLETS,OF FISH		81645		8300
230240 BRAN SHARP RESIDUE OF OTH CERL		854		112

Contd.

10.11 Imports by Economic Categories (Detail)

(In Thousand Rupees)

ITEMS	FEBRUARY, 2015	FROM JULY, 2014	FEBRUARY, 2014	FROM JULY, 2013
230310 RESID.STARCH MANUF&SIM RESIDUE		1690		97
230330 BREWING/DISTILLING DREGS/WASTE	9482	151422		
230400 OIL-CAKE/OTH S/RESID SOYABEAN	4726088	33397630	3618180	21452729
230620 OIL CAKE/OTH RESIDUE,LINSEEDS		1258		
230630 OIL CAKE/OTH SUNFLOWER SEEDS		6376	12575	58211
230641 OIL CAKE/OTH RESID COLZA SEEDS	18913	184450	201449	740926
230649 OIL CAKE/OTH RESID RAPE SEEDS		65446		188238
230650 OIL CAKE/OTH RESIDUES,COCONUT		721		
230660 OIL CAKE/OTH RESIDUE,PALM NUTS	283337	1321522	58981	343661
230690 OIL CAKE/OTH SOLID RESIDUE,VEG	103	3448	719	719
230800 VEG MATL & VEG WASTE,VEG RESID		1049		
230910 DOG/CAT FOOD,PUPUP RETAILSAL	5729	81263	3364	34770
230990 OTH,PREP USED IN ANIMAL FOOD	424749	3661142	282304	2154364
240110 TOBACCO,NOT STEMMED/STRIPPED	180	742	3055	26666
240210 CIGAR,CHEROOTS CONTAIN TOBACCO		746	381	2073
240220 CIGARETTES CONTAINING TOBACCO	8708	135208	1274	208838
240290 CIGAR,CHEROOTS/TOBACCO SUBST	20	653	256	1220
240311 WATER PIPE TOBACCO		3		
240319 OTHER SMOKING TOBACCO				404
240391 HOMOGENISE/RECONSTITUTE TOBACO		3153	2670	12076
240399 OTH MANUFACTURED TOBACCO/EXTR	144	4693	1026	13939
271012 LIGHT OILS AND PREPARATIONS	20527356	144154483	23049434	156200718
271019 KEROSENE,INCL KER.TY. JET FUEL	37627	4936325	415703	4773250
293500 SULPHONAMIDES	101443	1428886	168362	1114748
293621 VITAMIN A ITS DERIVATIVE UNMIX	35559	232932	17983	155900
293622 VITAMIN B1/ITS DERIV UNMIXED	15933	131319	28429	117843
293623 VITAMIN B2/ITS DERIV UNMIXED	14217	123434	13813	115575
293624 D-,DL-PANTOTHENIC ACID(VITB3B5	26595	255169	21810	142284
293625 VITAMIN B6/ITS DERIV UNMIXED	20758	197738	45104	201200
293626 VITAMIN B12/ITS DERIV UNMIXED	20627	239480	30179	214526
293627 VITAMIN C/ITS DERIVATIVE UNMIX	36920	276688	18508	200850
293628 VITAMIN D/ITS DERIVATIVE UNMIX	99683	482983	73754	410262
293629 OTH VITAMIN/ITS DERIV UNMIXED	104969	437332	84171	405226
293690 OTH INTER-MIXTURE PROVITAMINS	15910	98612	6271	114990
293712 INSULINE AND ITS SALTS		114692		86024
293719 OTHER POLYPEPTIDE HARMONES	12043	67304	5265	62613
293721 CORTISONE/HYDRO/PREDNISONE ETC	35878	291292	39284	317277
293722 HALOGENATE DERIV ADERNAL HORMN	76666	582271	90640	580149
293723 OESTROGENS AND PROGESTOGENS	75552	790691	115547	354958
293729 OTH,STEROIDAL HARMONES,DERIVAT	10361	226454	7795	149559
293750 PROSTAGLANDINS,THROMBOXANES&DR	1253	68417	4341	66977
293790 OTH HORMONES/ITS DERIVATIVES	5296	219423	19343	391622
293810 RUTOSIDE(RUTIN)/ITS DERIVATIVE		1422	33	1568
293890 OTHER, GLYCOSIDES	18734	110530	7261	67759
293911 CONCENTRATES OF POPPY STRAW		105330		150059
293919 OTH ALKALOIDS OF OPIUM/DERVATI	6950	110680	19660	92415
293920 ALKALOID CINCHONA/DRV SALT	720	10956		1655
293930 CAFFEINE AND ITS SALTS	22119	264018	11057	173662
293949 OTHER,EPHEDRINE AND ITS SALTS	32958	133916		113198
293959 OTH THEOPHYLLINE/AMINOPHLLINE	20752	158675	20558	150847
293962 ERGOTAMINE (INN) AND ITS SALTS		1231		
293969 OTH ALKALOID OF RYE ERGOT/SALT		144939	3627	33999

Contd.

10.11 Imports by Economic Categories (Detail)

(In Thousand Rupees)

ITEMS	FEBRUARY, 2015	FROM JULY, 2014	FEBRUARY, 2014	FROM JULY, 2013
293991 COCAINE ECGONINE,SALTS,ESTERS				1820
294000 SUGARD O/T SUCROSE/LACTOSE ETC	75863	442965	17668	225268
294110 PENCILLINE/DERV/ACID/SALT ETC	34157	248272	22544	162811
294120 STREPTOMYCIN/DERIV/SALT THROF	5210	68843	20493	82154
294130 TETRACYCLINE/DERIV/SALT THROF	63559	422279	53506	346124
294140 CHLORAMPHENICAL/DERIV/SALT	14482	92067	10183	74980
294150 ERYTHROMYCIN/DERIV/SALT THROF	154525	1243798	171665	1105002
294200 OTHER ORGANIC COMPOUNDS.	5379	110886	1197	31817
300190 OTH GLAND ORGAN,EXTRACT,HAPRIN	14	259	50	459
300210 ANTISERA/OTH BLOOD FRAC MODIFY	18474	76406	7839	89315
300220 VACCINES FOR HUMAN MEDICINE	1157621	20863448	1511787	17735525
300230 VACCINE VETERINARY MEDICINE	166868	2170295	182737	1610663
300290 OTH HUMAN/ANIMAL BLOOD,THERAPC	30706	478994	58448	517352
300310 MEDICAMENT PENCILLIN DERV/ACID	3132	34556	1514	1522
300320 MEDICAMENT OTH ANTIBIOTICS	33041	127629	21943	93761
300339 OTH,MEDICEMENT HARMONE ANTIBTC	58493	631169	99334	266637
300390 OTH MEDICEMENT NES-NOT-R-SALE	229596	1044654	13041	531696
300410 MEDICAMENT,PENCILLIN DERV/ACID		114319	6951	206997
300420 MEDICAMENT OTH ANTIBIOTICS	162672	1801055	172970	1783007
300431 MEDICAMENT INSULIN NOT ANTIBTC	61964	1689372	227531	1263367
300432 MEDICIMENT ADERN CORTC HARMONE	30413	84300	13810	139956
300439 OTH MEDICIMENTHARMONE NOT ANT	75370	1147125	111308	1211407
300440 MEDICAMENT ALKALOID DERV ANTI	32347	242021	18272	170147
300450 OTH MEDICAMENT VITAMIN/OTH PRO	31096	309565	86094	629435
300490 OTH MEDICAMENT THERAPEUTIC USE	3029778	19932976	1697157	16144691
300510 SURGICAL TAP IN JAMBO ROLLS	37243	282671	18390	204649
300590 OTH WADDING,GAUZE,BANDAGE ARTI	6253	107020	364003	570562
300610 STERILE SURGICAL CATGUT, ETC	26746	660613	47576	502353
300620 BLOOD-GROUPING REAGENTS	337	2089	1194	2714
300630 OPACIFY X-RAY EXAM DIAGNOSTIC	830	10940	2839	17603
300640 DENTAL CEMENT/DENTAL FILLING	14301	113642	11083	74176
300650 FIRST AID BOXES AND KITS.	22124	25853	389	1737
300660 CHEMICAL CONTRACEPTIVE HORMONE	265489	775510		321078
300670 GEL PREP HUMAN/VETERINARY USE	951	27000	846	6076
300691 APPL IDENTIFIABLE, OSTOMY USE	624	19886		22162
321519 PRINTING INK EXCL. BLACK	111931	910857	104001	870513
321590 OTH WRITING/DRAWING/OTH INK	19390	177418	16104	144766
330112 ESSENTIAL OIL OF ORANGE	1674	48101	5590	48301
330113 ESSENTIAL OIL OF LEMON		16232	898	21338
330119 OTH ESSENTIAL OIL/CITRUS FRUIT	32018	155701	22645	168050
330124 ESSENTIAL OIL OF PEPRAMINT	1322	10317	2136	13965
330125 ESSENTIAL OIL OF OTHER MINTS	372	16018		6020
330129 OTH ESSENTIAL OIL O/T CIT FRUT	5022	47502	4639	67680
330130 RESINOIDS		1984		747
330190 OTH,CONCENTRATE ESSENT OIL NS	7093	51755	16409	78205
330210 MIXTURE ODORIFEROUS SUBS&MIXT	205044	1516733	208452	1475393
330290 OTH,MIXTURE,ODORIFEROUS SUBST	289560	2716163	277519	2312221
330300 PERFUMES AND TOILET WATERS	45888	401005	48531	444100
330410 LIP MAKE-UP PREPARATIONS	24073	141411	11716	63349
330420 EYE MAKE-UP PREPARATIONS	16664	125468	20557	84130
330430 MANICURE/PEDICURE PREPARATIONS	12713	65714	5578	29096
330491 POWDER WHETHER/NOT COMPRESSED	33508	245093	29812	172490

Contd.

10.11 Imports by Economic Categories (Detail)

(In Thousand Rupees)

ITEMS	FEBRUARY, 2015	FROM JULY, 2014	FEBRUARY, 2014	FROM JULY, 2013
330499 OTH, BEAUTY/MAKE-UP PREPARATION	87541	991844	108044	692224
330510 SHAMPOOS	243298	2270655	186776	1729245
330520 PREP PERMANENT WAVING/STRAIGHT	5138	50336	7443	34547
330530 HAIR LACQUERS	4	949	108	2999
330590 OTH PREP USE ON HAIR	64733	522711	57013	386332
330610 DENTIFRICES	22017	173742	29783	137689
330620 YARN, CLEAN TEETH (DENTAL FLOSS)	72	775	40	484
330690 OTH, PREP ORAL/DENTAL HYGIENE	123	9751	71	2614
330710 PRE/AFTER SHAVE PREPARATION	11187	141799	14711	88701
330720 PERSONEL DEDORANT&ANTIP RSPRNT	50688	325452	43076	183228
330730 PERFUMED BATH SALT/OTH PREP	112	4640	341	4451
330741 AGARBATTI/OTH ODORIFEROUS PREP	252	1359	206	543
330749 OTH PREP PERFUMING ROOM/RELIGS	20386	162692	17102	89067
330790 OTH, DEPILATORY/PERFUM ETC PREP	5567	29738	7417	29515
340111 SOAP&ORGANIC SURFAC-ACTIV PROD	121935	1344999	105994	655591
340119 OTH, SOAP ORG-SURFAC-ACT PROD	32063	147613	16670	161862
340120 SOAP IN OTHER FORMS	78336	506162	104926	411787
340130 ORGANIC SURFACE ACTIVE PRODUCT	28151	190086	54491	232800
340211 ORGANIC SURFACE-ACTIVE AGENT	263426	2218393	300841	2223268
340212 ORGANIC SURFACE ACTIVE CATIONC	12326	93233	18154	251021
340213 ORG SURFACE ACTIVE NON-IONIC	236391	2225022	254637	1961026
340219 OTH ORG SURFACE ACTIVE AGENT	17915	239547	35972	197493
340220 ORG SURF PREP PUTUP FOR R-SALE	34906	279841	14589	111152
340490 OTH, ART/PREP WAXES	99220	779066	95598	691727
340510 PO/CREAM FOR FOOTWEAR/LEATHER	14359	130120	5721	52699
340520 POL/CREAM/PREP, WOOD FURNITURE	7149	33287	5340	17548
340530 POL/CREAM/PREP, COACHWORK/METAL	599	11568	630	11311
340540 SCOURING/PASTE/POWDER/OTH PREP	4	1027	26	1636
340590 OTH POL/CREAM/PREP, F-WEAR/LETH	9730	90114	5686	124189
350190 OTH CASEINATE DERIV CASEN GLUE	138	27343	2836	28918
350211 EGG ALBUMIN DRIED	24822	35267		13824
360300 SAFETY FUSES DETONATING FUSES	22952	90352	4069	159648
360610 LIQUID/LIQUEFIE GAS FUEL	561	3182	90	4368
391740 FITING FOR TUBE ETC OF PLASTIC	23654	235037	36040	215951
391810 FLOOR COVERING OF POLYMERS V-C	32218	211854	12967	116004
392190 OTH PLATE, SHEET ETC OF PLASTIC	113027	1065900	125078	941906
392210 BATH, SHOWER WASH BASIN OF PLAS	4987	31538	3063	21481
392220 LAVATORY SEAT/COVER OF PLASTIC	1172	10836	623	11189
392290 OTH FLASH/SIM SANITARY PLASTIC	4204	41470	2137	19936
392310 BOXES, CASES, CRATES PLASTIC	46316	498397	57204	421235
392321 SACK&BAG OF POLYMER OF ETHYL	47359	594234	15547	383014
392329 SACKS & BAG OF OTHER PLASTICS	29566	311959	50913	594868
392330 CARBOYS, BOTTLES, FLASKS ETC	39434	400693	58219	272073
392340 SPOOLS, COPEES, BOBINS ETC PLASTC	20092	170427	27364	255245
392350 STOPPERS, LIDS, CAPS ETC OF PLAS	88430	801141	93434	660888
392390 OTH ARTICLES FOR CONVEYANCE NS	25436	162140	35369	331707
392410 TABLEWARE KITCHENWARE OF PLAST	20233	136691	13354	113565
392490 OTH, HOUSEHOLD/TOILET ARTICLES	17703	161975	28803	131958
392510 RESERVOIRS, TANKS, VATS>300 LTRS		885	4503	60361
392520 DOOR, WINDOWS FRAME&H-HOLD PLAS	1079	33561	203	5774
392530 SHUTTERS, BLINDS&PARTS OF PLAST	2978	9612	427	5216
392590 OTH, BUILDER-WARE OF PLASTIC, NS	75686	467875	40620	242106

Contd.

10.11 Imports by Economic Categories (Detail)

(In Thousand Rupees)

ITEMS	FEBRUARY, 2015	FROM JULY, 2014	FEBRUARY, 2014	FROM JULY, 2013
392610 OFFICE/SCHOOL SUPPLY PLASTIC	9665	66406	6163	33057
392620 ARTICLE OF APPAR CLOTHING PLAS	13698	93236	17436	166325
392630 FITTING FOR FURNITUR/COACH PLA	918	5653	277	4921
392640 ORANMENTAL ARTICLES OF PLASTIC	27886	270442	27135	152344
400942 TUBE,PIPERUB WITH OTH.METL.FIT	5748	37410	4020	53795
401011 CONVEYOR BELTS WITH METALS	2310	8564	2744	12837
401012 CONVEYOR BELTS WITH TEX-METACS	30828	335850	33594	305576
401019 OTH CONVEYON BELT OR BELTING	52586	262555	19924	225928
401031 TRANSMISSION BELTS 60-180 CM	26686	183952	36464	180314
401032 TRANSMISION OTH BELT 60-180 CM	36615	220813	21142	119752
401033 TRANSMISION BELT 180-240 CM	961	10841	177	3860
401034 TRANSMISION BELT OTH 180-240CM	4790	7113	482	7737
401035 TRANSMISION SYN.BELT 60-150CM	3002	13794	1991	8794
401036 TRANSMISION SYN.BELT 150-198CM		5081	1106	6115
401390 OTHER INNER TUBES,OF RUBBER	4749	71526	8873	67090
401410 SHEATH CONTRACEPTIVES	188482	1043902	4251	973228
401490 OTH HYG/PHARMACEUTICAL ARTL	1652	25670	160	11019
401511 GLOVES,RUBBER,SURGICAL	42272	269264	61916	253163
401519 OTHER GLOVES,RUBBER	12561	119300	29010	107643
401590 OTH ARTI APPRL/CLOTH ALL PURPS	2930	50453	6120	83577
401610 ARTICLES OF UNHARD CEL VUL RUB	8718	98962	8985	85226
401691 FLOOR COVERING & MATS, RUBBER	3384	28484	851	17427
401692 ERASERS, RUBBER	32879	234101	35319	260224
401693 GASKETS,WASHERS,SEALS,OF RUBB	116656	923447	135979	1114360
401694 BOAT/DOCK FENDERS,OF RUBBERS		39082		153394
401695 OTH INFLATABLE ARTICLE OF RUBB	10127	25648	761	10937
401699 OTH ARTICAL UNHARD VUL RUBBER	150115	1245762	138566	1344863
420100 SADDLERY&HARNESS FOR ANIMALS	2	488	23	209
420211 TRUNKS,SUITCASE,VANITY-CASES	704	19852	5560	24189
420212 TRUNK,SUITCA,SATC ETC PLAS/TEX	77967	576057	71006	440352
420219 OTH TRUNK,SUITCASE,VANITY-CASE	5772	16915	1921	23014
420221 HANDBAG,COMP/PATENT LEATHER	57004	409529	54478	249278
420222 HANDBAGS,PLASTIC/TAXT MATERIAL	17111	91448	3945	85448
420229 OTH HANDBAGS,WITHOUT HANDLES	46593	223998	27347	171560
420231 ARTI.CARIED.IN POCKET. LEA/COM	7501	25948	4368	13430
420232 ARTIC CARIED IN POCK TAXT MATE	874	8325	390	3258
420239 OTH,ARTI CRRIED IN HAND/POCKET	6532	40102	2764	21744
420291 OTH CONTAINER O/S OF LEA/COMPS	385	2528	234	9538
420292 OTH CONTAINER O/S PLAS/TEXTILE	883	10140	1834	9118
420299 OTH CASES VULCANISED FIB/PBOA	1076	27313	896	11342
420310 ARTICLES OF APPAREL	169	30428	8699	37240
420321 GLOVES,MITTENS & MITTS SPORTS		1851	140	1199
420329 OTH LEATHER GLOVES		9456	434	54184
420330 BELTS AND BANDOLIERS	19182	160511	36928	230915
420500 OTH ART LEA/COMP LEA TECHNICAL	3489	11489	2683	25882
430310 ARTI APPAR CLOTH ACCE FURSKIN	62	400	31	3230
430390 OTHER, ARTICLES OF FURSKINS		2536		120
430400 ARTICLE OF FUR&ARTICLE THEREOF	24	13770	289	22122
440131 WOOD PELLETS	2945	7339		
440139 SAW DUST & WOOD WASTE & SCRAP	1885	8417	21	5115
440210 WOOD CHARCOAL OF BAMBOO NOT AG		3604		582
441300 DENSIFIED WOOD,BLOCK,PLATE,ETC	1427	21834	1619	14508

Contd.

10.11 Imports by Economic Categories (Detail)

(In Thousand Rupees)

ITEMS	FEBRUARY, 2015	FROM JULY, 2014	FEBRUARY, 2014	FROM JULY, 2013
441600 CASK,BARREL,VAT,TUB&OTH PRODC		1		34848
441890 OTH BUILDERS JOINERY/CARP WOOD	42309	255644	32899	159207
441900 TABLEWARE&KITCHENWARE OF WOOD	5274	28580	2083	16677
442010 STATUETTES/OTH ORNAMENT WOOD	52	768		1372
442090 OTH WOOD MARQUETRY&INLAID WOOD	5702	54560	2028	19991
442110 CLOTHES HANGERS OF WOOD	880	8505	1119	8805
450490 OTH, ARTICLES AGLOMERATED CORK		1133		2
460121 MATS,MATTING&SCREEN OF BAMBOO	787	4119	831	5886
460122 MATS,MATTING&SCREEN OF RATTAN				4
460129 OTH MATS,MATTING&SCREN VEG MAT		1		154
460192 OTH MATTING&SCREEN OF BAMBOO		123		444
460199 OTH PLATING MATERIAL N.E.S	44	3886	322	1546
460211 BASKETWORK&OTH ARTICL OF BAMBO	567	3443		1907
460212 BASKETWORK&OTH ARTIC OF RATTAN				4
460219 BASKETWORK&OTH ART OF VEG MATE	327	2525	139	1088
481200 FILTER BLOCK,SLAB OF PAPERPULP		1991	104	2549
481310 CIGRETTE PAPER IN BOOKLET/TUBE		143		1990
481490 OTHER WALLPAPER & COVERINGS.	79	2051	163	1856
481690 OTHER COYING PAPER, C/T SIZE.	758	5024	311	5675
481710 ENVELOPES	963	8959	2708	9403
481720 LETTER CARDS, PLAIN POSTCARDS	157	619	19	192
481730 BOXES,POUCHES,PAPER STATIONERY	589	6513	923	6455
481810 TOILET PAPER	2924	42422	4471	77983
481820 HANDKERCHIEFS,TISSUES&TOWELS	8688	68741	5742	47558
481830 TABLE CLOTHS & SERVIETTES	1084	9620		2643
481850 ARTICLES OF APPAREL&CLOTHING	134	1441		1126
481890 OTH ARTI LINEN,P&P GARMET/ASSE	2048	25259	7619	57228
481910 CARTON,BOXE&CASES CORRU PAPE	34876	446775	62879	854748
481920 FOLD/CARTO/BOXE&CASE,NON-CURRU	12036	93862	23838	140723
481930 SACKS&BAGS WITH BASE 40CM/MORE	7625	25021	7968	15099
481940 OTH SACKS&BAGS,INCLUDING CONES	25193	64853	36852	94207
481950 OTH PACKING CONTAINERS/RE-SLEE	268	18763	16987	69696
481960 BOX FILES,LETTER TRAYS,BOX,OFF	3731	32193	1874	24729
482010 REGISTERS,LETTER PADS,DIARIES	9116	63416	2597	27593
482020 EXERCISE BOOKS	700	4535	1452	16754
482030 BINDERS,FOLDERS&FILE COVERS	1173	19262	1494	7021
482040 MANIFOLD BUSINESS FORMS/CARBON	142	1694	164	1315
482050 ALBUMS FOR SAMPLES/COLLECTIONS	550	3455	1130	5664
482090 OTH BOOK COVER,BLOTING PAD,NES	1267	14302	1076	14253
482110 P&P.BOARD LABLES PRINTED ALL=K	24371	253295	25531	338573
482190 OTH,P&P/BOARD LABLES NOT PRINT	47743	723970	109346	1030278
482210 BOBBINS, SPOOLS, CAPS , PULP.	3027	12678		13628
482290 OTHER,BOBINS,SPOOL,CAPS ETC.PA	4012	49618	6488	53152
482320 FILTER PAPER AND PAPERBOARD	11952	112674	10879	93605
482340 ROLLS,SHEETS AND DIALS,PRINTED	1408	6483	1194	4359
482361 TRAY,DISHES,PLATES,CUP,P&BORD				60
482369 OTH TRAY,DISH,PLATE,CUP,P&BORD	10464	81968	10378	55390
482370 MOULDED/PRESSED ARTICL P-PULP	5131	16092	6995	19786
482390 OTH,ARTICLES OF PAPER PULP,CEL	11130	178457	24811	141568
490110 PRINTED BOOKS IN SINGLE SHEETS	2163	24436	507	16146
490191 DICTIONARIES AND ENCYCLOPAEDIA	7	19858	3188	67791
490199 OTHER,PRINTED BOOKS/BROCHURES	239850	2008026	374991	1671775

Contd.

10.11 Imports by Economic Categories (Detail)

(In Thousand Rupees)

ITEMS	FEBRUARY, 2015	FROM JULY, 2014	FEBRUARY, 2014	FROM JULY, 2013
490210 NEWSPAPERS,JOURNAL 4-TIME/WEEK		2499		508
490290 OTHER NEWSPAPER,JOURNALS PERIO	4014	41058	3860	56382
490300 CHILDREN DRAWING/COLOUR BOOKS	70582	129454	58479	328571
490400 MUSIC, PRINTED IN MANUSCRIPT.		1		
490510 GLOBES	4	765	1	104
490591 OTH PRNTD MATER BOOK FORM/ATLS		153		1
490599 OTH MAPS AND HYDROGRAPHIC/W-PA	93	1358	265	1221
490600 PLANS/DRAWINGS FOR ARCHITECTS	23693	237501	33296	483792
490700 BANKNOTE,CHEQUE,STAMP,BOND ETC	18348	8187179	6366106	40725002
490810 TRANSFERS ,VITRIFIABLE.	577	5263	1157	6130
490890 OTH,TRANSFERS(DECALCOMANIAS)	2721	41183	13161	71432
490900 PRINTED/ILLUSTRATED POSTCARDS	4964	33993	4316	36622
491000 CALENDAR OF ANY KIND PRINTED.	493	19292	801	19505
491110 TRADE ADVERTISING MATERIAL.	44836	166159	46659	138460
491191 PICTURES,DESIGNS&PHOTOGRAPHS	739	7616	666	4894
500600 SILK YARN/ YARN SPUN WASTE NRS				1879
500710 FABRICS OF NOIL SILK		2042		1767
500720 OTH FAB CON>80% WT OF SILK	148792	915209	58438	533720
511111 WOVEN FABRICS CARDED WOOL,85%		127315		44596
511119 OTH WOVEN FABRICS CARDED WOOL		13824		20927
511120 OTH MIXED MAN-MADE FILAMENTS	31	79	98	297
511130 OTH MIXED MAINLY/SOLELY M-MADE		222		
511190 OTH WOVEN FAB CARDED WOL/HAIR	3603	50945	209	12265
511211 WOVEN FAB.COMBED WOOL 85%/HAIR	1319	89202	335	6119
511219 OTH WOVEN FAB COMBED WOOL 85%>	1459	62071	944	7101
511220 OTH WOVEN FAB.COM.WOLL MIX.MMF		329		4295
511230 OTH WOV.FAB.COM.WOOL MIX.M/MSF		74344		9069
511290 OTH WOV.FAB.CARDE WOOL/FA-HAIR	147	11458	1245	2699
520790 OTHER,COTTON YARN PUT UP SALE	686	6480	76	5661
520811 WOV FAB COT WT<100G/SQM UNBLEA		215		
520812 WOV FAB COT WT>100G/SQM UNBLEA		18286		62
520819 OTHER WOVEN COTTON FAB UN-BLH	429	11315	124707	343680
520821 WOV FAB COT WT<100G/SQM BLEACH		3542		4631
520823 WOV FAB COT 3/4 THRD TWIL BLEC		345		
520829 OTH WOVEN FAB OF COTTON BLEACH		1932		3639
520831 WOV FAB COT WT 100G/SQM DYED		5601		14137
520832 WOV FAB COT WT>100G/SQM DYED		59880		
520839 OTH COTON WOV FAB<2000/SQM DYE	5703	21844	3997	113171
520841 WOV FAB COT WT 100G/SQM COLOUR		5409	266	2208
520842 COTON WOV FAB WT>100G/SQM COLO	4166	143315	3575	36170
520843 COTTON WOV FAB 3/4 THREAD TWIL		894		
520849 OTH WOV FAB WT 200G/SQM	3587	21021	567	11535
520851 COTON WOV FAB 100G/SQM PRINTED	243347	618479	214851	1016176
520852 COTON WOV FAB>100G/SQM PRINTED	3792	25266	64	2199
520859 OTH COT WOV FAB 200G/SQM PRINT	921	23886	608	28632
520911 WOV FAB COT WT>200G/SQM UNBLAC	57	86	7411	7411
520919 OTH COT WOV FAB>200G/SQM UNBLE		1190		1391
520921 COTTON WOV FAB BLEACH>200G/SQM	59140	125391	3085	11179
520929 OTH COT WOV FAB BLE W>200G/SQM	123	1082	42	1797
520931 COTTON WOV FAB DYED>200G/SQM	91	3451	59	9255
520932 COTTON WOV FAB DYED 3-4 THREAD	299	884	1750	41834
520939 OTH COT WOV FAB DYED>200G/SQM	12115	81983	8623	12354

Contd.

10.11 Imports by Economic Categories (Detail)

(In Thousand Rupees)

ITEMS	FEBRUARY, 2015	FROM JULY, 2014	FEBRUARY, 2014	FROM JULY, 2013
520941 COT WOV FAB>200G/SQM 85% COT		3646		
520942 COTTON WOV FAB DENIM>200G/SQM	39126	314164	40512	248259
520943 WOV FAB 3-4-THREAD TWILL>200G		81		25959
520949 OTH WOV FAB CONT 85% COT/YARN		1711		294
520951 COTTON WOV FAB PRINTED>200GSQM		176		5
520952 WOV FAB 3-4-THREAD TWILL PRINT		63		12547
520959 OTH WOV FAB PRINTED>200G/SQM	947	38040	11669	47401
521011 COT W-FAB MIX MMF W200G/SQMUNB		79	59	14842
521019 OTH W-FAB COT MIX MF200GSQM UB		745	109	1217
521021 W-FAB COT MIX-MMF WT 200G/SQM				15331
521029 OTH W-FAB COT 85%,MMF 200G-BL		43		316
521031 COT WOV FAB MX-MMF200G/SQM DYE		7397	166	885
521032 W-FAB3/4THR MX-MMW 200G/MW DYE	5983	13103		10350
521039 OTH W-FAD COTMX MF W200G/SQMDY	3120	7856	43753	228230
521041 W-FAB COT MX-MMF 200G/SQM		1500	3948	6415
521049 OTH W-FAB COT MX-MMF W200G/SQM		329	2537	11731
521051 W-FAB COT MIX,MF W200G/SQM PRI		3036		7564
521059 OTH W-FAB COT,MMF W 200G PRINT	36238	86897	483521	4020535
521111 COT W-FAB,MX MF W>200G/SQM UNB				50510
521119 OTH W-FABCOT,MF W>200G/SQM UNB	7172	83533	399190	4191763
521120 W-FAB COT WT<85% MIX MMF-BLEA		3536		165
521131 WW-FAB COT,MMF W>200G/SQM DYED				16412
521132 WOV FAB 3-4THREAD MIX>200GDYED		10508	3854	18046
521139 OTH W-FAB COT,MMF W>200G DYED	345	10604	195	1688
521142 W-FAB COT DENM,MX MFW>200G/SQM	1365	123870	24784	150442
521149 OTH W-FB COT CLO YRN MMF>200G	19	3323		6080
521152 WOV FAB 3-4THRD MMF-W>200GPRNT				2179
521159 OTH W-FAB COT,MF,W>200G/SQM PR	3568	6219		78665
521211 OTH COT W-FAB UN-BL W 200G/SQM		83		4019
521213 OTH COT W-FAB DYED W 200G/SQM	728	5780	1752	5871
521215 OTH W-FAB COT PRNTD W 200G/SQM				1823
521222 OTH COT WOV FAB BLEAC>200G/SQM		6095		
521223 OTH COT WOV FAB DYED>200G/SQM	3068	7758	4080	11567
530890 OTH, YARN OF OTH VEG TEX FIBRE			59	59
530911 UN-BLE/BLE FAB CON>85%WT FLX		2192		
530919 OTH WOV FAB OF FLAX 85%OR MORE	22444	25104		32583
530929 OTH WOV FAB OF FLAX<85% BY WT		2987	63	3099
531090 WOV FAB OF JUTE OR OTH TEX FIB			378	2122
540600 M-MADE FILAMENT YARN RETAIL-SL		85		
540710 WOV FAB HI-TENACI YRN NYLON PO	2566	121858	1144	159975
540720 WOV FAB OBTAIN FROM STRIP,LIKE	13417	180622	16011	177812
540730 FAB PARALLEL SYNTH FILAMENT			3069	29945
540741 FAB 85% OR MORE NYLON FILMENT	889	11836		52438
540742 OTH FAB 85% OR MORE DYED	131267	806473	129864	1184786
540743 OTH W.FAB NYL FLAMT WT>85% DYE		28320	4385	15698
540744 OTH W.FAB FILA DIF COL NYL>85%	7531	37114	1115	10850
540751 OTH W.FAB TEXTURED POLY U-BLEA	107086	924379	101057	533426
540752 OTH W.FAB TEXTUR POLY DYED 85%	771664	4312876	598746	2782606
540753 OTH W.FAB DIF COL TEXTUR POLYS		11142		898
540754 OTH FAB TEXT POLY FIL PRINTED	28496	151093	11670	126313
540761 OTH FAB,NON-TEXT POLY FILAMENT	104664	731090	62202	261818
540769 OTH FAB POLY FIL TEXTILE MAT	23057	146968	13375	141116

Contd.

10.11 Imports by Economic Categories (Detail)

(In Thousand Rupees)

ITEMS	FEBRUARY, 2015	FROM JULY, 2014	FEBRUARY, 2014	FROM JULY, 2013
540771 OTH WOV FAB SYNTH FIL BL/UN-BL		7757		10340
540772 OTH WOV FAB SYNTH FIL DYED 85%	296	9989		7627
540773 OTH W.FAB DIF COL SYN FILA PRI	820	6359		
540774 OTH WOV FAB SYNTH FIL PRINTED		2205	120	120
540781 OTH W.FAB SYN MIX COT BL/UN-BE		1585		
540782 OTH WOV FAB MIXED COTTON DYED	2344	45041	280	7701
540783 OTH FAB SYN TEXMAT COLOR DYED		242		5462
540784 OTH FAB SYN TEX SQM MATERUAK	7103	78064	3013	25330
540791 OTH WOV FAB SYN F/L BL/UN-BL		113		
540792 OTH WOV FAB SYN F/L NS DYED	840	12044	2372	7101
540793 OTH WOV FAB SYN F/L NES COLOUR		21296		7302
540794 OTH WOV FAB SYN FIL NES PRINT	2717	83100	5137	27002
540810 W.FAB HIGH TENCITY YRN VIS,RAY	1260	38893		200
540821 OTH WOV FAB ART. FIL BL/UN-BL	2418	12689	2594	3488
540822 OTH WOV FAB ART. FIL DYED	157	3102		177
540823 OTH WOV FAB DIFFERENT COLOUR	3411	5108	9657	13037
540824 OTH WOV FAB ART. FIL PRINTED				508
540832 OTH WOV FAB ART. FIL YARN DYED		632		
540833 OTH WOV FAB ART.FIL YARN COLOR				656
551130 YARN ART STAPLE FIB FOR R/SALE				137
551211 WOV FAB OF SYN STAPLE FIBRE	8000	34509		8854
551219 OTH WOV FAB OF SYN STAPLE FIB	8325	121794	43676	109481
551229 O/W-FEB ACR STA FIB>85%WT ACRY	880	5021		2181
551291 WOV FAB SYN STAP FIB BL/UN-BL		441		
551299 FAB WOV SYN FIB>85%BY WT SYNTH		1529		880
551311 W.FAB SYN STA FIB MX COT 170G		33276		34650
551312 W.FAB SYN STA FIB MX COT314THR				121
551321 W-FAB SYN STA FIB MX COT DYED	11797	27238		30438
551323 POLYS,COT,STAP FIB<170G DYED		156	2739	8202
551329 OTH FAB SYN STAP FINRE DYED		2585	287	64131
551331 WOV FAB SYN STAP FIB COLOUR YR	3263	22725	5627	22231
551339 OTH WOV FAB STAP FIB<170G/SQM		517	1391	2649
551341 WOV FAB POLY STAP FIB PRINTED		1062		69
551349 O/W-FAB SYN STAP FIB MIX COTON		595	4218	6575
551412 W.FAB POLY STA FIB3-4 THRD>170			3331	3331
551421 W-F POLY STAP FIB<85% DYED	4191	5821		14703
551422 W-F POLY STAP FIB 3/4THRD DYED	2856	9510	4922	33741
551423 OTH FAB POLY FIB MIX COT DYED		886		5639
551429 OTH FAB<85% MIX COT SYN FIB	8845	10365	343	2372
551430 WOV FAB SYN YARN DIFF COLO DYE	338	1813	1458	2225
551441 W-F SYN FIB<85% MIX COT PRINT		2564		2201
551442 W-F POL FIB MIX COT 3-4T PRINT			84811	679025
551443 O/W-FAB POL FIB MIX COT PRINT	1302	2034		474
551449 O/W-FAB SYN MIX COT>170G PRINT		13147		9993
551511 O/W.FAB POLYS FIB MX VISCO RAY	1152	49037	3733	81324
551512 O/W.FAB POLY FIB MIX M-MAD FIB		231		54
551513 O/W FAB POLY FIB MIX WOL/F-HAI	15376	177150		56859
551519 O/W FAB POLY STAP FIB MIX O/FI	1496	7110		6737
551521 O/W FAB ARCYL FIB MIXED O/FIB		1370		22617
551522 O/W FAB ARCYL FIB MIX WOOL		4359	646	1587
551529 O/W FAB ARCYLIC FIB MIX OT/FIB	6761	98634	427	57064
551599 O/W FAB SYN MIX OTH FIBRE N.S		10	15	322

Contd.

10.11 Imports by Economic Categories (Detail)

(In Thousand Rupees)

ITEMS	FEBRUARY, 2015	FROM JULY, 2014	FEBRUARY, 2014	FROM JULY, 2013
551611 W-FAB ARTI FIB 85%>BL/UN-BLEA		46687		452
551612 W-FAB ARTI >85% BY WEIGH,DEYED	307852	3191598	2048	27601
551614 W-FAB ARTI FIB>85% WT PRINTED	141183	2298007		34283
551621 W-FAB ART FIB<85%WT MM.FILAM		12906		62
551622 W-FAB ART FIB<85% WT MM-F DYED		307		21
551623 W-FAB ART FIB<85%WT D-COL,MM-F		14435		
551624 W-FAB ART FIB<85%WT MM-F PRINT		4439		5936
551632 W-FAB ART FIB<85%WT,WOL/HAI DY		2275		
551634 W-FAB ART FIB<85% WT,WOL/HA PR		409		
551641 W-FAB ART FIB<85%WT COT UNBL/B				2890
551642 W-FAB ART FIB<85%WT MX COT DYE			71	123
551644 W-FAB ART FIB<85% WT MIC PRINT		31	68	68
551692 W-FAB ART FIB<85%WT MIX O/F DY		8572		1120
551693 W-FAB ART FIB<85%WT D-COL,O/FI		4280		
560130 TEXTILE FLOCK,DUST & MILL NEPS	375	56084	14855	41779
560210 NEEDLELOOM FELT STICH-BOND FIB	6159	91293	6426	50547
560221 FELTS OF WOOL/HAIR,NOT COATED		839	144	490
560229 FELTS OTH TEXT MATE, NOT COATD	71	344	1327	1446
560500 METALLISED YARN,TEXTILE YARN	228972	1487931	132399	817448
560900 ARTICLES OF YARN,STRIP ROPE	56	23846		3302
570110 CARPT/OTH TEX FLOR COVER KNOTD	10316	156991	21361	137215
570190 CARPETS,KNOT OF OTH TEX MATERL	93	2246	274	737
570210 KECEM,SCHUMACKS,KARAMAE.ETC.	908	7455	757	5262
570231 CARPETS F/COV.PILE CONS,M/MADE				2252
570232 CARPET F/COV.P/LONS NOT TEXMAT		793	22	704
570239 CARPETS ECT.AOT.MADE O/TEX MAT		230		1269
570241 CARPET ETC.P/CONS.WOOL WOV.M/M		39644	999	4736
570242 CARPETS OTH.P/CONS.M/M/TEXT.	11149	161923	19160	111506
570249 CARPETS ETC.MADE OTH.TEX MATEL	35	1195		
570299 OTH CARPETS ETC.MADE O/TEX/MAT		392	19	113
570310 CARPET ETC WOOL/FINE ANIM HAIR		54		29
570320 CARPETS/TUFTED OF NYLON/POLYA	16928	106992	6968	122676
570330 CARPETS ETC.TUFT MAN/M TEX MAT	34379	272569	16295	218809
570390 CARPET/TUFT CARS/VEH O-TEX MAT	705	2882		3136
570410 TILES, < 0.3 SQM AREA.		6399		4818
570490 OTH CARPETS ETC.FELT N/TUFTED	56191	389024	84223	406670
570500 OTH CARPETS&OTH FLOOR COVERING		6990	234	5206
580110 WOV.PILE FAB.CHENILLE FAB.WOOL				65
580122 CUT CORDUROY, OF COTTON		5080		27615
580123 OTH WEFT PILE FAB.OF COTTON.				137
580126 CHENILLE FABRICS, OF COTTON		8034		14086
580127 WARP PILE FABRICS OF COTTON	2449	2449		1994
580131 UNCUT WEFT PILE FAB.M-MADE FIB				
580132 CUT CORDUROY, MAN-MADE FIBRES.		265		
580133 OTH WEFT PILE FAB.M/MADE FIBRE		54		
580136 CHENILLE FAB. MAN-MADE FIBRES.	126	10303		37515
580137 WARP PILE FABRICS OF COTTON	2680	4719	2475	9571
580190 OTH PILE&CHENILLE FAB.TEX.MAT	37075	243442	10154	71624
580211 TERRY TOWEL&S/WOVEN TEYFAB.UBL		4		27
580219 OTH TERRY TOWEL/FABRICS,OF COT		3003		504
580220 TERRY TOWEL/FABRICS, TEX.MAT	2856	3716	4884	14160
580230 OTH TUFTED TEXTILE FABRIC				170

Contd.

10.11 Imports by Economic Categories (Detail)

(In Thousand Rupees)

ITEMS	FEBRUARY, 2015	FROM JULY, 2014	FEBRUARY, 2014	FROM JULY, 2013
580410 TULLES AND OTHER NET FABRICS	84	11473	3835	7522
580421 LACE MACHINE MADE,M-MADE FIBRE	6815	46006	1044	6572
580429 OTH,LACE MACHINE MADE,OTH MAT.	16042	148319	5079	46524
580430 LACE HAND MADE	322	10689	4634	12710
580610 WOV.PILE FAB.& CHENILLE FABRIC		1573	204	5518
580620 OTH WOV. FAB. ELASTOMERIC YARN	38673	231721	25416	275222
580631 OTH NARROW WOV FAB, OF COTTON.	130	1661	2374	6233
580632 OTH NARROW WOV FAB,M/MADE FIB.	20510	326143	33728	277863
580639 OTH,NARROW WOV.FAB,TEX.MAT	163	115150	43047	210999
580640 OTH FABRICS,WARP W/OUT WEFTASM				18555
580710 LABEL,BADGES ETC.TEXTMAT,N/EMB	81605	710282	73452	736290
580790 OTH,LABELS,BADGES&ART.TEX/MAT	36660	636240	144022	1116431
580810 BRAIDS IN THE PIECE		7	106	2160
580890 OTH,ORNAMENTAL TRIM,TASSEL ETC	6334	40113	5237	38021
580900 WOV FAB.OF METAL TAREAD/YARN.		217		31
581010 EMBROIDERY W/OUT VISIBLE GROND		65		68
581091 OTHER EMBROIDERY,OF COTTON		922		2136
581092 OTH EMBROIDERY,M-MADE FIBRES		1188		161
590190 OTH TRACING CLOTH,BUCKRAM ETC.	49951	316948	37835	184884
590210 TYRE CORD FAB HIT.YARN NYLPLMD	97630	938533	105911	969581
590220 TYRE CORD FAB H/T YARN POLYSTR	35574	199355	22799	184137
590390 OTH,TEX FAB IMP,LAM, PLASTIC.	74520	542129	96112	434962
590410 LINOLEUM		1287		
590800 TEX WICKS,WOVEN,LAMP,LIGHTERS	145	1078	18	2683
590900 TEX HOUSE PIPING/TEX TUBING.	3808	58201	2639	33764
591190 OTH, TEX PRODUCTS/ ARTICLES,	18607	189349	27220	173358
600110 LONG PILE, FABRICS	3906	24244	32	34241
600121 LOOPED PILE FABRICS,COTTON	301	635		858
600122 LOOPED PILE FAB,MAN-MADE FIBRE	1586	29966	2478	14663
600129 LOOPED PILE FAB,OTH TEX MAT.	11530	40500	10164	148813
600191 OTH PILE FAB,KNIT/CROCH,OF COT		8135		506
600192 OTH PILE FAB,KNIT/CROCH,M-MADE	447837	3705629	212849	1949212
600199 OTH PILE FAB,KNIT/CROCH,O/TXTM	1389	59580	1125	18146
600240 KNIT CROCH FAB<30CM,ELASTOME5%		1134		5908
600290 OTH,KNIT/CROC FAB<30CM,ELAST5%	1772	15061	2777	9068
600310 KNIT/CRO FAB WOL/HAIR WD!>30CM		12		117
600330 KNIT/CRO SYN-FIBRE WD !>30CM		3382		
600340 KNIT/CRO ART-FIBRE WD !>30CM				86
600390 OTH KNIT/CRO FAB WD !>30CM	1827	2507	2649	3243
600410 KNIT/CRO FAB WD>30CM ELASTYR5%	14839	71457	9091	75971
600490 OTH KNIT/CRO FAB WD>30CM ELAST		17971	3283	15329
600522 WRAP KNIT FAB OF COTTON DYED		2130	23	5876
600523 WRAP KNIT FAB OF DIFFCLUR YRN				731
600531 WRAP KNIT FAB SYN.FIB UNBL/BLE	9222	18416	50778	113665
600532 WRAP KNIT FAB SYN.FIBRE DYED	109253	571945	29742	207767
600533 WRAP KNIT FAB SYN.FIB DIF COLO		5375	3876	11596
600534 WRAP KNIT FAB SYN.FIB PRINTED		24745		
600542 WRAP KNIT FAB ART FIB DYED	671	3692	2677	9267
600590 WRAP KNIT FAB O/TH H-6001-6004	7457	50221	478	9653
600610 OTH KNIT/CRO FAB OF WOOL/HAIR		94		
600621 OTH KNIT/CRO FAB COT UNBLE/BLE				1138
600622 OTH KNIT/CRO FAB COTTON DYED		60	675	760

Contd.

10.11 Imports by Economic Categories (Detail)

(In Thousand Rupees)

ITEMS	FEBRUARY, 2015	FROM JULY, 2014	FEBRUARY, 2014	FROM JULY, 2013
600623 OTH KNIT/CRO FAB COTON COLOR		10683		
600624 OTH KNIT/CRO FAB COTON PRINTED	231	733	42	60
600631 OTH KNIT/CRO FAB SYN.FIB UNB/B	155	1913		
600632 OTH KNIT/CRO FAB SYN.FIB DYED	190518	885577	194351	777166
600633 OTH KNIT/CRO FAB SYN.FIB COLOR	3013	10532		5034
600634 OTH KNIT/CRO FAB SYN.FIB PRINT	4594	20623	6114	55915
600642 OTH KNIT/CRO FAB ART FIB DYED		97	1382	6738
600644 OTH KNIT/CRO FAB ART FIB PRINT		39	442	3234
600690 OTH KNITTED CROACHED FABRICS	14518	172855	55390	176665
610120 MEN/BOYS OVERCOAT/SIM ARTICLE	1081	4852		255
610130 MEN/BOYS WIND JACKET/SIM ART.	61	227		1279
610190 OVERCOAT ETC.MEN OTH TEX KNIT.	2446	32605	1247	17853
610210 APPAREL/CLOTH/ACCESSORIES,WOOL		642		44
610220 APPAREL/CLOTH ACCES,OF COTTON,	19	75	13	144
610230 APPAREL/CLOTH ACCES,M-MADE FIB		94		
610290 APPAREL/CLOTH OF TEX MATEL,	984	3713	421	3404
610310 SUITS MEN'S/ BOYS KNITTED/CROC	1677	13604	1181	18147
610322 MEN/BOYS,ENSEMBLE,COTTON,KN/CR		295		1265
610329 MEN/BOYS,ENSEMBLE OTH TEX MAT,	446	5836	612	1188
610331 JACKET/BLAZER MEN/BOY,WOOL F/H		99		
610332 JACKET/BLAZER MEN/BOY COT/KNYI		2381		577
610333 JACKET/BLAZER MEN/BOYS SYN FIB		390		4232
610339 JACKET/BLAZER MEN/BOYS OTH TEX	2745	18092		8090
610342 TROUSERS,ETC.MEN/BOYS COT/KNIT		1598		1867
610343 TROUSERS, ETC.MEN/BOYS SYN FIB	43	671	32	37
610349 TROUSERS,ETC.MEN/BOYS TEX MAT	569	5255	2243	5386
610413 WOMEN/GIRLS,SUITS SYN FIBLE.		8		
610419 WOMEN/GIRLS,SUITS OTH TEX MAT	75	683	66	4290
610422 WOMEN/GIRLS,ENSUMBLE,COTT/KNIT		101		180
610423 ENSEMBLES W/GRIL SYN KNIT/CROC		25940		259
610429 WOMEN/GIRLS ENSEMBLE,TEX MAT		926		46
610432 JACKET/BLAZER W/GIRL COT KN/CR	186	1430	57	1476
610433 JACKE/BLAZER W/GIRL SYN KN/CR	4183	4324	64	105
610439 JACKE/BLAZ W/GIRL OTH TEX K/CR		9021	391	2225
610442 DRESSES W/GIRL COTTON KNIT/CRO		719	19	2739
610443 DRESSES W/GIRL SYN FIB KNIT/CR		38		
610444 DRESSES W/GIRL ARTFIB KNIT/CR				143
610449 DRES W/GIRL OTH TEX MAT KNT/CR		13		742
610451 SKIRTS/D-S W/GIRL WOOL/HAIR KN				38
610452 SKIRTS/D-S W/GIRL COT KNIT/CRO	556	742		124
610453 SKIRTS/D-S W/GIRL SYN KNIT/CRO				120
610459 SKIRTS/D-S W/GIRL OTH TEX K/CR		449	71	183
610462 TROUSERS ETC OF COTTON KN/CRO		608		2436
610463 TROUSES ETC OF SYN FIB KNITED		2124		175
610469 TROUSERS ETC OF OTH TEX MAT KN	323	4507	391	3488
610510 MEN/BOYS SHIRTS COTTON KNI/CRO	2947	21136	4579	35097
610520 MEN/BOYS SHIRTS M-MAD FIB K/CR	1621	9319	1460	6393
610590 MEN/BOYS SHIRTS O/TEXTILE K/CR	21544	134667	20579	103404
610610 W/GIRL SHIR/BLOUSES COT KN/CRO	1262	15224	729	18044
610620 W/GIRL SHIR/BLO M/MADE FIB K/C		2447	35	7955
610690 W/GIRL SHIR/BLOU OTH TEXMATK/C	223	4961	388	9953
610711 UNDERPANTS ETC M/BOY COT KN/CR	1469	10605	731	8597

Contd.

10.11 Imports by Economic Categories (Detail)

(In Thousand Rupees)

ITEMS	FEBRUARY, 2015	FROM JULY, 2014	FEBRUARY, 2014	FROM JULY, 2013
610712 UNDERPANT ETC M/BOYS M/MAD FIB		399	106	129
610719 UNDERPANT ETC M/BOYS OTH T/MAT	32	924	233	2701
610721 NIGHTSHIRTS&PYJAMAS OF COTTON		1855	378	7228
610722 NIGHTSHIRTS&PYJAMAS M/MADE FIB	21	167		697
610729 NIGHTSHIRT/PYJAMAS OTH TEX MAT	71	1618	77	878
610791 BATHROBES ETC OF COTTON M/BOYS		98		158
610799 BATHROBE ETC OF OTH TEX KN/CRO	16	340		356
610811 WO/GIRL SLIP, PETTICOAT KNIT/CR	129	874	326	639
610819 SLIP PETTICOAT OTH TEX MATERIA		25		1546
610821 W/GIRL BRIE/PANTIES COT KN/CR		5427	19	1813
610822 W/GIRL BRIEF/PANTIES M/MAD FIB	113	2661		1328
610829 W/GIRL BRIEF/PANTIES OTH T/MAT		774		280
610831 W/GIRL N-DRES/PAJAMA COT KN/CR		2107	271	1056
610832 W/GIRL N-DRESS/PAYJAMS M/M FIB		53		43
610839 W/GIRL N-DRESS/PAJAMAS TEX MAT	98	4532	147	1296
610891 BATHROBE W/GRL COTTON KNIT/CRO	56	2329		195
610892 BATHROBE W/GRL MAN-MADE KN/CRO	139	2148		2
610899 BATHROBE W/GRL OTH TEX KNI/CRO		1619	132	219
610910 T-SHIRT,SINGLET,VEST COT K/CR	31181	276484	21749	128834
610990 T/SHIRT,OTH TXT KN/CR	22159	185196	25388	189213
611011 JERSEY,PULOVER,CARDIGAN,WOLLEN	27	23541		10779
611012 JERSEY,ETC. WOOL, KASHMIR GOAT		3		
611019 OTH JERSEY PULOVER ETC.WOOLEN	244	2122		6163
611020 JERSEY, PULOVER ETC.OF COT K/C	228	37655	424	36308
611030 JERSEY, PULOVER M/MADE FIB K/C		116755		187657
611090 JERSEY,ETC. OTH TEXT. MATERIAL	10455	221819	8464	196075
611120 BABY GARMENT OF COTTON KNIT/CR	11035	61143	6160	45555
611130 BABY GARMENT OF SYN FIB KNI/CR	3848	18418	3051	35265
611190 BABY GARMENT OF OTH TEX KNI/CR	70996	360606	49105	338009
611211 TRACK SUITS COTTON KNIT/CROCH		96		18
611212 TRACK SUITS SYB FIB KNIT/CROCH		514	204	585
611219 TRACK SUITS OTH TEX MAT KNI/CR	175	1186		1338
611231 MEN/BOYS SWIMWEAR SYN FIB K/CR				338
611239 MEN/BOYS SWIMWEAR OTH TEX K/CR	434	2419		
611241 WOM/GIRL SWIMWEAR SYN FIB K/CR		537	272	341
611249 WOM/GIRL SWIMWEAR OTH TEX K/CR		53	26	76
611300 GARMENT MADE UP KNIT/CROCH FAB		423		944
611420 OTH GARMENT COTTON KNIT/CROCH	191	1442	58	3061
611430 OTH GARMENT MAN-MADE FIB KN/CR		290	861	1571
611490 OTH GARMENT,OTH TEX MAT KN/CRO	4948	41883	2160	30928
611510 GRADUATE COMPRESS HOSIERY	2036	161236	2011	69173
611521 OTHER PANTY HOSE AND TIGHTS	12	1299	1614	2729
611522 O-PANTY HOSE&TIGHTS S-FIB>67DX			15	39
611529 O-PANTY HOSE OTH-TEXTILE MATE	2283	21457	52	13499
611530 OTH-W-MEN FULL/KNEE LENG HOSIE	6910	30729	2564	23777
611594 OTH HOSIERY WOOL/FINE ANI HAIR				1875
611595 OTH HOSIERY OF COTTON	611	5537	385	23981
611596 OTH HOSIERY OF SYNTHETIC FIBRE		505		347
611599 OTH HOSIERY OF OTH TEX MATERIL	589	5590	244	6829
611610 GLOV,MITTEN,ETC PCAS/RUBER K/C	441	4905	15335	57706
611691 GLOVE,MITTN,MIT KN/CR WOL/HAIR		11		98
611692 GLOVE,MITTENS ETC KN/CROC COTT	149	1004	83	594

Contd.

10.11 Imports by Economic Categories (Detail)

(In Thousand Rupees)

ITEMS	FEBRUARY, 2015	FROM JULY, 2014	FEBRUARY, 2014	FROM JULY, 2013
611693 GLOVE,MITTENS ETC KNIT SYN FIB	351	2164	57430	271401
611699 GLOVE,MITTENS ETC KNIT TEX MAT	46	8355	573	31131
611710 SHAWL,SCARVE,MUFFLER,VEILS ETC	6230	51819	1323	37143
611780 OTH MADE UP CLOTHING ACCESRIES	1865	6777	744	4945
611790 PARTS OF GARMENT OR CLOTH ACSS	86	2910	789	10891
620111 MEN/BOYS OVERCOAT WOOL NOTKNIT		493		559
620112 MEN/BOYS OVERCOAT COT NOT KN/C	76	602	37	634
620113 OVERCOAT MAN-MADE FIB NOT KNIT		99		552
620119 OVERCOAT SIM ART OTH TEX MATER	143	60476	16086	25244
620191 OTH OUTER GARMENT WOOL MEN/BOY		1150		
620192 OTH OUTER GARMENT COT MEN/BOYS		3859		4803
620193 OTH OUTER GAR M/MADE FIB M/BOY	258	12819		31816
620199 OTH OUTER GAR OTH TEX MAT M/BY	928	8416	125	6098
620212 OVERCOAT ETC W/GRL COT N/KNIT	491	2669	37	576
620213 OVERCOAT ETC W/GRL M/MAD N/KNIT		7704		1191
620219 OVERCOAT ETC W/GRL O/TEX N/KNIT	803	16899		2589
620292 SKI/JACKET W/GRL COT NOT KNIT		953		556
620293 SKI/JACKET W/GRL M/MADE N/KNIT		1103		796
620299 SKI/JACKET W/GRL TEX MAT N/KNIT	288	5984	121	3560
620311 SUIT MEN/BOYS OF WOOD NOT KNIT	2393	9977		2213
620312 SUIT MEN/BOYS SYN FIB NOT KNIT		652		26
620319 SUIT MEN/BOYS TEX MAT NOT KNIT	3351	75284	2208	90791
620322 ENSEMBLE MEN/BOY COT NOT KNIT	4498	6716	1884	10071
620323 ENSEMBLE MEN/BOY SYN FIB N/KNIT		937		424
620329 ENSEMBLE MEN/BOY OTH TEX N/KNIT	63	11219	34	13438
620331 JACKET ETC MEN/BOY WOOL N/KNIT		2428		
620332 JACKET ETC MEN/BOY COT N/KNIT		3189	312	3853
620333 JACKET ETC MEN/BOY SYN FIB N/K	191	6000		7321
620339 JACKET ETC MEN/BOY OTH TEX N/K	714	254462	734	132948
620341 TROUSER,BIB,BRES ETC WOL M/BOY	1632	12361	3987	21800
620342 OTH TROU BIB M/BOY COTT N/KNIT	5038	47220	5332	82331
620343 OTH TROU BIB M/BOY SYN N/KNIT	352	8754	339	6013
620349 OTH TROU BIB M/BOY TEXT N/KNIT	35553	234179	33425	263408
620411 SUIT WOMEN/GRL OF WOOL N/KNIT		8		4
620412 SUIT WOMEN/GRL OF COT N/KNIT		945		540
620413 SUIT WOMEN/GRL OF SYN N/K	35	49		
620419 SUIT WOMEN/GRL OF TEX MAT N/K	433	5299	761	1970
620422 ENSEMBLE WOMEN OF COT N/KNIT		44		
620429 ENSEMBLE WOMEN OF TEX FIB N/K		385	124	247
620431 JACKET W/GRL OF WOOL NOT/KNIT				13
620432 JACKET W/GRL OF COT N/KNIT		1422		562
620433 JACKET W/GRL OF SYN FIB N/KNIT		14893	1364	35076
620439 JACKET W/GRL OF TEX MAT N/KNIT	128	5329	398	10049
620442 DRESSES W/GRL COTTON NOT KNIT	823	20695	2083	9056
620443 DRESSES W/GRL SYN FIB NOT KNIT		150	89	5327
620444 DRESSES W/GRL ART FIB NOT KNIT		14633		633
620449 DRESSES W/GRL TEX FIB NOT KNIT		82411	178	3080
620452 SKIRTS W/GRL COTTON NOT KNIT	70	1264	227	1862
620453 SKIRTS W/GRL SYN FIB NOT KNIT		6255		131
620459 SKIRTS W/GRL TEX FIB NOT/KN/CR		266		400
620461 TROUSER W/GRL WOOL NOT KNIT/CR				604
620462 TROUSER W/GRL COTTON NOT KNIT	1809	30142	1274	17774

Contd.

10.11 Imports by Economic Categories (Detail)

(In Thousand Rupees)

ITEMS	FEBRUARY, 2015	FROM JULY, 2014	FEBRUARY, 2014	FROM JULY, 2013
620463 TROUSER W/GRL SYN FIB NOT KNIT		25		128
620469 TROUSER W/GRL TEX MAT NOT KNIT	1873	21067	1703	16841
620520 SHIRTS MEN/BOYS OF COT N/KNIT	5730	54556	5609	36299
620530 SHIRTS MEN/BOYS OF M/MAD N/KNIT	133	3660	1953	7000
620590 SHIRTS MEN/BOYS OF TEX MAT N/K	7446	28467	5782	26183
620610 BLOUSES W/GRL SILK NOT KNITTED			232	288
620620 BLOUSES W/GRL WOOL NOT KNITTED				68
620630 BLOUSES W/GRL COT NOT KNITTED	1754	10631	1398	9263
620640 BLOUSES W/GRL M/MADE NOT KNIT	362	7469	440	2281
620690 BLOUSES W/GRL TEX MAT NOT KNIT	1111	10968	966	6104
620711 UNEDERPANT ETC MEN/BOY COTTON	650	2643	1369	6151
620719 UNDERPANTS ETC MEN TEX MAT NK	94	2527	74	3590
620721 NIGHTSHIRT/PYJAMA MEN COT N/K		251		50
620729 NIGHTSHIRT/PYJAMA MEN T/MAT NK	2611	9028	3311	16864
620791 BATHROB ETC MEN COTTON N/KNIT		12	49	49
620799 BATHROB ETC MEN TEX MAT N/KNIT	727	4005	163	1812
620811 SLIPS/PETTICOAT W/GRL COT N/NK				19
620819 SLIPS/PETTICOAT W/GRL T/MAT NK	31	574	142	839
620821 NIGHTDRESS/PYJAMA WOMEN COT NK		2917		
620822 NIGHTDRESS/PYJAMA WOMEN M/M NK		839		625
620829 NIGHTDRESS/PYJAMA WOMEN T/M NK	5670	17024	588	7325
620891 BATHROB ETC W/GRL COTTON N/NK	232	746		517
620892 BATHROB ETC W/GRL M/MAD FIB NK		1911		78
620899 BATHROB ETC W/GRL TEX MAT N/NK	239	6190	1289	3669
620920 BABIES GARMENT ETC COT N/KNIT	137	7559	632	5354
620930 BABIE GAR&CLOTH SYN FIB N/KNIT	238	705		634
620990 BABIE GAR&CLOTH TEX MAT N/KNIT	98771	384126	83449	324507
621010 GAR MADE UP FAB H-56.02/56.03	457	6081	359	4016
621020 OTH GAR MEN/BOY H-6201-11,19		163		2495
621040 OTH MEN/BOYS MADE UP FAB	761	1925		1510
621050 OTH MEN WOMEN/GIRL FAB N/KNIT	550	1518		2601
621111 SWIMWEAR MEN/BOYS NOT KNITTED	53	1004	152	787
621112 SWIMWEAR WOM/GIRL NOT KNITTED				496
621120 SKI SUITS NOT KNIT/CROCHETED	73	97		47
621132 OTH GAR MEN/BOYS OF COTTON	1264	1553	2745	2896
621133 OTH GAR MEN/BOYS OF M/MADE FIB	510	2237	40	2047
621139 OTH GAR MEN/BOYS OF TEX MATERI	238	4055	61590	68872
621142 OTH GAR WOM/GIRL OF COTTON		1772		168
621143 OTH GAR WOM/GIRL OF M/MADE FIB		1218		2155
621149 OTH GAR WOM/GIRL OF TEX MATERI	870	5839	1024	1851
621210 BRASSIERES	49283	357833	29903	147165
621220 GIRDLES AND PANTY-GIRDLES	1716	9161	545	6515
621290 BRACES,SUSPENDERS,GARTER&PARTS	1463	24393	13328	31911
621320 HANDKERCHIEFS OF COTTON	3897	19447	1170	6089
621390 HANDKERCHIEFS OF OTH TEX MAT	5060	36657	469	10830
621410 SHAWLS,SCARVES ETC & LIKE SILK	121	1590		42
621420 SHAWLS,SCARVES ETC & LIKE WOOL		14771		1642
621430 SHAWL,SCARVE ETC&LIKE SYN FIB	88	14020	5719	10994
621440 SHAWL,SCARVE ETC&LIKE ART MAT		11240		8960
621490 SHAWLS OF OTH TEX MATERIALS	7396	115208	9838	43270
621510 TIES,BOW TIES&CRAVATS OF SILK	245	2537	420	5484
621520 TIES,BOW TIES&CRAVATS M/M FIB	130	1814	120	2224

Contd.

10.11 Imports by Economic Categories (Detail)

(In Thousand Rupees)

ITEMS	FEBRUARY, 2015	FROM JULY, 2014	FEBRUARY, 2014	FROM JULY, 2013
621590 TIES,BOW TIES&CRAVATS TEX MAT	291	6631	301	6523
621600 GLOVES, MITTENS AND MITTS.	56856	74524	212	28429
621710 MADE UP CLOTHING ACCESSORIES	8597	72060	22752	107506
630110 ELECTRIC BLANKETS	4	276	265	2881
630120 BLANKET/TRAVEL RUGS OF WOOL/H	698	6392		2549
630130 BLANKET/TRAVEL RUGS OF COTTON		284	56	1283
630140 BLANKET/TRAVEL RUGS OF SYN FIB	238426	2319288	169740	1905914
630190 BLANKET/TRAVEL RUGS OF TEX MAT	6312	97942	11644	92686
630210 BED LINEN,KNITTED/CROCHETED	10071	69999	5495	61632
630221 OTH BED LINEN,PRINTED,N/KNIT	4008	7017	153	5420
630222 OTH BED LINEN,PRINTED M/MADE		1009	144	576
630229 OTH BED LINEN,PRINTED MILL-MAD	79	1642		167
630231 OTH BED LINEN COTTON N/KNIT/CR	167	1121	1618	4747
630232 OTH BED LINEN OF MAN-MADE FIB		531		122
630239 BED LINEN OTH TEX MAT NOT KNIT	3395	22952	158	56178
630240 TABLE LINEN KNITTED/CROCHETED		305		240
630251 TABLE LINEN OF COTTON KNITTED		491	47	1654
630253 TABLE LINEN OF MAN-MADE FIBRES			107	107
630259 TABLE LINEN OF OTH TEX MATERIA		58		116
630260 TOILET & KITCHEN LINEN COTTON	676	6311	237	4705
630291 OTH TOILET/KITCHEN LINEN COTTN	377	1079		100
630293 TOILET/KITCHEN LINEN M/MAD FIB		79		320
630299 TOILET/KITCHEN LINEN TEX MAT	164	4094		807
630312 CURTAINS/BLINDS/VALANCE SYN FIB	203	565386	69	7736
630319 CURTAINS/BLINDS/VALANCE TEXMAT	44	896	31	1355
630391 OTH CURTAN,BLIND,VALANC OF COT	123	166		170
630392 OTH CURTAINS/VALANCE OF SYN FIB	7828	31159	1206	22647
630399 OTH CURTAINS/VALANCE OF TEXMAT	536	3923	309	3569
630411 BED-SPREADS KNITTED/CROCHETED	302	3599	182	1811
630419 BED-SPREADS, OTHERS	3838	4826	2076	5296
630491 OTH FURNISHING ARTICLES KNITED	6538	15171	9123	10937
630492 OTH FURNISHING ARTICLE COT KNT	49	50		23
630493 OTH FURNISHING ARTICLE SYN FIB	812	1207		1514
630499 OTH FURNISHING ARTICLES TEXMAT	12	244		12753
630510 SACK/BAGS OF JUTE OTH TEX FIB	18095	71502	30	3008
630520 SACKS AND BAGS OF COTTON		142	44	44
630532 SACK/BAGS MAN-MADE TEX MATERIL	119	52864	14940	257668
630533 SACK/BAGS OF POLYETHYLENE/PROP	20876	106287	27264	125210
630539 OTH SACK/BAGS MAN-MADE TEX MAT	28019	219057	26038	148704
630590 SACKS/BAGS OTH TEX MATERIAL	401	22500	278	17926
630612 TARPULINS,AWNINGS ETC SYN FIB	5470	118781	3558	124775
630619 TARPULINS,AWNINGS OF TEX MAT	15	3272		3399
630622 TENTS OF SYNTHETIC FIBRES	4508	48201	498	27471
630629 TENTS OF OTH TEX MATERIAL	1140	8927		29714
630630 SAILS OF OTH TEXTILE MATERIAL		56		56
630690 OTH CAMPING GOODS OTH TEX NAT	17071	19224	548	1381
630710 FLOOR/DISH/CLEANING CLOTH ETC	2931	21107	1459	13501
630720 LIFE-JACKETS AND LIFE-BELTS	1145	15475	2980	9666
630790 OTH MADE UP ARTICLE DRESS PTN	28196	184867	11634	146829
631090 USED&NEW RAGS,SCRAP ETC TEXMAT	1475	40757	4206	24070
640110 FOOTWEAR INCORPORATPROTE M-TOE		1233	90	2680
640192 OTH FOOTWEAR COVERING ANKLE		35		

Contd.

10.11 Imports by Economic Categories (Detail)

(In Thousand Rupees)

ITEMS	FEBRUARY, 2015	FROM JULY, 2014	FEBRUARY, 2014	FROM JULY, 2013
640199 OTH FOOTWEAR NES UPPER NOT FXD	154	4924	454	2462
640212 SPORTS FOOTWEAR,SKI-BOOT ETC		172		144
640219 OTH SPORTS F-WEAR SOLES RUB/PL	141	19888	16239	30597
640220 F-WEAR WITH UPPER STRAP ASSEMB	3939	16014		2067
640291 F/WEAR COV ANKLE SOLE/UPPERS	491	2794		
640299 OTH F/WEAR SOLE/UPPER RUB/PLAS	16677	87393	18659	134019
640312 SPORTS FOOTWEAR SKI/SNOWBOARD		1389		
640319 OTHER; SPORTS FOOTWEAR	52707	471478	69438	521025
640320 FOOTWEAR OUTER SOLE OF LEATHER	3002	94080	1926	74817
640340 OTH FOOTWEAR WITH METLTOE CAP	875	27849	2235	18777
640351 OTH FOOTWEAR SOLE COV ANKLE	3030	4840		493
640359 OTH FOOTWEAR OUTERSOLE LEATHE	2947	11576	265	3929
640391 OTH F-WEAR OUTERSOLE COMP LEA	7748	71701	1119	8819
640399 OTH F-WEAR O/S RUB, PLAS, LEA	64601	855341	46021	808430
640411 SPORTS FOOTWAR SHOES RUB/PLAS	35935	385357	27240	336908
640419 OTH FOOTWEAR OUTER SOLE RUB/PL	276133	2032277	132733	1158030
640420 FOOTWEAR OUTERSOLE COMP LEATHR	96	2255	80	17321
640510 FOOTWEAR UPPER/COMP LEATHER	200017	1901624	266137	1737607
640520 FOOTWEARS UPPER TEX MATERIAL	11387	78361	5266	47367
650200 HAT-SHAPE,PLAITE LINED N/TRIM		27		111
650400 HATS&OTH HEADGEAR PLAITED	10	2169	26695	31024
650500 OTH HATS AND HEADGEAR KNITTED	4721	17085	1493	7017
650610 SAFETY HEADGEAR	13255	180535	5517	170378
650691 OTH HEADGEAR RUBBER/PLASTICS	469	1515	252	882
650699 OTH HEADGEAR OF OTH MATIRIALS	985	5514	14738	23302
650700 HEADBAND LINING COVERHAT FOUN	1180	7951	283	4734
660110 GARDEN OR SIMILAR UMBRELLAS	3943	30537	3482	22646
660191 OTH UMB WITH TELESCOPIC SHAFT		118	49	101
660199 OTH UMBRELA/SUN UMBRELLAS	5664	61156	5761	41214
660200 WALKING STICKS SEAT STICKS	137	1291	954	1805
660320 UMBRELLA FRAMES INCL F/MOUNTED		710		1239
660390 OTH PATS/FITTING UMBRELLAS	8	355		185
670100 SKINS AND OTH PARTS OF BIRDS		7		
670210 ARTICLE MADE ARTIFICIAL FLOWER	2012	20679	6801	16073
670290 ARTIFICIAL FLOWER,FOLIAG O/MAT	14206	152907	16468	73360
670300 HUMAN HAIR DRESSED THINNED BLE		11		149
670411 COMPLETE WIG OF SYN.TEXT MAT.	116	145		94
670419 OTH BEARD, EYE BROW SYN.TEX MA	165	2787	134	813
670420 WIGS,BEARDS OF HUMAN HAIR	3	161		19
691090 OTH CERAMIC SINKS WASHBASIN PE	145	18685	1337	4334
691110 TABLEWARE & KITCHENWARE	173195	1238098	113352	772691
691190 OTH HOUSEHOLD ARTICLES OF PORN	33557	215894	15713	124437
691200 CERAMIC TABLEWEAR KITCHENWEAR	5158	64253	3471	17254
691310 STATUT ORNAMENT PORCELAIN CHI	317	1491	33	269
700992 FRAMED GLASS MIRRORS	7118	68160	3917	49691
701010 AMPOULES	21485	195056	11462	171287
701020 STOPPERS,LIDS AND OTH CLOSURES	4963	27018	283	16671
701190 OTHER, GLASS ENVELOPES	995	1927	100	978
701310 INDOOR D?COR OF GLASS CERAMICS	5227	62655	8818	42387
701322 STEMWARE DRIN GLA LEAD CRYSTAL		4		4
701328 OTH STEMWARE DRINKING GLASS	2008	25008	3104	6959
701333 O-DRINKING GLASS LEAD CRYSTAL		362		

Contd.

10.11 Imports by Economic Categories (Detail)

(In Thousand Rupees)

ITEMS	FEBRUARY, 2015	FROM JULY, 2014	FEBRUARY, 2014	FROM JULY, 2013
701337 OTH DRINKING GLASS O/T GL-CEMI	5203	52156	5224	18791
701341 G-WARE TABLE,KICH LEAD CRYSTAL		145		
701342 G-WARE LINEAR C-EXPENSION-5x10		1048	115	205
701349 O-GL-WARE L-C-EX=5x10 T,0-300C	34906	412120	54876	262278
701391 OTH GLASS-WARE OF LEAD CRYSTAL		4183	41	707
701590 OTH CLOCK/WATCH/NON-CORRETVE	130	1280		913
701690 OTH PAVING BLOCKS/SLABS/BRICKS	214	8143	1445	8267
701710 LAB HYG/PHAR GL-WARE W/N GRADU	5096	35001	2106	29525
701720 LAB HYG/PHAR GLASSWARE L/C=10K	163	4664	228	2460
701790 OTH LAB GLASSWARE ETC N.S.	9038	61444	7913	58847
701810 GLASS BEADS, S/PERAL/PRE-STON	75690	573137	38925	229267
701820 GLASS MICROSPHERRES=1MM DIA	4087	41896	3349	49019
701939 OTH WEBS,MATTRESSES,BOARD ETC	47411	448812	60746	413176
701940 WOVEN FABRICS OF ROVINGS	464	6061	391	15553
701951 OTH WOVEN FABRICS WIDTH=30 CM	1042	5325	256	7139
701952 OTH WOV FAB WID<30CM WT<250G/M		3271		146
701990 OTH ARTICLES OF GLASS FIBRES.	19925	184843	14153	136681
711299 OTH WASTE/SCRAP PRECIOUS METAL		19		
711311 ARTICLE OF JEWELLERY OF SILVER		305		104
711319 ART OF JEWEL OF OTH PRE METAL	2824	36624	3001111	3061683
711320 ART(JEWELRY)BASE MTL-CLD P-MTL	13	415	19	440
711411 ART OF SILVER WARES W/N PLATED	523	839		166654
711419 ART OF PRE METALS W/N PLAT		353		92
711420 OTH WARES/PARTS OF BASE METALS				56
711510 CATALYST INFORM WIRE/GRIL PLAT	125	82850		62671
711590 OTH ART PREMET/MET CLAD P/MTL	1256	37322	6998	12423
711610 ART NATURAL/CULTURED PEARLS	7	7		24
711620 ART PRECIOUS/SEMI-PRE STONES		385		337
711711 CUFF-LINKS/STUDS-BASE METAL	1017	7395	528	5240
711719 OTH IMITATION JEWELLERY B/METL	64806	416433	19193	89956
711790 OTH IMITATION JEWEL B/METL,N.S	30429	273683	45034	357378
731829 OTH COACH SCREW,BOLTS,NUT I/S	12201	111239	25819	160409
731940 SAFETY PINS & OTHER PINS	5532	29815	321	8772
732090 OTHER,SPRING OF IRON AND STEEL	25143	254899	38581	203240
732111 COOKING APPLI&PLATE WARMER GAS	23937	163658	12412	86461
732112 COOK APPLI/PLAT WARMER LIQ FUL	14	543		119
732119 O-COKING APPLI INCL SOLID FUEL	2344	34118	1058	12881
732181 OTH APPLI FOR GAS & OTH FUELS	72	9486	201	7676
732182 OTH APPLI FOR LIQUID FUEL		9024	659	4155
732189 OTH APPL INCL APPLI SOLID FUEL	971	2424		913
732290 OTH AIR HEATER&HOT AIR DUSTRBU	87	158519	299	290301
732310 IRON/STEEL WOOL,POT SCROEL ETC	18184	176081	18825	113319
732391 OTH BUCKETS OF CAST IRON ENAMA	785	2349		190
732392 OTH H-HOLD ART CASTIRON ENAMA	188	1267	469	1680
732393 OTH DOMESTIC UTEM SLS STA-STEL	3265	44184	10491	18768
732394 OTH DOMESTIC UTENSIL IRON/STEL	25125	132664	11143	78480
732399 OTH H-HOLD ARTCL, PART THEREOF	51724	406861	40989	271425
732410 SINK&WASH BASIN STAINLESS STEL	2121	31823	1687	15424
732421 BATH TUBS CASTIRON W/N ENAMEL	1063	4601		361
732429 OTH BATH,SINK,W-BASIN ENA IRON	7821	71270	5551	34369
741539 OTH THREAD ARTICLES OF COPPER	10413	60553	6591	46060
741810 TABLE,KITCH/OTH HOUSEHOLD ARTI		3618		46

Contd.

10.11 Imports by Economic Categories (Detail)

(In Thousand Rupees)

ITEMS	FEBRUARY, 2015	FROM JULY, 2014	FEBRUARY, 2014	FROM JULY, 2013
741820 OTH SANITARY WARE,PARTS COPPER	359	3257		459
741910 CHAIN,PARTS THEREOF OF COPPER				897
741991 CAST,MOULDED,STAM,FORGED,COPPE	27	1068		1310
750720 TUBE OR PIPE FITTING NICKEL	622	4313		11614
750810 CLOTH,GRIL NETING OF NICK WIRE		1138		
761490 OTH STRAN WIR,ROP,CABL,PL ALUM	225233	277790	485036	695301
761510 TABLE,KITCH,POT POLISHPAD ALUM	5638	45507	8039	44365
761520 SANITARY WARE&PATS OFALUMINIU	33	895	7	395
761610 NAILS,BOLT,NUT,SCREW ETC ALUMI	117	6489	233	4452
761691 CLOTH,GRIL,FENCING OF ALUM WIR	1445	10739		1030
780420 LEAD, POWDERS AND FLAKES		247		274
800300 TIN BAR, ROD, PROFILE AND WIRE		135		182
810194 OTH UN-WROUGHT TUNGSTEN,BAR RD		173		226
810295 OTH MOLYBEDNUM BAR,ROD,SINTER		1584		1224
820900 PLATE STICK,TIPS TOOL CERMET	13118	55913	13298	57954
821000 HAND-OPERATE MECHANICAL APPL	588	12371	178	9003
821110 SETS OF ASSORTED ARTICLES	63	900	95	961
821191 TABLE KNIVES HAVING FIX BLADE.	2305	14201	738	7568
821192 OTH KNIVES HAVE FIXED BLADES.	2370	20847	3040	15735
821193 KNIVE OTH THAN FIXE BLADES.	756	1937	34	937
821194 BLADES	1504	5812	509	5902
821195 HANDLES OF BASE METAL		963	77	158
821210 RAZORS	51399	696782	64467	747592
821220 SAFETY RAZOR BLADES,	1471	167581	113	4254
821290 OTHER PARTS	1198	17202	2098	9324
821300 SCISSORS,TAILORS,SHEARS BLADE	3135	24939	2030	11558
821410 PAPER KNIVES,LETTER OPENER,ETC	16050	90629	4821	67093
821420 MANICURE OR PEDICURE SETS.	4619	32074	3806	21812
821490 OTH ARTICLES OF CUTLERY .	4187	25778	2748	9804
821510 SET OF ASORTED ARTICLE-PRECMTL		363	116	387
821520 OTH SETS OF ASSORTED ARTICLE.	2418	14166	2135	14788
821591 OTH ARTICLE,NOT INSETS,PLATED		36		
821599 OTHER ARTICLES	9283	38181	6702	26628
830110 PADLOCKS	40597	407433	55666	287251
830120 LOCKS FOR MOTOR VEHICLES.	7409	31228	5584	26474
830130 LOCKS FOR FURNITURE	69132	472899	41883	254537
830140 OTHER LOCKS	37514	280987	31200	185258
830150 CLASPS AND FRAMES WITH CLASPS.	4	1279	54	258
830160 PARTS OF LOCKS	5202	17625	935	11828
830170 KEYS PRESENTED SEPARATELY	1192	9210	3284	17304
830210 HINGES	32966	205951	18804	122869
830220 CASTORS	4764	40173	5336	36194
830230 OTH MOUNTING,FITING MOT-VEHICL	594	2278	334	1173
830241 OTH MOUNTING,FITING BUILDING	408	7124	3313	9410
830242 OTH MOUNTING,FITING FURNITURES	38720	307908	24924	215613
830249 OTH FITINGS OF BASE METAL N.S.	17632	124535	12199	83346
830250 HAT-RACKS,HAT-PEGS,BRACKET&FIX	1093	37624	1969	11110
830300 ARMOURED/REINFORCED SAF B-MTL.	3132	24900	2340	17630
830400 FILING CARD-INDEX CABINET/TRAY	382	6631	2505	5658
830510 FITTING FOR LOOSE-LEAF BINDERS	885	10951	512	8921
830520 STAPLES IN STRIPS	13930	78955	6510	55055
830590 OTH, INCLUDING PARTS	5035	44409	2751	22193

Contd.

10.11 Imports by Economic Categories (Detail)

(In Thousand Rupees)

ITEMS	FEBRUARY, 2015	FROM JULY, 2014	FEBRUARY, 2014	FROM JULY, 2013
830610 BELLS,GONGS ETC.ELECTRIC METAL	426	5845	785	2275
830621 STATUETT OTH ORNAMENT BASE MTL		27		
830629 OTH STATUETT OTH ORNAMENT	927	8650	2638	7658
830630 PHOTOGRAPH,PICTURE FRAME MIROR	219	1321	139	1978
830710 FLEXIBLE TUBING OF IRON/STEEL	4820	101327	13466	144871
830790 FLEXIBLE TUBING OF BASE METAL	13746	140118	9245	133455
830810 HOOKS, EYES AND EYELETS	30195	173242	20980	199736
830820 TUBULAR OR BIFURCATED RIVET	32369	333257	23439	509860
830890 OTH ARTICLES B/METAL INC/PARTS	29808	293514	18486	204368
830910 CROWN CORKS OF BASE METAL		15210		53
830990 OTH;SCREW CAPS POURING STOPERS	48609	377990	42387	356163
831000 SIGN-NAME PLATE,ETC.BASE METAL	13193	54322	2633	34261
831110 COATED ELECTRODE OF BASE METAL	85865	559962	55832	565266
831120 CORED WIRE OF BASE METAL,	5557	26614	4941	43482
831130 COATED RODS&CORED WIRE,B/METAL	9678	83559	9464	30238
851290 PARTS OF THE HEADING NO.85.12	2399	270737	1788	9319
852290 OTH T/COM EQ/AC HD 85.19-85.21	5556	77811	7921	70458
852321 CARDS INCORPORTAING MAG STRIPE	3364	73609	2575	48359
852329 MAGNETIC DISCS	4314	38183	2107	31031
852341 OTHER OPTICAL MEDIA UNRECORDED	6407	421419	21281	73446
852349 OTHER OPTICAL MEDIA	187370	2770331	5989	393910
852351 SOLID STATE NON-VOLATILE STORA	9020	202565	5080	77871
852352 SMART CARDS SEMICONDC MEDIA	291012	1965846	155717	1543873
852359 PROXIMITY CARDS AND TAGS	64206	187810	23798	255887
870990 PARTS,H-NO.87.09 OF WORK TRUCK		2963		7827
871499 OTHER,PARTS AND ACCESSORIES	6378	96235	42743	228947
880390 OTH PARTS OF H-88.01 OR 88.02	410989	2077838	539370	3210161
902000 OTH BREATHING APP & GAS MASK,	4726	100092	11963	226879
902110 ORTHOPAEDIC/FRACTURE APPLIANCE	2096	28140	15538	199230
902121 ARTIFICIAL TEETH	2	1046	49	65
902129 OTHER; DENTAL FITTINGS	2078	15994	3226	10528
902131 ARTIFICIAL JOINTS	27976	207998	13241	137492
902139 OTH ARTIFICIAL PARTS OF BODY	255198	1439084	154454	1116600
902140 HEARING AIDS,EXCL PART/ACCESSO	3615	45494	6643	24914
902150 PACEMAKER STIMULAT HEART MUSCL	22115	189208	20593	112708
903300 PARTS& ACCE OF HEARING AIDS	20337	184698	32798	206971
910111 WRIST WATCH,ELE OPE,MECH DISPL	2965	3568		
910119 O-W-WATCH ELECTRICALLY OPERATED	3376	73689	1726	16306
910129 O-W-WATCH,W/N INCO.STOP WATCH	213	824		64
910191 OTH. POCKET-WATCH ELE OPERATED				12
910199 O-WATCHES INCL STOP WATCHES	188	1133		2716
910211 W-WATCH,MACH DISPL O/TH H-9101	12194	22191	904	10107
910212 W-WATCH,OPTO ELECTRONIC DISPLY				78
910219 O-W-WATCH W/N INCOR STOP WATCH	17290	118820	8669	56008
910221 W-WATCH,AUTO-WIND O/T H-9101		20		
910229 O-W-WATCH O/THAN H-9101	54481	713061	41713	1103884
910299 O-POCKET/STOP WATCH O/T H-9101	6068	59144	1089	1098
910310 CLOCK WATCH MOVE ELECT OPERATD				142
910390 OTH,CLOCKS WATCH MOV EX.91.04	52	2644	25	25
910400 INS PANEL CLOCK-AIR&SPACECRAFT		356		80
910511 ALARAM CLOCK,ELECTRICALLY OPE.	1836	7158	869	5219
910519 OTHER, ALARAM CLOCK	566	18838	277	19269

Contd.

10.11 Imports by Economic Categories (Detail)

(In Thousand Rupees)

ITEMS	FEBRUARY, 2015	FROM JULY, 2014	FEBRUARY, 2014	FROM JULY, 2013
910521 WALL CLOCK,ELECTRICALLY OPERAT	3795	9328	797	5753
910529 OTHER WALL CLOCKS	6394	31853	3580	14769
910591 OTH,CLOCK ELECTRICALLY OPERATD	46	4560	556	2310
910599 OTHER CLOCKS	65	3881	110	10526
910610 TIME-REGISTER,TIME RECORDERS	1022	7229	56	6740
910690 OTH,TIME OR DAY RECORDING APPA	2761	17554	803	29919
910700 TIME SWITCHES WITH CLOCK/WATCH	13307	70437	13915	92191
910811 WATCH MOVE ELEC.OPE MACH DISPL		1738	38	136
910812 WATCH OPTO-ELECTRONIC DISPLAY		21		
910819 OTH,WATCH MOVE ELECT.OPERATED		1219		509
910890 OTH,WATCH MOVE COMPLETE ASSEMB		731	380	2815
910910 ELE OPER.CLOCK MOVE COMP/ASSEM		270	151	151
910990 OTH CLOCK MOVEMENT COMP&ASSEMB	548	8393	701	2828
911011 COMP MOVE,UNASSEMBLED WATCH	269	4219	471	3881
911012 INCOM MOVE,ASSEMBLED OF WATCH				496
911019 ROUGH MOVEMENTS,OF WATCHES		61		87
911090 OTH,COMP MOVE WATCH/CLOCK UN-A	25	4068	600	4991
911120 WATCH CASES BASE METAL,W/N G/S			71	92
911180 OTHER;WATCH CASES	277	2718		661
911190 PARTS OF WATCH CASES	6412	22999	3016	16258
911220 CLOCK CASE&CASE OF SIMIL GOODS		5989	929	5321
911290 PART OF CLOCK CASE/SIMILR CASE	186	2201	105	1382
911310 WATCH STRAPS,BAND PRECI METAL.				3223
911320 WATCH STRAPS,BAND OF BASE METL	69	370	308	514
911390 OTH,WATCH STRAPS,BANDS PART	565	6825	856	8558
911430 DIALS	156	301		198
911490 OTH;CLOCKS OR WATCH PARTS,N.S.	1747	11003	616	6073
920190 OTH,HARPSICHORD KEYBOARD STRIN		69	87	400
920210 OTH STRING PLAYED WITH A BOW		115		
920290 OTH,STRING MUSICAL INSTRUMENTS	235	4166	882	3855
920510 BRASS-WIND INSTRUMENTS	36	36		67
920590 OTH,WIND MISICAL INSTRUMENTS,NS		53		20
920600 PERCUSSION MUSICAL INSTRUMENTS	54	557		159
920710 KEYBOARD INS,O/THN ACCORDIONS	190	686		
920790 OTH,MUSICAL INSTRUMENTS	34	2183	15	3340
920810 MUSICAL BOXES	306	2275	73	589
920890 OTH;MECHANICAL STRET ORGAN,INS	1987	16301	1901	13165
920930 MUSICAL INSTRUMENT STRINGS		39		25
920992 PARTS&ACCE MUSICAL INS H-92.02		428	25	247
920999 OTH;PARTS&ACCE(CARDS,DISCS)		144	14	77
930110 ARTILERY WEAPONS(GUNS/MORTAR)		2132		
930120 GRENADE/ROCKET LAUNCHERS		56023		
930190 OTHER MILITARY WAPONS		781298		299
930200 REVOLVERS PISTOLS,O/TH93.3.04	53216	563961	59620	272691
930320 OTH,SPORTING,HUNTING SHOTGUNS	3545	50044	7388	73647
930330 OTH,SPORT,HUNTING,SHOTING RIFL	77	6540		
930390 OTH;FIREARMS,DEVIC OPE FIR EXP		30400		
930400 OTH,ARMS OF HEADING NO.93.07	106	12164	1994	4994
930510 PARTS ACCE OF REVOLVERS,PISTOL		845		2479
930520 PARTS&ACC.SHOTGUNS/RIFL.H-9303		19526		
930591 OTH PART MILITARY WEAPON H93.01				1551
930621 SHORTGUN CARTRIDGES		44868		50549

Contd.

10.11 Imports by Economic Categories (Detail)

(In Thousand Rupees)

ITEMS	FEBRUARY, 2015	FROM JULY, 2014	FEBRUARY, 2014	FROM JULY, 2013
930630 OTH,CARTRIDG & PARTS THEREOF.	8298	139053	12094	27346
930690 OTH;AMMUNITION OF WAR & PARTS.	103	103		
930700 SWORDS,CUTLASSES,BAYONETS,LANC		171		
940110 SEATS OF A KIND USED,AIRCRAFT.		21556		19
940120 SEATS FOR MOTOR VEHICLES.	729	14910	406	8195
940130 SWIVEL SEATS VARIABLE HEIGHT.	12543	85254	11594	51138
940140 SEATS O/THN GARDEN SEATS,CAMP	1052	9180	1167	22382
940151 SEATS OF CANE,OSIER,BAMBOO.	14	2862	97	275
940159 OTH SEATS AND PARTS THEREOF	462	2033	31	1081
940161 OT,SEATS UPHOLSTERED WOOD FRAM	2558	10776	3124	10900
940169 OTHER SEATS,WITH WOODEN FRAMES	1181	11675	384	18169
940171 OT-SEATS UPHOLSTERED METALFRAM	8461	41594	5726	29089
940179 OTHER SEATS;WITH METAL FRAMES	12861	104833	12178	63644
940180 OTHER SEATS WITH METSL FRAMES	52486	124252	11107	40130
940190 PART OF THE SEATS OF H-94.01.	138704	1083526	56891	478591
940310 METAL FURNITURE USED IN OFFICE	3672	46084	7152	26359
940320 OTH,METAL FURNITURE O/THN OFFI	17437	102982	4608	56961
940330 WOODEN FURNITURE-OFFICE USE	25286	72647	8934	52712
940340 WOODEN FURNITURE-KITCHEN UES	5938	37362	6837	40766
940350 WOODEN FURNITURE FOR BEDROOMS	28585	188027	21887	148511
940360 OTHER WOODEN FURNITURE	5238	159151	10938	174301
940370 FURNITURE OF PLASTICS	4501	48230	3641	33545
940381 FURNITURE OF OTHER MATERIAL		301	6824	7014
940389 OTHER FURNITURE OF CANE, OSIER	5251	52329	2057	15465
940390 PARTS FURNITURE H -NO.94.03.	5410	45035	3059	38231
940410 MATTRESS SUPPORTS	661	4588	27	601
940421 MATTRESS CELLU RUBBER/PLSTIC		1381		2648
940429 MATTRESS OF OTHER MATERIALS		1983	63	1154
940430 SLEEPING BAGS		270		244
940490 OTH,ARTI BEDDING&SIMI FURNISH.	509	36098	7021	29661
940510 CHANDELIERS & OTH ELE CEILING.	146343	1167685	83296	564308
940520 ELECTRIC TABLES,DESK,BEDSIDE	7344	50737	4617	25802
940530 LIGHTING SETS CHRISTMASTREES	1794	116024	276	28600
940540 OTH ELE LAMPS,LIGHTING FITTING	113071	1182989	95181	527153
940550 NON-ELE LAMPS LIHTING FITTING.	135	16206	660	2275
940592 PARTS OF PLASTIC H-94.05,N.E.S	352	3375	236	2094
940600 PREFABRICATED BUILDINGS.	208958	1766798	137981	1965600
950300 TRICYCLES,SCOOTERS,PADAL CARS	344419	2703719	244930	1872669
950420 ARTI&ACCE, BILLIARDS ALL KIND	3871	23803	639	14329
950430 OTH GAMES OPERATED BY COIN	3930	48633	3605	28609
950440 PLAYING CARDS	7902	43498	2648	29179
950450 VIDEO GAMES CONSOLES&MACHINES		745		2966
950490 OTH;ARTICLES FOR FUNFAIR,TABLE	6434	34473	383	21068
950510 ARTI FOR CHRISTMAS FESTIVITES.	847	4889		4465
950590 OTHER ENTERTAINMENT ARTICLES	25063	146116	24978	116948
950612 SKI-FASTENINGS(SKI-BINDINGS)		20		
950619 OTH;SNOW SKI EQUIPMENT.		373	458	458
950629 OTH;WATER SKI,SURF BOARD W-SPO	214	1197	7431	8894
950631 GOLF CLUBS COMPLE/OTH GOLF EQU		593	64	293
950632 GOLF BALLS		3284	139	1566
950639 OTHER;GOLF EQUIPMENTS	452	4667		2546
950640 ARTI,EQUIP FOR TABLE-TENNIS.	1323	5817	2077	4353

Contd.

10.11 Imports by Economic Categories (Detail)

(In Thousand Rupees)

ITEMS	FEBRUARY, 2015	FROM JULY, 2014	FEBRUARY, 2014	FROM JULY, 2013
950651 LAWN-TENNIS RACKETS,W/N STRUNG	776	3225	1050	2500
950659 OTH; BADMINTON,SIMILAR RACKET	17200	78436	19391	58822
950661 LAWN TENNIS BALLS	15121	101954		75023
950662 INFLATABLE BALLS	6406	21979	2058	23385
950669 OTH BALL O/THN GOLF,T-TEN BALL	5264	31120	2875	20803
950670 ICE SKATES,ROLLER INCL SKABOOT	1015	4156	367	1832
950691 EQUIP. FOR OTHER PHY EXERCISE	132266	572905	74810	411205
950699 OTHER;SPORTS GOODS N.E.S.	18093	189770	58061	536436
950710 FISHING RODS	57	580	104	198
950720 FISH -HOOKS,W/N SNELLED		2927	81	861
950730 FISHING REELS		141	13	158
950790 OTH LINE FISHING TACKLE NETS	38	767	337	1834
950810 TRAVELLING CIRCUSES/MENAGERIES	49630	98894		
950890 SWINGS,SHOOTING GALLERIES ETC.	5423	88771	3156	55795
960110 WORKED IVORY,ARTICLES OF IVORY		513		165
960190 OTH,ANIMAL CARVING MATERIL,ART		269		1412
960200 WORKED VEGE,MINERAL MATERIAL	500456	3608171	1121490	1588864
960310 BROOM,BRUSHE,CONS TWIN,VEG-MAT	2019	7479	1769	14890
960321 TOOTH BRUSHE,INCL DENT-PLA BRU	52863	343962	48445	323407
960329 OTH;SHAVING,HAIR,NAIL BRUSHES.	7874	48430	4900	78397
960330 ARTST,WRITING,SIMILAR BRUSHES	818	15621	1481	6873
960340 PAINT,DISTEPER,VARNISH BRUSHES	843	15478	4070	17553
960350 OTH BRUSHES CONSTI PART MACHIN	1573	28984	4867	25723
960390 OTH;HAND OPE MECHANICAL F-SWEPR	37897	217231	12977	71722
960400 HAND SIEVES AND HAND RIDDLES.		795		19
960500 TRAVEL SETS FOR PERSONALTOILE.		978		14499
960610 PRESS-FASTENERS,SNAP-FASTENER.	15123	133924	26134	208929
960621 BUTTON OF PLASTICS,NOT COVERED	31174	264673	47313	273171
960622 BUTON OF BASE METAL,COVER TXT	28058	235988	43394	355847
960629 OTHER BUTTONS	35875	615802	96050	1268300
960630 BUTTON MOULD,PART,BUTTON BLANK	8	2676	123	5813
960711 SLIDE FASTENER FIT CHAIN SCOP.	24763	259535	33108	279768
960719 OTHER;SLIDE FASTENERS	92692	1240011	174083	1508901
960720 PARTS; SLIDE FASTENERS	36553	193531	135388	1010069
960810 BALL POINT PENS	19757	112347	9454	68366
960820 FELT TIPPED.PORUS TIPPED PEN	28343	145592	3462	138745
960830 FOUNTAIN PEN,STYLOGRADH PEN	7674	58239	12139	54637
960840 PROPELLING OR SLIDING PENCILS	200	1218		124
960850 SETS OF ARTICLS FROM TWO FOR-H	628	3834	754	5808
960860 REFILLS FOR BALL POINT PEN.	10967	88718	13322	90460
960891 PEN NIBS AND NIB POINTS	24141	178255	27903	190953
960899 OTH;PEN,PENCILE,SIMILAR HOLDER	20831	184976	26598	135124
960910 PENCILS&CRAYON W-LEADS ENCASD.	210578	849378	60199	425109
960920 PENCIL LEADS,BLACK OR COLOURED	25988	181493	14785	204781
960990 OTH;PENCIL,DRAWING CHARCOALS.	9729	75745	3747	53271
961000 SLATES&BOARDS,WRITNG/DRAWIN	1619	12140	1618	5206
961100 DATE,SEALING OR NUMBERING STAM	479	10344	2239	4306
961210 TYPEWRITER OR SIMILAR RIBBONS	9002	80452	12245	74388
961220 INK-PADS	37	669	496	990
961310 POCKET LIGHTERS,GAS FUELLED	5232	60912	7383	100881
961320 POCKET LIGH,GAS FUELL,REFILLAB	151	8726	74	27599
961380 OTHER LIGHTERS	1480	26791	6530	21030

Contd.

10.11 Imports by Economic Categories (Detail)

(In Thousand Rupees)

ITEMS	FEBRUARY, 2015	FROM JULY, 2014	FEBRUARY, 2014	FROM JULY, 2013
961390 PARTS OF CIGARETTE LIGHTERS	81	541		2093
961400 SMOKING PIPE&CIGAR OR CIG.HOLD	648	7411	1231	4369
961511 COMBS,HAIR-SLIDES,OF HARD RBER	2332	15099	525	9598
961519 OTH;HAIRPINS,CURLING PINS,LIKE	3341	19722	4784	35389
961590 OTH;COMES HAIR-SLIDES,LIKE,PAR	56848	334077	27691	249450
961610 SCENT SPRAY SIMI TOILET SPRAY	9807	104004	4140	47116
961620 POWDER-PUFFS&PADS FOR APPLICA	785	7899	565	3043
961700 VACCUM FLASKS&OTH VACUM VESS	47186	420878	43754	369012
961800 TAILORS,DUMMIERS&OTH LAY FING.	2282	43701	1611	18106
970110 PAINTING,DRAWING,PASTELS.	1348	5371	69	1863
970190 OTH COLLAGES&SIMI DECORATIVE	127	7789	313	4029
970200 ORIGINAL ENGRAVINGS,PRINTS.	137	157	239	324
970300 ORIGINAL SCULPTURES&STATUARY		12132		6303
970500 COLLECTIONS&COLLECTORS, PIECS.		309		1308
990900 TRANSACTIONS LESS THAN RS.1000	2956	11563	563	71808
991000 SAMPLES HAVING NO-COMMER VALUE	43589	372209	35656	202781
2. RAW MATERIAL TOTAL (A + B)	168096637	1737323009	221155140*	1866681733
A. CONSUMER GOODS TOTAL	140026141	1484050163	197700031*	1675156303
50400 GUTS,BLADERS,STOMACH OF ANIMAL	1140	7787	42183	47617
50510 FEATHER,USED FOR STUFFING;DOWN		311		
50590 OTH SKINS AND PARTS OF BIRDS	11800	147620	21686	88967
50610 OSSEIN,BONES TREATED WITH ACID	434	24554	6697	62844
50690 OTH POWDER & WASTE OF BONES	529	5657	580	12742
50790 OTH TORTOISE-SHELL WHALEBONE		2446	921	10171
50800 CORAL&SIMILAR MATERIAL/POWDER	835	2027		13588
51000 AMBERGRIS,CASTOREUM CIVET,MUSK	57	417		430
51110 BOVINE SEMEN	7258	67972	8963	104106
51191 PRODUCTS OF FISH, CRUSTACEANS		191		1583
51199 OTH ANIMAL PRODUCTS NOT ELSWHE		392	75	88
60110 BULBS TUBERS,TUBEROU,ROOT,ETC	11786	49946	103	36452
60120 BULB TUBERS,ROOTS,CHICORY PLAN				5497
60210 UN-ROOTED CUTTING AND SLIPS	134	681	833	2193
60220 TREES,SHRUBS,BUSHES,GRAFTED				858
60240 ROSES,GRAFTED OR NOT				271
60290 OTHER LIVE PLANTS	24231	64327	17785	38016
60311 ROSES FRESH	819	4183	437	1817
60313 ORCHIDS FRESH		13		268
60314 CHRYSANTHEMUMS FRESH	2577	26033	3157	18545
60315 LILIES FRESH	20	633	114	472
60319 OTH FRESH FLOWER,BUDS FOR BOUQ	344	7719	1111	5677
60390 OTH FLOWERS & FLOWERS BUDS	1051	1934	221	1271
60490 O.PARTS OF PLANTS FOR BOUQUETS				93
110812 MAIZE (CORN), STARCH	4256	38017	1180	18958
110813 POTATO, STARCH	40316	360881	55847	296468
110814 MANIOC (CASSAVA) STARCH	6357	37204	1014	16098
110819 OTHER STARCHES	62	2484		837
110820 INULIN		9640		4574
110900 WHEAT GLUTEN,WHETHER/NOT DRIED	9871	72663		29173

Contd.

10.11 Imports by Economic Categories (Detail)

(In Thousand Rupees)

ITEMS	FEBRUARY, 2015	FROM JULY, 2014	FEBRUARY, 2014	FROM JULY, 2013
120110 SOYA BEAN SEED		606727		
120190 SOYA BEAN,W.OR-N-BROKEN/SHELED		103452		59
120230 GROUND-NUTS SEED		35		
120241 OTH GROUND NUTS IN SHELL	60568	663204	10091	119556
120242 GROUND-NUTS SHELLED BROKEN/N-B	55292	765081	61589	413519
120300 COPRA	98211	1109699	98744	1105022
120400 LINSEED,WHETHER OR NOT BROKEN		1396		
120510 LOW ERUCIC ACID RAPE/COLZASEED	3099629	46194663	4172718	17315262
120590 OTHER RAPE/COLZA SEED		74757	521608	601404
120600 SUNFLOWER SEED,WHETH/NOT BROKE	55962	9850729	19945	7590823
120740 SESAMUM (SESAME) SEEDS		2148		7353
120750 MUSTARD SEEDS	307	51651		17910
120770 MELON SEEDS	1869	7200		27
120791 POPPY SEEDS		255		
120799 OTH,OIL SEED/OLEAGINOUS FRUITS	8768	96981		28137
120810 FLOUR AND MEALS OF SOYA BEANS	3573	5076	1192	2205
120890 FLOUR/MEALS OF OTH OIL SEEDS		125		
120910 SUGAR BEET SEED USE FOR SOWING		61720		49840
120921 LUCERNE (ALFALFA) SEED	3352	171933	9954	281807
120922 CLOVER (TRIFOLIUM) SEED		1712345	20985	1029052
120925 REY GRASS SEED		2059		
120929 OTHER SEEDS OF FORAGE PLANTS	209118	434934	198791	457170
120930 SEED OF HERBACEOUS PLANTS	555	4170		98
120991 OTHER; VEGETABLE SEEDS	245309	2126304	296508	1735467
120999 OTH SEEDS OF FRUIT FOR SOWING	89047	1029837	58306	742320
121190 OTH PLANTS AND PARTS OF PLANTS	48899	434179	415295	835823
121221 SEAWEDS/ALGAE FIT FOR HUMAN	23	1251	493	1984
130190 OTH;NATURAL GUM,RESIN & BALSAM	23567	208502	23937	181428
130212 SAP AND EXTRACTS OF LIQUORICE		367		393
130219 OTH SAPS & EXTRACT OTH VEG SAP	16470	233654	6933	202185
130220 PECTIC SUBSTANCES,PECTINATES	12798	73459	16627	38795
130231 AGAR-AGAR		49057	3664	25581
130232 MUCILAGES&THICKENERS,LOC SEED	4951	64424	12532	45133
130239 OTHER MUCILAGES AND THICKENERS	23983	200549	31766	125093
140110 BAMBOOS	5318	27804	5851	20768
140120 RATTANS	7190	47714	9009	29426
140490 TENDU LEAVES(BIDI LEAVES)	217039	1803753	224578	1738076
150190 POULTRY FAT OTH THAN H-02.09		12411		22267
150210 TALLOW (OTHER THAN OF H-15.03)	182241	1511982	70201	1167907
150410 FISH-LIVER OILS THEIR FRACTION		3795		
150420 FATS OILS THEIR FRACT OF FISH			1660	1660
150500 WOOL GREASE,CRUDE,FETTY SUBS	4032	48122	6675	45719
150600 OTH ANIMAL FATS AND OILS/FRACT		5223		7679
150710 SOYABEAN OIL & ITS FRACT CRUDE		3509790	187394	3699475
150790 OTH SOYABEAN OIL & IT FRACTION	20347	243515	20930	161713
150890 OTH GROUND NUT OIL & ITS FRACT	1915	3972	2561	8489
150910 OLIVE OIL & ITS FRACT (VIRGIN)	7480	78565	7635	61341
150990 OTH OLIVE OIL & ITS FRACTIONS	46118	377977	54916	309978
151000 OTH OIL/FR,INCL BLENDS OF OIL		2031		823
151110 PALM OIL & ITS FRACTIONS CRUDE	611518	5178553	306364	7117455
151190 OTH PALM OIL & ITS FRACTIONS	12687256	116656419	14731752	121730611
151219 OTH SUNFLOWER SEE&SAFLOWER OIL	2669	36939	849	6178

Contd.

10.11 Imports by Economic Categories (Detail)

(In Thousand Rupees)

ITEMS	FEBRUARY, 2015	FROM JULY, 2014	FEBRUARY, 2014	FROM JULY, 2013
151311 COCONUT OIL,ITS FRACTION CRUDE		80417		48156
151319 OTH COCONUT OIL,ITS FRACTIONS	46197	419384	37268	313027
151329 OTH PALM KERNEL/BABASSU OIL	53195	679335	72545	591383
151419 OTH COLZA/MUSTER OIL,FRA/CRUDE		60		
151499 OTH RAPE SEED OIL ITS FRACTION	2149	2149		
151519 OTH LINSEED OIL & ITS FRACTION		341		380
151529 OTH MAIZE OIL & ITS FRACTIONS	2144	24942	3503	17493
151530 CASTOR OIL AND ITS FRACTIONS		4274	2065	2931
151550 SESAME OIL & ITS FRACTIONS	495	1872	27	635
151590 OTH FIXED VEGETABLE OILS/FRACT	556	13118	7129	22284
151620 VEG FATS/OILS AND ITS FRACTION	146536	1294238	99328	1037791
151710 MARGARINE,EXCL LIQUID MARGARIN	14383	92533	9981	167659
151790 OTH MARGARIN,EDIB MIX/PREP ETC	94494	806566	90736	582833
151800 ANIMAL/VEG FAT/OILOXIDISE ETC	19189	168468	3180	51456
152000 GLYSEROL,CRUDE WATER & LYES	57	12899	1786	34104
152110 VEG WAX WHETHER OR NOT REFINED	538	12271		9138
152190 OTH BEES WAXES,OTH INSECT WAX	1345	34504	2951	33097
152200 DEGRAS,RESIDUES ANIM/VEG WAXES	930	16704	26932	128473
160100 SAUSE,PROD MEAT-FOOD PREP OFFL	256	4483	1310	4685
220710 UNDENATURE ETHYL ALCOHOL O/SPR				29
220720 ETHYL ALCOHOL/OTH SPIRITS DEN		524		
240120 TOBACO-WHOLY/PARTLY STE/STRIP	87539	1027875	107097	869702
240130 TOBACCO REFUSE		1471	7050	11116
251010 AAT,C/PHOS,ALUM/C/PHOS&PH/CUG	235346	1969161	737	2405744
251020 AAT,C/PHOS,ALUM/C/PHOS&PH/CGD				395
270810 PITCH	1184	2495	926	9554
270900 PETROLEUM OILS FROM BITUMINOUS	16800726	302707484	58099702	405045638
271019 KEROSENE,INCL KER.TY. JET FUEL	29469898	363090686	44412439	466473909
271020 PETROLEUM OILS(OTH THAN CRUDE)		4480		817
271091 WASTE OIL (PCBs),(PCTS),(PBBS)		6		
271099 OTH WASTE OILS	479	4818	1372	2998
271111 NATURAL GAS,LIQUIFIED				300
271112 PROPANE, LIQUIFIED	522	19203	2442	5898
271113 BUTANES, LIQUIFIED		376	66	116
271114 ETHYLENE,PROPYLENE,BUTYLENE		54758		101822
271119 OTH GAS HYDROCARBONS LIQUIFIED	1571870	6835019	750466	5587533
271121 NATURAL GAS,IN GASEOUS STATE		494		
271290 OTH PETROLEUM WAX ETC	51361	382916	14228	285855
271311 PETROLEUM COKE;NOT CALCINED	528	213664	255490	614047
271312 PETROLEUM COKE; CALCINED	1872	26599		7639
271320 PETROLEUM BITUMEN	107376	705091	108941	436250
271490 OTH BITUMEN & ASPHALT NATURAL.	1802	11240		2451
290110 SATURATED ACYCLIC HYDROCARBONS	4115	29224	219	25049
290121 UNSATURATED ETHYLENE.	627965	7344184	794344	6554822
290129 OTH UNSATURATE ACYCLIC HYDCARBN	386	6290		4026
290211 CYCLOHEXANE	80	8734		58
290219 OTH CYCLANES/CYCLOTERPENES	13935	151333	33237	154081
290220 BENZENE, PURE		76		27
290230 TOLUENE, PURE	38888	519750	23150	630782
290241 O-XYLENE		1240009	125089	1541069
290242 M-XYLENE		107		
290243 P-XYLENE	1931293	24788934	2640783	29011170

Contd.

10.11 Imports by Economic Categories (Detail)

(In Thousand Rupees)

ITEMS	FEBRUARY, 2015	FROM JULY, 2014	FEBRUARY, 2014	FROM JULY, 2013
290244 MIXED XYLENE ISOMERS	1997	42304	16897	88034
290250 STYRENE	327004	4237253	736531	6566929
290260 ETHYLBENZENE				5147
290290 OTH CYCLEC HYDROCARBONS	5580	171518	37225	126670
290311 CHLOROMETHANE, & CHLOROETHANE	30	613		2908
290312 DICHLOROMETHANE(METHYLEN CHLRD	18754	237760	41713	183414
290313 CHOLOROFORM(TRICHLOROMETHANE)	9469	138265	1688	240124
290315 ETHYLENE DICHLORIDE(1,2-DI CH)	159592	1248677	2	315937
290319 OTH SATAR DERIV ACYCL HYDCARBON	561	45189	13804	25886
290321 UNSATURATED VINYL CHLORIDE				197869
290322 UNSATURATED TRICHLOROETHYLENE	17453	203633	4080	138890
290323 UNSATURATE TETRACHLOROETHYLENE	6363	73949		44487
290329 OTH UNSATUR DERIV ACYCL H'CARB				5
290339 OTH FLUORINATED,BRO DERIVATIES	50826	472029	77345	333334
290371 CHLORODIFLUOROMETHANE		55193	19596	77020
290373 DICHLOROFLUOROETHANES		10467		8305
290377 PENTACHLOROFLUORO METHANE	412	10447	934	22959
290379 OTH CHLORODIFLUOROMETHANE	264	437709	6044	260045
290391 CHLOROBENZENE,O-DI/P-DI CHLORO		7169	2940	3001
290399 OTH HALOGENATED DERIV H.CARBON	4112	38744	1387	24436
290410 DERIV SULPHO GRP IT SALT/EYHYL	310	56216	10648	61988
290420 DERIVAT ONLY NITRO/NITRO GROUP	2533	27210	2340	13019
290490 OTH,SUPHO,NITRAT NITROS H'CARB	1229	26050	8865	25513
290511 SATURAT METHANOL(METHYL ALCHL)	403511	2359555	520859	3182887
290512 PROPYL/ISOPROPYL ALCOHOL	118959	932788	78424	777913
290513 SATUR BUTAN-I-01(N-BUTYLALVHL	7439	49580	3431	49620
290514 OTHER SATURATED BUTANOLS	4237	100399	14843	116223
290516 SATUR OCTANOL/ISOMERS THEREOF	159531	2125543	315106	2700125
290517 DODECAN-1-O1HEXADECAN/OCTADEC	3399	39726	3213	47553
290519 SATUR MONOHYDRIC ALCOHOLS	1394	29949		26707
290522 UNSATUR ACYCLIC TERPENE ALCOHL	315	44121		39668
290529 OTH UNSATUR MONOHYDRIC ALCOHOL	746	4659	361	14575
290531 ETHYLENE GLYCOL(ETHANEDIOL)MEG	1515398	14006808	1682007	19522815
290532 PROPYLEN GLYCOL(PROPAN-1,2-DIO	137040	827129	112796	673892
290539 OTHER, DIOLS	641	29450	968	50664
290541 2-ETHYL-2(HYDROXYMETHLY-PROPAN	3612	15570		7891
290542 PENTAERYTHRITOL	24392	323598	34804	294630
290543 MANNITOL	6336	77663	3648	77898
290544 D-GLUCITOL (SORBITOL)	2937	21878	122	12433
290545 GLYCEROL	52579	494430	74117	411204
290549 OTHER,POLUHYDRIC ALCOHOLS	4994	19776	4747	10543
290559 OTHER HALOGENATED, SULPHONATED	1437	8712	1881	10951
290611 MENTHOL	23126	227530	64010	299495
290612 CYCLOEXANOL,METHYL/DIMETHYL		2812	1059	5311
290613 STEROLS AND INOSITOLS	1452	13329	1607	12084
290619 OTH,CYCLANIC,CYCLENIC CYCLOTER	8508	59744	4269	54466
290621 BENZYL ALCOHOL	1287	46529	6910	48261
290629 OTH,AROMATIC CYCLIC ALCH HALOG	3491	24667	3920	27565
290711 PHENOL(HYDROXYBENZENE)IT SALT	85443	307789	26377	301081
290712 CRESOLS AND THEIR SALTS	184	1975		663
290713 OCTYLPHENOL,NONYLPHENOL/ISOMER		2256		
290715 NAPTHOLS & THEIR SALTS	2	6812	27	5404

Contd.

10.11 Imports by Economic Categories (Detail)

(In Thousand Rupees)

ITEMS	FEBRUARY, 2015	FROM JULY, 2014	FEBRUARY, 2014	FROM JULY, 2013
290719 OTHER MONOPHENOLS	904	12348	2318	15713
290721 RESORCINAL AND ITS SALTS	4	10073	4420	19538
290722 HYDROQUINONE (QUINOL)ITS SALT	383	13754	6454	25170
290723 4,4-ISOPROPYLDENEDIPHENOL/SALT	18944	56262		9630
290729 OTHER, POLYPHENOLS	8481	67361	9072	61903
290819 OTH DERI CON ONL HALOGEN SUBST		8265	127	7424
290891 DINOSEB (ISO)AND ITS SALTS		81		
291511 FORMIC ACID	15025	182746	15279	191110
291512 SALTS OF FORMIC ACID	8144	330599	51921	417890
291513 ESTERS OF FORMIC ACID	519	1265		887
291521 ACETIC ACID	90383	1657938	82365	1183691
291524 ACETIC ANHYDRIDE				753
291529 OTH,ACETIC ACIDE & ITS SALTS	4355	48426	3196	24306
291531 ETHYL ACETATE	12497	50200		43618
291532 VINYL ACETATE	146836	1421334	90034	1062439
291533 N-BUTYL ACETATE	1	2332		2878
291536 DINOSEB (ISO) ACETATE		697		
291539 OTHER,ESTERS OF ACETIC ACID	63474	938734	69859	655539
291540 MONO/DI/TRICHLOROACETIC ACID-S	905	4033	18	4166
291550 PROPIONIC ACID,ITS SALT/ESTERS	3857	58511	9635	38883
291560 BUTYRIC/VALERIC ACID/SALT/ESTR	13977	152924	26650	132347
291570 STEARIC ACID	12717	110057	10182	76634
291590 OTH SAT ACYCLIC MONOCARBOXYLIC	98355	618680	71762	438602
291611 UNSATU ACRYLIC ACID/ITS SALTS	14172	115497	17081	147708
291612 UNSATURATE ESTER ACRYLIC ACID	91849	1247233	178313	1321281
291613 UNSATU METHACRYLIC ACID/SALTS	825	11888	1544	39084
291614 UNSATU ESTER,METHARYLIC ACID	30237	338056	55862	423127
291615 OLEIC,LINOLEIC/LINOLENIC ACID	1069	9692	331	9558
291619 OTH UNSAT ACYCLIC M/CARBOX ACID	13714	77293	9158	94267
291620 CYC-LANIC,LENIC LOTEPHENI ACID	22476	78784	10023	46419
291631 BENZOIC ACID,ITS SALTS/ESTERS	26093	156661	29518	138449
291632 BENZOYL PEROXIDE/BENZYL CHLRID	2067	13467		18940
291634 PHENYLACETIC ACID & ITS SALTS		1158		40
291639 OTH,ARMATIC MONOCARBOXYIC ACID	97004	481725	45049	423486
291711 OXALIC ACID/ITS SALTS/ESTERS	10381	91147	11379	92537
291712 ADIPIC ACID,ITS SALTS/ESTERS	19297	226904	102	13056
291713 AZELAIC/SEBACIC ACID/SALT/ESTR	4	18297		9104
291714 MALEIC ANHYDRIDE	25079	118353	3760	48531
291719 OTH ACYCLIC POLYCARBOXYL ACID	8898	35262	8363	67840
291720 CYC-LANIC,LENIC LOTERPENC ACID	996	7315		13954
291732 DIOCTYL ORTHOPHTHALATES	3118	3118	1408	5597
291733 DINONY/DIDECYL ORTHOPHALATES		3416		107
291734 OTH ESTERS ORTHOPHTHALIC ACID	11422	121563	16771	127423
291735 PHTHALIC ANHYDRIDE	30610	372956	3048	54206
291736 TERPHTHALIC ACID AND ITS SALTS	302	1375635	219408	2078394
291737 DIMETHYL TEREPTHALATE	3	3		
291739 OTH POLYCARBOXYLIC ACIDS/DERIV	36447	414524	4	213214
291811 LACTIC ACID,ITS SALTS/ESTERS	6250	83335	16950	92542
291812 TARTARIC ACID	219	46710	3004	33510
291813 SALT & ESTER OF TARTARIC ACID		810	30	4568
291814 CITRIC ACID	106711	812045	186971	859237
291815 SALTS & ESTER OF CITRIC ACID	14043	167582	26409	140643

Contd.

10.11 Imports by Economic Categories (Detail)

(In Thousand Rupees)

ITEMS	FEBRUARY, 2015	FROM JULY, 2014	FEBRUARY, 2014	FROM JULY, 2013
291816 GLUCONIC ACID,SALTS & ESTERS	44682	403858	70291	352157
291818 CHLOROBENZILATE (ISO)		27		2467
291819 OTH CARBOXYLIC ACID W/ALCOHOL	4529	58450	13350	76510
291821 SALICYLIC ACID AND ITS SALTS	1098	12714	1435	19930
291822 O-ACETYLSALIC ACID/SALT/ESTER	2771	94127	13710	70809
291823 OTH ESTER,SALICYLIC ACID/SALTS	1733	7221	482	5644
291829 OTH CARBOXYLIC ACID+PHENOL FUN	3720	76961	9115	94327
291830 CARBOXYLIC ACID+ALDEHYDE/KETON	18420	79931	12345	38152
291891 2,4,5-T(ISO)(2,4,5-TRICHLOROPH		9161		9062
292990 OTH COMP WITH OTH NITROGN FUNC	22464	171480	16598	129977
293020 THIOCARBAMATE/DITHIOCARBAMATES	127923	1188844	10958	250515
293030 THIURAM MONO-,DI-,TETRASULPHID		38111		34394
293040 METHIONINE	432431	2567801	377112	1765166
293090 OTHER ORGANO-SULPHUR COMPOUNDS	388913	645663	224523	771828
293110 TETRAMETHYL LEAD&T-ETHYL LEAD	56	20282		12137
293190 OTH O-ALKYL&(O-2-(DIALKYL,COMP	71684	570033	37173	471299
293211 TETRAHYDROFURAN	2423	2828		2759
293212 2-FURALDEHYDE (FURFURALDEHYDE)				37420
293213 FURFURYL ALCOH/TETRAHYDRFURFYL	105	105		287
293219 OTH COMP UNFUSED FURAN RING	8761	50349	1688	36247
293220 LACTONES	12649	125678	4920	76197
293299 OTH HETEROCYCLIC COMP W/OXYGEN	224337	1003414	281928	1231302
293311 PHENAZONE & ITS DERIVATIVE	901	20246		7315
293319 OTH COMP UNFUSE PYRAZOLE RING	7777	48883	6558	41520
293321 HYDANTOIN AND ITS DERIVATIVES	1447	9947	2506	13043
293329 OTH COMP UNFUSE IMIDAZOLE RING	82207	895986	148088	767092
293331 PYRIDINE AND ITS SALTS	151	4265		1675
293332 PIPERIDINE AND ITS SALTS				553
293333 ALFENTANIAL(INN)(ANILERIDINE)	563	277653		125532
293339 OTH COMP UNFUSE PYRIDINE RING	358542	2067043	128874	1926604
293349 OTH COMP QUINOLIN/ISO-QUINOLIN	145304	1344484	88744	997822
293353 ALLOBARBITAL(INN)(AMBARBITAL)	382	4461		3524
293354 OTH DERIVATIVES OF MALONYLUREA				1998
293359 OTH COMP PYRIMIDINE/PIPER RING	270533	1627475	230788	1553559
293361 MALAMINE	36798	320472	79023	429968
293369 OTH COMP UNFUSE TRIAZINE RING	225095	522530	162354	599201
293371 6-HEXANELACTAM(EPSILON-CAPROL)	920	3522	1500	7885
293372 CLOBAZAM(INN),METHPRYLON(INN)				34814
293379 OTHER LACTAMS	20081	434258	6473	239548
293391 ALPRAZOLAM(INN) CAMAZEPAM(INN)	344	54567	402	37566
293399 OTHER HETROCYCLIC COPMOUNDS	156377	1629524	227655	1444374
293410 COMP UNFUSE THIAZOLE RING	25898	204874	24421	130777
293420 COMP BENZOTHIAZOLE RING SYSTEM	7514	75533	10913	61476
293430 COMP PHENOTHIAZINE RING SYSTEM	1824	27455	1326	48655
293491 AMINOREX(INN),BORTIZOLAM(INN)	1754	13672		6509
293499 OTHER NUUECLEIC ACIDS&SALTS	433319	3822721	369758	3265076
293999 OTH VEGETABLE ALKALOIDS NATURL	17069	213870	26262	131177
294190 OTHER ANTIBIOTICS.	547618	4537966	437878	3789377
300692 WASTE PHARMACEUTICALS				66
310100 ANIMAL/VEG FERTILIZER/PRODUCTS		48900	622	14318
310210 UREA,WHET OR NOT AQUEOUS SOLUT	9084809	14802559		37071361
310221 AMMONIUM SULPHATE	24988	460258	16108	293455

Contd.

10.11 Imports by Economic Categories (Detail)

(In Thousand Rupees)

ITEMS	FEBRUARY, 2015	FROM JULY, 2014	FEBRUARY, 2014	FROM JULY, 2013
310229 MIX AMMONIUM SULPHATE/NITRATE		170559		247915
310230 AMMONIUM NITRAT,WHET/NOT AQUES	16988	219298	17279	213780
310240 MIXT,AMMONIUM NITRAT/CALC CARB		143		
310250 SODIUM NITRATE	6106	87841	10280	69469
310260 MIXT,CALCIUM/AMMONIUM NITRATE	1417	2840		2546
310280 MIXT UREA/AMMONIUM NITRAT SOLU	51	7321525		
310290 OTH,MIN/CHEM NETROG FERTILZER		44350	2439	52784
310310 SUPER-PHOSPHATES		75429	21968	154246
310390 OTH,MIN/CHEM FERTILIZE PHOSPHT		35	1556	7669
310420 POTASSIUM CHLORIDE	9818	553404	59208	474511
310430 POTASSIUM SULPHATE	35595	651235	39422	252649
310490 OTH,MIN/CHEM FERTILIZE POTASIC	158798	1274585		830646
310510 MIN/CHEM FERTILIZER >10KG		12962		2650
310520 MIN/CHEM FERTZ ELEM NIT/PHO/PT	15008	172819	36108	215292
310530 DIAMMONIUM HYDROG ORTHO-PHOSPH	3229383	43255234	1227654	19496255
310540 AMMONIUM DIHYDROGEN ORTHO-PHOS		28225		305521
310551 CHEM FERTZ CON NITRAT/PHOS	1958	6712		342386
310559 OTH MIN/CHEM FERTZ NITRAT/PHOS	337043	540484	22549	78502
310560 MIN/CHEM FERTZ ELEM PHOS/POTAS	672	7449	134	323
310590 OTH MINER/CHEMICAL FERTILIZER	3618	175634	20538	90973
320110 QUEBRACHO EXTRACT	6222	69266	5201	64292
320120 WATTLE EXTRACT	7452	294771	42395	355619
320190 OTH TANNING/EXTRACT VEG/GAMBER	36388	315169	43708	307470
320210 SYN ORGANIC TANNING SUBSTANCE	151113	1147400	153885	1080391
320290 OTH,INORGANIC TANING SUBSTANCE	75300	821508	75697	891726
320300 COLOUR MATTER,VEG/ANIMAL	771	36127	1311	32344
320411 DISPERSE DYES/PREP BASE THEROF	174952	1458920	172926	1198925
320412 ACID DYES PREMETALISE/PREP/DYE	144749	1138415	122386	1027385
320413 BASIC DYES/PREP BASE THEREON	39454	560233	67865	435356
320414 DIRECT DYES/PREP BASE THEREON	48239	276743	33393	184002
320415 VAT DYES INCL PIGMENT/PREPARAT	175050	1961141	213271	2015946
320416 REACTIVE DYES PREP BASE THREON	735944	5527927	719829	5444065
320417 PIGMENT PREP BASE THEREON	189857	1691880	146570	1503951
320419 OTH SYN ORGN COLOURING MATTER	85517	894476	143127	758232
320420 SYN ORGN PROD USE FLUORESCENT	39795	446411	63707	339922
320490 OTH,SYN ORGN COLOURING MATTER	504	42623	6587	50311
320500 COLOUR LAKES,PREP AS SPECIFIED	21289	133984	15028	128067
320611 PIGMENT PREP TITANIUM DIOXIDE	317462	3573138	492097	3617391
320619 OTH,PIGMENT/PREP TITANIUM DIOX	5587	73397	16061	74948
320620 PIGMENT/PREP,CHROMIUM COMPOUND	10513	72942	11132	103775
320641 ULTRAMARINE/PEP BASE THEREON	2281	24149	5757	30102
320642 LITHOPONE/OTH PIGMENT/ZINC SUL	25	18106	4401	29919
320649 OTH,COLOURING MATTER PREPARATN	47291	384267	29347	323049
320650 INORGANIC PRO USE LUMINOPHORES	235	2128		5383
320710 PREP PIGMENT/OPACIFIER/COLOURS	23707	145792	19618	104856
320720 VITRIFIABLE ENAMEL/GLAZE/ENGOB	787	44949	7959	47356
320730 LIQUID LUSTER/SIMILAR PREPARAT	68	12973	3212	13243
320740 GLASS FRIT/POWDER GRANULE/FLAK	112434	679805	72791	609845
320810 PAINT/VARNISH BASE ON POLYSTER	30463	134975	30988	174758
320820 PAINT/VARNISH,ACRY/VINYL POLYM	39359	248177	17740	125885
320890 OTH PAINT BASED ON POLYAMIDES	107845	967730	102487	908576
320910 PAINT/VARNISH ACRY/VINYL POLYM	13824	60201	1910	27401

Contd.

10.11 Imports by Economic Categories (Detail)

(In Thousand Rupees)

ITEMS	FEBRUARY, 2015	FROM JULY, 2014	FEBRUARY, 2014	FROM JULY, 2013
320990 PAINT/VARNISH,SYN POLYMER/AQS	11225	125947	22741	229122
321000 OTH PAINT & VARNISH FOR LEATHE	13811	141701	16433	155991
321100 PREPARED DRIERS.	19537	111034	7732	95561
321210 STAMPING FOILS	15558	203108	20973	184417
321290 OTH,PIGMENT DISPERSE NON AQUOS	12981	132284	4227	120666
321310 COLOURS IN SETS	3839	30687	3434	21135
321390 OTH COLOUR ARTIST/PAINTERS	143	7467	157	1339
321410 GLAZIERS/GRAFTING PUTTY,RESIN	11256	212381	27973	170046
321490 NON-REFRACTORY SURFACING PREP	22446	197570	46665	204751
321511 ROLLING COATING PRINT INK BLK	27552	270952	35060	231723
340290 OTH ORG SURFAC ACT,WASH/CLEAN	120684	1216287	135720	965949
340311 PREP TEXTILE/LEATHER/OIL MATRL	32836	310483	39008	260696
340319 LUBRICAT PREP CONT PET/MIN OIL	93041	795646	89088	674975
340391 OTH,PREP TEXT/LEATHER/FURSK ML	146712	1273886	144805	1223654
340399 OTH LUBRICAT PREP OIL/GREASE	59978	370459	39307	290530
340420 ART/PREP WAXES,POLYETHEL GLYCL	18653	165159	5086	173205
340600 CANDLES,TAPERS AND THE LIKE	7195	63580	6616	40105
340700 MODELING PASTE ETC RETAIL SALE	5194	40824	4581	23463
350110 CASEIN	4058	39656	24109	50839
350220 MILK ALBUMIN,INCL WHEY PROTEIN				21550
350290 OTH ALBUMIN O/T EGG ALBUMIN		22		1295
350300 GELATIN&GELATIN DERIVATIVE	91	75148	13746	120988
350400 PEPTONEDERV,PROTEIN SUBSTANCE	5892	43541	17883	40634
350510 DEXTRIN,OTH MODIFIED STARCHES	30891	355341	42788	282687
350520 GLUES	4753	85056	5079	57512
350610 PROD SUITABLE USE GLUE/ADHESIV	15489	149582	13787	118978
350691 ADHESIVE/RUBBER/PLASTIC/RESIN	93111	878337	74256	610746
350699 OTH PREP GLUE/ADHESIVE	8562	86483	13514	80988
350710 RENNET AND CONCENTRATE THEREOF	1249	4199	39	1464
360690 OTH FERRO CERIUUM/OTH PYROPHORC	1359	3336		545
370110 X-RAY FILM,PLATE IN FLAT UNEXP	59284	745320	84789	612636
370120 INSTANT PRINT FILM UNEXPOSED		163		2964
370130 OTH UNEXPOSED PLATE>255MM	22804	394689	34492	287640
370191 O.PL/FILM-COLOUR PHOTOGRAPHY		92		8317
370199 OTH PHOTOGRAP/PLAT/FILM/UNEXPS	43	6304		225
370210 PHOT-FILM ROLL UNEXPOSE,X-RAY		87		10844
370231 OTH PHOT/FILM ROLL<105MM		401	429	969
370239 OTH PHOT FILM ROLL ST/UNEXPOSE	547	2157		7781
370243 PHOT FILM W>610MM,L<200M	12787	56410	1645	46640
370244 PHOT FILMW>105MM BUT<610MM	30310	318542	19374	396740
370252 PHOT FILM W<16MM-COLOUR				71
370254 PHOT FILM W-16MM-35MM/L<30MM				3
370255 PHOT FILM W-16MM-35MM,L>30MC/L				1549
370297 PHOT FILM ROLL W-</=35MM/L<30M				266
370310 PHOT PAPER/BOARD/TEXT W>610MM	826	3257		896
370320 PHOT PAPER/BOARD/TEXT UNEX/COL	3095	45599	509	23494
370390 OTH PHOT PAPER/BOARD TEXT UNEX	16012	87057	15617	81785
370400 PHOT PLAT/FILM PAPER/BOARD EXP	152	3120	5037	7065
370590 OTH PHOT PLAT/FILM		377		1711
370610 CINEMAGRAPHIC FILM EXPO/DEVEL	44	4095	1590	17031
370690 OTH CINEMA FILM EXPOSE DEVELOP	528	4900	606	3626
370710 SENSITISING EMULSIONS	9367	61226	2630	52260

Contd.

10.11 Imports by Economic Categories (Detail)

(In Thousand Rupees)

ITEMS	FEBRUARY, 2015	FROM JULY, 2014	FEBRUARY, 2014	FROM JULY, 2013
370790 OTH CHEM PREP,PHOTOGRAPHIC USE	17747	132905	15509	100671
380110 ARTIFICIAL GRAPHITE	4195	31034	2415	10456
380120 COLOIDAL/SEMI COLOIDL GRAPHITE	127	4107	173	3249
380130 CARBONEOUS PASTE ELECTRODE	2313	5617	3041	6057
380190 OTH,PREP GRAPHITE O/T CARBON	628	9094	362	4735
380210 ACTIVATED CARBON	18051	115149	21984	89552
380290 OTH ACT CARBON/NAT MINER PROD	10628	63233	13678	91638
380300 TALL OIL WHETHER/NOT REFINED	262	970		325
380400 RESIDUAL LYE FROM WOOD PULP NS	9676	105561	7019	80571
380510 GUM,WOOD,SULPHAT TURPENTIN OIL		885	951	1288
380590 OTH TERPENIC OIL CONIFER WOOD	12389	61453	12504	44764
380610 ROSIN AND ROSIN ACIDS	56049	672640	45257	424520
380620 SALT OF ROSIN/RESIN ACIDS DERV	13214	65026		88794
380630 ESTERS GUMS	5339	76251	22393	66221
380690 OTH,ROSIN,SPIRIT,OIL,RUN GUMS	1961	57375	4288	43350
380700 WOOD TAR/OIL,CREOSOT,NAPHT ETC				28
380850 INSECTICIDE/RODENTICIDE/ETC		1252		2679
380891 OTHER INSECTICIDES	451832	2923693	510793	2747220
380892 FUNGICIDES	186222	2037226	224215	1834543
380893 HERBICID,ANTISPROUTING PRODUCT	249621	3903387	224303	2441314
380894 DISINFECTANTS	35704	193702	16584	119780
380899 PLANT-GROWTH REGULATORS R.O-71	2345	61934	14387	77537
380910 FINISHING AGENT AMYLACOUS SUBS		4874	1840	3555
380991 OTH FINISHING AGENT ETC TX ETC	189564	1848363	234099	1709075
380992 OTH FINISHING AGENT DYE CARIER	30152	164165	32479	172719
380993 OTH FINISHING AGENT DYE CARIER	63312	660976	84513	622934
381010 PICKLING PREP METAL SURFACE	17611	232866	87294	461785
381090 OTH PREP FOR METAL SURFACE	62744	284546	8290	60236
381111 ANTI-KNOCK PREP OF LEAD COMP				13
381119 OTHER,ANTI-KNOCK PREPARATIONS		15802	1558	17562
381121 ADD LUBRICATE,PET OIL BIT MINE	322622	3191006	446208	3096633
381129 OTH ADDITIVE LUBRICATING OIL	65115	1094549	185283	701767
381190 OTH PREP ADDITIVE FOR LIQU USE	193911	1430606	81116	1067431
381210 PREPARED RUBBER ACCELERATORS	24057	118484	12567	72410
381220 COMPOUND PLASTICIZER RUB PL	34	6894	17436	189143
381230 ANTI-OXIDISING PREPAR & COMPOU	64928	550706	57782	439202
381300 PREP/CHARG FIRE-EXTINGUISHERS	1048	31192	2067	30762
381400 ORGAN COMP SOLVENT/THINNER NES	23308	243248	81864	248736
381511 SUPORTED CATALYST WITH NI/COMP	14115	104334	2636	53466
381512 SUPORTED CATALYST WITH PR/METL		77550	865	74458
381519 OTHER,SUPPORTED CATALYSTS	113514	423726	17526	277741
381600 REFRACTORY CEMENT,MORTARS,CONS	57175	320010	37961	276595
381700 MIXE ALKYL-BENZEN&MIX AL-NAPHT	430364	5670064	646833	4601295
381800 CHEM ELEMENT/COMP DOP-ELECTRON	1093	2343	78	22710
381900 HYDRALIC BRAKE FLUIDS/LIQUIDS	5766	65069	9074	74127
382000 ANTI-FREEZING PREP/DEICE FLUID	5577	93375	5863	77251
382100 PREP CULTURE MEDIA MICRO-ORGAN	9575	46944	3790	40762
382200 DIAGNOSTIC/LAB REAGENTS/PR-DIA	495388	3760825	362896	3361676
382311 STEARIC ACID	14638	183968	16397	140023
382312 OLEIC (OLIVE) ACID		22287		24693
382313 TALL OIL FATTY ACIDS		12885	2842	11264
382319 OTH INDUS MONOCARBOXYLIC F.ACI	270835	2416281	229229	2150095

Contd.

10.11 Imports by Economic Categories (Detail)

(In Thousand Rupees)

ITEMS	FEBRUARY, 2015	FROM JULY, 2014	FEBRUARY, 2014	FROM JULY, 2013
382370 INDUSTRIAL FATTY ALCOHOLS	24676	126437	7387	51996
382410 PREP BINDER FOUNDRY MOUL CORES	14755	84787	5687	62129
382430 NON-AGGLOMERATED METAL CARBIDE				43
382440 PREPARED ADDITIVES FOR CEMENT	25272	167453	17769	208831
382450 NON-REFRACTORY MORTAR CONCRETE	777	11656	143	9852
382460 SORBITOL O/TH SUB-H-NO.2905.44	47425	450243	66507	306777
382475 MIX CON CARBON TETRACHLORIDE		2		
382478 CON (PFCs)/(HFCs)BUT NOT(CFCs)	8038	24589	1070	2475
382479 OTH MIX CON HALOGE DER OF METH	4991	110080	22164	113371
382481 MIX CON OXIRANE(ETHYLE OXIDE)			8	94
382490 OTH,CHEMICAL PRODUCT/PREPARA	1549042	10969257	1378741	10702707
382549 OTH WASTE ORGANIC SOLVANTS		25		
382590 OTH RESIDUAL OF CEHM.INDUSTRY		67		510
390110 POLYETHYLENE SP GRAVITY<0.94	2316179	20060351	2549672	17644332
390120 POLYETHYLENE SP.GRAVITY>0.94	2696432	15370014	1320605	12252067
390130 ETHYLENE-VINYL ACETATE COPLMER	131919	1524559	202999	1344857
390190 OTH POLYMER OF ETHYLENE P.FORM	94073	1525431	180066	978744
390210 POLYPROPYLENE	2920511	26738233	4130613	28821234
390220 POLYISOBUTYLENE	174	38346	2103	30901
390230 PROPYLENE COPOLYMERS	786521	7244243	924219	7084790
390290 OTHER OLEFINS IN PRIMARY FORMS	14516	169435	17533	161111
390311 POLYSTYRENE EXPANSIBLE	15110	80406	12012	72601
390319 OTHER POLYSTYRENE	42190	334087	45688	371871
390320 STYRENE-ACRYLONITRILE COPOLYMR	23673	211459	36762	209682
390330 ACRYLONITRILE-BUTADINE-STYRENE	238853	1656207	276694	1926182
390390 OTH POLYMERS OF STYRENE,P-FORM	10291	110408	6028	87279
390410 POLYVINYL CHLORIDE,UNMIX SUBST	167612	2445988	175225	1843814
390421 OTH POLYVINYL CHLORIDE,NON-PLA	13239	70898	9959	68340
390422 OTH POLYVINYL CHLORIDE PLASTIC	25486	183276	22425	180645
390430 VINYL CHLORIDE VINYL ACETATE	1188	25212	1518	36473
390440 OTH VINYL CHLORIDE COPOLYMERS	20274	60506	11481	69721
390461 POLYTETRALUOROETHYLENE		552	2391	3237
390469 OTHER, FLUORO-POLYMERS		7950		6207
390490 OTH POLYMERS OF VINYL CHLORIDE	2200	8817	1819	7843
390512 POLYVINYL ACETATE AQUE DISPERS	4796	27023	5765	34906
390519 OTH POLYVINYL ACETATE (PVA)		30731	364	37243
390521 VINYL ACETATE COPOLYMERS AQUEO	47388	316031	57076	301022
390529 OTH VINYL ACETATE COPOLYMERS	287	94478	11085	89499
390530 POLYVINYL ALCOHOL W/N CON UNHY	98832	1195901	232567	1615055
390591 COPOLYMERS	1013	10203	4276	11545
390599 POLYMERS OF OTHER VINYL ESTERS	29535	232786	21657	179535
390610 POLYMETHYL METHACRYLATE	15596	123864	18458	123726
390690 OTHER,ACRYLIC POLYMERS P/FORMS	325941	2860168	367367	2621837
390710 POLYACETALS	8967	120834	4830	92754
390720 OTHER POLYETHERS	963456	6958474	1024990	6811278
390730 EPOXIDE RESINS	44341	490684	62157	561068
390740 POLYCARBONATES	80503	705896	82860	489562
390750 ALKYD RESINS	10921	212367	10961	95700
390760 POLYETHYLENE TEREPTHACATE(PET)	397841	3163244	302757	1898164
390770 POLY(LACTIC ACID)		28384		9479
390791 OTHER POLYESTERS, UNSATURATED	2392	21630	8076	31925
390799 OTH POLYESTERS IN PRIMARY FORMS	26346	244959	42386	296794

Contd.

10.11 Imports by Economic Categories (Detail)

(In Thousand Rupees)

ITEMS	FEBRUARY, 2015	FROM JULY, 2014	FEBRUARY, 2014	FROM JULY, 2013
390810 POLYAMIDE-6,-11,-12,-6,6,-6,10	11902	147946	31695	139831
390890 OTH POLYAMIDE IN PRIMAR FORM	25739	264201	17329	199836
390910 UREA RESINS, THIOUREA RESINS	4773	34325	3732	39859
390920 MALAMINE RESINS	14069	121204	10712	111310
390930 OTHER AMINO-RESINS	530	3768		3101
390940 PHENOLIC RESINS	21342	183519	31195	172983
390950 POLYURETHANES	164234	1646667	228690	1664295
391000 SILICONES IN PRIMARY FORMS.	165405	2107108	226710	1829808
391110 PETROL/COUMARONE,INDENE RESINS	13919	86855	3363	51306
391190 OTH,POLYSULPHIDE,SULPHONE/PLAS	6897	83651	9395	84696
391211 CELLULOSE ACETATES,NON-PLASTI				502
391212 CELLULOSE ACETATES,PLASTICISED			74	82
391220 CELLULOSE NITRATES(INCL COLLO)	37716	504171	61427	450756
391231 CARBOXYMETHYL CELLULOSE & SALT	72852	1014156	170497	690206
391239 OTHER CELLULOSE ETHERS	126946	976055	136857	1262412
391290 OTH CELLULOSE & CHEM DERIVATIV	25998	241192	21715	211439
391310 ALGINIC ACID,ITS SALTS & ESTER	186252	1231008	191465	1088118
391390 OTH NATURAL POLYMERS/MODIFI	13266	274862	31885	196267
391400 ION-EXCHANGERS BASED ON POLYMR	106857	256760	20047	192300
391510 WASTE,ETC OF ETHLY/POLYM/PLAST		10003	2579	9338
391520 WASTE,ETC OF STYRENE/POLY/PLAS	558	40417	26567	26567
391530 WASTEETC OF VINYL-CHLORIDE/PL	81863	651221	115680	592630
391590 WASTE,ETC PLASTIC/PARING	49673	380809	64163	561040
391610 MONOFILAMENT D>1MM RD/ST/PROFI	406	16447	12308	20268
391620 MONOFILAMENT D>1MM-PL PO VICHL	3097	47874	6007	26090
391690 OTH MONOFIL D>1MM PLASTIC-TOH	14408	83977	18583	65737
391710 ARTIFI GUTS OF HARDEN PROTEIN	2713	5605		7329
391721 TUBE,PIPE HOSES,RIGID,OF POLYM	13190	82127	4489	40029
391722 TUBE,PIPE HOSES,POLYMER OF PRO	580	48516	7065	40850
391723 TUBE,PIPE ETC OF POLYMER VINYL	11390	108645	8254	89192
391729 TUBE,PIPE HOSE,RIGID,OTH PLAST	3280	104801	524	38266
391731 FLEXIBLE TUBE,PIPE B-PRE27.6MP	14541	109466	8197	48185
391732 OTH,TUBE,PIPE HOSE W/OUT FITNG	300	10955	2163	21409
391733 OTH TUBE,PIPE NOT REINFORCED	152	10357	1947	7000
391739 OTHER TUBES,PIPES AND HOSES,	27807	314924	121410	425879
391890 FLOOR COVERING OF OTH PLASTICS	16833	134318	6879	41393
391910 SELF ADHESIVE PLAT,ETC W<20CM	93123	881102	91908	615206
391990 OTH,SELF-ADHESIV PLATE,W>20CM	266545	2060353	230626	1678515
392010 OTH PLATES,ETC PLASNON-CELULAR	125713	1147003	125155	959131
392020 OTH PLATE,ETC PLAST NOT REINFO	108371	949586	150207	908973
392030 OTH PLATE,SHEET,ETC OF PLASTIC	16625	151674	4113	193817
392043 OTH PLATE,MAT OF VINYL CHLORID	33465	234100	22414	204406
392049 OTH PLAT,ETC VINYL CHLORID FLX	111172	852781	83789	604219
392051 OTH PLATE,ETC ACRYLIC POLYMERS	2751	51014	859	46065
392059 OTH PLAT,ETC OTH ACRYLPOLYEER	2389	20401	258	7966
392061 POLY CARBONATE IN PLATE, ETC	1339	9100	1145	21943
392062 OTH PLATE ETC POLY(ETH TEREPH)	3755	124170	43128	279259
392063 OTH PLATE ETC UNSAT-POLYESTERS	5306	168469	38117	171224
392069 OTH PLATES ETC OF OTH POLYESTR	14717	58168	12603	92211
392071 OTH PLAT ETC PLAS OF REG CELUL	611	6833		6060
392073 OTH PLATETC PLASTIC NON CELLU		130	1275	1566
392079 OTH PLAT ETC-PLAS OF CEL DERIV		207	1062	1062

Contd.

10.11 Imports by Economic Categories (Detail)

(In Thousand Rupees)

ITEMS	FEBRUARY, 2015	FROM JULY, 2014	FEBRUARY, 2014	FROM JULY, 2013
392091 OTH PLATETC PLAS OF PO BUTRAL	4999	19571	991	19465
392092 OTH PLAT ETC-PLAS OF POLYAMIDE	1466	15561		15715
392093 OTH PLAT ETC-PLAS OF AMINO-RES		162	467	467
392094 OTH PLAT ETC-PLAS OF PHENORES	1569	14240	222	2252
392099 OTH PLAT ETC-PLAS OF OTH PLAST	37928	393830	66745	342507
392111 PLATES ETC OF PLAS POLY/STYREN	1792	13987	158	3953
392112 PLAT ETC PLASTIC CEL P-VIN-CHL	31675	363806	40128	266833
392113 PLAT ETC PLA CEL OF POLUURETHA	49768	666412	200215	1291050
392114 PLAT ETC PLA CEL OF REGERATED		8440	2311	9468
392119 FLAT SHET ETC PLA CEL OTH PLAS	16416	179008	30649	332724
392690 OTH, ARTICLES OF PLASTICS	313852	2532715	310450	2450166
400110 NATURAL RUBBER LATEX	178856	1783941	293685	2409752
400121 SMOKED SHEETS	70493	991977	141483	871197
400122 TECH SPECIFIED NATURAL RUBBER	126919	1148352	185866	1567160
400129 OTHER NATURAL RUBBER	15066	118530	18951	191184
400130 BALATA,GUTTA-PARCHA,CHICLE ETC				404
400211 STYRENE-BUTADIENE RUBBER LATEX	65955	810685	171067	891996
400219 STYREN BUTADIEN RUBER CARBXyla	179229	2069023	258186	1750173
400220 BUTADIENE RUBBER (BR)	2908	112955	58470	325268
400231 ISOBUTENE-ISOPRENE RUBBER(IIR)	94774	840487	170595	1224055
400239 OTH,HALO-ISOBUTENE-ISOPRENE RU	76	83381	17828	159184
400241 CHLOROPRENE RUBBER LATEX (CR),		424		
400249 CHLOROPRENE RUBBER O/THAN LATX	38583	291365	34424	275393
400251 ACRYL BUTADIENE RUBBER LATEX		250	9521	50966
400259 ACRYL BUTAD RUBBER O/THAN LATEX	21730	290588	43489	223108
400270 ETHYL PROPLENE-NON-CONJUGATED	18681	145768	18845	229813
400291 OTH SYNTHETIC RUBBER FACTICE		917	27175	142817
400299 OTH SYN RUBBER FACTICE D/F OIL	7266	130597	17370	125226
400300 RECLAIMED RUBBER PRIMARY FORM	12020	233225	31405	230354
400400 WASTE,PAROMGS&SCRAP O/TH H-RUB	50534	790444	129442	950850
400510 COMP WITH CARBON BLACK OR SILI	8185	100488	17371	113189
400520 SOLUTION/DISPERS O/T H-4005.10		276		216
400591 PLATE,SHEET STRIP UN-VUL RUBER	444	7297	585	2449
400599 OTHER COMPOUNDED RUBBER	6322	158769	5027	124780
400690 OTH FORM&ARTIC UNVULCAN RUBBER	18975	47662	1276	7996
400700 UNVULCA RUBBER THREAD & CORD	17640	128752	12122	119814
400811 PLATE,SHEET ETC CELLU VULC RUB	4220	41300	11469	85125
400819 RODS&OTH FORMS OF CEL.VULC RUB	15	11736	1311	8487
400821 PLAT,SHET N-CELU VULCANI RUBER	37235	383476	16737	226883
400829 RODS&OTH FORM OF N/CEL VUL RUB	3781	50859	5363	56147
400911 TUBE,PIPE OF RUBBER W/O.FITING	23933	211530	17070	140711
400912 TUBE,PIPE OF RUBER WITH FITING	4172	17445	2410	13968
400921 TUBE,PIPE OF RUB W/O.METL.FIT	928	31415	3038	123788
400922 TUBE,PIPE OF RUB WITH METL.FIT	619	5971	748	12467
400931 TUBE,PIPE RUB W/O TEX.METL.FIT	49140	103997	4993	50424
400932 TUBE,PIPE RUB W/TEX.METL.FIT	4198	23535	799	5973
400941 TUBE,PIPE RUB W/O OTH.METL.FIT	4318	38534	4505	40754
401700 HARD RUBER IN ALL FORMS/ARTICL	1593	10857	5162	15783
410120 W.HID&SKIN BOV.WT8-10KG.UN.SPL	11598	31143	9280	19224
410150 WHOLE,HIDE/SK BOV ANI F>16 KG	49447	496922	41930	293142
410190 OTH HIDES INCL BUTT,BEND&BELIE		4940		13664
410210 RAW SKINS OF SHEEP/LAMB W/WOOL	227005	2422225	467551	3612518

Contd.

10.11 Imports by Economic Categories (Detail)

(In Thousand Rupees)

ITEMS	FEBRUARY, 2015	FROM JULY, 2014	FEBRUARY, 2014	FROM JULY, 2013
410221 RAW SK SHEP/LAM W-OUT WOOL PKD	45267	173455	90129	267900
410229 OTH RAW SK SHEP/LAM W/OUT WOOL	45623	216420	5303	39937
410320 RAW HIDES & SKINS OF REPTILES		5217		
410390 OTH,HID/SK FRE SALTED,DRIED,LA	82774	736743	99487	495283
410411 HIDE/SKIN FULL GRAIN UNSPLIT		23025	939	16369
410419 OTH HIDE,SKIN WET STATE	13750	118963	9851	171273
410441 HIDE,SKIN FULL GRAIN DRY STATE		23193		25930
410449 OTHER HIDES DRY STATE(CRUST)	446	34007	2214	6631
410510 WET BLUE LAMB,SHEEP SKIN	140868	883330	136922	1187335
410530 SHEEP/LAMB SKIN NO WOOL CRUST		10520	3027	39327
410621 GOAT/KID SKIN WET BLUE	49376	474094	37147	546733
410622 GOAT/KID SKIN CRUST	6936	78938	28947	159422
410691 OTH WET BLUE SKINS		34	2600	8630
410692 OTH SKINS DRY STATE CRUST	3629	3629		
410711 WHOLE HIDE SKIN FULL GRAIN BOV		3057		2469
410712 WHOLE HIDE/SKIN GRAIN SPLIT BV		3138	289	13006
410719 OTH WHOLE HIDE/SKIN BOV ANIMAL	22450	597611	34410	446927
410791 OTH HIDE INCL SIDES FULL GRAIN		189		
410792 OTH HIDE INCL SIDE GRAIN SPLIT		16169		2685
410799 OTH LEATHER FURTHER PREPARED	3159	83145	2866	90725
411200 PREPARED LEATHER SHEEP/LAMB	2623	47812	1299	39359
411310 LEATHER PREP.AFTER TANN GOAT	6045	142049	1441	113257
411390 OTH LEA FURTHER PREP.AFTR TANE	4898	42149	2778	13209
411410 CHOMIS LEATHER		168		
411420 PATENT LAMINATED METALIS LEATH	88	15776	85	2587
411510 COMP. LEATHER WITH BASIS LEATH	4114	100195	10766	55999
411520 PARINGS, OTH WASTE OF LEATHER	1831	5268		21297
420600 ARTI OF GUT OF BLADER/ TENDONS				5
430110 MINK SKINS,RAW,WHOLE/W/O HD,TA				128
430219 OTH,FURSKINS,WHOLE,W&W/OUT H&T	215	15993	623	25998
440110 FUEL WOOD,IN LOGS,BILLETS ETC		193		52
440122 WOOD IN CHIPS OR PART NON-CON				620
440310 WOOD TRET WITH PAINT,STAIN ETC		26247		47327
440320 OTH,CONIFEROUS SPECIES ROUGH	17192	124075	16168	64951
440349 OTH,WOOD,NON-CONF SPECIES ROUG	33509	189601	39931	266139
440391 OTH WOOD OAK LOGS NON-CONFIFER		443		258
440399 WOOD OF OTHER NON-CONF SPECIES	49971	507593	26678	308493
440410 CONIFEROUS	14883	47803	4150	34475
440420 NON-CONIFEROUS		5		229
440799 OTH WOOD NON-CONF.SPECIES	150583	1164683	116828	860190
440810 CONIFEROUS SHEET FOR VENEERING	9815	53588	17135	58175
440831 VENEER/DARK RED MERANTI SHEETS	1361	2907		
440839 OTH VENEER SHEET/TROPICAL WOOD	7526	37338	5309	34115
440929 OTHER NON-CONIFEROUS WOOD	352	1603		2693
441011 PARTICLE BOARD OF WOOD	6258	106851	3468	86994
441012 ORENTED STRAND BOARB UN-WORKED	2323	7480		4554
441019 OTH P-BOARD OF LIGNEOUS MATERI	35	408	27	27
441090 OTH P-BOARD NOT AGGLOM W-RESIN	9	1700	469	793
441112 MEDIUM DENSITY BOARD (MDF)	109555	833887	85303	717718
441113 (MDF)THICKNESS 5MM TO 9MM	12406	201056	26887	161200
441114 (MDF)THICKNESS EXCEEDING - 9MM	51108	848102	82603	741396
441192 OTH (MDF)DENSITY EXC 0.8 g/cm3		162		168

Contd.

10.11 Imports by Economic Categories (Detail)

(In Thousand Rupees)

ITEMS	FEBRUARY, 2015	FROM JULY, 2014	FEBRUARY, 2014	FROM JULY, 2013
441193 OTH (MDF)DENSITY 0.5-0.8g/cm3	100313	838317	105522	833344
441194 OTH (MDF)DENSITY NOT> 0.5g/cm3	1083	9427	1006	7560
441210 P-WOOD,VENEER PANELS OF BAMBOO		228	164	201
441231 OTH P-WOOD OF WOOD SHEET -6MM				4080
441232 OT P-W OUTER PLY NON-CONIFE-WD	25844	190254	17858	121367
441239 OTH PW CONSIST OF WD SHEET-6MM	9685	61297	8103	31830
441294 OTH BLOCKBOARD,LAMINATED&BATEN		5958	580	3159
441299 OTH PW CONSIST OF WOOD SHEET	467	1690	1371	14111
441400 WOODEN FRAMES FOR PAINTINGS	1628	6375	1255	9064
441510 CASES,BOXES,CRATES,SIM/PACKING	118	39872	844	2794
441520 BOX PALLETS& OTHER LOAD BOARD	3	12835		38
442190 OTHER,ARTICLES OF WOOD	13583	95744	25024	72560
450110 NATURAL CORK,RAW/SIMPLY PREPAR		3556		1116
450190 WASTE CORK,CRUSHED,GRANULATED	287	6403		6442
450310 CORKS AND STOPPERS		6		5
450390 OTHER ARTICLE OF NATURAL CORK		50		43
450410 BLOCK PLATE SHEET,STRIP CORK	900	12075	975	13932
460290 OTH BASKET/WICKERWORK/LOOFAH	451	3876	310	1764
470100 MECHANICAL WOOD PULP		324226	28537	372034
470200 CHEM WOODPULP,DISSOLVING GRADE	3836	71295	11988	93655
470311 CHEM WOODPULP UNBLECHED CONIFE	12780	555305	99780	527467
470319 CHEM WOODPULP UNBLE NON CONIFE			1953	11695
470321 CHEM WOODPULPSEMIBLEACH/BLEACH	246495	2246160	281507	2729280
470329 OTH CHEMWOODPULP BLE/SEMI-BLEH	105892	1932159	301925	1951226
470421 CHEM WOODPULP,S-BLE/BLE CONIFE				7970
470429 CHE W-PULP,S-BLE/BLE NON-CONIF	30973	186650	56094	224336
470500 SEMI-CHEMICAL WOOD PULP		675391	110002	656738
470620 PULP OF FIBRES DERI FROM W-SCR	1359	25348		18763
470693 PULP OBTAIN.COMBIN OF CHE/MECH				
470710 UN-BLEACHED KRAFT PAPER		96361	8060	219580
470720 RECOVERED PAPER/PAPER BOARD BL		97		4630
470730 PAPER/PAPERBOARD MACHINE PULP	5796	13287		4596
470790 WASTE & SCRAP OF OTHER PAPER	170887	1315669	139842	1671817
480100 NEWSPRINT,IN ROLLS OR SHEETS	349504	4056228	381579	3548776
480210 HAND-MADE PAPER & PAPERBOARD	204	492	45	1244
480220 PAPER/P-BOARD PHOTO-SENSITIVE	25	3789	117	508
480240 WALL PAPER BASE	18	74		
480254 OTH PAPER & PAPERBOARD<40G/SQM	13177	56347	4797	52807
480255 OTH PAPER&PAPERBOARD>40-G/SQM	322944	1804822	255613	1791599
480256 OTH PAPER&PAPERBOARD IN SHEETS	94680	481014	17894	17909
480257 OTH PAPER WT 40-150 G/M2	11917	292178	30667	275421
480258 PAPER & BOARD WT>150G/M2	33694	409547	23294	206999
480261 OTH PAPER&PAPERBOARD IN ROLLS		442	676	4299
480262 OTH PAPER&PAPER BOARD IN SHEET	189121	1531003	176887	1602405
480269 OTH U-C CARBONISING BASE PAPER	647	9558	736	11025
480300 TOILET FACIAC TISSUE/TOWEL ETC	30520	180914	20578	149317
480411 KRAFTINER UN COATED UN-BLEACH	136529	979460	69253	724869
480419 OTH KRAFTLINER UNCOAT ROL/SHET	67558	599685	34766	369007
480421 SACK KRAFT PAPER,UNBLEACHED	499825	3225822	354289	2398988
480429 OTH SACK KRAFT PAP UN-COT RISH	10	21747		36845
480431 OTH KRAFT P1BORD WT150G/SQMUNB	15534	225673	30607	233215
480439 OTH UNC K-P/BORD WT150G/SQMUB	12226	176699	64039	236366

Contd.

10.11 Imports by Economic Categories (Detail)

(In Thousand Rupees)

ITEMS	FEBRUARY, 2015	FROM JULY, 2014	FEBRUARY, 2014	FROM JULY, 2013
480441 OTH KR.P/BORD W>150G<2259-UNBL				691
480442 OTH KRAFT 150-225G BLECH		17250	3208	7483
480449 OTH KRAFT PAPER IN ROCC/SEETS		3265	2243	15566
480451 OTH KRAFT PAPER 225G ON BLEACH		5491		3372
480459 OTH KRAFT PAPER IN ROLL 225G	15	64181	2	7501
480511 SEMI-CHEMICAL FLOUTING PAPER		95351	5556	79550
480512 STRAW FLUTING PAPER	31	99		2250
480519 OTHER FLUTING PAPER	32707	367781	3447	159085
480524 TESTLINER BD WT150G/M2 OR LESS	9955	91369	5758	78940
480525 TESTLINER BOARD WT>150 G/M2	10391	123496	17399	153339
480530 WRAPPING PAPER,UNCOAT	9675	209303	26420	237010
480540 FILTER PAPER/PAPERBOARD,UNCOAT	6428	14650	1266	18744
480550 FELT PAPER/PAPERBOARD,UNCOATED			4093	5263
480591 OTH P&P/ BOARD<150G UNCOATED	24159	188412	28829	202061
480592 OTH P&P/BOARD 150-225G UNCOAT		101848		71511
480593 OTH P & P BOARD<225G UNCOATED	12120	117199	12232	111358
480610 VEGETABLE PARCHMENT PAPER		3882	3597	6721
480620 GREASEPROOF PAPERS		12155	2139	12650
480630 TRACING PAPERS	2394	19876		16996
480640 CLASSINE/GLAZED TRANSPA PAPER	6115	95371	4244	44223
480700 COMPOSITE P/BOARD STICKING FLA	5920	41168	4125	32963
480810 CORRUGATED P&P/BOARD PERFORTEED		264		950
480840 SACK KRAFT PAPER CREPED/EMBOSD	1302	3140		1844
480890 OTH PAPER,CREPED/EMBOSSD/PERF	5531	32328	5313	26795
480920 SELF COPY PAPER	25058	272736	69771	245522
480990 OTH COPYING / TRANSFER PAPERS	4863	29365	2094	21869
481013 P&P/BOARD FOR WRITING/PRINTING	83289	850357	100926	1239685
481014 P&P/B IN SHEET 1-SIDE<435/297M	1218	1357		
481019 OTH PAPER&PAPERBOARD IN SHEET	43754	378337	35480	746051
481022 LIGHT WEIGHT COATED PAPER		9543	182	5846
481029 OTH LIGHT WEIGHT COATED PAPER	231376	2209467	162848	495855
481031 KRAFT PAPER&BOARD WT 150G/M2		1201		
481032 KRAFT PAPER&P/BOARD WT>150G/M2	1543	46963	4286	32062
481039 OTH KRAFT PAPER&P/BOARD BLEACH	385	5901	975	10629
481092 OTH PAPER&P/BOARD MULTI-PLY	976108	7008090	703503	4533898
481099 OTH PAPER&P/BOARD COATED	44292	233685	26524	165751
481110 P&P/BOARD,TARRED,BITUMINISED	89	3689	110	3499
481141 GUMMED ADHESIVE PAPER & BOARD	190553	887056	105660	1211471
481149 OTH GUMMED/ADHESIVE P&P/BOARD	7146	156513	10578	111651
481151 PAPER&PAPER BOARD PLASTIC COAT				75
481159 OTH P&P/BOARD PLASIC COAT.	134978	2069096	309416	2013469
481160 P&P/BOARD COATED WAX COVERED.	39626	323115	68019	465644
481190 OTH P&P/B CELLULOSE WADDING	143834	1030547	136154	950943
481320 CIGRETTE PAPER IN ROLL WTH SCM	55549	460131	82303	504634
481390 OTH CIGARET PAPER,BOOKLET/TUBE	64490	489432	96452	374314
481420 WALL PAPER COVERD WITH GRANITE	24888	110502	6469	40878
491199 OTHER, PRINTED MATTER	23811	588416	36679	286778
500100 SILK-WORM COCOONS FOR REELING		1138		
500200 RAW SILK (NOT THROWN)	13984	80016	12961	48683
500300 SILK WASTE, YARN WASTE&G-STOCK		2595		1490
500400 SILK YARN,NOT RETAIL SALE	19097	246746	72309	290756
500500 YARN SPUN FROM SILK,WASTE NRS	49805	408407	27812	355330

Contd.

10.11 Imports by Economic Categories (Detail)

(In Thousand Rupees)

ITEMS	FEBRUARY, 2015	FROM JULY, 2014	FEBRUARY, 2014	FROM JULY, 2013
500790 OTHER SILK FABRICS	275958	1857010	129641	600360
510111 SHON WOOL GREASY	67	9606	10608	10608
510119 OTHER GREASY FLEECE WSHED WOOL	17254	372367	6600	213106
510121 SHORN WOOL, DEGREASED				8608
510129 OTHER DEGREASED WOOL NOT CORBO		34113		5060
510130 CARBONISED WOOL	10803	53983		102456
510219 OTH FINE ANIMAL HAIR KASHMIR		10081	663	663
510220 COARSE ANIMAL HAIR	783	788		
510510 CARDED WOOL	228	1249	1037	1037
510521 COMBED WOOL IN FRAGMENTS				2481
510529 OTHER WOOLTOPS&COMBED WOOL		19465		24107
510531 FINE ANIMAL HAIR,CARDED/COMBED		18730		22843
510539 OTH F-ANIMAL HAIR,CARD/COMBED		65		
510610 YARN OF CARDED WOOL 85% WT WOL	19331	196742	64818	192691
510620 YARN OF CARDED WOOL<85% W WOL	21666	147824	9807	97585
510710 YARN OF COMBED WOOL-WOOL=/>85%	12263	49256		3829
510720 YARN OF COMBED WOOL-WEIGHT<85%	2601	12281		4258
510910 YARN OF WOOL /ANIMAL HAIR 85%>		2477		
511300 WOV. FAB. COARSE ANIMAL HAIR.				1351
520100 COTTON, NOT CARDED OR COMBED.	3263147	17596826	10248040	41618712
520210 YARN WASTE(INCL.THREAD WASTE)	1947	16442	1787	12870
520299 OTHER COTTON WASTE	19578	143803	9023	72876
520300 COTTON, CARDED OR COMBED.		1679		4702
520411 COTTON SEWING THREAD 85%/MORE				1302
520419 OTH COTTON SEWING THREAD 85%>	1385	3835	34	4793
520420 COTTON SEWING THREAD,RETL SALE		840	933	4643
520511 SIN.COT.YAR.U.COM.FIB.D-714.29	70830	216703	36354	636241
520512 S-COT.YARN UCF.D-232.56-714.29	31996	494581	337677	1113931
520513 S-COT.YARN UCF.D-192.31-232.56	12150	125513	111448	356794
520514 S-C. YARN UCF D-125.00-193.31.		39512		4905
520515 S/C YARN UCF.D< 125.00-193.31.		42463	32753	113519
520521 S/C YARN COM.FIB D-714.29/MORE			8007	16744
520522 S/C YARN LF.DX.232.56-714.29	45900	493340	77724	715178
520523 S/C.YARN LF.DX.192.31-232.56	31	22956	13684	392473
520524 S/C YARN COM.FIB.125-192.31-DX		50550	97126	390828
520526 S/C YARN LF. DX. 106.30-125.		228439	35512	152565
520527 S/C YARN COM.FIB.106-36-125-DX	168721	1629246	387278	2047140
520528 S/C YARN COMBED FIB.< 83.33-DX	149031	2071497	262117	2189789
520531 MUL/CAB.C/Y.ULF.>714.29DECITEX		33109	81741	1128790
520532 MUL/CAB C/Y ULF.232.56-714.29D	479	11289	17429	39968
520534 MUL/CAB.C/Y ULF.125-192.31 DX.			34606	53736
520535 MUL/CAB.C/Y UN.COM.FIB<125.DX.	41758	184871	173615	995682
520542 MUL/CAB.C/Y CF.232.56-714.29DX	13127	75135	669	22568
520543 MUL/CAB.C/Y CF.129.31-232.56DX		103		
520544 MUL/CAB.C/Y C.FIB-125-192.31DX		6477		11756
520547 MUL/CAB C.Y CF.83.33-106-38 DX				24802
520548 MUL/CAB.C/Y COM.FIB.< 83.33.DX		62614		43178
520611 S/C YARN UN COM. FIB>714.29 DX	6150	79631	6764	51733
520612 S/C YARN UN.COM. FIB.<71429.DX	18144	40049	11457	15557
520613 S/C.YARN UN.COM.FIB.<832.56DX.				2702
520614 S/C YARN UN.COM.FIB.<192.31DX				3044
520615 S/C YARN UN.COM. FIB.<125DX.		969		975

Contd.

10.11 Imports by Economic Categories (Detail)

(In Thousand Rupees)

ITEMS	FEBRUARY, 2015	FROM JULY, 2014	FEBRUARY, 2014	FROM JULY, 2013
520621 S/C YARN COMBED FIBRE 714-29DX				30
520622 S/C YARN COMBED FIB.<714.29DX	578	578		7085
520623 S/C YARN COMBED FIB.<232.56DX			7156	16522
520634 MUL/CAB C/Y UCF <192.31,125DX				252
520635 MUL/CAB C/Y UN-COM F/B<125DX		10290		16163
520642 MUL/CAB C/Y CF<714.29,232.56D				96
520710 C/Y CON>85 % WT OF COT PER-SAL	478	1132	58	95
521225 OTH W-FAB COT PRINTED>200G/SQM		1650	139	1588
530110 FLAX, RAW OR RETTED			2932	16089
530121 FLAX,BROKEN OR SCUTCHED N-SPUN	9345	20837	6566	18286
530129 OTH, FLAX,HACKLED NOT SPUN	34188	102274	5518	8977
530310 JUTE/OTH TEXT BAST FIB RAW/RET	534258	2919172	300523	2996832
530390 OTH, WASTE OF JUTE&TEXTILE FIB	20333	43307	5190	30148
530500 COCONUT,ABACA RAMIE,RAW/PROCE	14039	97517	31641	294906
530610 SINGLE FLAX YARN	10998	80191	7774	73638
530620 MULTIPLE OR CABLED YARN		293	258	1173
530710 SINGLE,YARN OF JUTE OR OTH FIB	27407	61413	12000	69087
530720 MULTIPLE OR CABLED YARN(RAMIE)	5476	31131		20004
530810 COIR YARN	3792	28427	3813	27832
531100 WOV FAB OF OTH VEG TEX FIB		2279		1260
540110 SEWING THREAD SYTHA FILAMENT	50622	414330	45915	624744
540120 SEWING THREAD ARTIFICIAL FILAM	181022	1263825	173750	1299541
540211 HIGH TENANCITY YARN OF ARAMIDS	13594	13594	1414	6286
540219 OTH HIGH TENANCITY NYLON YARN	6564	39704	1212	8749
540220 HIGH TEN YARN OF POLYESTERS	3330	46888	5801	15264
540231 FILAMENTS YARN NYLON POLY 50	94525	859527	137899	893350
540232 FILAMENTS YARN NYLON/OTH POLY	7009	119244	13005	167295
540233 FILAMENTS YARN OF POLYESTERS	1781839	13308535	2039176	14644298
540234 TEXTURED YARN OF POLYPROPYLENE	20489	119622	11142	55315
540239 OTH, SYNTHETIC FILAMENTS YARN	24928	281215	71004	234420
540244 OTH YARN SINGLE UN-TWIST/TWIST	351336	3243213	364732	3215744
540245 ELASTOMERIC YARN OF NYLON	71265	438616	30882	453897
540246 ELASTOMERIC YAR,POLY-PARTIALLY		38185	5340	29790
540247 ELASTOMERIC YARN OF POLYESTERS	686863	4270421	526798	3420892
540248 O-ELASTOMERIC OF SPANDEX/LYCRA	9330	56607	6055	26580
540249 OTH,YARN,SINGLE,50 TURNS/MTR	23025	123827	47244	313852
540251 OTH S/Y TWIST>50/M NYLON,POLYA		21701	6977	23080
540252 OTH S/Y TWS>50/M OF POLYESTER	38102	255546	35730	357921
540259 OTH S/Y TWS>50M OF OTH POLYEST		17766	5468	81604
540261 OTH Y-MULTIPLE/CAB NYLON/POLYM	99	66162	56656	348853
540262 OTH Y-MULTI/CAB OF POLYESTER	49663	716406	89935	508758
540269 OTH Y-MULTI/CAB NOT RETAIL SAL	11200	96435	3329	14601
540310 HIGH TENACITY YARN OF VISCOS				1
540331 OTH Y/S UN-TWST VISCOSE RAYON	649464	6601155	738953	6236577
540332 OTH Y/S VIS RAY >120TURNS/MTRS	236614	3252615	254898	1926786
540333 OTH YARN,SINGLE CELLULOSE ACET		33205		9670
540339 OTH ARTIF FILAMENT YARN SINGL	91797	401706	66542	296983
540341 OTHER YARN OF VISCOSE RAYON		33071		110036
540349 OTH ARTI FILAMENT YRN VIS RAYO		3002		1440
540411 ELASTOMERIC SYN-MONOFILAMENT		16059	1394	2941
540412 OTH MONOFILAMENT OF POLYPROPYL		18560		13167
540419 OTH SYN MONOFILAMENT OF 67-DEX	15204	109759	4889	68634

Contd.

10.11 Imports by Economic Categories (Detail)

(In Thousand Rupees)

ITEMS	FEBRUARY, 2015	FROM JULY, 2014	FEBRUARY, 2014	FROM JULY, 2013
540490 OTH SYNTH YARN & SYNTH TEX MAT	664	77986	6425	130538
540500 ARTIFICIAL MONOFILAMENT67D/MORE		499		
540834 OTH WOV FAB ART.FIL YARN PRINT		272		8
550110 SYN FIL TOW NYLON/O0POLYAMIDES				169
550120 SYN FILAMENT TOW OF POLYESTERS	3074	47505	8614	63561
550130 ACRYLIC OR MODACRYLIC	389975	2048135	328197	2086347
550190 SYNTHETIC FILAMENT TOW,N.S.		25374	6508	44618
550200 ARTIFICIAL FILAMENT TOW	392502	3114656	573988	3492122
550311 SYN STAPL FIB OF NY OF ARAMIDS	1557	15992		12291
550319 OTH SYN STSPL FIB NOT CARD/COM	104	169249	33191	86261
550320 SYN STA FIB POLYESTER N-CRD/CD	1460877	11336289	1515835	9566393
550330 SYN STA FIB ACRYLIC N-CRD/COMD	149770	2687860	287048	2274878
550340 SYN STAFIB POLYPROPYLENE N-C/C	803	8425		
550390 SYN STAPLE FIB NOT CARDED/COMB	38182	55471		26361
550410 ART-STA FIB VIS RAYON N-CRD/CO	1021896	12642241	1081458	8827008
550490 OTH ART STAPLE FIB NOT CARDED	294668	3857987	157964	2706385
550510 WASTE SYNTHETIC FIBRES	204	7101		4460
550520 WASTE ARTIFICIAL FIBRES		3604		
550610 SYN STA FIB CRD,COM SPIN NYLON		31369		
550620 SYN STA FIB CRD,COM SPN POLYES	51088	229010	47638	255974
550630 ACRYLIC FIBRES CARDED/COMBED		1561	8699	17504
550690 SYNTHETI FIB CARDED/COMBED NS		992		58
550700 ARTIFI STAPLE FIB CARDED/COM				1051
550810 SEWING THREAD SYN STAPLE FIBRE	31	18295	15004	87444
550820 SEWING THREAD ART STAPLE FIBRE		48855	5972	74894
550911 S/Y STA FIB 86% WT NYLON	49042	542738	17167	368343
550912 MULTI CAB YRN SYN FIB NYL 85%W		149		127109
550921 S/Y SYN STA FIB 85% WT POLYSTR	422532	3562152	444917	3613953
550922 MULTI STA FIB 85% W POLYESTER	124708	799507	35401	467895
550931 SINGLE YARN85% OR MORE ACRYLIC	57443	167012	24592	121760
550932 MUL/CAB YARN 85% ACRYLIC FIB	206537	700656	50541	265688
550941 SINGLE YARN 85% WT SYN STA FIB	9452	46161	20500	67938
550942 MUL/CAB YARN SYN STA FIB 85%WT				1476
550951 O/YRN POLYES STA FIB MIX ARTIF	228447	1968383	133965	1188913
550952 O/YRN MX WITH WOOL/FINE A-HAIR				1166
550953 OTH YRN OF POLYESTER MIX COTTN	34	22483	172	16075
550959 OTH YRN OF POLY STAPLE FIBRE	27414	272910	27327	286950
550961 O/YRN OF ACRYLIC S-FIB MX WOOL		76340		49823
550962 OTH YARN ACRYLIC MIX COTTON		4220		
550969 YARN ACRYLIC FIB NOT FOR R-SAL	48456	353092	110184	467198
550999 OTH YARN SYN FIB NOT FOR R-SAL	3980	74588	5022	64984
551011 S/YRN ART STA FIB>85% STAPLE-F	65018	892983	100371	638634
551012 MUL/CAB YARN ART STA FIB>85%W		27199	1640	26878
551030 O/YRN ART STA FIB MIX COT-NRS		17		
551090 O/YRN ATT STA FIB<85%ART ATA-F		4348	5515	51910
551120 YARN<85% BY WT SYN STAP FIBRE		18946		1649
560290 OTH FELTS,NOT IMPREGNATE,COAT	18378	122112	9950	74506
560311 N-WOVNS, M-MADE FILA>25G/SQM	97827	582875	81747	434286
560312 N-WOV,M-MAD FIL>25G/SQM>70GSQM	107068	816944	106522	513002
560313 N-WOVNS,M-MAD FIL>70G/SQM>150G	39967	241787	48961	284775
560314 N-WOV,M-MAD FLAME WT>150G/SQM	15926	130599	18895	129580
560391 OTH NONWOVENS, WT>25 G/SQM		3763	2803	4141

Contd.

10.11 Imports by Economic Categories (Detail)

(In Thousand Rupees)

ITEMS	FEBRUARY, 2015	FROM JULY, 2014	FEBRUARY, 2014	FROM JULY, 2013
560392 OTH N-WOV,WT>25G/SQM>70 G/SQM	6151	26193	12430	46615
560393 OTH,NON WOVEN>70G/SQM>150G/SQM	3742	19757	5206	28957
560394 OTH,N-WOVEN WEIGHING>150G/SQM	209263	1514824	197756	1041672
560410 RUBBER THREA AND CORD,TEX COVE	2107	24308	3578	47887
560490 OTHER,TEXTILE COVERED MATERIAL	15323	72684	7232	68637
581099 OTH TEXTILE MATERIAL.	108	492	5701	64552
581100 QUILTED TEXTILE PRODUCT PIECE.	4077	37304	2961	50728
590110 TEX FAB.GUM COATED/AMYLAC,SUBS	1552	25259	7637	41401
590290 OTH,TYRE CORD FAB YARN VIS-RYN		364		
590310 TEX.FAB.IMP,COV/LMTD PICAL.	127614	1004624	115718	798011
590320 TEX.FAB IMP,COATED,POLYURETHAN	172887	1423018	114619	789174
590490 OTH FLOOR COVERINGS, LINOLEUM		119		
590500 TEXTILE WALL COVERINGS.		98		79
590610 ADHESIVE TAPE < 20 CM	1317	17003	1176	9734
590691 RUBBERISED TEX FAB,KNIT/CROCH	428	7844		6821
590699 OTHER,RUBBERISED TEX FAB,N.S	12867	82880	26848	194804
590700 TEXTILE FABRICS O/W IMPG/COATD	17382	170359	38264	258937
630800 SETS OF WOVEN FABRICS AND YARN		35		70
630900 WORN CLOTHING&OTH WORN ARTICLE	848545	8141959	1162647	11889071
631010 USED&NEW RAGS,SCRAP,TWINE,ETC		2014	1766	4274
640590 OTHER FOOTWEAR	11083	79744	11781	92853
640610 OTH PARTS OF FOOTWEAR N.S.	324	44762	220	19281
640620 OUTER SOLE/HEEL OF RUB/PLASTIC	31998	116780	25418	115527
640690 PARTS OF FOOTWEAR/OTH MATERIAL	1803	25600	9506	70749
650100 HAT-FORM/BODY,HOODS OF FELT	6	237		23
700800 MUL-WALLED INSULATE UNIT GLASS	3750	79102	9517	28981
700910 REAR VIEW MIRRORS FOR VEHICLES	5062	43042	4181	27733
700991 UNFRAMED GLASS MIRRORS	75859	501612	81005	453647
701399 O-GLASSWARE INDOOR DECORATION	207214	1538159	123638	1025258
701890 OTH GLASS ART O/T IMI-JEWELERY	11437	50516	1330	33247
701911 SILVER/ROVINGYARN C/STAND=50MM		520		1078
701912 ROVINGS	19439	76984	9028	43519
702000 OTH ARTICLES OF GLASS	8768	32700	4791	82524
710121 CULTURED PEARLS UNWORKED				99
710239 OTH NON-IND DIAMOND WORK,N-MOU				80
710310 UN-WORKED/SIMPLY SAWN PRE-STON	1238	23114	80	3101
710399 OTH SEMI/PRE STONES WORKED N.S		42		4980
710590 OTH DUST/POWDER NAT SYN PRE ST		31		279
710610 SILVER POWDER		6		6
710691 SILVER UNWROUGHT	4400	421939		615119
710692 SEMI-MANUFACTURED SILVER	482	59999	1820	67379
711019 OTH PLATINUM OTH SEM MFG FORM		2930		17
711049 OTH MET-PLAT GRUD/ALOY S-MED F		179		13
730890 OTH STRUCTURE OF IRON OR STEEL	305892	3132794	140480	2476582
730900 RESERVATORS,TANKS,VATS SIMICONT	16561	132043	989	124913
731010 TANKS,CASKS,DRUMS,CANS,BOX>50	88	11319	4093	44006
731021 CAN,CLOSED BY SOLD/CIMP CAP<50	2213	64239	3535	85644
731029 OTH TANK,CASK,DRUM,BOX CAP<50	147179	622261	43023	405389
761090 ALUM STRUCTURE & PARTS N.E.S.	86050	510652	22497	79787
761100 ALUM RESERVOIRS,TANKS VATS ETC	64	162		213
761210 COLLAPSIBLE TUBULAR CONTA ALUM	3531	19217		20521
761290 OTH CASKS,DRUM,CAN,BOXES ALUMI	113173	1010913	176345	1165507

Contd.

10.11 Imports by Economic Categories (Detail)

(In Thousand Rupees)

ITEMS	FEBRUARY, 2015	FROM JULY, 2014	FEBRUARY, 2014	FROM JULY, 2013
890800 VESSELS&F-STRU FOR BREAKING UP	2693330	40107107	927354	58186879
900110 OPTICAL FIB,OPTI FIB BUNDLES	25451	230702	12069	187420
900120 SHEET,PLATE OF POLARISING MATE		397		
900130 CONTACT LENSES.	428	8122	1117	9271
900140 SPECTACLE LENSES OF GLASS.	3421	32331	2028	23969
900150 SPECTACLE LENSES OTH MATERIAL	7099	20069	322	3892
900190 OTH LENSES, PRISMS, MIRRORS	217	5146	158	3387
900211 OBJETIVE LENSE CAMRA/PROJECTOR	263	3482	1421	4242
900219 OTHER OBJECTIVE LENSES.	2522	5569	531	1969
900220 FILTERS FOR OBJECTIVE LENSES		203		124
900290 OTH,MOUNTED OPTICAL ELEMENTS	262	31320	742	7886
900311 FRAMS,MOUNTINGS OF PLASTICS	641	8493	684	1919
900319 FRAM,MOUNTING OF OTH MATERIAL	12431	43841	3579	15976
900390 PART FOR FRAMES&MOUNT SPECATLE	8	112		244
900410 SPECTACLES,GOGGLES SUNGLASSES	30512	208276	9746	161838
900590 PARTS/ACCESSORIE OF BINOCULARS	71	16897		507
900630 CAMERA USED IN UNDERWATE SURVY		15		82
900640 INSTANT PRINT CAMERAS		412		2830
900651 CAMERA(SLR) FOR FILM WD!>35MM	541	560		
900653 OTH CAMERA ROLL FILM OF35MM				346
900659 OTH CAMERA PHOTOGRAPHIC	294	8938		300
900661 DISCHARGE LAM FLASHLIGHT APPAR	118	773		93
900669 OTH PH-GRAPHIC FLASHLIGHT APPA	36	1112	18	1889
900691 PARTS,ACCE PHOTOGRAPHIC CAMERA	1266	5217	8	1963
B. CAPITAL GOODS TOTAL	28070496	253272846	23455109*	191525430
250100 SALT/PURE SODIUM CHLORIDE	3189	28110	1053	18978
250300 SULPHUR OF ALL KINDS	22609	389192	42897	756180
250410 NATURAL GRAPHITE OF ALL KINDS	12269	63225	7765	62991
250490 OTHER,NATURAL GRAPHITE		1523		246
250510 SILICA SANDS AND QUARTZ SANDS	1898	10036	567	11243
250590 OTHER NATURAL SANDS	995	24879	369	8932
250610 QUARTZ (O/T NATURAL SANDS)	1059	2452	5644	5858
250620 QUARTZITE ROUGHLY TRIMMED		254		3029
250700 KAOLIN & OTH KAOLIN CLAYS	38352	427962	62855	518200
250810 BENTONITE	7829	59612	1676	42835
250830 FIRE-CLAY		4554		1974
250840 OTHER CLAYS	11519	51290	4467	32923
250860 MULLITE		4092		
250870 CHAMOTTE OR DINAS EARTHS	733	1464		
250900 CHALK	5047	83622	6438	75289
251110 NATURAL BARIUM SULPHATE		19322	311	175882
251200 SILICEOUS FOSSIL MEALS	75	13238	2440	19349
251310 PUMIC STONE W/NOT HEAT TREATED	5209	44321	4419	30718
251320 EMERY,NATURAL CORUNDUM,GARNET	2645	34333	7042	38826
251511 MARBLE/TRAVERTINE,CRUDE ROUGH	42911	102501	41903	139525
251512 MARBLE,TRAVERTINE,MERELY CUT		2692	854	7732
251611 GRANITE,CRUDE/ROUGHLY TRIMMED		11532		7576
251612 GRANITE,MERELY CUT,BY SAWING	109	3476		668
251620 SANDSTONE,CRUDE/ROUGHLY TRIMED		1202		3213

Contd.

10.11 Imports by Economic Categories (Detail)

(In Thousand Rupees)

ITEMS	FEBRUARY, 2015	FROM JULY, 2014	FEBRUARY, 2014	FROM JULY, 2013
251690 OTH MONUMENTAL BUILDING STONE		1828		2311
251710 PEBBLES,GRAVEL/CRUSH STONE ETC	221	637		427
251741 GRANULES,CHIP & POWDER,MARBLE	26	5203		4894
251749 OTH GRANULE,CHIPPING & POWDER	46	800		128
251810 DOLOMITE, NOT CALCINED				1260
251830 DOLOMITE RAMMING MAX		7351		1658
251990 OTH FUSED MAGNESIA,DEAD BURNED	4367	76683	338	68280
252010 GYPSUM; ANHYDRITE	5811	28203	3696	28370
252020 PLASTERS OF CALCINED GYPSUM		4279		3367
252210 QUICKLIME	370	370		165
252220 SLAKED LIME		1501		2639
252230 HYDRAULIC LIME		29		50
252310 CEMENT CLINKERS	147	2856		1027
252321 WHITE PORTLAND CEMENT		223	21	1534
252329 OTHER PORTLAND CEMENT	71379	519545	152052	317919
252330 ALUMINOUS CEMENT(CEMENT FONDU)	149	1048		14170
252390 OTHER HYDRAULIC CEMENTS	83399	319862	36472	331387
252410 ASBESTOS CROCIDIOLITE		2293		
252490 OTHER ASBESTOS	23084	238321		167875
252520 MICA POWDER	307	3938	387	3812
252610 NATURAL STEATITE,NOT CRUSHED	146383	2341578	142770	2126011
252620 NATURAL STEATITE,CRUSH/POWDER	4262	23270	2790	14693
252800 NATURAL BORATES & CONCENTRATES		94		
252910 FELDSPAR		41		169
252922 FLUORSPAR>97% CALCIUM FLORIDE		7574	52	284
253010 VERMICULITE,PERLITE CHLORITES		2575		1754
253090 OTHER,MINERAL SUBSTANCES	16550	237658	7542	264673
260111 IRON ORES,CONCEN,NON-AGGLOMERT	415686	2216198		904409
260112 IRON ORES CONCEN,AGGLOMERATED				67
260200 MAGANESE ORES & CONCENTRATES		117194		
260300 COPPER ORES AND CONCENTRATES		43		
260400 NICKLE ORES AND CONCENTRATES		111		
260700 LEAD ORES AND CONCENTRATES	257	5502	2055	7507
261000 CHROMIUM ORES AND CONCENTRATES		16411	23181	28567
261400 TITANIUM ORES & CONCENTRATES	179	19802	2540	19444
261510 ZIRCONIUM ORES AND CONCENTRATE		5351		
261710 ANTIMONEY ORES AND CONCENTRATE				41
261800 GRANULATED SLAG M/G IRON,STEEL	7387	148030		236
261900 SLAG,DROSS OTH WASTE,IRN/STL	2572	31850	106	18390
262011 HARD ZINC SPELT MAINLY OF ZINC	3799	5791		1783
262019 OTH,ASH&RESIDUE C/MAINLY ZINC	2898	28780	1660	14610
262040 ASH&RESIDUE MAINLY OF ALUMNIUM				10513
262099 OTH ASH&RESIDUE CANTAIN METAL			630	630
262190 OTH SLAG &ASH,RESIDUES M-WAST	2991	14726		5569
270111 ANTHRACITE NOT AGGLOMERATED		2336		3933
270112 BITUMINOUS COAL,NOT AGGLOMERAT				124726
270119 OTHER COAL,NOT AGGLOMERATED	4085398	34249386	2654892	15846558
270120 BRIQUETTES SIMILAR SOLID FUEL		72		1043
270210 LIGNITE NOT AGGLOMERATED		3110		3234
270300 PEAT INCLPEAT LITTER		6228	1082	7366
270400 COKE/SEMI OF COAL,RETORT CARBN	272541	2119896	660256	2286495
270500 COAL GAS,WATER GAS,SIMILAR GAS	69	404		469

Contd.

10.11 Imports by Economic Categories (Detail)

(In Thousand Rupees)

ITEMS	FEBRUARY, 2015	FROM JULY, 2014	FEBRUARY, 2014	FROM JULY, 2013
270600 TAR FROM COAL/LIGNITE/PEAT ETC		13899	1723	3317
270710 BENZOLE (BENZENE)			15123	44950
270730 XYLOLE (XYLENES)	120274	1291409	142778	1381294
270740 NAPHTHALENE				7620
270750 OTH STOCK FOR CARBON BLACK	79802	169970	13351	252489
270791 CREOSOTE OILS		1611		65
270799 OTH OIL /PROD DISTLION COALTAR	108703	806792	68773	416898
271019 KEROSENE,INCL KER.TY. JET FUEL	1247858	9017809	1322337	7630123
271129 OTH GAS HYDROCARBON GAS STATE	258	2692	610	6551
271210 PETROLEUM JELLY	7945	180617	17365	121266
271220 PARAFIN/WAX,CONT WT<0.75%OIL	20118	204656	7651	172384
271390 OTH RESIDUE PETROLEUM BITUMEN		3282		1004
271410 BITUMEN OIL SHALE & TAR SANDS				35329
271500 BITUMEN MIXTURES,NATURAL	3066	41509	36994	296625
280110 CHLORINE				1093
280120 IODINE	19306	189183	8113	213859
280200 SULPHUR,SUB/PRE COLLI.SULPHER		3829	1055	8353
280300 CARBON(INCL CARBON BLACK)NES	140637	649952	72407	656117
280410 HYDROGEN.	67	29780	259	4453
280421 ARGON	3276	33509	4035	42233
280429 OTHER, RARE GASES.	18267	62189	5652	101097
280430 NITROGEN	756	1942	75	555
280440 OXYGEN	349	1186		19336
280450 BORON, TELLURIUM		5		261
280461 SILICON CON & 99.99% BY WEIGHT	5378	10759		4331
280469 OTHER SILICON	592	6189	1667	23173
280470 PHOSPHORUS	7796	61797	4451	47974
280480 ARSENIC		13470		10039
280490 SELENIUM	6836	104825	8049	76476
280511 SODIUM		2		
280512 CALCIUM	7977	7977		
280519 OTHER ALKALI METALS	4232	23451	423	16535
280540 MERCURY	5015	16417		3073
280610 HYDROGEN CHLORIDE (HCL ACID)	60	3004	2	1912
280620 CHLOROSULPHURIC ACID		2		
280700 SULPHURIC ACID; OLEUM	25	1781		2648
280800 NITRIC ACID;SULPHONITRIC ACIDS	7522	77265	18752	99337
280910 DIPHOSPHORUS PENTAOXIDE	914	4728		2303
280920 PHOSPHORIC/POLPHOSPHORIC ACIDS	2626478	18212490	785939	14890825
281000 OXIDES OF BORON;BORIC ACIDS	9901	175954	38466	149109
281111 HYDROGEN FLUORIDE		5969		1821
281119 OTHER INORGANIC ACIDS.	17660	90198	11422	94712
281121 CARBON DIOXIDE	1279	107965	2767	200212
281122 SILICON DIOXIDE (SILICA)	60616	443899	61642	408234
281129 OTH INORGANIC OXYGEN COMPOUNDS	1482	11756	2945	16444
281210 CHLORIDES AND CHLORIDE OXIDES		76	27	101
281290 OTH HALIDE/HALIDE OXIDES		7593	113	9059
281310 CARBON DISULPHIDE		13		
281390 OTH SUPHIDE OF NON-METALS				426
281410 ANHYDROUS AMMONIA				2543
281420 AMMONIA IN AQUEOUS SOLUTION	3259	6982	850	3240
281511 SODIUM HYDROXIDE SOLID	32091	102946	8013	45376

Contd.

10.11 Imports by Economic Categories (Detail)

(In Thousand Rupees)

ITEMS	FEBRUARY, 2015	FROM JULY, 2014	FEBRUARY, 2014	FROM JULY, 2013
281512 SODIUM HYDROXIDE AQUEOUS SOL	70	1646	13	1518
281520 POTASSIUM HYDROXIDE (CAUSTIC)	16803	237090	36183	174380
281530 PEROXIDES OF SODIUM/POTASSIUM		67		4
281610 HYDROXIDE/PEROXIDE OF MAGNESUM	1433	33300	6409	29892
281640 STRONTIUM,OXIDE,H-OXIDE,PEROXI	3	966		5
281700 ZINC OXIDE;ZINC PEROXIDE	35759	162285	3882	127816
281810 ARTIFICIAL CORUNDUM NOT DEFIN	1336	19078	9080	28669
281820 ALUMINIUM OXIDE O/T ARTIFICIAL	57777	186438	7354	98112
281830 ALUMINIUM HYDROXIDE	36917	289161	41059	331045
281910 CHROMIUM TRIOXIDE	26996	93511	16511	68307
281990 OTH,CHROMIUM OXIDES&HYDROXIDE		5266	108	11186
282010 MANGANESE DIOXIDE	3226	17015	4592	22662
282090 OTHER, MANGANESE OXIDES		16570	295	1915
282110 IRON OXIDES AND HYDROXIDES	39159	345277	27451	239355
282200 COBALT OXIDE & HYDROXIDE	5957	36762	1180	44833
282300 TITANIUM OXIDES.	22015	178793	23011	164321
282410 LEAD MONOXIDE(LITHARGE,MASICOT	3791	9694		10196
282490 OTHER, LEAD OXIDES		1269		807
282510 HYDRAZINE,YDROXYLAMINE SALT	9634	43325	8351	57607
282520 LITHIUM OXIDE AND HYDROXIDE		6180	523	7916
282530 VANADIUM OXIDES AND HYDROXIDES		6365		34820
282540 NICKEL OXIDES AND HYDROXIDES				1969
282550 COPPER OXIDES AND HYDROXIDES		612		11615
282560 GERMANIUM OXID/ZIRCONIUMDIOXID		2		
282570 MOLYBIDENIUM OXIDES/DIOXIDES		439		64
282580 ANTIMONY OXIDES		36400		62560
282590 OTH INORGANIC BASE/METAL OXIDE	11194	35005		9915
282619 OTHER, FLOURIDES	899	20623	1834	14394
282630 SODIUM HEXAFLOROALUMINATE	52	151		2078
282690 OTHER,COMPLEX FLUORINE SALTS	2302	7984	4162	10513
282710 AMMONIUM CHLORIDE	6058	44902	6609	47861
282720 CALCIUM CHLORIDE	5936	58395	4780	22864
282731 CHLORIDES OF MAGNESIUM	1322	19504	2411	14078
282732 CHLORIDES OF ALUMINIUM	3	39114	1	2393
282735 CHLORIDES OF NICKEL		15911	6030	15682
282739 OTHER CHLORIDES:	17494	105787	11773	51838
282741 CHLORIDE OXIDE/HYDROXIDE COPER	266	564		
282749 OTH CHLORIDE OXIDE/HYDROXIDES	414	954	191	597
282751 SODIUM POTASIU BROMOMIDES	750	3621	1112	1787
282759 OTH BROMIDE/BROMIDE OXIDE		12168		8607
282760 IODIDES AND IODIDE OXIDES	2698	16092	2662	23321
282810 COM CAL HYP (BLEACHING POWDER)		8		957
282890 OTH HYPOCHLORITES/HYPOBROMITES	8869	40604	2865	19379
282911 CHLORATES OF SODIUM		19050		6783
282919 OTH CHLORATES/PERCHLORATES	46835	379687	64022	388916
282990 OTH BROMATES/PERBROMATE/IODATE	460	42985	4	2352
283010 SODIUM SULPHIDES	71644	751193	59498	539616
283090 OTH, SULPHIDES, POLYSULPHIDES		2888		8955
283110 SODIUM DITHIONITE,SULPHOXYLATE	132908	845560	86879	664645
283190 OTH DITHIONITE & SULPHOXYLATE	78976	423007	65041	394281
283210 SODIUM SULPHITES(NEUTRAL)	37635	281462	29584	231231
283220 OTHER SULPHITES		8016		1385

Contd.

10.11 Imports by Economic Categories (Detail)

(In Thousand Rupees)

ITEMS	FEBRUARY, 2015	FROM JULY, 2014	FEBRUARY, 2014	FROM JULY, 2013
283230 THIOSULPHATES	22	6673		5802
283311 DISODIUM SULPHATE	129001	989204	104316	662668
283319 OTHER SODIUM SULPHATES	749	30865	2469	15821
283321 MAGNESIUM SULPHATE(EPSOM SLATE)	1107	14718	24	7558
283322 SULPHATES OF ALUMINIUM	5864	58288	4376	40487
283324 SULPHATES OF NICKLE	12412	52702	12108	59975
283325 SULPHATES OF COPPER	5803	75384		77966
283327 SULPHATES OF BARIUM	1933	33123	8980	50387
283329 OTHER SULPHATES	81454	833994	42059	527098
283330 ALUMS	10	396	537	2004
283340 PEROXOSULPHATES(PERSULPHATES)	2943	22498	6733	38728
283410 NITRITES	2392	41482	5335	37364
283421 NITRATES OF POTASSIUM	3275	45080	7458	46316
283429 OTHER, NITRATES	6727	42984	6442	53252
283510 PHOSPHINATES & PHOSPHONATES	193	29123	2568	33205
283522 PHOSPHATES OF MONO-OR DISODIUM	19513	134576	14606	101719
283524 PHOSPHATES OF POTASSIUM	6235	28491	6371	31804
283525 CALCIUM HYDROGEN-ORTHOPHOSPHAT	58911	615701	40936	474496
283526 OTH CALCIUM PHOSPHATE (PURE)	4902	284746	46524	170014
283529 OTHER, PHOSPHATES		41689	3440	22448
283531 SODIUM TRIPHOSPHATE	50882	579944	105385	607996
283539 OTHER, POLYPHOSPHATES	23356	233059	18729	125509
283620 DISODIUM CARBONATE NATURAL	85137	1062536	127852	956747
283630 SODIUM HYDROGEN CARBONATE	13959	79926	14927	98318
283640 POTASSIUM CARBONATE	22738	157250	32237	267363
283650 CALCIUM CARBONATE	20894	124755	9694	90160
283660 BARIUM CARBONATE	21390	95626		89583
283691 LITHIUM CARBONATE		2242	2532	2532
283692 STRONTIUM CARBONATE		160		3
283699 OTHER, CARBONATES	38801	390145	71980	454629
283711 CYANIDES OF SODIUM	7195	68109	11690	57936
283719 OTH CYANIDE/OXIDES	137	3236	31	2187
283720 COMPLEX CYANIDES	18	436	1	787
283911 SODIUM METASILICATES	51	7279	26	8118
283919 OTHER, SILICATES	2247	7550	2184	13786
283990 OTHER, METAL SILICATE	605	30282	9737	31319
284011 SODIUM TETRABORATE ANHYDROUS		412		
284019 OTH DISODIUM TETRABORAT(REFINE	36059	155766	23498	105831
284020 OTHER, BORATES	311	1007		50702
284030 PEROXOBORATES (PERBORATES)	122	1736	9	43730
284130 SODIUM DICHROMATE	47761	277178	56706	296314
284150 OTH CHROMATE DI/PER CHROMATES	16	7687	24	7811
284161 POTASSIUM PERMANGANATE		17804		16446
284169 OTH MAGANITE MAGANATE/PERMAGAN	30	30		15
284170 MOLYBDATES	148	2903	4	2471
284180 TUNGSTATES (WOLFRAMATES)	468	471		
284190 OTH,SALT OXOMETALIC/PEROX ACID	144	3979	3	3976
284210 DOUBLE OR COMPLEX SILICATES.	14667	117944	6206	57468
284290 OTHER SALTS OF INORGANIC ACIDS	723	6225	15	23057
284310 COLLOIDAL PRECIOUS METALS		92		
284321 SILVER NITRATE.	5	1856		1312
284329 OTHER,SILVER COMPOUNDS	9	9340	2363	7602

Contd.

10.11 Imports by Economic Categories (Detail)

(In Thousand Rupees)

ITEMS	FEBRUARY, 2015	FROM JULY, 2014	FEBRUARY, 2014	FROM JULY, 2013
284330 GOLD COMPOUNDS.	9	272	10	134
284390 OTHER COMPOUNDS,AMALGAMS	6	1317	2354	7540
284410 NATURAL URANIUM,ITS COMP ALLOY	100	548	39	39
284430 URANIUM DEPLET THORIUM IT COMP				30
284440 RADIOACTIVE EL/ISOTOP COMP ALY	12037	90580	15878	168771
284450 SPENT FUEL EL NUCLEAR REACTOR		653		
284590 OTH ISOTOPES & THEIR COMPOUNDS	2	249		
284610 CERIUM COMPOUNDS.	5	125	881	1802
284690 OTH RARE EARTH METAL COMPOUNDS	95	195	87	505
284700 HYDROGEN PEROXIDE SO-WITH UREA	27352	221849	45821	335777
284800 PHOSPHIDES,CHEMICALLY DEFINED				2194
284910 CALCIUM CARBIDES	78618	550020	45574	364608
284920 SILICON CARBIDE	8305	27212	3131	13587
284990 OTHER CARBIDE	82	544		65
285000 HYDRIDE,NITRIDE,AZIDE,BRMD ETC	628	2465		3510
285210 INORG/ORGANIC COMP OF MERCURY	6228	25552	2215	10651
285290 OTH INORG/ORGA COMP-MERCURY	206	2753		3741
285300 OTH INORGANIC COPM AMALGAMS	55	4393	659	4325
290899 OTH SULPHONATED DER OF PHENOLS	2	54219	500	38045
290911 DIETHYL ETHER		227		232
290919 OTHER, ACYCLIC ETHER	1361	20111	4399	30426
290920 CYCLANIC,CYC ETHER HALOGEN DER		704		957
290930 AROMATIC ETHER HALOGEN SULPH'T	11046	70687	5358	64401
290941 2,2-OXYDIETHANOL(DIETHYL GLYCL	63435	526096	48909	439598
290943 MONOBUTYL ETHER,ETHYLEN GLYCOL	2616	76946	11362	99255
290944 MONOALKYL ETHER,ETHYLEN,GLYCOL	10236	228067	38491	252696
290949 OTH,ETHERS THEIR DERIVATIVES	48138	240433	52114	175054
290950 ETHER-PHENOLS,ETHERALCH PHENOL	2515	22680	1159	12105
290960 ALCH PEROXID,ETH PEROXID,KETON	13863	192236	9588	135986
291010 OXIRANE (ETHYLENE OXIDE)		11515	1938	11126
291030 1-CHLORO-2,3-EPOXYPROPANE	3454	35083	1806	15258
291090 OTH,EPOXIDE,EPOXYALCH,EPOXYPHL	9	4897	749	5652
291100 ACETAL HEM/ACETAL,OXYFUNC HEL	178	319	288	288
291211 METHANE WITHOUT OTH OXYGN FUNC		4317		4061
291212 ETHANE WITHOUT OTH OXYGEN FUNC	210	1091		734
291219 OTH,ACYCLIC ALDEHYD W/O OTHOXY	20616	121942	13491	100235
291221 BENZALDEHYDE W/O OTH OXY FUNC	4	174		411
291229 OTH CYCLIC ALDEHYD W/O OXY FUN	274	26690	12254	37669
291241 VANILLIN(4-HYDROXY-3-METHOXYBZ	3563	47008	1340	58206
291242 ETHYLVANILIN(3-ETHOXY-4HYDROXY	1259	15751	1004	20340
291249 OTH ALDEHYDE-ETHER/PHENOL/OXYG	160	2831	414	1391
291250 CYCLIC POLYMERS OF ALDEHYES				196
291260 PARAFORMALDEHYDE		36952	1705	19246
291300 HALOGEN,SULPHONAT,NITRAT DERV	9	47		23
291411 ACETONE	2075	57447	27	62521
291412 BUTANONE(METHYL ETHYL KETONE)	2407	295165		242232
291413 4-METHYLPENTAN-2-ONE	10460	33513	3006	17117
291419 OTH,ACYCLIC KETONE W-OUT OXY-F	45	1133	259	1438
291422 CYCLOHEXANONE,METHYLCYCLOHEXON	6535	112863	61166	146177
291423 IONONES AND METHYLIONONES		3883		6288
291429 OTH,CYCLANIC ETC W/O OTHOXYGN	2208	12043	16842	38473
291431 PHENYLACETONE(1-PHENYLPROPAN-2		933		

Contd.

10.11 Imports by Economic Categories (Detail)

(In Thousand Rupees)

ITEMS	FEBRUARY, 2015	FROM JULY, 2014	FEBRUARY, 2014	FROM JULY, 2013
291439 OTH,AROMATIC KETONE W/O OXYGEN	175	2389	74	2018
291440 KETONE-ALCOHOL KETONE-ALDEHYDE	3809	45872	4373	68127
291450 KETONE-PHENOL/KETONE W/O OXYGN	1616	15555	5191	23607
291461 ANTHRAQUINONE		499		3551
291469 OTHER QUINONES	7177	43695	1528	23580
291470 HALGENATED,SULPHONATED,DERIVA	854	6063	754	6634
291899 OTH INDREDIENTS FOR PESTICIDES	42266	344846	45843	348240
291910 TRIS(2,3-DIBROMOPROPY)PHOSPHA	1048	1048		
291990 OTH PHOSPHORIC ESTER/SALT/DERI	1389	55607	18011	84470
292090 OTH ESTER OTH INORGANIC ACID	18491	83376	10458	75313
292111 METHYLAMINE,DI/TRI & ITS SALT	8163	67492	11655	66152
292119 OTH ACYCLIC MONOAMIN/DERV/SALT	1801	23230	3137	18196
292121 ETHYLENEDIAMINE AND ITS SALTS	2318	56359	2105	29798
292122 HEXAMETHYLENEDIAMINE/ITS SALTS		2816		5497
292129 OTH ACYCLIC POLYAMIN/DERV/SALT	2352	19443	1674	27196
292130 CY-CLANIC,LENIC LOTERPENI/SALT	5419	41658	6228	46298
292141 ANILINE AND ITS SALTS	407	26111	1338	10787
292142 ANILINE DERIVATIVES/ITS SALT	14112	214967	16815	193590
292143 TOLUIDINE/ITS DERIVATIV/SALT	5104	26532	3651	40594
292144 DIPHENYLAMINE/ITS DERIV/SALT				4156
292145 1,2-NAPHTHYAMINE/ITS DERIVATE	4020	26575	20333	101025
292149 OTH,AROMATIC MONOAMIN DER/SALT	34488	293323	35007	263126
292151 O,M,P-PHENYLENE,DIAMINE SALT	22759	216446	41032	251255
292159 OTH AROMATIC POLYAMIN DER/SALT	14413	137340	486	71816
292211 MONOETHANOLAMINE AND ITS SALTS		39274	8959	64964
292212 DIETHANOLAMINE AND ITS SALTS	13199	41182	258	41224
292213 TRIETHANOLAMINE AND ITS SALTS	5527	18850	20673	55793
292219 OTH AMINO-ALCH ETHER/ESTR/SALT	137209	1247983	128486	687718
292221 AMINOHYDROXYNEPHLENE ACID/SALT	24419	161514	70981	376483
292229 OTH AMINO NAPHTHOL/PHENOL ETHER	45723	594834	83328	471238
292239 OTH AMINO ALDEHYDES	5570	49575	2791	16122
292241 LYSINE/ITS ESTER SALT THEREOF	61963	1755404	119965	2294931
292242 GLUTAMIC ACID AND ITS SALTS	28508	1080904	109298	1019262
292249 OTH AMINOACID/ESTER O/T OXYFUN	224219	1927376	250429	1852618
292250 AMINO-ALCHL/ACIDPHENOL/IT COMP	284155	1116805	96724	677784
292310 CHOLINE AND ITS SALTS	2148	19802	6760	20205
292320 LECITHIN/OTH PHOSPHOAMINOLIPID	7026	124442	24391	93979
292390 OTH QU-AMMONIUM SALT/HYDROXID	51345	445634	27113	311532
292412 FLUOROACETAMIDE(ISO)MONOCROTO		354		340
292419 OTH AMIDE COMP,CARBONIC ACID	37900	515149	63003	428090
292421 UREINES/DERIV/SALT THEREOF	13313	67624	4881	82811
292424 ETHINAMATE (INN)		709		
292429 OTH CYCLIC AMIDE DERIV/SALTS	99172	1203803	189023	1448027
292511 SACCHARIN AND ITS SALTS	24087	191543	20879	146824
292519 OTH IMIDE/DERIV/SALT THROF		17209	596	18942
292521 CHLOIMEFORMRD (ISO)			479	479
292529 DIPHENYL-GUANIDINE	47909	369752	83841	369875
292610 ACRYLONITRILE	10088	23583		8966
292620 1-CYANOQUANIDINE(DICYANDIAMIDE		46225	4532	38159
292690 OTH,NITRILE-FUNCTION COMPOUNDS	282044	2329809	360239	1960943
292700 DIAZO-,AZO-/AZOXY-COMPOUNDS	11990	144993	8066	122274
292800 ORGANIC DERV,HYDRAZIN/HYDOXY	8848	58659	8854	37969

Contd.

10.11 Imports by Economic Categories (Detail)

(In Thousand Rupees)

ITEMS	FEBRUARY, 2015	FROM JULY, 2014	FEBRUARY, 2014	FROM JULY, 2013
292910 ISOCYANATES W-NITROGEN FUNCTIO	201872	2307290	329003	2054613
350790 OTH ENZYMES/PREP ENZYMES	200406	1477315	202692	1637734
360200 PREP EXPLOSIVE O/T POWDER		11046		6553
381590 OTHER CATALYTIC PREPARATIONS	104214	390223	33467	339764
401039 TRANS SYS.BELT OTH 150-198 CM	8339	135479	29745	159629
401110 NEW PNEUM TYRES FOR MOTOR CARS	85863	1362149	148410	1211699
401120 NEW PNEUM TYRES FOR BUS/LORRY	764930	14233396	1189969	12505394
401130 NEW PNEUM TYRES RUB AIRCRAFTS	35491	125995	2916	38721
401140 NEW PNEUM TYRE RUBB MOTORCYCLE	4494	57543	10422	78088
401150 NEW PNEUM TYRE RUBB BICYCLES	3500	27080	11270	39513
401161 TYRE AGRICULTURE VEH/MACHINE	72532	939622	81354	714971
401162 TYRE INDUSTRIAL VEH=61 CMS		376		
401163 TYRE INDUST/CONS VEH>61 CMS		9460		6749
401169 OTHER TYRE HERRING BONE	429	3171		296
401192 OTHER TYRE AGRICULTURE/MACH	13	697		8350
401193 OTH TYRE INDUSTRIAL VEH=61 CM	3580	21269	2247	13493
401194 OTH TYRE INDUSTRIAL VEH>61 CM		3183	1545	67958
401199 OTH TYRE NEW PNEUMATIC RUBBER	68396	482778	82096	264966
401212 RETREATED TYRE FOR BUSES/LORRY		159		724
401213 RETREATED TYRE FOR AIRCRAFTS	6019	19722	2388	55694
401219 OTHER RETREATED TYRE OF RUBBER		19		98
401290 OTH USED PNEUMATIC TYRE RUBBER	1580	31938	6475	31805
401310 INNER TUBES,OF MOTOR CAR/BUSES	4099	100626	10444	121148
401320 INNER TUBES FOR BICYCLES	1540	25269	2198	31818
420340 OTHER CLOTHING ACCESSORIES	10730	173414	36995	353480
440290 OTH WOOD CHARCOAL NOT AGGLOMER	2	8443	1321	10301
440500 WOOD WOOL;WOOD FLOUR.		19		2395
440690 OTH RAILWAY SLEEPERS OF WOOD		3020		
440710 CONIFEROUS WOOD SPECI SAW/CHIP	954	4249	533	3260
440725 TROPICAL WOOD DARK RED MERANTI	35346	184992	10045	105966
440726 TROPICAL WOOD WHITE LAUAN ECC	23068	172596	11441	118912
440727 SAPELLI			2118	10026
440729 OTH TROPICAL WOOD NON-CONF SAW	487808	3285654	245964	2048663
440791 OAK WOOD,SWAN/CHIPPED LEN WISE	2247	10972	4193	12735
440792 BEECH WOOD SWAN/CHIPPED L/WISE	4349	82372	2254	89390
440793 OTH TROPICAL WOOD OF MAPLE				8473
440795 OTH TROPICAL WOOD OF ASH	37929	463527	32658	256096
440890 OTH.LAMINAT WOOD SAWN.SLICED6M	13001	92060	26363	126906
440910 WOOD CONIFEROUS SPECIES SHAPED	386	386	88	88
440921 WOOD NON-CONIFEROUS OF BAMBOO		863		
441700 TOOLS/BODIES/HANDLE OF WOOD	2	2665	657	2416
441810 WINDOWS FRENCH WINDOWS & FRAME		20	2	2274
441820 DOORS FRAMES AND THERSHOLDS	6042	66256	2835	42231
441840 SHUTTERING FOR CONCRETE C/WORK	6395	20088		
441872 OTH MULTILAYER FLOORING PANELS		1382		
441879 OTH ASSEMBLED FLOORING PANELS	8587	9975	36	562
551694 W-FAB ART FIB<85%WT O/FIB PTIN	273552	3410890	217379	1175611
560121 OTH ARTICLES OF COTTON WADDING	294	8378	582	6927
560122 OTH WADDING OF MAN-MADE FIBRES	489	2635		27155
560129 OTHER, WADDING ARTICLES	907	18405	1347	29627
560600 GIMPED YARN,AND STRIP AND LIVE	43930	311461	24490	222226
560721 BINDER/BALER TWINE OF SISAL	245	6317		2318

Contd.

10.11 Imports by Economic Categories (Detail)

(In Thousand Rupees)

ITEMS	FEBRUARY, 2015	FROM JULY, 2014	FEBRUARY, 2014	FROM JULY, 2013
560729 OTH,TWINE,CORDAGE,ROPE&CABLE	1145	13903	1774	22382
560741 BINDER/BALER TWINE OF POLYTHNE		23969	10605	32541
560749 OTH TWINE,CORDAGE,ROP,CAB POLY	10398	69770	6114	51750
560750 TWINE,CORDAGE,ROPE,OTH SYN FIB	6306	46492	1512	28486
560790 OTH,TWINE,CORDAGE,ROPE & CABLE	1837	30158	1563	22249
560811 FISHING NETS MAN-MADE TEX MAT	45301	398823	52040	254871
560819 OTH, MADE UP NETS OF TEX MAT	2485	77728	14508	55950
560890 OTH,NOTTED NETS/NETTING ROPE	2513	32886	1034	18271
591000 TRANSMISON CONYOR BELT TEX MAT	16529	127494	25564	137952
591110 TEX FAB,FELT & FELT-LINED FAB.	15465	163218	15784	146035
591120 BOLTING CLOTH,WHET/NOT MADE UP	3877	26521	904	21348
591131 TEX FAB & FELTS,< 650G/SQM .	397	30806	4988	76216
591132 TEX FAB & FELTS,>O650G/SQM .	19978	278047	18933	215060
591140 STRAINING CLOTH USEDOIL PRESS	367	1063	327	742
670490 WIGS,BEARD,EYE-BROW OF OTH MAT	408	1386	72	938
680100 ARTICLE OF STONE PLAS CEMET		6339		23
680210 TILES CUBES AND SIMILAR ARTICL	1390	4684		362
680221 OTH MONUMENTAL BUILD STONE/ART	33996	198923	29024	153990
680223 GRANITE	116691	834263	78403	580911
680229 OTHER STONE	11	1914	330	1037
680291 OTH MARBL TRAVERTIN&ALABASTER	639	5700	558	5732
680292 OTHER CALCAREOUS STONE				9
680293 OTHER GRANITE	12998	87808	1583	7080
680299 OTHER STONE	21	6385	223	2576
680690 OTH ARTICLE OF HEAT INSULATING	9884	53237	8896	126046
680710 ARTICLE OF ASPHALT IN ROLL	1016	7252	2830	4207
680790 OTH ARTICLE OF ASPHALT MATERL		4504		770
681099 OTH ARTICLE OF CEMENT	245	5642		5685
681140 ARTICLES CONTAINING ASBESTOS				37
681182 O-SHT,PANEL,TILES,NOT CON ASBE	8162	36345	1706	49763
681599 OTH ARTICLE OF STONE OTH MINRL	5868	37386	7895	46644
690100 BRICK , TILE OF SILI FOSSIL	34	3120		245
690210 REF BRICK,TILE>50%MG,CA	116213	920185	74445	1157984
690220 CERAMIC>50%SILICA,ALUM	54458	217959	60029	169640
690390 OTH REFRECTORY CERAMIC GOODS	5188	95138	1034	69901
690410 CERAMIC BUILDING BRICKS		1104		
690490 OTH C/FLOORING BLOCKS F/TILE	150	3572	277	2362
690510 ROOFING TILES	34	331		
690590 OTH CHIMNEY-POTS,COWLS,ETC.		7264		73
690600 CERAMIC PIPES CONDUITS&FITING	288	3663		1453
690710 TILES CUBES ETC W/N RECT<7CM	6122	60699	26922	276098
690790 OTH,UNGLAZED CERAMICS	506695	3536181	347587	1883400
690810 TILES CUBES AND SIMILAR ARTICL	4663	36229	4653	11293
691490 OTH CERAMIC ARTICLES O/TH PORN	156	59453	841	2211
700100 CULLET AND OTH WAST&SCRAP,GLAS		2018		637
700210 BALLS IN GLASS UNWORKED	1415	21593	1832	18030
700220 RODS IN GLASS UNWORKED	5	570		24
700231 TUBE,FUSED QUARTZ/SILICA,UNWOR		188	88	804
700232 TUBE OF OTH GLASS UNWORKED		414	693	839
700239 OTHER, TUBES IN GLASS	25466	343388	52931	370010
700312 NON-WIRED SHEETS COLOURED,FLAS	29178	146779	13668	85611
700319 OTH NON WIRED SHEETS OF GLASS	24472	116849	18894	100233

Contd.

10.11 Imports by Economic Categories (Detail)

(In Thousand Rupees)

ITEMS	FEBRUARY, 2015	FROM JULY, 2014	FEBRUARY, 2014	FROM JULY, 2013
700320 WIRED SHEETS GLASS		5271	248	10004
700330 PROFILES OF GLASS		28		
700490 OTHER GLASS	8000	81641	7218	15520
700510 NON-WIRED GLASS HAVE ABSORBENT	29698	142119	22706	234053
700521 NON-WIRED GLASS COLOURED,OP/FE	4181	69407	11552	122893
700529 OTHER, NON-WIRED GLASS	9325	126325	16322	89427
700530 WIRED GLASS		825		
700600 GLASS BENT, EDGE-H-70.03,04,05	7825	24352		4664
700711 THOUGHENED SAFTY GLASS FOR VES	22365	161877	14190	154698
700719 OTH THOUGHENED SAFTY GLASS	27382	191273	11121	46201
700721 LAMINATED SAFTY GLASS VEH/VESL	13743	113323	12135	104776
700729 OTHER, LIMINATED SAFETY GLASS	663	114480	742	73040
701090 OTH CARBOYS BOTT,FLASK,JAR,POT	73950	613320	55164	538297
701110 FOR ELECTRIC LIGHTING	8064	25871	54	5285
701400 SIGNALLING GL-WARE,OPTCAL ELEM	404	39290	735	5617
701510 GLASS FOR CORRECTIVE SPECTACLE		2183	116	116
701610 GLASS CUBES/OTH SMALLWARE	3600	39641	3161	37477
701919 OTH YARN OF GLASS FIBRE/THREAD	4227	17956	1262	23788
701931 GLASS MATS	20852	237921	31605	221433
701932 THIN SHEETS (VOILES)	35948	235603	32217	291555
701959 OTH WOVEN FABRICS	5810	44395	1192	30404
710210 UNSORTED, (ROUGH) DIAMONDS	1270	4172		2418
710490 OTH SYN/RECONSTI SEM/PRE STONE	6944	15648		
710510 DUST AND POWDER OF DIAMONDS				6
711890 OTHER COIN	60	411		234
720110 NON-ALLOY PIG IRON<0.5% PHOSP	79864	464979	50302	340536
720120 NON-ALLOY PIG IRON>0.5% PHOSP		12918		100216
720211 FERRO-MANGANESE CONT 2% CARBON	57656	539170	48124	383365
720219 OTH FERRO-MANGANESE	105982	161063	3158	69920
720221 FERRO-SLICON CONT >55% SILICON	107810	530022	59584	306946
720229 OTH FERRO-SILICON	11648	82084	9470	47612
720230 FERRO-SILICO-MANGANESE	121339	1391208	134020	1030469
720241 FERRO-CHROMIUM CONT >4% CARBON	820	18618	1011	11488
720249 OTH FERRO-CHROMIUM	258	20076	731	6807
720270 FERRO-MOLYBDENUM	782	9553	618	10316
720280 FERRO-TUNGSTEN&FERRO-SIL-TUNGS	257	1787	717	2450
720293 FERRO-NIOBIUM		671		
720299 OTHER FERRO-ALLOYS	2287	7722		3899
720310 FERROUS PROD BY DIR RUD IRONORE		629		69448
720390 OTH FERROUS PRODUCTS		12	706	42319
720410 WASTE/SCRAP OF CAST IRON	10035	79394	3737	30862
720421 WASTE/SCRAP OF STAINLESS STEEL	30894	265279	80436	441705
720429 WASTE/SCRAP OF OTH ALLOY STEEL	21	1272		3195
720430 WASTE/SCRAP TINNED IRON/STL	259896	2612989	251312	2756083
720441 TURNING,SHAVING,MILLING WASTE	2969840	25844701	847605	13933981
720449 OTHER FERROUS WASTE AND SCRAP	3762592	38597061	4548734	31582226
720510 GRANULES OF PIG IRON	3980	35379	10983	30690
720529 OTH POWDER PIG IRON&SP IRON/ST	3969	35092	4810	27081
720610 INGOTS OF IRON ON STEEL.				34
720690 OTHPRIM FORM (EXCL H-72.03)	170	2911		428
720711 CONT 0.25% CARBON,IRON/N-ALY/S	124263	3851317		
720712 OTH RECTANGULAR CROSS SECT I/S		5559		

Contd.

10.11 Imports by Economic Categories (Detail)

(In Thousand Rupees)

ITEMS	FEBRUARY, 2015	FROM JULY, 2014	FEBRUARY, 2014	FROM JULY, 2013
720719 OTH SEMI/FIN PROD IRON/N-A.STL	246	246		
721790 OTH WIRE OF IRON/NON-ALLOY-STEL	36956	260686	5390	221802
722300 WIRE OF STAINLESS STEEL	14474	108995	4024	102972
722410 INGOTS OTH PRI-FORM OTH A/STEL		1180	374	374
732599 OTH CAST ARTI OF I/S NES	21214	100974	5871	58903
732611 GRIND BALL&SIMI ARTI FOR MILLS		1523		21248
732690 OTH ARTICLES OF IRON & STEEL	163057	2178302	252220	2531943
740200 UN-REFINED CODDER, COPP ANODES		2639	869	7513
740311 REFINED COPPER,CATHODES&SECTIN	965430	5444108	594227	4750424
740312 REFINED COPPER WIRE-BARS		149		
740319 OTHER, REFINED COPPER	2381	15797	319	27132
740321 COPPER-ZINC BASE ALLOYS(BRASS)		25		9710
740322 COPPER-TIN BASE ALLOY (BRONZE)	3936	21472	2062	7106
740329 OTH COPPER ALLOYS(O/T H-74.05)	3636	7236	822	3552
740400 COPPER WASTE AND SCRAP	57539	568911	31337	287678
741999 OTHER, ARTICLES OF COPPER	4473	39890	3756	38212
750210 NICKEL, NOT ALLOYED	63590	493879	93002	591163
750220 NICKEL ALLOYS	79	302		295
750890 OTHER, ARTICLES OF NICKLES	50334	424150	37598	452753
760110 ALUMINIUM, NOT ALLOYED	261784	2198795	322567	2018111
760120 ALUMINIUM ALLOYS	189276	1134858	162542	1127403
761699 OTHER,ARTICLES OF ALUMINUM	36509	895991	39312	361908
780110 REFINED UN-WROUGHT LEAD	372216	5713047	563550	5719349
780191 OTH UNWROUGHT LEAD CON ANTIMON				230445
780199 OTH UNREFIND LEAD&LEAD ALLOYED	16835	118984	17135	83683
780600 OTHER ARTICLES OF LEAD.	2142	23627	1197	20584
790111 ZINC NOT ALLOYED WT= \geq 99.99%	116999	845506	128433	678734
790112 ZINC NOT ALLOYED WT < 99.99%	58573	941038	102947	1236830
790120 ZINC ALLOYS	22085	225326	29634	179901
790700 OTHER ARTICLES OF ZINC.	14550	104155	6627	57886
800110 TIN, NOT ALLOYED	32732	407222	24486	178009
800120 TIN ALLOYS		2867	380	1912
800700 OTHER ARTICLES OF TIN	187	283		134
810110 TUNGSTEN POWDERS			3554	3554
810196 OTHER WIRE OF TUNGSTEN	3091	8555		642
810199 OTHER ARTICLES OF TUNGSTEN	493	1452	21	697
810296 OTHER MOLYBDENUM WIRE		1250		2006
810299 OTH MOLYBDENUM AND ARTICLES				253
810411 UNWROUGHT MAGNESIUM BY WT99.8%	1596	9347	863	13099
810419 OTH ARTICL UNWROUHT MAGNESIUM		446		186
810490 OTHER ARTICLE OF MAGNESIUM		2156		150
810520 COBALT MATTES& OTH PRODUCTS				1569
810590 OTH INTERMEDIATE PRO OF COBALT	21800	83708	13946	50777
810600 BISMUTH&ATICL INCL WASTE,SCRAP				693
810720 UNWROUGHT CADMIUM POWDER		4750		
810790 OTH CADMIUM,WROUGHT & ARTICLES		581		
810820 UNWROUGHT TITANIUM POWDER				3
810890 OTH TITANIUM WROUGHT&ARTICLES		451440	8854	427787
810990 OTH ZIRCONIUM AND ARTICLES		1435	694	1493
811010 UNWROUGHT ANTIMONY POWDER	20091	489316	68855	497569
811090 OTH ANTIMONY ART INCL W/SCRAP	415	415		
811100 MANGANES&ARTCL INC WASTE&SCRAP		24348	202	14203

Contd.

10.11 Imports by Economic Categories (Detail)

(In Thousand Rupees)

ITEMS	FEBRUARY, 2015	FROM JULY, 2014	FEBRUARY, 2014	FROM JULY, 2013
811221 CHROMIUM UNWROUGHT POWDER			613	1303
811229 OTH UNWROUG CHROMIUM INCL WAST	797	1090	101	4450
811259 OTH THALIUM UNWROUGH INCL WAST		2488		150
811299 OTH BASE METAL UNWROUGH&ARTICL		34		42
961900 SANITARY TOWEL&TAMPON&SIMILAR	701890	8063302	767230	6584528
3. CAPITAL GOODS TOTAL	102535815	798133435	83891170*	702840417
10611 MAMMALS				220
10612 WHALES, DOLPHINES & PERPOISES				5952
10614 RABBITS AND HARES		20		
10619 OTHER MAMMALS	5993	17711	21	1720
10620 RAPTIRES (INCL.SNAKES&TURTLES)		1153		12
10631 BIRDS OF PREY	200	918	57	368
10632 PSITTACIFORMES(INCL.PARROTS)	8974	64044	4622	51840
10639 OTHER BIRDS	308	5213		795
10641 INSECTS		3632		3428
10690 OTHER LIVES ANIMALS	1547	15922	825	13982
621790 PARTS OF GAR/CLOTH ACCESSORI	3255	8250	884	8259
680410 MILL STONE AND GRIND STON MIL	20921	167980	33221	176572
680421 OTH MILLSTONE OF AGGLOMER SYNT	4168	61672	13845	68326
680422 MILL STONE AND GRIND STONE/OTH	64737	566770	73554	559448
680423 OTH MILLSTONE OF NATURAL STONE	1881	26879	2632	23518
680430 HAND SHARPENING POLISH STONE	956	9473	1077	7276
680510 BASE OF WOVEN TEXTILE FABRICS	33910	260381	27120	187658
680520 ON BASE OF PAPER OR PAPERBOARD	26247	148376	13590	149376
680530 ON BASE OF OTHER MATERIALS	12703	102206	27540	130320
680610 SLAG WOOL ROCKWOOL MINERAL WOL	3303	162872	16751	42434
680620 EXFOLIATED VERMICULITE EXPEND		5574	273	5749
680800 PANELS,BOARDS,TILES BLOCKS ETC	1756	10088		12375
680911 BOARDS,SHEETS,PANELS,TILES ETC	3319	52714	4689	42437
680919 OTH BOARDS,SHEETS,PANELS OF PL	595	11406	85	6356
680990 OTH ARTICLE OF PLASTICS	15	5338	634	760
681011 BUILD BLOCK,BRICK OF CEMENT		161		
681019 OTH ARTICLE TILE,FLAGSTONE ETC	571	17553	531	3849
681091 PREFABRICAT STRUCTURAL COMPONT		86713		
681189 OTH ARTICLES NOT CON ASBESTOES		6449		
681291 CLOTHING ACCE OF ASBESTOES FIB		16		986
681292 PAPER MILLBOARDFELT ASBET FIBR		67		98
681293 COMPRESSD ASBESTOS FIB JOINING	3612	72382	8592	46596
681299 O-ARTI OF FABRICA ASBESTOS FIB	1122	18296	2470	21944
681320 FRICTION MATERIA CON ASBESTOES	12372	119418	20239	75723
681381 BRAKE LININGS&PADS VEH-H-8711	27852	222187	28714	151945
681389 O-BRAKE LINE&PADS NOT CON ASBE	1089	36169	5538	27559
681410 PLATES,SHEETS STRIPS OF AGLOM	28	4111	1331	4884
681490 OTH, ARTICLES OF MICA	369	4912	30	3032
681510 NON ELETICAL OF GRAPHITE	7814	101443	17201	78220
681520 ARTICLE OF PEAT OTH ARTICLE	63	643		7
681591 CONTAIN MAGNESTIC DOLOMITE/CHR		36		309
690290 OTH REFERECTORY BRIK/BLOK TILE	2832	81396	3342	64797
690310 CERAMIC CON>50% GRAPHITE,CARB	3392	64223	3550	53954
690320 COLD TUNDISH LINING SLIDE GATE	5090	150718	25303	158319

Contd.

10.11 Imports by Economic Categories (Detail)

(In Thousand Rupees)

ITEMS	FEBRUARY, 2015	FROM JULY, 2014	FEBRUARY, 2014	FROM JULY, 2013
690890 OTH GLAZED CERAMICS WALLTILES	689019	4489170	505618	3267109
690911 LAB CERM WARE PORCELAIN/CHINA	531	1961	188	2245
690912 LAB CERM WARE HARD>9 MOH.SCALE	1931	2029		151
690919 LAB CERAMIC WARE CHM/TECH USE	1592	31489	380	8640
690990 OTH CERAMIC WARES AND SIMILARS	10	6282	26	955
691010 CERAMIC SINK,ETC.FIXT PORCELIN	51333	387383	45822	325484
691390 OTH STATUTTES, ORNAMENT	86	1120		354
691410 OTH CERAMIC ARTICLES OF PORCEL		300		1000
710700 BASE METALS CLAD WITH SILVER		38		
710812 OTH UNWROUGH(GOLD)NON-MONTERY	215894	1470757		17601520
710820 MONETARY (GOLD)		21946		23068226
711100 BASE-M-SILVER/GOLD,CLAD PLTNM		226		180
711810 COIN (O/T GOLD),NOT LEGAL TEND		18		
720720 CONT 0.25% MORE OF CARBON I/ST	55446	593878	20230	512841
720810 COILS, I/N-A-STEL-HOT ROLLED	4853	474873	48940	675641
720825 OTH C-HR-I/N-A-STL TH>4.75 MM	1001	45849	8968	978630
720826 OTH C-HR-I/N-A-STLTH=3-4.75MM	2345	38063	18419	57455
720827 OTH C-HR-I/N-A-STL TH<3 MM	8089	235829	21095	920491
720836 OTH C-HR-I/N-A-STL TH>10 MM		269408	317285	337623
720837 OTH C-HR-I/N-A-STL TH4.75-10MM	129354	313295	17725	671620
720838 OTH C-HR-I/N-A-STL TH 3-4.75MM	39643	2016944	809709	5600297
720839 OTH C-HR-I/N-A-STL TH<3 MM	338676	6722079	1546815	10398408
720840 NOT IN COIL I/S H-ROL W/PATERN	3332	21325		37534
720851 OTH N/COIL I/S H-ROL TH>10 MM	55620	1080545	39239	589725
720852 OTH N/COIL I/S H-ROLTH>4.75-10	22311	111435	741	387208
720853 OTH N/COIL I/S H-ROL TH>3-4.75	10602	72414	14346	127680
720854 OTH C-HR-I/N-A-STL TH<3 MM	12030	69659	7994	45933
720890 OTH FLT-ROL PROD IRON WD>600MM	23013	319164	53161	1201944
720915 IN COIL I/S C-ROL TH 3MM/MORE	19718	546210	235847	917411
720916 IN COIL I/S C-ROL TH > 1 < 3MM	345320	3379099	312809	2307488
720917 IN COIL I/S C-ROL TH>0.5-1MM	105710	2055766	136652	1204093
720918 IN COIL I/S C-ROL TH > 0.5 MM	264696	1986793	158376	798482
720925 NOT IN COIL I/S C-ROL TH 3MM/>		9909		6681
720926 NOT IN COIL I/S C-ROL TH>1M<3M	56071	585606	13894	390991
720927 C-ROL I/S TH 0.5 MM TO 1MM	153884	1488140	131170	1058078
720928 NOT IN COIL I/S C-ROL TH<0.5MM		60742	5812	23471
720990 OTH FLT ROL PROD I/S WD>600MM	71123	607995	43890	457708
721011 I/STL PLAT/COAT TIN TH-0.5MM/>	138	8491	2211	8830
721012 I/STL PLAT/COAT TIN<0.5MM	153614	2614643	135263	1088231
721020 IR/STL PLAT/COAT WITH LEAD	1995	4924	68	68
721030 ELECTROLYTICALLY PLAT/COAT ZIN	254640	2538984	289730	1845060
721041 COR F-R PROD I/S ZINC COAT600		17070	1928	53985
721049 OTH F-R PROD I/S COAT ZINC>600	1226249	11564027	1230313	9836527
721050 F-ROL I/ST COAT CHROMIUM OXIDE	22959	508443	46504	445767
721061 I/S PL/COT ALUMINIUM ZINC ALLY	24859	371375	18450	395887
721069 OTH F-ROL PROD I/S PL/COT ALUM	6109	13687		32
721070 FR I/S PAINT/VARN, COATED PLAS	193625	1402591	200398	1247996
721090 OTH F-ROL PRD I/NA-ST CLD,COAT	5351	52333	9163	229784
721114 OTH F-ROLL I/S WD<600MMTH>4.75	12549	166472	16718	108906
721119 OTH F-ROLL I/S WD <600MM-CR	8988	81361	8072	79296
721123 F.ROL I/ST CR WT<0.25% CARBON	87	28893	579	13258
721129 OTH F-ROL PROD C/ROL WD<600MM	8753	91200	8991	54553

Contd.

10.11 Imports by Economic Categories (Detail)

(In Thousand Rupees)

ITEMS	FEBRUARY, 2015	FROM JULY, 2014	FEBRUARY, 2014	FROM JULY, 2013
721190 OTH F-ROL PROD I/STL WD<600MM	46635	448613	30480	383777
721210 F-ROL PROD I/NA STL PLATE/COAT		255	6939	41003
721220 I/S ELECTROLYTICAL PL/CT W/ZINC	42752	96184	9696	162972
721230 I/STEEL OTH WISE PL/CT W/ZINC	3036	23265	5024	86234
721240 I/STEEL PAIN/VABNI/COT W/PLAST	7429	19514	89	15893
721250 I/STEEL OTHERWISE PLATED/COATED	324	67102	6330	64834
721260 CLAD,FLAT ROLLED PRODUCT I/STL			117	156
721310 BARS/RODS HOT/ROL I/S,CON RIBS	2739	81510	11374	85820
721320 BARS/RODS HOT/ROL FREE-CUT STL		53		
721391 OTH CIRCULAR C/SEC <14 MM DIA	300014	2625398	38819	1127559
721399 OTH BAR/ROD H-ROL IRR-WND-COIL	14079	354508	19318	238438
721410 BAR/RODS IRON NA STEEL FORGED	1808	83050		34067
721420 BAR/ROD I/S CON RIBS GROOVES	20185	337038	19617	423472
721430 OTH BAR/RODS OT/THAN HEAD72.13		19794	2148	7333
721491 OTH BAR/ROD I/S RETANGULAR C/S				633
721499 OTH BAR/ROD I/S O/THN H-72.13	25970	116693	42611	370414
721510 BARS/RODS FREE CUT STEEL COLD	1399	58033	5601	30636
721550 OTH BAR,ROD COLD-FORMED OF I/S	1753	20534	4599	21562
721590 OTH BAR/RODS,OTH NONALLOY STEL	592	11832	47	16214
721610 U,I,H SECTIONS H-ROL HIGH<80MM		9282	241	11877
721621 L SEC H/ROL HT<80 MM 1/NA STEL		6136		2208
721622 T SEC H/ROL HT<80 MM 1/NA STEL		446		2100
721631 U,I OR H SEC H-ROL HT 80M 1/ST	31620	213328	16287	78009
721632 I SECTION	119788	490346		87705
721633 H SECTION	52908	453966		213586
721640 L&T SEC H-ROL HT 80MM OR MORE	62221	109270	55	9890
721650 OTH ANGLE/SHAPE SEC HOT H/ROL	2065	13044		
721661 ANGLE/SHAPE SEC COLD/ROLL		1902	865	4585
721669 OTH ANGLE/SHAPE SEC I/S C-ROLL		5084	5945	28231
721691 OTH C/FORM I/ST FLAT ROL PROD		7621	656	2752
721699 OTH ANGLE/SHAPE SEC IRON/STEEL	1575	52398	11799	41551
721710 WIRE OF I/S NOT PLATED/COATED	17951	141452	24551	109914
721720 WIRE OF I/S PLATED/COAT W/ZINC	13792	103931	3273	84724
721730 WIRE I/S PLATED/COAT W/O B-MTL	81444	528177	99951	561616
721899 OTH SEMI-FINISHED PRO ST/STEEL		548		280
721911 F/ROL PROD ST/STEEL HR TH>10MM		3429	113	3190
721912 COILS ST/STEL-HR TH>4.75-10MM		35320	331	18923
721913 COILS ST/STEL-HR TH>3MM-4.75MM	180	7169		3734
721914 COILS ST/STEL-HR TH>3MM	8434	54038	2319	46636
721921 COILS ST/STEL-HR TH>10MM	2166	9464		7911
721922 COILS ST/STEL-HR TH>4.75-10MM	1312	9443		60024
721923 COILS ST/STEL-HR TH>3MM<4.75MM	2424	21872	1040	39141
721924 COILS ST/STEL-HR TH>3MM	2039	36318		64997
721931 COILS ST/STEL-CR-TH >4.75 MM	31985	93042		20364
721932 COILS ST/STEL-CR-TH>3MM-4.75MM	12631	117323	8993	47685
721933 COILS ST/STEL-CR-TH >1MM <3MM	102346	379804	46310	189121
721934 COILS ST/STEL-CR-TH>0.5MM<1MM	50152	479133	52366	379972
721935 COILS ST/STEL-CR-TH >0.5MM	197678	1464651	158404	1135361
721990 OTH F/ROL PROD ST/ST WD>600 MM	619119	4400182	521558	3846849
722011 F-ROL ST/STEEL H-ROL TH>4.75MM	1205	2371		1664
722012 F-ROL ST/STEEL H-ROL TH<4.75MM	2772	12927		21929
722020 COILS ST/STEEL H.ROLLTH <600MM	49868	450725	55754	407224

Contd.

10.11 Imports by Economic Categories (Detail)

(In Thousand Rupees)

ITEMS	FEBRUARY, 2015	FROM JULY, 2014	FEBRUARY, 2014	FROM JULY, 2013
722090 OTH F/ROL PROD,ST/ST WD <600MM	5297	84386	589	70591
722100 BAR/RODS H/ROL IN COIL ST/STEL		3142		373
722211 BAR/ROD ST/ST NFW H/ROL CC/SEC	25600	165488	11865	108236
722219 OTH BAR/ROD ST/ST NFW HOT/DRWN	405	29411	1580	15638
722220 BAR/ROD ST/ST NFW C/FOR,C/FIN	5796	37320	11891	48084
722230 OTH BAR/ROD OF STAINLESS STEEL	4062	82591	19124	90852
722240 ANGLE/SHAPES&SECTION ST/STEEL	1123	12914	4058	6165
722490 OTH SEMI-FIN PROD OTH A/STEEL	978451	3517255		474
722511 GRAIN-ORIENTED SIL-ELEC-STEEL	110808	1448359	23529	524362
722519 OTH F/ROL PROD SIL-ELEC-STEEL	194391	581364	192762	1895668
722530 OTH NFW HOT/ROLLED IN COILS	3081309	17046305	480483	2696706
722540 OTH NFW HOT/ROLLED NOT IN COIL	53774	785385	62517	441763
722550 OTH ALLOY STEEL NOT WORK(RDUC)	281892	634934	28220	201831
722592 FLATROLLED PROD O/W ZINC PLATE		13116		616
722599 OTH F/ROL PROD OTH ALLOY STEEL	308375	1433016	250645	1419923
722611 GRAIN-ORIENTED SILICON ELEC ST	6308	13512	3465	123178
722619 OTH FLAT ROLL\PROD SILICON E/S	6868	7914		
722620 FLAT/ROL PROD HIGH SPEED STEL		52		
722691 OTH FLATROL PROD NETWORK HOT/R	508	505340		501
722692 OTH F/ROLL PROD NETWORK COLD/R	10239	148968	20026	113607
722699 OTH F/ROL PROD OTH ALLOY STEEL		2676	117	27091
722790 OTH BAR/ROD H/ROLL W/COIL A/ST	158922	1475551	269051	1302189
722810 BAR/RODS OF HIGH SPEED STEEL				12795
722820 BAR/RODS OF SILICO-MAG STEEL	111	8652	209	4928
722830 OTH BAR/ROD HOT ROLLED	190164	819815	16641	353380
722840 OTH BAR/ROD NOWORK FORGED	5245	26909	2650	25720
722850 OTH BAR/ROD NOWORK C/FOR,C/F	140	2366		1592
722860 OTH BAR/ROD ALLOY STEEL NES	1817	47337	9878	59574
722870 ANGLES, SHAPES AND SECTIONS				11931
722880 HOLLOW DRILL BARS AND RODS		40881	822	12108
722920 WIRE OTH ALLOY STEL SILICOMANG	5079	35752	15405	27595
722990 OTH,WIRE OF OTHER ALLOY STEEL	7601	145803	4679	104760
730110 SHEET PILING IRON AND STEEL	30253	50735	359874	391893
730120 ANGLE SHAPES & SECTIONS OF I/S		8818		3474
730210 RAILS OF IRON AND STEEL		273104	292	16292
730230 SWITCH BLADE, CROSS-FROG P/ROD		100		
730240 FISH-PLATES AND SOLE PLATES		424		1473
730290 OTHER MATERIALS JOINTING RAILS	275	331916	21079	23363
730300 TUBE/PIPE,HOLLOW PROFILE C/IRON	7384	160367	26219	46390
730411 L.P FOR OIL&GAS S-STL SEAMLESS	532	7014	11671	68141
730419 OTH LINE PIPE I/S FOR OIL&GAS	116843	1125311	16115	445903
730422 DRILL PIPE S-STL DRILL OIL/GAS		176912		28890
730423 OTH DRILL PIPE I/S FOR OIL&GAS	109185	5280647	212580	2821304
730424 OTHER PIPE OF STAINLESS STEEL	842	1050132		25932
730429 OTH CASING,TUBING I/S-OIL/GAS	269886	2868348	375390	2359272
730431 O- COLD-ROLLRD C.C.SEC I/N.A.S	24816	173444	23517	148497
730439 OTH CROSS SECTION OF N.A-STEEL	404681	1720422	112220	1482190
730441 COLD ROLD CR-SEC OF STAIN-STL	32729	178340	7646	84954
730449 OTH CROSS SECTION OF STAIN-STL	33893	341664	32193	333724
730451 O-C.C.SEC COLD ROL(ALLOY-STL)	149	41968		17739
730459 O-CIR CROSS SEC OF (ALLOY-STL)		31015	23883	66557
730490 O-TUBE PIPE/HOLLOW -PRO SEAMLE	4805	487383	27250	852341

Contd.

10.11 Imports by Economic Categories (Detail)

(In Thousand Rupees)

ITEMS	FEBRUARY, 2015	FROM JULY, 2014	FEBRUARY, 2014	FROM JULY, 2013
730511 LINE PIPE USED OIL/GAS WELDED		93183		18777
730512 OTH LINE PIPE USED OIL GAS WLD		20577	26181	39633
730519 OTH LINE PIPE USED OIL/GAS P/L		823857	9647	73229
730520 CASING FOR DRILLING,OIL/GAS		34983		
730531 OTHER, LONGITUDINALLY WELDED				89534
730539 OTHER, WELDED TUBES AND PIPES		154674		49676
730590 OTHER, TUBES AND PIPES	187	199837	104	5497
730611 L.P-WELDED OF STA-STL(OIL/GAS)		72277	1030	3361
730619 OTH-LINE PIPE O/G PIPELINE I/S	663	208780	73167	250440
730621 CAS/TUB WELDED LINE PIPE STA-S				546
730629 O-CASING/TUB LINE PIPE O/G I/S	465	101134	10000	33203
730630 COPPER COAT MILD STL TUB-8.5MM	57953	412031	49091	310302
730640 O-WELDED C.C.SEC OF STAIN-STL	116539	1218650	65651	748443
730650 O-WELDED C.C.SEC NON ALLOY-STL	34429	300618	19800	265060
730661 O-TUBE,PIPE WELD SQUARE C-SEC	13238	291087	7162	74296
730669 TUBE/PIPE WELD OF OTH C.C-SEC		2606		791
730690 OTH TUBE PIPE HW-PROFILR I/STL	7653	143368	78981	201636
730711 CAST FIT N-MALLEABLE CAST-IRON	28576	266845	566	39271
730719 OTHER, CAST FITTINGS	29635	309024	23560	324552
730721 FLANGES, OF STAINLESS STEEL	3570	60476	5110	45410
730722 THREADED ELBO,BEND,SLV S/STEEL	2896	44246	1723	197785
730723 BUTT WELDING FITTING STAINSTEL	4981	61621	7682	29897
730729 OTH TUBE,PIP FITTING STAINSTEL	124180	884008	55001	440146
730791 FLANGE AIR-P AGRI-TRACTOR<=80H	53205	290397	33772	256463
730792 THREAD ELBO,BEND/SLV IRN/STEEL	210824	468553	3790	104104
730793 BUTT WLEDING FITTING IRON/STEL	18646	184087	14496	129837
730799 OTH TUBE,PIP FIT IRN/STEL NEC	196239	2134861	231869	1768727
730810 BRIDGES AND BRIDGE-SECTIONS	932	33921	409494	751107
730820 TOWERS AND LATTICE MASTS	26262	2377395		447571
730830 DOR,WIN/FRAMES,TH-HOLD,FORDORS	14577	406666	29259	173943
730840 EQUIP SC-FOLD SHUT PROP PITPRO	23683	197919	170	58056
731100 CONT COMPRESSED/LIQEID GAS IR/S	66670	465262	38529	559543
731210 STANDARD WIRE ROPES AND CABLES	80344	514208	41627	404895
731290 OTH WIRE,ROPE,CABLE,SLINGS I/S	7842	166336	2988	202048
731300 BRABED WIRE OF I/S TNIS HOOP	21688	61451	316	25777
731412 ENDLESS BAND MACH STEL W-CLOTH	325	3505	900	4630
731414 OTH WOVEN CLOTH OF STAIN STEEL	3440	17591	4287	41098
731419 STEEL CORD FABRIC LIN MNF TYRE	17783	40816	5303	27549
731420 GRIL NET FENC W/LD D=3MM MS100	85	42936	1366	9135
731431 OTH GRL NEW FENC/WLED COTD ZNC		10		
731439 OTH GRL NET FENCING AT INTSEC		29422	293	2384
731441 OTH CLO GRL NET FENC PL/COT ZN	10405	68349	13079	95791
731442 OTH CLO GRL NET FENC PL/COT PL		10948	743	18727
731449 OTH CLO GRL NET /FENFING	27718	221300	11551	79476
731450 EXPANDED METAL OF IRON OR STEL		1151		
731511 ARTICULATED LINK ROLLER CHAIN	54463	602484	48078	415918
731512 OTHER CHAIN, ARTICULATED LINK	16907	132660	8270	130839
731519 PARTS, ARTICULATED LINK CHAIN	13352	61366	380	15878
731520 SKID CHAIN	23	149		25
731581 STUD LINK	180	8659	59	5353
731582 OTHER, WELDED LINK	5804	29932	3214	9769
731589 OTHER CHAIN,	3459	16812	1184	32212

Contd.

10.11 Imports by Economic Categories (Detail)

(In Thousand Rupees)

ITEMS	FEBRUARY, 2015	FROM JULY, 2014	FEBRUARY, 2014	FROM JULY, 2013
731590 OTHER PARTS OF CHAIN	2218	18320	758	9341
731600 ANCHORS,GARPNELS PARTS IRON/ST	3965	33889	1538	49650
731700 NAILS,TAKES,DRAWING PINS IR/ST	18774	184964	20253	154052
731811 COACH SCREW I/S THREADED	126	14164		2138
731812 OTH WOOD SCREW I/S THREADED	2151	17940	1076	12049
731813 SCREW HOOKS,SCREW RING RVT I/S	302	2214	55	1535
731814 SELF-TAPPING SCEWS, THREADED	6222	111661	15114	105331
731815 OTH SCREW,BOTLS W/N NUT/WASHER	145197	1077016	170631	932681
731816 NUTS, THREADED OF IRON/STEEL	63328	514668	30863	213317
731819 OTH BOLT,NUT,WASHER,RVT I/S TH	22795	147194	21766	128098
731821 SPRING WASHER LOCK WASHER N-TH	4305	25717	6700	50655
731822 OTHER WASHERS. NON-THREADED	7843	77050	6288	63981
731823 RIVETS, NON-THREADED	5157	222525	24953	388233
731824 COTTERS/PINS NON THREADED I/S	1230	10153	788	5234
731990 OTH KNITTING NEDLS,CRO HOOKS	8853	70432	6888	55324
732010 LEAF-SPRINGS&LEAVES THEREFOR	6856	47481	7149	73109
732020 HELICAL SPRINGS	1006	13280	682	14560
732190 PARTS OF I/S,COOK APPLI&PLAT-W	10210	90042	5403	46247
732211 RADIATORS/PARTS CAST IRON E-EL		4219	1482	4136
732219 OTH RADIATOR AND PARTS THEREOF	2065	19974	1252	19601
732490 OTHER, INCLUDING PARTS	8393	76058	5279	38018
732510 OTH CAST ARTI I/S N-MEL C-IRON		8362	2132	28703
732591 GRINDING BALLS SIMI ARTI MILLS		166948	49065	106752
732619 OTH ATI FORGED/STAMPED N-WORK	43011	330071	45885	409958
732620 ARTICLES OF IRON OR STEEL WIRE	6714	21755	7453	24751
740500 MASTER ALLOYS OF COPPER.	148	2844		216
740610 COPER-POW OF NON-LAMELLAR STRU	4050	21042	2486	15204
740620 COPER-LAMELLAR STRUCTURE FLAKE	19548	110638	2260	69627
740710 BAR,RODS OF REFIND COPPER	56593	591274	159223	1771262
740721 COPPER BAR,ROD PROFIL ZINC BAS	92	16776	32246	364012
740729 OTH BAR,ROD,PROFIL COPP ALLOYS	2544	24199	14606	51615
740811 WIRE REF COPP MAX CR-SEC DI>6M	48963	278441	9681	42371
740819 OTHER, WIRE OF REFINED COPPER	14262	88570	3466	97283
740821 WIRE OF COPPER ALLOY ZINC BASE	831	32842	7310	28703
740822 WIRE OF COPPER ALLOY NICK BASE		1879		4828
740829 OTH WIRE OF COPPER ALLOYS ETC	180	7977	424	1880
740911 PLAT,SHEET,STRIP REF COPP COIL	27508	145604	18500	148091
740919 OTH PLAT SHEET&STRIP REF COPP	775	35167	1237	6242
740921 PL,SH&STRIP COPP ZINC BAS COIL	15696	142958	10287	105121
740929 OTH PL/SH/STRI COPP ZINC BAS	1288	22639	6748	24398
740931 PL/SH/STRIP COPP TIN BAS COILS		1926		3997
740939 OTH PL/SH/STRIP COPP TIN BAS-C		980		344
740940 PL/SH/STRIP COPP NICKLE BASE		38		1502
740990 PL/SH/STRIP OTH COPP ALLOYS NS		9120		117
741011 FOIL REFINED COPP NOT BACKED	51538	510830	44781	380227
741012 FOIL OF COPP ALLOYS,NOT BACKED	62387	428686	69818	332771
741021 FOIL OF REFINED COPPER,BACKED	12773	44031	6439	43958
741022 FOIL OF COPPER ALLOYS,BACKED		13178	2501	4440
741110 TUBE & PIPE OF REFINED COPPER	128281	950682	214444	972746
741121 TUB&PIPE COPP ZINC BAS ALLOYS	2467	14423	1884	14383
741122 TUB&PIPE COPP NICKLE BAS ALLY		3198		
741129 OTH TUBE&PIPE OF OTH COPP ALLY	2250	17900	745	14157

Contd.

10.11 Imports by Economic Categories (Detail)

(In Thousand Rupees)

ITEMS	FEBRUARY, 2015	FROM JULY, 2014	FEBRUARY, 2014	FROM JULY, 2013
741210 COPP TUBE/PIPE FIT REF COPPER	460	2424	107	619
741220 COPP TUBE/PIPE FIT COPP ALLOYS	556	24140	8847	48527
741300 STANDARD WIRE,CABL PL-BAND-NEI	872	1957	320	81985
741510 NAIL,TACK,DRW-PIN,STAPL,S-ARTI	326	1804	1680	4842
741521 WASHERS/INCL SPRING WASH N-THR	61	1156	223	1276
741529 OTH NOT THREADED ARTI COPPER	171	4676	2538	9649
741533 OTH THRD SCREW,BOLT,NUT COPPER	691	6484	864	2482
750400 NICKEL POWDERS AND FLAKES.		12575	4729	13600
750511 BAR,ROD,PROFILE NICKLE N-ALLOY	258	369		344
750512 BAR,ROD,PROFILE NICKLE ALLOYED		1021	136	1260
750521 WIRE OF NICKEL, NOT ALLOYED		2023	1395	4056
750522 WIRE OF NICKEL, ALLOYED	4755	21711	4790	16748
750610 PLAT,SHET,STRIP,FOIL NICK N-AL	9499	67005		52060
750620 PLAT,SHET,STRIP FOIL NICK ALOY		19028	102	17440
750711 TUBE&PIPE OF NICKEL NOT ALLOYD		775		
750712 TUBE & PIPE OF NICKEL ALLOYED		17277	1500	40125
760200 ALUMINIUM WASTE AND SCRAP.	362700	3763755	345319	2791879
760310 POWDER OF NON-LAMELLAR STRUCTU	92	19126		10010
760320 POWDER OF LAMELLAR STRU FLAKES	26	26680	3447	17800
760410 BAR ROD PROFILE ALUM NOT ALLOY	10887	43567	1826	19741
760421 HOLLOW PROFILES OF ALUM ALLOYD	508	10168	283	9907
760429 OTH BAR,ROD&PROFIL ALUM ALLOYD	4836	45943	2585	26603
760511 ALMU WIRE N-ALLOY MAX DIA>6MM	22611	139968	358	113377
760519 OTH ALUMINIUM WIRE NOT ALLOYED	5036	73443	11737	41126
760521 ALUM WIR ALLOY MAX CRS DIA>7MM	593	1335	3310	25741
760529 OTH ALUMINUM WIRE, ALLOYED	683	23304	9166	36690
760611 RECTANGLE&SQUARE ALUM NOT ALLY	30227	284538	87921	403569
760612 RECTANGULAR/SQ ALUM MOTALLOYED	88338	886345	79644	586257
760691 OTH PL,SHET,STRL ALUM NOT ALOY	2752	34595	11631	19041
760692 OTH PL,SHET&STRIP ALUM ALLOYED	32820	106516	21309	147410
760711 ALUM FOIL ROLLED N-WORK/BACKED	229569	1704078	291482	1644465
760719 OTH ALUMINIUM FOIL NOT BACKED	170771	1241337	143508	847075
760720 ALUMINUM FOIL, BACKED	160675	1056641	155755	1027640
760810 TUBE, PIPE OF ALUM NOT ALLOYED	461	4440	1300	3358
760820 TUBE, PIPE OF ALUM ALLOYED	6571	67040	25470	69355
760900 ALUM TUBE,PIPE FIT(COUP/ELBOW)	889	19332	2706	15181
761010 DOORS,WINDOW, FRAMS,THRESHOLDS	12075	57456	2445	19626
761300 ALUM CONT FOR COMP/LIQUE GAS	2028	7909	6852	40936
761410 STAND WIR,CABL PL,ALU S-CORE		66892	6	706343
780200 LEAD WASTE AND SCRAP.		2138		13762
780411 LEAD SHET STRIP FOIL TH>0.2MM		436		
780419 OTHER , LEAD PLATES		5836	148	3427
790310 ZINC DUST(BLUE POWDER)	1015	8237	3927	20341
790390 OTHER ;ZINC POWDER AND FLAKES		1412		1861
790400 ZINC BARS,RODS,PLROFILE&WIRE		12069	1039	18876
800200 TIN WASTE AND SCRAP.		14		79
811300 CERMETS&ARTICLE INCL WAS/SCRCP		44		
820110 SPADES AND SHOVELS	2759	10317	961	2235
820130 MATTOCKS, PICKS, HOES & RAKES	396	455	48	403
820140 AXES,BILLS HOOKS&SIMI HEW TOOL	123	261		217
820150 SECATEURS&ONE-HAND PRUNERS SHR		19		
820160 HEDGE SHEARS, TWO-HAND PURNING		1077		169

Contd.

10.11 Imports by Economic Categories (Detail)

(In Thousand Rupees)

ITEMS	FEBRUARY, 2015	FROM JULY, 2014	FEBRUARY, 2014	FROM JULY, 2013
820190 OTH HAND TOOL AGRICUL.,HORTICUL	727	1534	419	9849
820210 HAND SAWS	4072	32692	2689	23237
820220 BAND SAW BLADES	1017	8084	759	7625
820231 CIRCULAR SAW BLADE WITH STEEL	9543	45859	3633	24636
820239 OTH CIRCULAR SAW BLADE,O/MATER	4437	22459	1638	15864
820240 CHAIN SAW BLADES	148	6465	2521	7214
820291 STRAIGHT SAW BLADES,WORK METAL	2220	8379	73	4411
820299 OTHER SAW BLADES	7488	59523	6299	69504
820310 FILES, RASPS & SIMILAR TOOLS	5748	59264	1356	82318
820320 PILERS,PINCERS,TWEESZERS S-TOL	22903	132116	17566	85294
820330 METAL CUTTING SHEARS&SIM TOOLS	803	11006	982	12223
820340 PIPE CUTTERS BOLD CROPPERS,ETC	2055	18657	1144	18899
820411 NON-ADJUS H-OPER SPANER,WRENCH	27978	214418	16881	158755
820412 ADJUSTABLE H-OPER SPANER,WRENC	11578	120648	19935	121189
820420 INTERCHAGEABLE SPANNER SOCKETS	3483	32014	1809	21009
820510 DRILLING,THREADING TAPPING TOL	400	12857	773	13216
820520 HAMMERS AND SLEDGE HAMMERS	1690	22833	2773	20473
820530 PLANES,CHISELS,GOUGE WOOD WORK	252	9527	841	2793
820540 SCREW DRIVERS	18780	87107	8794	48503
820551 OTHER HAND TOOLS H-HOLD N.E.S.	4853	16892	1792	5953
820559 OTH HAND TOOL(GLAZZIER DIMOND)	14952	118705	21603	216907
820560 BLOW LAMPS		478		173
820570 VICES, CLAMPS AND THE LIKE	2272	20678	1169	10468
820590 SETS OF ARTI.TWO/MORE,SUB-HEAD	2811	79497	11827	51497
820600 TOOL TWO/MORE OF H.82.02TO.05	1142	10758	2612	28989
820713 ROCK DRILLING,EARTH BORING TOL	3883	20193	5152	15999
820719 OTH INC PARTS ROCK DRIL,E-BORI	187146	1620652	254594	1523665
820720 DIES FOR DRAWING/EXTRUD METAL	2380	103848	30874	96568
820730 TOOL FOR PRESS, STAMPING/PUNCH	3212	50786	20331	138644
820740 TOOLS FOR TAPPING OR THREADING	2208	11400	697	53685
820750 TOOL FOR DRILLING O/T ROCK DRL	117376	340812	17052	256291
820760 TOOLS FOR BORING OR BROACHING	719	21591		28474
820770 TOOLS FOR MILLING	953	20171	4417	30933
820780 TOOLS FOR TURNING	5582	50291	3141	23483
820790 OTH INTERCHANGEABLE TOOLS	58262	309125	119792	476462
820810 KNIVS&CUTING BLADE METAL WORK	5917	22798	245	28890
820820 KNIVS CUTING BLADE WOOD WORK.	623	23882	702	20575
820830 KNIVS&CUTING BLADE KITCHEN APP	962	13693	117	5441
820840 KNIVS&CUTING BLADE AGRI HORT	3237	18823	6683	14879
820890 OTH KNIVES CUTING BLADES F/MAC	61943	365698	57074	513961
830260 AUTOMATIC DOOR CLOSERS	5164	35356	3867	43731
831190 OTH WIRE&RODS AGGLOMTR B/METAL	22721	742170	16919	90967
840120 MACH/APPRAT,ISOTOPIC SEPRATION		83419		
840130 FUEL ELEMENT NON-IRRADIATED		96		
840140 PARTS OF NUCLEAR REACTORS		3354641		1430825
840211 WATERTUBE BOIL S/PROD>45T/H	217748	1993201	352937	724376
840212 WATERTUBE BOILER S/PROD-45T/H	24225	878226	44104	210507
840219 OTH VAPOUR GENERATING BOILERS,	67377	825904		1568617
840220 SUPER-HEATED WATER BOILERS	299374	341884		9397
840290 PARTS OFSTEAM/OTH VAPOUR G/BOL	100987	257165	121020	1446331
840310 BOILERS	1758	16896	2048	16889
840390 PARTS CENTRAL HEATING BOILERS	118458	526466	119275	164720

Contd.

10.11 Imports by Economic Categories (Detail)

(In Thousand Rupees)

ITEMS	FEBRUARY, 2015	FROM JULY, 2014	FEBRUARY, 2014	FROM JULY, 2013
840410 AUXILIARY PLANT FOR BOILER	382080	4437910	75191	85360
840420 CONDENSERS STEAM/VAP POW UNIT	5406	208397		124341
840490 PARTS MASHINE H-8404.1000	2337	170945	3906	269042
840510 PRODUCER WATER GAS GENERATORS	244369	452819	284034	1002534
840590 PART PROD GAS WATER GENERATOR	4424	166076		29004
840610 TURBINES FOR MARINE PROPULSION		543		
840681 OTH TURBINE OUTPUT EXCEED 40MW				278026
840682 O-TURBINE OUTPUT NOT EXC 40MW	25204	754355	51072	333105
840690 PARTS OF STEAM TURBINES	381026	2061640	55002	3627324
840710 AIRCRAFT ENGINES	682	395885		1058861
840721 MARINE PROPULSION ENGINES	44039	246626	23286	306037
840729 OT MARINE SPARK-IGN-ROTRY ENG.	3001	4096	1618	2371426
840731 PISTION ENGINE CAPACITY-50CC	183	47728		566
840732 PISTON ENG CAPACITY 50-250CC	43028	393207	50173	309099
840733 PISTON ENG CAPACITY 250-1000CC	4325	41585	4055	49070
840734 PISTON ENG CAPACITY EX1000CC	12679	115576	6686	67157
840790 OTH ENGINES	17977	268345	89375	309181
840810 MARINE PROPULSION ENG-DIESEL	477	41618		10466
840820 ENGINE FOR VEH CHAPTER-87	28399	240458	142174	371133
840890 OTH ENGINES	36674	877877	70079	607619
840910 PARTS FOR AIRCRAFT ENGINES		3396		1517
840991 PARTS,SPARK-IGNITON PIST ENGIN	526147	4008554	482616	4234278
840999 OTH PART,COMPRES-IGN PIST ENG	635791	5701118	578863	4775228
841011 HYD,TURBINE,WATER WHEEL-1000KW	5085	205008		340600
841012 HYD,TURBN W/WHEEL-1000-10000KW		71392	251972	416445
841013 HYD TURBINE,W/WHEEL>10,000KW	120561	1943349	761565	1031376
841090 PARTS, INCLUDING REGULATORS	40698	955752	12412	257307
841111 TURBO-JET THRUT NOT EXCED25KN				284758
841122 TURBO-PROPLER EXCEED 1100KW			5671	5831
841181 OTH GAS TRBIN NOT EXCD 5,000KW		51196		33074
841182 OTH GAS TURBIN EXCE-5,000KW		1105582		1216896
841191 PARTS TURBO-JET /PROPELLERS	15665	15698	2458	3901
841199 OTH, PARTS OF GAS TURBINES	705067	7808463	2149182	9963405
841210 REACTION ENG OTH THAN TURB-JET		287		
841221 LINEAR ACTING,HYD ENGINE&MOTOR	1205	36512	1544	15649
841229 OTH, HYDRAULIC POWER ENG&MOTOR	29759	168299	22914	110765
841231 LINERA ACT,PNEUMATIC ENG&MOTOR	2568	32170	2427	18561
841239 OTH, PNEUMATIC ENG & MOTOR	2689	41491	6621	45656
841280 OTH, ENGINES AND MOTOR	2298	258515	1220	4138851
841290 PARTS OF ENGINES AND MOTOR	81779	427584	14483	123641
841311 PUMPS FOR DISPENSING FUEL/LUB	9769	216247	29440	517904
841319 O-PUMP FITTED MEASURING DEVICE	8375	160888	9153	489721
841320 HAND PUMP O/THN H-841311,19	1276	8550	1004	4612
841330 FUEL LUBRICATING/COOLING PUMPS	414735	1419894	214059	1087228
841340 CONCRETE PUMPS	48854	144100		708449
841350 OTH POSITIVE DISPLACEMENT PUMP	453553	1263496	14901	136792
841360 OTH ROTARY PIDISPLACEMENT PUMP	17745	86327	10040	69492
841370 OTH CENTRIFUGAL PUMS	187404	2612956	122435	1332323
841381 OTH PUMS LIQUID ELEVATORS	67539	607744	41074	736016
841382 LIQUID ELEVATORS	6840	512600	1093	161438
841391 PART OF PUMPS	115684	1598677	146141	1108104
841392 PARTS OF LIQUID ELEVATORS PUMP		3225	65	12238

Contd.

10.11 Imports by Economic Categories (Detail)

(In Thousand Rupees)

ITEMS	FEBRUARY, 2015	FROM JULY, 2014	FEBRUARY, 2014	FROM JULY, 2013
841410 VACUUM PUMS	13080	141335	27566	113845
841420 HAND/FOOT OPERATED AIR PUMS	2550	22399	6158	23539
841430 COMPRESSOR REFRIGERATOR EQUIP	1127856	6219599	1437374	6766683
841440 AIR COMPRESSORS MOUNTED W/CHAS	30690	245569	26663	117039
841451 FANS TABLE,FLOOR,WALL,WINDOW	104618	476599	88919	386399
841459 OTH FANS	42660	734194	29545	272217
841460 HOODS MAX-HORIZONTAL SIDE120CM	11183	110173	12952	106361
841480 OTH GAS COMPRESOR&RECYCL RODS	3379995	10148868	695066	3014530
841490 PARTS AIR/VACUM PUMPS ETC.	189868	2464614	155516	1131397
841510 WINDOW/WALL TYPE AC/SPLIT SYS	149829	1122165	163005	1273595
841520 A.C.MACHINES FOR MOTOR VEHICLE	4030	22033		1568
841581 A.C.MACH COMP MOTOR DRI FAN	4771	81267	32401	103830
841582 O- AC INCOR REFRIGIRATING UNIT	36790	121306	13905	241541
841583 OTH A.C. MACH NOT REFRIG UNIT	39780	479830	91906	293826
841590 PARTS OF AIR CONDITION MACHINE	615486	2586789	536561	2555230
841610 FURNACE BURNERS LIQUID FUEL		2897		13956
841620 OTH FURNAC BURNER INCL COMBINT	1976	161827	10976	107359
841630 MECHANICAL STOKERS GRATES ETC	50523	575063	98895	400802
841690 PART OF BURNRS OTH ART OF 7412	9362	78214	15300	66703
841710 FURNAC & OVEN F/ROAST/MELTING	174201	226854	39153	194431
841720 BAKERY OVENS INCL BISCUIT OVEN	5614	56951	11434	155035
841780 OTHER FURNANCE AND OVENS INDUS	84538	580540	29046	286950
841790 PART OF INDUSTRIAL LAB FURNACE	11374	191524	5014	158973
841810 COMBINED REFRIG-FREEZE W-DOORS	7612	93138	11335	50901
841821 REFRIGERATORS HOUSEHOLD TYPE	37976	257248	46533	256493
841829 OTH REFRIGERATOR HOUSHOLD TYP	27740	225603	13953	135694
841830 FREEZERS OF CHEST TYPE	2675	30612	626	11305
841840 FREEZERS OF THE UPRIGHT TYPE	3985	28608	2096	306448
841850 O-FURNI-STORAGE,DISPLY FRZ EQU	9786	61791	2666	262635
841861 OTH REFRIG FREZ EQPT HEAT PUMP	75	6254		33794
841869 OTH REFRIG FREZ EQUIP HEAT PUMP	209233	1601850	51766	1818166
841891 FURNITURE REFRIG FREEZING EQPT		7050		2292
841899 OTH PARTS REFREGERATING EQUIPT	234382	1865591	265260	1977894
841911 INSTANT GAS WATER HEATERS	146	175113	152	58281
841919 OTH INSTANT STRONGWATER HETER	7115	89230	2674	99644
841920 MEDICAL SURGICAL LAB STERILISE	2746	370212	4391	327236
841931 DRYERS AGRICULTUL PRODUCTS		6137		462
841932 DRYERS WOOD PAPER PULP P/BOARD	9082	20817	3230	17835
841939 OTHER DRYERS	29829	350785	24713	1289133
841940 DISTILLING RECTIFYING PLANT	598	164425	305339	380658
841950 HEAT EXCHANGE UNITS	338362	1082524	144443	553163
841960 MACHINERY LIQUIFY AIR O/GASES	1080	689334	32034	113221
841981 OTH MACH PLANT EQPT HOT/COL FD	708	180436	1602	169322
841989 OTH MACHINERY PLANT AND EQPT	2251664	10087309	830354	6752842
841990 PARTS MACH PLANT LAB EQUIP ETC.	63852	4160750	35505	1224524
842010 CALENDERING OTH ROLL MACHINES		42438		46352
842091 CYLINDER(FOR CALENDERING MACH)	472	24079		11800
842099 OTH PART OF CALENDER MACHINE	13082	42638	1167	13989
842111 CREAM SEPARATORS		15027		1551
842112 CLOTHES-DRYERS		2120	27	1979
842119 OTH CENTRIFUGES INCLUDING DRYR	315179	1796231	15515	868876
842121 FILTERING PURIFY MACH&APARATUS	26816	2710687	51845	2912587

Contd.

10.11 Imports by Economic Categories (Detail)

(In Thousand Rupees)

ITEMS	FEBRUARY, 2015	FROM JULY, 2014	FEBRUARY, 2014	FROM JULY, 2013
842122 FILTERING MACH FOR BEVERAGES	1558	31958		17654
842123 OIL&PETROL-FILTER INT.COMBSN	214199	378371	27416	184367
842129 OTH FILTER MACHS APPARATUS NES	162908	735040	48803	459942
842131 INTAKE AIR FILTER COMBTION ENG	2834709	4092965	64923	412314
842139 OTH FILTERING PURIFY MACH/APPA	150525	1471245	150321	1705279
842191 PARTS CENTRIFUGES INCL DRYER	37003	612668	38013	444004
842199 PARTS OF FILTERING PURIFY MACH	16024	850546	29719	308794
842211 DISH WASHING MACHINE HOUSEHOLD	574	10297	569	6397
842219 OTHER DISH WASHING MACHINE	319	5233	371	4709
842220 MACH CLEANING/DRYING BOTTLE	1271	71305		38803
842230 MACH FILLING/CLOSING BOTTLES	484745	4300380	368275	5802826
842240 OTH PACKING WRAPPING MACHINE	172534	1452143	223567	1300999
842290 PARTS MACH FIL/CLEAN WRAP PACK	214507	1533083	115875	1140218
842310 PERSONAL WEIGHING MACHINES	9371	42606	1225	19098
842320 SCALES FOR CONT WEIGHING GOODS	321	20749		1238
842330 CONSTANT WEIGHT SCALES/HOPER	32064	37264	47	39448
842381 OTH WEIGHT MACHINERY-30KG	2537	62686	2135	15890
842382 OTH WEIGHT MACH CAP-30-5000KG	18102	135951	6530	123290
842389 OTH WEIGHING MACHINERY	15256	103920	42834	164158
842390 WEIGHT MACH WTS ALL KINDS&PART	5313	49368	14527	123623
842410 FIRE EXTINGUISHERS W/N CHARGED	95052	337635	10056	108690
842420 SPRAY GUNS&SIMILAR APPLIANCES	25127	103932	25318	85587
842430 STEAM,SAND BLAST,JET PROJ MACH	9783	52029	619	70599
842481 AGRICULTURAL OR HORTICULTURAL	40886	178498	45085	160338
842489 OTH APPL PROJ/DISPERS/SPRY LQD	6256	153057	5639	313493
842490 PART MECH APPLIANCE SPRAY ETC.	17225	630182	28727	382015
842511 PULLEY TACKLE HOISTS POWER	68008	165088	10641	50504
842519 O-PULLY/HOISTS/WINCH/CAPSTANS	10589	104363	6576	217655
842531 WINCH CAPSTAN POWER E/MOT	2319	18362	245	19558
842539 WINCHES CAPSTAN	48222	101608	13164	50956
842541 JACKS,HOISTS-RAISING VEHICLES	946	22016		2587
842542 OTH JACKS AND HOISTS HYDRAULIC	22541	150567	14329	126692
842549 OTH MECHANICAL HANDING EQUIPMT	3506	16974	287	3821
842611 OVERHEAD-TRAVELING CRAN F-SUPO	34627	145228		415329
842612 MOBILE LIFTING FRAME ON TYRES	3983	45674		65748
842619 OTH O/HEAD TRAVEL/TRNSPOT CRAN	1053	175273		1575633
842620 TOWER CRANES	621	256046		150969
842630 PORTAL OR PEDESTAL JIB CRANES		34878		
842641 O-MACHINERY SELF PROP ON TYRES		175074	714	14944
842649 OTH MACHINERY SELF PROPELLED		342260	871	698643
842691 O-MACH DESIGED MOUNT ROAD VEH		4057	632	7292
842699 OTH MACHINERY NOTSELF PROPELED		20875		64222
842710 SELF PROPELL TRUCK WITH EL MOT	51315	337471	28432	199767
842720 OTHER SELF-PROPELLED TRUCKS	104571	665006	63752	551976
842790 OTH WORK TRUCK LIFT/HAND EQUIP	8917	71368	21036	121352
842810 LIFTS AND SKIP HOISTS	49976	964104	105043	609036
842820 PNEUMATIC ELEVATORS&CONVEYORS		235552		16385
842831 ELEVATOR/CONVEYOR,UN/GROND USE		538		416
842832 OTH ELEVATOR/CONVEYOR BUKT TYP	649	123213	133	20164
842833 OTH ELEVATOR/CONVEYOR BLT TYPE	3926	260777	106	63969
842839 OTH CONT ACTELEVATOR,CONVEYOR	22024	347155	45343	346869
842840 ESCALATORS & MOVING WALKWAYS	8414	848084	1497	93082

Contd.

10.11 Imports by Economic Categories (Detail)

(In Thousand Rupees)

ITEMS	FEBRUARY, 2015	FROM JULY, 2014	FEBRUARY, 2014	FROM JULY, 2013
842860 TELEFERICS CHAIR-LIFT,F/FURNIC		11607	112	2189
842890 OTH MACHINERY LIFT/HANDLE ETC.	14451	552745	5845	252794
842911 TRACK LAYING BULDOZER/ANGLDOZR	10334	483576		214592
842919 BULDOZRS/ANGLEDRO/TRACK LAYING		154646	16470	85769
842920 GRADERS AND LEVELLERS	163910	460911	6553	66748
842930 SCRAPERS		1156		
842940 TAMPING MACHINE & ROAD ROLLERS	9627	200653	116309	286229
842951 FRONT-END SHOVEL LOADERS	93356	443652	28439	1841516
842952 MACHINERY 360 REVOLVG S/STRUTE		357		2463
842959 OTH MECHANICAL SHOVALS EXCAVOR	621960	2348422	235324	1716744
843010 PILE-DRIVERS /EXTRACTORS	221	48781	1021	77336
843020 SNOW-PLOUGHS AND BLOWERS				6138
843031 SELF-PROP COAL ROCK CUTTER		221		103
843039 OTH SELFPROP COAL/ ROCK CUTTER		56932		60367
843041 OTH BORS SINK MACH SELF-PROPEL		104681	36712	67219
843049 OTH BOR/SINK MACH NOT SELFPROP	349890	7191546	234737	6029267
843050 OTH MACHINERY SELFPROPELLED		59676		23987
843061 TAMP COMPACT MACH NOT SELFPROP	1657	11195	1564	68485
843069 OTH MACHINERY NOTSELF-PROPELED		25318	764	16790
843110 PARTS MACHINERY HEADING 84.25	605	27481	1927	31932
843120 PARTS MACHINERY HEADING 84.27	3655	49262	17529	70712
843131 PARTS OF LIFT SKIPHOIST&ESCALT	29274	239869	9699	102689
843139 OTH PARTSLIFT/HANDLE/LOAD MACH	62342	523001	204373	1187203
843141 BUCKETS SHOVELS GRABS & GRIPS	10170	48962		16800
843142 BULDOZER OR ANGLEDOZER BLADES		4567	596	34080
843143 PARTS BOR/SINK MACHINERY	337445	4020521	367304	3838349
843149 PART MACH HEAD 84.26.84.29-30	201585	2829172	487779	2300397
843210 PLOUGHS		781		71
843221 DISC HARROWS,SCARIFIERS,CULTI	5553	11316	5849	20999
843229 OTH HAROW SCARIFIER WEDER&HOS	1113	1406	9411	9506
843230 SEEDERS PLANERS & TRANSPLANTER		4458	8939	9395
843240 MANURE SPREADER&FERTILISER DIS				317
843280 OTH AGR HERTI, FORESTRY MACHRY	528	59272	14736	87934
843290 PARTS AGR HERTICULTURAL MACHIN	13364	115448	7175	159449
843311 LAWN MOVER PARKS/SPORTS GROUD		2822		3666
843319 OTH MOVER LAWN PARKS SPORTGOOD	3523	6742	186	3665
843320 OTH MOWERS INCLUDING CUTER BAR		5377	487	22927
843330 OTH HAYMAKING MACHINERY	622	9494	1407	19872
843340 STRAW BALER INCL PICK-UP BALER	1569	8212		106998
843351 COMBINE HARVESTER-THRESHERS	116059	1040678	113192	487206
843352 OTH THRESHING MACHINERY		702		
843353 ROOT/TUBER HARVESTING MACHINES		2003		1238
843359 OTH HARVESTING MACHINES	19208	68689	4929	8857
843360 MACH CLEAN SORT EGG FRUT AGPRO		156765		2395
843390 PARTS MACH CLEAN/SORT EGG ETC	8874	58428	6108	34680
843410 MILKING MACHINES		13832	42968	129733
843420 DAIRY MACHINERY	92259	387119	5992	107108
843490 PART MILKING/DAIRY MACHINERY	5201	52535	7025	52466
843510 MACHINERY (PRESSES,CRUSHES)	1113	8336	103	4273
843590 PART OF JUICE EXTRACTING MACHI	12	2196	99	23911
843610 MACHRY PREP ANIMAL FEED STUFS		367033	18177	96142
843621 POULTRY INCUBATORS & BROODERS	138	556807	16691	184133

Contd.

10.11 Imports by Economic Categories (Detail)

(In Thousand Rupees)

ITEMS	FEBRUARY, 2015	FROM JULY, 2014	FEBRUARY, 2014	FROM JULY, 2013
843629 OTH POULTRY KEEPING MACHINERY	39355	845806	92041	728237
843680 OTH MACHINERY		3715		21087
843691 PARTS POULTRY KEEP MACH BRODER	2444	67191	3574	47292
843699 OTH PART OF AGR/HORT MACHINER	8576	138252	4679	97268
843710 MACH CLEAN SORT GRAD GRAIN/VEG	95056	834113	67477	432406
843780 OTH MACHINERY	40707	592907	10693	346547
843790 PARTS MACHINE USE MILLINDUSTRY	69693	355275	38638	210934
843810 BAKERY MACH MFG MACARONI SPGTI	22517	934363	6570	340627
843820 MACH MANU CONFECTIONERY COCA	17614	423842	12764	631718
843830 MACHINERY SUGAR MANUFACTURE		130341	30	59005
843850 MACH PREPARATION MEAT/POULTRY	63	459220	1301	68899
843860 MACH PREP OF FRUITS/NUTS/VEG.	705	124847	281	196083
843880 OTHER MACHINERY	28934	203176	61777	471403
843890 PARTS MACH/ND MFG FOOD DRINK	12230	184806	26514	138157
843910 MACHINERY M/PULP FIBROUS MATAL	1355	44391		1901
843920 MACHINERY MAKE PAPER P/BOARD	49368	527023	11055	160620
843930 MACHINERY FINISH PAPER P/BOARD	46871	98359	3479	98221
843991 PARTS MACHIN PULP FIBROSMATERL		18773		9730
843999 OTH PARTS MACHIN PAPER P/BOAD	14645	233957	32133	175054
844010 BOOK-BIND&BOOK-SEWING MACHIN	2933	40424	1387	45759
844090 PARTS BOOK BINDING MACHINERY		3138	153	1171
844110 CUTTING MACHINES	33433	224212	28139	343383
844120 MACH MAKE BAGS SACKS/ENVELOP		2281	3508	24499
844130 MACHI MAKE CARTONS BOX TUBEETC	8176	29780	1315	20006
844140 MACH MOULDING ARTICLE P/P,PULP	27100	86497	556	48568
844180 OTH MACH FOR MAKING P&P/BOARD	15882	45422	7901	26466
844190 PART MAC H-8441.1000,8441.4000	4976	117238	7260	64531
844230 PRINTING MACH, APATUS&EQUIPMEN	690	83330	7548	55367
844240 PARTS OF THE FOREGOING MACH	939	7165	1743	16491
844250 PLATE ,CYLINDER/PRINT COMPONE	8417	140265	2626	75148
844311 OFF SET PRINT MACHIN REELFED	4115	61736	5679	51397
844312 SHEET FED,OFFICE TYPE S-22&36	2057	15366	5871	43194
844313 OTH OFFSET PRINTING MACHINERY	42479	345635	37075	626135
844314 LETTERPRESS PRI-MACH REEL FED	155	6420		2545
844315 LT-PRESS P-MACH O/T R-FED,FLEX		55482		2891
844316 FLEXOGRAPHIC PRINTING MACHIN	3030	61417	6771	64467
844317 GRAVURE PRINTING MACHINERY	318689	510041	21482	109703
844319 HOT STAMPING MACHINES	21085	670294	149738	1377495
844331 MACH PERFORM TWO OR MORE FUNCT	20740	107657	12486	79156
844332 PRINTER CONNECT TO AUTOMA DPM	114207	806194	97842	614439
844339 O-MACH REPRODUC ORIGINAL IMAGE	39350	304342	33628	269700
844391 PART/ACCE PRINTING MACH H-8442	9762	255027	17878	170461
844399 PARTS /ACCE OTH PRINTING MACH	67979	512400	63614	413161
844400 MAC EXTRUD CUT M-MADE TEX-MATE	50915	197508		171248
844511 CARDING MACHINES	210219	1202658	383413	2554667
844512 COMBING MACHINES	1035	157261	10731	169912
844513 DRAWING /ROVING MACHINES	257600	1021793	330878	2631068
844519 OTH MACH TEXTURE FIBRE ETC	136415	1042415	166427	2120007
844520 TEXTING SPINNING MACHINES	391867	2506120	612805	4616013
844530 TEXTILE DOUBLING OR TWIST MACH	18863	118365	43490	204943
844540 TEXTILE WINDING MACHINE	341906	1802582	407599	4748341
844590 OTH MACH, TEXTILE FIBRE	172858	945871	571033	1807540

Contd.

10.11 Imports by Economic Categories (Detail)

(In Thousand Rupees)

ITEMS	FEBRUARY, 2015	FROM JULY, 2014	FEBRUARY, 2014	FROM JULY, 2013
844610 WEAVING MACH FAB WD-NOT>30CM			32715	32879
844621 POWER LOOM WEAV FAB EXCED 30CM		5202		2604
844629 OTH WEAVING MACHINES(LOOMS)	95120	618630	49659	468407
844630 WEAV MACH FAB >30CM SHUTLES	285724	4291171	1180180	5478365
844711 CIRCULAR KNITTING MACHINE	5270	219623	9138	167400
844712 CIRCULAR KNIT MACH DIA>165MM	46889	288725	18298	321047
844720 FLAT KNIT MACH STITCH-BONDING	56880	196667	40738	102690
844790 OTH MACH GIMPED YARN TULE LACE	504258	4570544	273573	2293211
844811 DOBBIES JACQUARD COPY ETC MACH	59081	131579	1849	56346
844819 OTH AUXILARY MACHIN HD84.44-47	94439	1026429	45725	836445
844820 PARTS&ACCESORIES MACH H-84.44	4111	39132	37844	264164
844831 CARD CLOTHING	68295	765634	78131	794937
844832 PART ACCESORY MACH TEXT FIBRE	2161	74160	3638	37129
844833 SPINDLE SPIND FLYER S/IN RING	110821	914480	97810	917225
844839 OTH PARTS&ACCESSORIES 84.45	115364	1105561	141338	1143101
844842 REEDS FOR LOOMS HEALDS&H/FRAM	25134	206092	21063	253790
844849 OTH PART ACCESSORIES WEAV MACH	41063	486332	39444	453469
844851 SINKERS NEEDLES & OTH ARTICLES	30442	237991	42402	303553
844859 PART ACCESSORY MACH HEAD 84.47	37144	304975	27452	362124
844900 MACH MFG FINISH NON WOVENS	1339	43605	3446	90169
845011 WASHING MACH FUL-AUTO NOT>10KG	31042	347882	2836	182926
845012 O-MACH BUILT-CENTRIFUGAL DRIER	4397	94106	13493	142649
845019 O-MACH DRY LINE CAPA -NOT>10KG	1752	53083	8480	26964
845020 MACHINE DRY LINE CAP EXCE10KG		20803		55540
845090 PARTS FOR H/HOLD WASH MACHINE	15740	111565	22557	144814
845110 DRY-CLEANING MACHINES		17301		1484
845121 DRY MACH OF DRYLINEN CAP<10KG	31	155		179
845129 OTH DRYING MACHINES	22628	200896	16046	144197
845130 IRONING MACHINES & PRESSES	5373	81416	5068	51538
845140 WASHING BLEACH DYE MACHINES	158421	987528	74013	1255332
845150 REELING UNREEL FOLDING ETC MAC	6956	92619	15183	131481
845180 OTH MACHINERY	154164	2806109	255246	3722217
845190 PARTS FOR DRY CLEAN/DYING MACH	11100	209081	53690	207306
845210 SEWING MACHINE HOUSEHOLD TYPE	4909	56702	5227	62684
845221 AUTOMATIC UNITS SEWING MACHINE	7214	103732	1408	37058
845229 OTH SWING MACHINES	137151	1657464	128871	1119067
845230 SEWING MACHINE NEEDLES	17063	69901	11037	75307
845290 OTHER PARTS OF SEWING MACHINE	18246	147855	18313	143044
845310 MACH PREP,TANN HIDE,SKIN LEAT	2242	234838	35211	192266
845320 MACH MAKING/REPARING FOOTWEAR	22655	276649	18591	91839
845380 OTH MACH REPAR H-SKINS/LEATHER	8698	41974	17740	39732
845390 PARTS OF MACH TANNING,FOOTWEAR	3811	63143	9031	63731
845410 CONVERTERS	49	2771	91	2324
845420 INGOT MOULDS & LADLES	569	9014	5419	17882
845430 CASTING MACHINES	37828	213889	71477	353703
845490 PARTS OF CONVERTERS LADLES ETC	5980	45407	14808	87780
845510 TUBE MILLS		119410		139561
845521 HOT/COMBIN HOT&COLD ROLING MIL	69987	331759	11568	102892
845522 COLD, ROLLING MILLS	147003	168489		10395
845530 ROLLS FOR ROLLING MILLS	4573	218024	1823	164846
845590 OTH PARTS METAL ROLLING MILLS	49535	111770	3589	71988
845610 MACH TOOL WORKING BY LSER ETC	7335	31528	218	25552

Contd.

10.11 Imports by Economic Categories (Detail)

(In Thousand Rupees)

ITEMS	FEBRUARY, 2015	FROM JULY, 2014	FEBRUARY, 2014	FROM JULY, 2013
845620 MACH OPERATED ULTRASONIC PROCE	66	816		608
845630 MA-TOOL OPER ELECTRO DISCHARGE	4158	24571	5144	15004
845690 O-MAC TOOL FOR REMOVAL OF MAT	1065	46985	16	37854
845710 MACHING CENT FOR WORKING METAL	19605	239204	9409	156283
845720 UNIT CONSTRUCTION MACH(SINGLE)				354
845730 MULTI-STATION TRANSFER MACH		53887	129143	129143
845811 HORIZONT LATH NUMERICL CONTROL	2220	89086	32562	92796
845819 OTHER, HORIZONTAL LATHES	8849	95071	7885	80762
845891 OTH LATHES NUMERICALLY CONTROL	142	58232	3756	28996
845899 OTH LATHES FOR REMOVING METALS	8325	113411	5282	84467
845910 WAY TYPE UNIT HEAD MACHINES	920	13938	150	1141
845921 OTH DRILL MACH NUMERICAL CONT		11102		
845929 OTHER DRILLING MACHINES	5407	97834	73830	117781
845931 OTH BOR/DRIL MACH NUMERI CONTR		507		4069
845939 OTHER BOARING-MILLING MACHINES	4551	8600	565	2827
845940 OTHER BORING MACHINES	1771	69059	1200	46438
845951 MILLING MACH KNEE TYPE N.CONTR		772		9716
845959 MILL MACH W TRAVERSER =<300MM	464	39393	1917	11392
845961 OTH MILLING MACH NUMERCAL CONT		25400		3777
845969 OTHER MILLING MACHINES	1233	99095	812	38259
845970 OTH THREAD/TAPPING MACH	25	47309	3470	13554
846011 F.SURFACE GRIND MACH NUM CONTR		890		1860
846019 OTH F.SURF GRIND MAC AXIS0.01M	7468	27017	1458	13680
846021 OTH GRIND MACH NUMERICAL CONTR		18631		25415
846029 OTH GRIND MACH AXIS 0.01MM	38	11584	1937	4120
846031 SHARPENING MACH NUMERCAL CONTR		9053		
846039 OTH SHARPENING MACH-TOOL	247	5709	967	7103
846040 HONING OR LAPPING MACHINES		18696	1035	8166
846090 OTHER MACHINE TOOLS	2475	55465	906	16110
846120 SHAPPING OR SLOTTING MACHINES	2577	20167	705	11760
846130 BROACHING MACHINES		589		475
846140 GEAR CUTTING,GRIND/FINISH MACH	568	26389	4224	35315
846150 SAWING OR CUTTING-OFF MACHINES	10582	77062	35500	101387
846190 OTH MACH TOOL FOR METAL WORK	1897	54917	2445	11646
846210 FORGING/DIE-STAMP MACH&HAMMERS	2636	246602	27102	37177
846221 BEND,FOLD,ETC MACH NUM CONTROL		5468		368
846229 OTH BENDING,FOLDING MACH	6665	116578	3862	30688
846231 SHEARING MACH NUMERICAL CONTRO		29658	1553	4933
846239 OTH SHEARING MACH	1613	39654	1986	70674
846241 PUNCH/NOTCH MACH NUM CONTROLLED			2649	2875
846249 OTH PUNCHING/NOTCHING MACH	7163	94476	331	35163
846291 HYDRAULIC PRESSES	2354	44770	1314	106066
846299 OTH PRESSES FOR WORK METAL	3881	82136	17563	72059
846310 DRAW-BENCH FOR BARS,TUBES WIRE		8146		4701
846320 THREAD ROLLING MACHINES	673	8156		5098
846330 MACHINES FOR WORKING WIRE	2766	16759	220	21341
846390 OTH MACH TOOL WORKING METALS	3952	18453	824	15186
846410 SAWING MACHINES	2686	15802		19519
846420 GRINDING OR POLISHING MACHINES	1577	47173	5615	30896
846490 OTH MACH TOOL WORK STONE/CER/C	16172	83422	292	71182
846510 MACHINE FOR MECHANIC OPERATION		2330		49328
846591 SAWING MACHINES	479	13364	62	8331

Contd.

10.11 Imports by Economic Categories (Detail)

(In Thousand Rupees)

ITEMS	FEBRUARY, 2015	FROM JULY, 2014	FEBRUARY, 2014	FROM JULY, 2013
846592 PLANING,MILLING, MOULD MACH	327	6762	77	4657
846593 GRINDING SANDING POLISHING MAC	2468	29501	1976	63959
846594 BENDING OR ASSEMBLING MACHINES	172	82934		3030
846595 DRILLING OR MORTICING MACHINES	33	9564		4437
846596 SPLITING SLICING PARING MACH	2641	14013		6656
846599 OTH MACH TOOL FOR WOOD CORKETC	2334	69344	2579	71141
846610 TOOL HOLDER SELF OPEN DIEHEAD	2846	23754	3489	24733
846620 WORK HOLDERS	537	32360	277	2902
846630 DIVIDING HEAD & ATTACH M-TOOL	2126	4878	94	634
846691 OTH PART FOR MA-TOOL H.84.64	236	6827	561	4257
846692 OTH PART FOR MA-TOOL H.84.65	154	31918	650	24716
846693 PART/ACCES MACH TOOL PLAN ETC	4583	163283	4453	65795
846694 PART/ACCES MACH TOOL FOLD ETC	7505	78528	711432	1129665
846711 PNEUMATIC ROTARY TYPE TOOLS	928	4522	587	5263
846719 OTH PNEUMATIC TOOLS FOR WORK	2399	35863	1447	20320
846721 DRILL W ELEC MOTOR OF ALL KIND	10512	76653	9220	59706
846722 SAWS SELF CONTAINED ELE-MOTOR	3816	12443	846	4876
846729 OTH TOOL WITH ELECTRIC MOTOR	34180	278063	25076	136135
846781 CHAIN SAWS	4948	24903	2668	12149
846789 OTH TOOL WORKING IN HAND	1894	46752	1909	16963
846791 PARTS OF CHAIN SAWS	1553	7705	500	4841
846792 PARTS OF PNEUMATIC TOOLS	830	12272	773	12076
846799 OTH PART TOOL WOR IN THE HAND	23077	98241	15149	91468
846810 HAND HELD BLOW PIPES	27	278		
846820 OTH GAS-OPERATED MACH APPARATU	1576	9123	582	10617
846880 OTH MACH FOR SOLDERING,BRAZING	1132	60213	12916	28003
846890 PARTS FOR SOLDERING,BRAZIN MAC	1036	16599	18071	30332
846900 TYPEWRITER;WORD PROCESS MACH		1219		1204
847010 ELEC CALCULATOR,DATA REC MAC	12579	119948	4062	74374
847021 CALC. MACH W PRINT DEVICE	97	102		252
847029 OTH ELECTRO CALCULATING MACHIN	102	310		77
847030 OTHER CALCULATING MACHINES		105		1351
847050 CASH REGISTERS	2425	39168	743	25311
847090 OTH POSTAGE,TICKET ISSUE MACH	3821	18873	2553	12817
847130 PORTABLE AUTOMATIC DP MACHINE	1066404	16618201	761991	5517563
847141 OTH AUTOMATIC DATA PRO MACHINE	132799	1275620	102309	307607
847149 OTH PRESENTED IN FORM SYSTEMS	29410	195544	24672	229803
847150 PROCESSI UNIT O/T,H-8471.41,49	292638	2900886	120239	1566822
847160 INPUT,OUTPUT UNIT IN S-HOUSING	159704	810708	46236	320635
847170 STORAGE UNITS	90159	726022	75989	608779
847180 OTH UNITS OF AUTO DAT PRO MACH	13197	53515	27749	115003
847190 OTH LAN,BRIDGES,HUBS EXCL SWIT	11369	496099	48504	568204
847210 DUPLICATING MACHINES	275	2138	48	495
847230 SORTING/FOLDING/AFFIXING MACH	309	608	859	1701
847290 OTHER, OFFICE MACHINES	30123	1287797	132379	1083259
847310 PARTS/ACCESS OF MACH H-84.69	21	1525	34	963
847321 PART CALC MACH H-8470.10.21.29		127		510
847329 OTH PARTS OF MACH H-84.70	1118	26814	1769	18660
847330 PARTS/ACCESS OF MACHINE 84.71	112374	872268	239268	897073
847340 PARTS/ACCESS MACHINE HEAD84.72	11460	185225	15600	111830
847350 PARTS/ACCESS MAC HD84.69-84.72	382	7439	2661	3683
847410 SORTING/SCREENING/WASHING MACH	6356	204780	34296	53867

Contd.

10.11 Imports by Economic Categories (Detail)

(In Thousand Rupees)

ITEMS	FEBRUARY, 2015	FROM JULY, 2014	FEBRUARY, 2014	FROM JULY, 2013
847420 CRUSHING OR GRINDING MACHINES	18853	500213	10725	181271
847431 CONCRETE OR MORTAR MIXERS	47826	711910	11812	319247
847432 MACH FOR MIXING MINERAL&BITUME		219088	8010	382614
847439 OTH MACH FOR MIXING MINERALS	2064	9822	15047	66496
847480 OTHER MACHINERY	42553	116011	7629	77210
847490 PART OF SORTING,SCREENING MACH	79743	856529	59537	966022
847510 MACH FOR MAKING ELEC LAMP/TUBE		152	32	32
847529 OTH GLASS WORKING MACHINES	91720	208747	11657	175126
847590 PARTS OF MACHINES H-NO.84.75	2454	45535	5494	107747
847621 BEVERAGE/VENDING MA W REFRIG	41	4037		
847629 OTH,AUTOMA BEVERG-VENDING MACH	7	43		1434
847681 OTH MACH HEATING/REFRIG,DEVICE		863		423
847689 OTH MACH INCL MONEY CHANG MACH		4889	2309	2309
847690 PARTS OF MACH HEADING 84.76		68	119	276
847710 INJECTION-MOULDING MACHINES	244091	1490058	218144	1669739
847720 EXTRUDERS	57176	594477	62001	282438
847730 BLOW MOULDING MACHINES	52682	396345	82224	422876
847740 VACCUM MOLDING/THERMOFORM MACH	3393	40570		57810
847751 MACH MOULD PNEUMATIC TYRE,TUBE	13977	210351	10285	46211
847759 OTH MACH FOR MOLDING/FORMING		76337	124	82898
847780 OTH MACH FOR WORKING RUB/PLAST	190599	633370	38220	1377730
847790 PARTS OF MACH,WORKING RUB/PLAS	95272	443915	41726	474652
847810 MACH FOR REPAIRING TOBACCO		208775	10279	716598
847890 PARTS OF MACHINES OF H-84.78	28817	250684	19588	293191
847910 MACH FOR PUBLIC WORKS,BUILDING	14394	240791	82308	660007
847920 MACH FOR EXTRACT/PREP FATS/OIL	39486	272132	36804	130609
847930 PRESS PARTICAL/FIBRE BOARD ETC		161127	11322	327669
847940 ROPE OR CABLE MAKING MACHINES		83239		17392
847950 INDUSTRIAL ROBOTS(N.E.S.)		42697	10724	11136
847960 EVAPORATIVE AIR COOLERS	36622	250541	43829	156991
847979 OTH PASSENGER BOARDING BRIDGES		283602		22859
847981 MA FOR TREATING METAL/FLE WIRE	10132	69041	16953	50180
847982 MIX/KNEAD/CRUSH/GRIND ETC MACH	42517	2977275	2120851	5711806
847989 OTH APPLI IDIVIL FUNCTIO MACH	1235426	6581360	329272	2739892
847990 PART OF MA H- 8479.20.60.82.84	150807	1116506	171008	992645
848010 MOULDING BOXES FOR MET FOUNDRY	1946	15533	6861	14968
848020 MOULD BASES	3167	40678	4278	24222
848030 MOULDING PATTERNS	26512	50092		4680
848041 INJECTION OR COMPRESSION TYPES	498	46077	20917	37795
848049 OTH, MOULDS FOR METAL/CARBIDES	21056	203811	27352	181356
848050 MOLULDS FOR GLASS	9286	74335	8583	31277
848060 MOULDS FOR MINERAL MATERIALS.	4850	32673	18806	108995
848071 INJECTION OR COMPRESSION TYPES	22486	381785	68331	560011
848079 OTH MOULDS FOR RUBBER/PLASTICS	59698	665567	128207	1003143
848110 PRESSURE-REDUCING VALVES	463455	1697800	159140	2879580
848120 VALVES,OLEOHYD/PNEUMATIC TRANS	352360	1621937	19716	221392
848130 CHECK (NONRETURN) VALVES	88438	642934	76358	557273
848140 SAFETY OR RELIEF VALVES	96457	604162	28704	409475
848180 OTH APPLIANCE(TAP,COCKS,VAL)	758272	4970523	601833	5754689
848190 PARTS OF APPLICANCE H-NO.84.81	78379	694588	70314	824475
848210 BALL BEARINGS.	305977	2453140	326405	2215898
848220 TAPERD ROLLER BEARING INC CONE	66462	494477	67749	468384

Contd.

10.11 Imports by Economic Categories (Detail)

(In Thousand Rupees)

ITEMS	FEBRUARY, 2015	FROM JULY, 2014	FEBRUARY, 2014	FROM JULY, 2013
848230 SPHERICAL ROLLER BEARINGS	38975	265350	50145	323983
848240 NEEDLE ROLLER BEARINGS	3551	47185	3560	42781
848250 OTH CYCLINRICAL ROLLER BEARING	8221	162981	7974	122728
848280 OTH COMBINED BALL/ROLLER BEAR	61150	325084	22079	280884
848291 BALLS, NEEDLES/ROLLERS PARTS	11162	116202	22660	113400
848299 OTH PARTS OF BALL/ROLLER BEAR	24240	191273	27641	170043
848310 TRANSMISSION/CRANKS/SHAFTS.CAM	232373	1978466	250173	3895487
848320 BEARING HOUSING-BALL/ROLR BEAR	18093	100715	17069	96115
848330 BEARING HOUSING NOT INCOR BEAR	128572	1347500	109555	1118677
848340 GEAR,CHAIN SPOK,GEAR BOXES ETC	133251	1395167	133323	991694
848350 FLYWHEL/PULEY INCL PULEY BLOCK	10846	77075	13658	85966
848360 CLUTCHES AND SHAFT COUPLING	63850	480058	100037	403079
848390 PARTS OF HEADING 84.83	32543	373625	96976	406855
848410 GASKET&SIMILAR JOINT OF MATALS	69652	529345	67278	547061
848420 MECHANICAL SEALS	68070	405487	45525	296447
848490 OTH GASKET&SIMI JOINT DISSIMIL	66313	488675	195299	1890046
848610 MACH FOR MANUF BOULES / WAFERS		10		4474
848620 MAC FOR MANUF S-COND,I-CIRCUIT		21824		4183
848630 MACH FOR MANUF FLAT PANEL DISP		44	5119	5119
848640 MACH FOR MANU OF I-CIRCUIT,NES				46726
848690 PARTS&ACCE OF MACH MANU S-COND	89	11778	188	415
848710 SHIPS/BOATS,PROPELLERS&BLADES	377	15642		839
848790 O-PARTS&ACCE NOT CON ELE-CONNE	73106	241725	21465	261922
850110 ELEC MOTOR OUTPUT NOT>37.5.WAT	44146	410596	40876	396169
850120 UNIVERSAL AC/DC MOTOR >37.5 W	25580	191182	11630	95394
850131 OTH DC MOTOR/GEN 0-P=750 WATT	17831	144673	20387	111366
850132 O-DC MOTOR/GEN 0-P-750W-75KW	6657	108223	16208	65198
850133 OTH DC MOTO/GEN 0-P-75KW-375KW	413	84882	23105	51329
850134 OTH DC MOTOR/GEN OUTPUT >375KW	1620	97611	64420	88669
850140 OTH AC MOTORS,SINGLE-PHASE	164727	772728	165806	682738
850151 OTHER AC MOTORS MULTI-PHASE	15149	191985	16818	121136
850152 AC MOTORS,OUTPUT-750W-75KW	167605	1459927	238920	1123478
850153 AC MOTORS,OUTPUT>75KW	25734	471544	60994	291535
850161 AC GENERATORS OUTPUT NOT>75KVA	43251	305726	48622	368242
850162 AC GENERATORS OUTPUT-75-375KVA	6730	97977	9562	79350
850163 AC GENERATOR 0-P-375KVA-750KVA	1571	13897	1512	24040
850164 AC GENERATORS OUTPUT >750 KVA	12229	7483748	1364	274051
850211 EL GNERATOR (DIESEL)0-P>75 KVA	132642	2088443	772272	2257098
850212 GENER SET(DIESEL)OP- 75-375KVA	140882	1149600	81120	1219431
850213 GENER SET(DIES ENG)OP>375KVA	271268	8674962	520301	9613942
850220 GENER SET(SP-ING ENG)OP>375KVA	237891	2693882	162406	3278659
850231 GENERATING SETS,WIND POWERED		466407	36868	5655451
850239 OTHER GENERATING SETS	2454368	15593820	454127	5940441
850240 ELECTRIC ROTARY CONVERTERS.		745	171	3095
850300 PARTS FOR MACHIN H-85.01/85.02	48474	2698874	138215	1719300
850410 BALLAST FOR DISCHARG LAMP/TUBE	26226	107631	18703	79901
850421 LIQUID DIELECRICT FORMERS	20413	27185	6720	427971
850422 LIQ D-E T/FORMER-650-10000KVA	331	24164	2804	31569
850423 LIQ DI-ELE T/FORMER >10000KVA		134714		1370145
850431 OTH TRANSFORMER-PHC-NOT>1 KVA	60735	503321	35062	457144
850432 OTH TRANSFORMER-PHC-1KVA-16KVA	19946	96650	2532	432095
850433 OTH TRANSFORMER-PHC-16-500KVA	81691	330807	124003	253430

Contd.

10.11 Imports by Economic Categories (Detail)

(In Thousand Rupees)

ITEMS	FEBRUARY, 2015	FROM JULY, 2014	FEBRUARY, 2014	FROM JULY, 2013
850434 OTH TRANSFORMER-PHC>500 KVA	218209	2933606	67425	677830
850440 STATIC CONVERTERS	536040	5671898	425942	3874429
850450 OTHER INDUCTORS	72539	248950	22569	278669
850490 PARTS ELEC POWER MACH H-8504	57484	842097	335005	871991
850511 PERMANENT MAGNETS AND ARTICLES	6031	45169	16501	29958
850519 OTH PERMANENT MAGNETS&ARTICLES	14582	106482	15991	85322
850520 EL-MAGNET COUPLING,CLUTCH ETC	2970	30920	9994	50101
850590 OTH EL-MAGNET INC/PART HD85.05	7207	137157	1630	48176
850610 MANGANESE DIOXIDE P/CELL&BATT	73709	602981	70959	586707
850640 SILVER OXIDE P/CELL&BATTERIES				917
850650 LITHIUM PRIMARY CELL&BATTERIES	39445	237674	24379	218062
850660 AIR ZINC PRIMARY CELL&BATTERIES		3812	64	24238
850680 OTHER PRIMARY CELL&BATTERIES	64303	332288	60627	229445
850690 PARTS OF PRIMARY CELL&BATTEIES	2015	41081	5277	18230
850710 LEAD-ACID ACCUMULATOR(STARTNG)	3812	39761	957	40287
850720 OTHER LEAD-ACID ACCUMULATORS	258431	4224214	349315	3037984
850730 NICKEL-CADMIUM ACCUMULATORS	730	26590	1862	11789
850740 NICKEL-IRON ACCUMULATORS			17	23
850750 BATTRIES NICKEL-METAL HYDRIDE	88	2567	259	623
850760 BATTRIES LITHIUM-ION	3388	20849	294	3778
850780 OTHER ACCUMULATORS	8053	124479	15135	309833
850790 PARTS EL-ACCMOLATOR INCL SEPR	57534	274259	12628	208570
850811 VACUM CLEANER SE-CONTA E-MOTOR	5210	30625	2188	26032
850819 OTH VACUUM CLEANERS SELF MOTOR	693	23755	2341	17028
850860 OTHER VACUUM CLEANERS	14644	21941	1936	8654
850870 PARTS OF VACUUM CLEARERS	291	3573	90	1029
850940 FOOD GRINDER/MIXERS&JUICE EXT	54838	512668	60341	435744
850980 OTH DOMESTIC APPLIANC	8638	140415	13873	74797
850990 PARTS DOMESTIC APPLIAN	19124	166390	21279	128225
851010 SHAVERS SELF CONTAINED EL-MOTO	4450	30477	4350	25264
851020 HAIR CLIPPERS SELF CON EL-MOTO	3350	28951	13963	28580
851030 HAIR-REMOVING APPLIANCES	8798	61400	953	26602
851090 PART OF SHAVER/CLIPPER/REMOVER	927	12826	402	2142
851110 SPARKING PLUGS	61208	595132	76953	554274
851120 IGNITION/DYNAMOS MAG-FLYWHEELS	6819	55907	10498	71810
851130 DISTRIBUTORS;IGNITION COILS	24261	178911	13280	125815
851140 STARTERS MOTORS/DUEL PUR GENER	10785	93180	12246	83272
851150 OTHER GENERATORS	1995	38174	2160	17102
851180 OTH EL-IGNITION/START EQUIP	1374	12969	1638	19062
851190 PARTS OF THE HEADING NO.85.11	88876	653311	26218	251922
851210 LIGHTS SIG EQUIP BICYCLE USED	336	2784		4107
851220 OTH LIGHTING SIG EQUIPMENT	158233	1059829	73425	637565
851230 SOUND SIGNALLING EQUIPMENT	14169	103023	9247	57763
851240 WINDSCREEN WIPER,DEFROST/DEMIS	3191	20978	2977	20548
851310 PORTABLE ELECTRIC LAMPS	173076	1133581	56271	631006
851390 PARTS(OF THE HEADING NO.85.12)	77	4816	760	3620
851410 RESISTANCE HEATED FURNACE/OVEN		6761	1092	5516
851420 INDUCTION/DIELECTRIC FUR/OVENS		21691		108603
851430 OTHER FURNACES AND OVENS	10371	150150	70248	147183
851440 OTH IND/DI-EL HEATING EQUIPMNT	153	29012	215	11885
851490 PARTS(OF HEADING NO.85.14)	3737	56774	1832	31087
851511 SOLDERING IRONS AND GUNS	6151	58269	2366	16542

Contd.

10.11 Imports by Economic Categories (Detail)

(In Thousand Rupees)

ITEMS	FEBRUARY, 2015	FROM JULY, 2014	FEBRUARY, 2014	FROM JULY, 2013
851519 OTH BRAZING/SOLDER IRONS&GUNS	6360	43905	2470	15197
851521 MACHINES,RES WELDING OF METAL		7471		1456
851529 OTH MACH RES WELDING OF METAL	32783	143220	8493	65470
851531 MACH ARC WELDING METAL F/AUTO	966	11358	38056	50242
851539 OTH MACH/APP ARC WELDING METAL	12442	152645	11092	240576
851580 OTH MACH/APP HOT SPRAYING METL	2125	79622	28817	196227
851590 PARTS(OFF HEADING NO.85.15)	8076	96193	4607	117672
851610 ELE INSTANEOUS/IMERSION HEATER	9476	56517	302	9526
851621 STORAGE HEATING RADIATORS	2485	14185	17	1470
851629 OTH ELE SPACE/SOIL HEATNG APPA	5314	436704	4335	107288
851631 HAIR DRYERS	2749	35176	948	37349
851632 OTHER HAIR DRESSING APPARATUS	2080	28012	2745	17768
851633 HAND DRYING APPARATUS	375	4317	247	1866
851640 ELECTRIC SMOOTHING IRONS	14294	89886	5834	83622
851650 MICROWAVE OVENS	20937	149279	6104	150568
851660 OTH OVEN/COOKER/GRILL/ROASTERS	15987	137087	7919	102947
851671 ELECTRIC COFFEE OR TEA MAKERS	11338	81535	3656	34049
851672 ELECTRIC TOASTERS	6050	145336	6848	77470
851679 OTH ELECTRIC-THERMIC APPLIANCE	45284	164782	20173	123348
851680 ELECTRIC HEATING RESISTORS	7814	104074	11772	93918
851690 PARTS EL-THERMIC APP H-85.16	43538	785523	106053	714690
851711 LINE TELEPHONE CORDLESS H-SETS	7115	57687	7320	18823
851712 TELEPHONE FOR CELLULAR NETWORK	7418025	47096299	5984056	45577421
851718 OTHER TELEPHONES	31790	99858	10160	57189
851761 BASE STATIONS FOR WIRELESS N-W	294514	3104056	267695	5556141
851762 MACH FOR RECEPTION VOICE/IMAGE	1757239	20128244	319100	11867194
851769 OTHER APPARATUS	703728	11404894	874768	8601291
851770 PARTS FOR TELEPHONES/WIRELESS	655540	7238045	3028182	8990629
851810 MICROPHONES AND STANDS THEREOF	3046	41466	5269	30578
851821 SINGLE L/SP MOUNTED IN ENCLOUR	17394	139370	11703	89428
851822 MULIPLE L/SP MOUNTED IN ENCL	22817	222395	25032	201198
851829 OTH L/SP NOT MOUNTED IN ENCL	48833	307070	29217	165208
851830 HEAD/EAR/MICRO PHONE SPEAK SET	52970	331044	49196	199497
851840 AUDIO FREQUENCY ELEC.AMPLIFIER	5932	48994	4431	35724
851850 ELECTRIC SOUND AMPLIFIER SETS	1759	27365	2856	137858
851890 PARTS & ACCESSORIES HEAD 85.18	6896	122382	9775	27085
851920 APPA OPERATED BY COINS,BANKNOT				19
851930 TURNTABLES (RECORD-DECKS)	38	46	1	46
851981 O-APPA USING MAG/OPTICAL MEDIA		444	114	1676
851989 OTH COMPACT DISK PLAYERS	2167	22998	6902	29606
852110 MAGNETIC TAPE TYPE	2923	17411	3491	26440
852190 OTH VIDEO REC/REPRODUCING APP	22793	119401	18111	94304
852210 PICK UP CARTRIDGES		69		1265
852380 DATA/SOUND RECORDED AUTO.DPM	166182	4867549	689785	2890554
852550 TRANSMISSION APPA FOR RADIO/TV	68932	150695	1347	44018
852560 TRANSMISSION APPARATUS	17904	181990	44196	302611
852580 TV CAMERAS,DIGI/VIDEO CAMERA-R	59043	352565	36190	305155
852610 RADAR APPARATUS	3789	22122		5261
852691 RADIO NAVIGATIONAL AID APPARAT	17394	195954	48836	139462
852692 RADIO REMOTE CONTROL APPARATUS	186	8112	433	441
852712 POCKETSIZE RADIOCASSETE PLAYER	370	2614	236	2892
852713 OTH APPA COMB W/SOUND REC/PRO			85	1191

Contd.

10.11 Imports by Economic Categories (Detail)

(In Thousand Rupees)

ITEMS	FEBRUARY, 2015	FROM JULY, 2014	FEBRUARY, 2014	FROM JULY, 2013
852719 OTH RECORDING/REPRODUCING APPA	2566	26581	4020	25494
852721 OTH RADIO BRO-RECEIVER FOR VEH	2706	34527	1049	7566
852729 OTH SOUND REC/REPRO APPA VEH	13859	345589	4165	22550
852791 OTH APPA COMB W/SOUND REC/PRO		319	137	1759
852792 APPA NOT COMB W-S-RECOR/REPROD	48	172		
852799 MODEMS FOR SUND RECOD APPA		1006	4610	19060
852841 MONITORS AUTOM DATA PRO SYSTEM	338	139436	5169	55069
852849 OTH CATHODE-RAY TUBE MONITORS	553	6625	587	6532
852851 OTH MONITOR DATA PROCESSING SY	241195	1693579	119297	1160367
852859 OTHER MONITORS	6512	52650	2800	66813
852861 PROJECTOR FOR AUTO- DPS-H8471	12124	153975	6064	81623
852869 MULTIMEDIA PROJECTOR-FOR DP-SY	299	3399	83	7340
852871 RECEPTION APPA FOR TV	27889	180064	11032	101462
852872 OTH COLOUR TV SETS	91743	1012956	11192	101506
852873 OTH MONOCHROME RECEPTION-APPA		13		
852910 AERIALS/REFLECTORS ALL KINDS	21472	307348	44119	152017
852990 OTH PARTS/APP H-85.25-85.28	300535	3605760	391054	4378112
853010 EL-SIGNAL EQP RAILWAY/TRAMWAY		2945		204399
853080 OTH SIGNAL EQP EL TRAFIC CONT	2015	79332	293	68330
853090 PARTS OF EQP HEAD 85.30	191	10372	1	15006
853110 BURGLAR/FIRE ALARMS/SIMIL APPT	12642	270405	6504	95063
853120 INDICATOR PANEL INCORP LCD/LED	25960	139043	10697	80294
853180 OTHER APPARATUS	7088	86336	10336	85630
853190 PARTS ELEC SOUND/VIS SIG APPT	6980	96763	22165	8113619
853210 FIX CAPACITO 50/60HZ CAP.5KVAR	4142	322801	46420	124099
853221 OTHER FIXED CAPACITOR		1134	237	626
853222 ALUMINIUM ELECROLYTIC FIX CAP	5280	14404	2100	3802
853223 CERAMIC DIELEC,SIN-LYR FIX CAP	1453	6902	341	2628
853224 CERAMIC DIELEC MUL-LYR FIX CAP	1850	12820	125	9452
853225 DIELECTRIC PAPER PLAS FIX CAP	2185	8679	515	2175
853229 OTHER FIXED CAPACITORS	24861	190565	402517	504263
853230 VARIABLE/ADJUSTABLE CAPACITORS	2968	17798	1151	8003
853290 PARTS OF ELECTRICAL CAPACITORS	4075	20906	3252	24154
853310 FIXED CARBON RES COMP/FILMTYPE	10421	41336	1120	17216
853321 OTH FIXED RES CAPACITY < 20 W	347	2628	395	6244
853329 OTHER FIXED RESISTORS	8843	88167	31601	74864
853331 W/WOUND RESISTOR- RHEO&POTEN	2298	16494	2021	11349
853339 OTH W/WOUND VARIABLE RESISTORS	5251	20216	1531	22100
853340 OTH VAR RES INCL REHEOSTATS	8425	72301	8490	30394
853390 PARTS FOR ELECTRICAL RESISTERS	398	6264	862	5545
853400 PRINTED CIRCUITS	71944	642683	62126	550109
853510 FUSES FOR VOLTAGE >1000 VOTTS	305	36570	3035	33168
853521 AUTOMA C-BRAKER VOT <72.5 KV	56204	513759	25331	488856
853529 OTH AUTOMATIC CIRCUIT BRAKER	196968	476252	9212	611192
853530 ISOLATING/MAKE-AND-BREAK SWIT	21041	130323	9426	138471
853540 LIGHT ARRESTER,VOL LIMITER ETC	2643	134967	1495	72284
853590 ELEC APP SWITCHING CIR>1000VOL	20994	348728	65712	1626330
853610 FUSES FOR VOLTAGE <1000 VOLTS	5731	56088	5805	43201
853620 AUTOMATIC CIR BREAKER	187804	1495516	218427	1297430
853630 OTH APP PROTECTING ELEC CIRCUL	111477	145376	2579	24626
853641 RELAYS FOR VOLTAGE	10244	165159	20726	92551
853649 OTHER, RELAYS	102699	624946	97519	684977

Contd.

10.11 Imports by Economic Categories (Detail)

(In Thousand Rupees)

ITEMS	FEBRUARY, 2015	FROM JULY, 2014	FEBRUARY, 2014	FROM JULY, 2013
853650 OTHER SWITCHES	80326	618988	63015	488601
853661 LAMP HOLDERS	6682	60437	5499	39961
853669 OTHER,PLUGS AND SOCKETS	89237	584752	64237	512329
853670 CONNECTORS FOR OPTICAL FIBRES	2734	26479	2015	22765
853690 OTH ELECTRICAL APPARATUS	108493	921354	110126	773904
853710 BOARD,PANEC ETC VOLTAGE-1000V	340992	3449281	668524	2848977
853720 BODIES,CONSOLE ETC VOLT>1000V	12794	579026	165720	866312
853810 BOARD,PANELS GOODS HEAD 85.37	78676	335386	33807	317943
853890 OTH PARTS SUITABLE GOOD H85.37	205427	1729918	276532	1411226
853910 SEALED BEAM LAMP UNITS	10556	73947	7529	62314
853921 TUNGSTEN HALOGEN LAMPS	23493	159195	16404	147943
853922 OTH LAMPS 200W FOR VOLT>100V	4782	62996	24887	110878
853929 OTH FILAMENT LAMPS EXCL U-VIOL	46950	370746	61549	350843
853931 DISCHARGE LAMP O/TAN U-V-LAMP	9107	105561	23972	74772
853932 MERCURY OR SODIUM VAPOUR LAMPS	6816	33263	3175	18977
853939 OTH DISCHARGE LAMPS,O/TH ULTRA	986804	6347160	778217	8361879
853941 ARC-LAMPS (ELECTRIC)	388	3817		1577
853949 OTH ULTRA-VOILET/INFRA-REDLAMP	4206	19483	2850	29221
853990 PARTS ELECTRIC FILAMENT/D-LAMP	34479	285975	20694	205309
854011 CATHODE-RAY TV PICTURE TUBES	11951	81769	30383	126989
854040 DATA GRAP DISPL TUBE,COLO/MONO		108		
854060 OTHER CATHODE-RAY TUBES		203	78	453
854071 MAGNETRONS	7108	190383	15135	208752
854079 OTH,MICROWAVE TUBE,CARCINOTR		793		
854081 OTHER VALVES AND TUBES:		22		3900
854089 OTHER VALVES ANA TUBES,N.S.		4527	573	3687
854099 OTH PARTS OF HEADING NO.85.40	21	21		372
854110 DIODES,OTH THAN PHOTSENSITIVE	15217	107118	11339	64729
854121 TRANSISTOR O/THAN PHOTSENSITV	236	16536	815	12763
854129 OTH TRANSISTOR O/TH PHOTSEN	18228	61977	4882	64310
854130 THYRISTORS DIACS AND TRIACS	2483	16870	5564	19262
854140 PHOTSENSITIV SEMICONDUCTOR DE	1822263	11896889	2035639	11851996
854150 OTH SEMICONDUCTOR DEVICES	7514	46266	11041	90618
854160 MOUNTED PIEZO-ELECTRIC CRYSTAL	1863	6873		5474
854190 PARTS OF APPARATUS OF H-85.41	1136	44739	1444	34292
854231 ELECTRONIC INTEGRATED CIRCUIT	27548	231315	21806	320409
854232 MEMORIES	19223	46588	1576	9715
854233 AMPLIFIERS	640	10084	679	11456
854239 OTH ELECTRO INTEGRATED CIRCUIT	52753	422635	27392	222606
854290 PARTS OF ELEC INTIGRAT CIRCUIT	451	27751	12056	53321
854310 PARTICLES ACCELERATORS		3748	28	28
854320 SIGNAL GENERATORS	2368	21894	1991	45181
854330 MACH APPA EL-PLATNG ELECTROLYS	281	108680	25757	33731
854370 OTHER MACHINE/APPARATUS	144742	2141505	139945	1006148
854390 PARTS OF THE APPARATUS H-85,43	8755	206101	2559	111763
854411 WINDING WIRE OF COPPER	3439	79758	86305	188178
854419 OTHER WINDING WIRE OF COPPER	80731	582915	46173	348191
854420 CO-AXIAL CABLE & CONDUCTORS	166408	610673	134169	489054
854430 IGNITION & OTHER WRITING SETS	26870	253750	77132	146043
854442 COMPUTER LEADS WITH CONNECTOR	82461	1726080	386246	1469602
854449 OTH ELECTRIC CONDUCTOR N>1000V	337815	4425623	179141	2330958
854460 OTH EL CON FOR VOLTAGE >1000V	82099	988038	23908	968442

Contd.

10.11 Imports by Economic Categories (Detail)

(In Thousand Rupees)

ITEMS	FEBRUARY, 2015	FROM JULY, 2014	FEBRUARY, 2014	FROM JULY, 2013
854470 OPTICAL FIBRE CABLES	81031	249116	11061	225247
854511 ELECTRODES USED IN FURNACES	9026	71287	11567	31762
854519 OTHER ELECTRODES	14917	27282	626	7916
854520 CARBON BRUSHES	6708	37708	1800	32931
854590 OTH LAMP/BATTERY CARBON,GRAPIT	7869	30754	1919	22760
854610 EELECTRICAL INSULATOR OF GLASS		1873		2720
854620 EELECTRICAL INSULATOR CERAMICS	6768	125808	2744	514745
854690 OTH ELE INSU OTH THN GLAS,CERA	45448	119961	47778	104368
854710 INSULATING FITTINGS OF CERMIC		129	1974	6452
854720 INSULATING FITTINGS OF PLASTIC	190	3882	4251	7335
854790 OTH INSULATIN FITT PLAS/CERMIC	130251	631986	1231	185387
854810 WAST/SCRPR PRI BATRY,CEL,ACCUMU		627	2680	208911
854890 OTH,PARTS ELE MACHINE/APP NES	698	2105	198	4619
860110 RAIL LOCOMO POWERED ELECTRICIT				44
860210 DIESEL ELECTRIC LOCOMOTIVES		4094764		1193344
860290 OTH,RAIL LOCOMOTVE,LOCOMO TEND	3116244	3116252	9830	9830
860390 OTH,RAILWAY OR TRAMWAY COACHES		3045		
860400 RAIL/TRAMWAY MAINTENANCE VEHIC		549730		65900
860610 TANK WAGONS AND THE LIKE		460253		
860699 OTH RAIL,TRAMWAY GOOD VAN(NSP)	1296208	2522908		
860711 DRIVING BOGIES&BISSEL-BOGIES		15	14	14
860719 OTH INCL PARTS AXELS/WHEEL	858609	1198719	458	78825
860721 AIR BRAKES AND PARTS THEREOF		19740	8461	8461
860729 OTH BRAKES LOCOMO&PATS THEREOF	296529	331648		2957
860730 HOOKS,COUPLIN DEVICES,BUFFERS		8492		3723
860791 OTHER PARTS OF LOCOMOTIVES	592328	5330642	2666	861405
860799 OTH RAILWAY LOCOMOT STOCK PART	9771	77051		5945
860800 RAIL/TRAMWAY TRACK FIXTURES	401680	430808		1089028
860900 CONTINERS SPECIL DESI,EQUIPPED	118899	199690	61328	244967
870110 PEDESTRAIN CONTROLLED TRACTORS				448
870120 ROAD TRACTORS FOR SEMI-TRAILER	308258	2915349	418415	1855340
870190 COMP AG-TRACTORS-ANY KIT FORM	188508	2020946	86882	1688742
870210 M.VEH 10 OR >PERSON DIESEL ENG	1577552	3861371	354094	2964172
870290 COMP O-M-VEH 10PER&DERIVER AKF	22625	440544	7081	547311
870310 M-CAR FOR TRAVEL ON SNOW/GOLF		7153	257	4030
870321 MOTOR VEH CYLNDER CAP-1000CC	2006572	19641364	1692642	14898788
870322 OTH CAR CY CAP>1000CC - 1500CC	1952103	15677915	1718769	12384204
870323 OTH VEH CYL CAP 1500 - 3000CC	1384458	13109133	1038637	8905743
870324 OTH VEH CYL CAPACITY>3000CC	211310	2567264	271754	2122477
870331 OTH VEH(DIESEL ENG)CYL-C-1500CC		121279	1704	62822
870332 VEH(DIESEL ENG)CY-1500 -2500CC	13154	118277	1904	58233
870333 OTH VEH(DIESEL ENG)CAP>2500CC	5887	247683	6616	5137349
870390 OTH M-CAR/M-VEH FOR PERSONS		52528	44907	134572
870410 DUMPERS DESIGN FOR OFF-HIGHWAY	48744	264987	11341	623086
870421 OTH VEH(DIESEL ENG)NOT>5TONNES	647186	4228431	382732	3634048
870422 OTH VEH(DIESEL ENG)GVW-5-20TON	541874	3507930	375875	1908688
870423 OTH VEH(DIESEL)GVW >20 TONNES	192451	627591	76991	294517
870431 OT VEH SPARK-IGNITION NOT>5TON	587275	2935960	191240	2048766
870490 OTH VEH FOR TRANSPORT GOODS				289
870510 CRANE LORRIES	107381	320587		54187
870520 MOBILE DRILLING DERRICKS		20600		13821
870530 FIRE FIGHTING VEHICLES	4138	53519		56376

Contd.

10.11 Imports by Economic Categories (Detail)

(In Thousand Rupees)

ITEMS	FEBRUARY, 2015	FROM JULY, 2014	FEBRUARY, 2014	FROM JULY, 2013
870540 CONCRETE-MIXER LORRIES	15569	332120	182805	876318
870590 OTH SPECIAL PURPOSE MOTOR VEHL	53203	1713197	206493	1277629
870710 BODIES/CABS FOR VEH-H-87.03	292	6463	1857	10132
870790 BODIES OF VEH-H-87042190&.3190	15916	116432	12711	81899
870810 BUMPERS AND PARTS THEREOF	11043	75582	4142	49984
870821 OTH PART ACCE OF BODIES,SEATS	63845	184083	10987	72206
870829 OTH PART ACCE OF BODIES,CABS	410425	3250431	302941	4244335
870830 BRAKES&SERVO-BRAKES,PARTS VEH	64260	366948	25605	173951
870840 GEAR BOXES AND PARTS THEREOF	103704	566547	76748	420007
870850 DRIVE-AXLES WITH DIFFERENTIAL	69087	243988	23155	147247
870870 ROAD WHEELS&PARTS&ACCESSO	16529	260107	36639	139533
870880 SUSPENSION SYS,SHOCK-ABSORBERS	156912	1093777	63603	416752
870891 RADIATORS & PARTS THEREOF VEH	24971	157202	12100	83716
870892 SILENCERS&EXHAUST PIPES,PARTS	676	2653		3289
870893 CLUTCHES AND PARTS THEREOF	12599	241458	9992	88195
870894 STEERING WHEELS,CLUMNS,BOXES	65860	341151	23469	431680
870895 SAFETY AIRBAGS INFLATER SYSTEM	148	615		
870899 OTH PARTS FOR VEHICLES H-8701	358129	3540193	285768	3525240
870911 WORK TRUCKS SELF-PROPEL ELECTR		14863		7510
870919 OTH WORK TRUCK SELF PRO N-FITT		146447		9774
871000 TANKS,OTH ARMOUD FITGHING VEH		22909		
871110 MOTORCYCLE CYL CAP-NOT>50CC	553	3540		151
871120 M-CYCLE CYL CAPACITY- 50-250CC	647148	5449015	258950	4085810
871130 M-CYCLE CYL CAPACITY-250-500CC	4621	10247	39123	117613
871140 M-CYCLE CYL CAP-500-800CC	363	13049		24951
871150 M-CYCLE CYL CAP EXCEEDIN-800CC	6736	67668	8157	30911
871190 OTH M-CYCLE(INCLUDING MOPEDS)	3680	429651	71610	753851
871200 BICYCLES,OTH DELIVERY TRICYCL	36603	280871	37362	253182
871310 INVALID CARRIAG NOT MECH PROPL	19703	132214	8507	100976
871390 OTH INVALID CARRIAG MOTORISED	1440	5789	10942	12679
871410 SADDLES OF MOTORCYCLES,MOPEDS	374640	3616723	793962	3640135
871420 PART ACCE INVALID CARRIAGES	709	935		479
871491 FRAMES,FORKS & PARTS THEREOF	341	2478	43841	77095
871492 WHEEL RIMS AND SPOKES		5959	410	9700
871493 HUBS,COAST BRAK HUB,FREE WHEL	14452	92316	8040	49902
871494 BRAK,COAST BRAK HUB,HUB BRAK	338	9694	589	8813
871495 OTHER, SADDLES	1120	27255	2147	17165
871496 PEDALS,CRANK-GEAR,& PARTS THOF	1074	6028	2630	6629
871500 BABY CARRIAGES & PARTS THEREOF	6039	41951	4919	27303
871610 TRAILER,SEMI-TRALER CARVN TYPE	1939	2737		5703
871620 SELF LOADING/UNLODING TRAL AGR	5211	6839		
871631 TAKER/SEMI TANKER TRAILERS		3630		40605
871639 OTH TRAILER,SEMI TRAI FOR GOOD		58165		18714
871640 OTH TRAILERS & SEMI-TRAILERS		3404		2821
871680 OTH VEH NOT MECHANICALLY PROPL	3659	60351	7851	57248
871690 PARTS,TRAILER SEMI-TRAI H87.16	29475	119564	5496	48591
880100 GLIDERS AND HANG GLIDERS	506	1760		874
880212 HALICOPTER UNLADN WT>2000 KG		9276		
880220 AEROPLAN UNLADEN WT NOT>2000KG		35780		612
880230 AEROPLAN UNLADN W-2000-15000KG		15669		
880240 AEROPLAN UNLADN WT >15000KG	85091	8870394	58127	870238
880310 PROPELLERS,ROTORS & PATS THROF		10754		7816

Contd.

10.11 Imports by Economic Categories (Detail)

(In Thousand Rupees)

ITEMS	FEBRUARY, 2015	FROM JULY, 2014	FEBRUARY, 2014	FROM JULY, 2013
880320 UNDER CARRIAGES/PARTS THEREOF		2627		2942
880330 OTH PARTS OF AEROPLANE/HELICOP	312545	1111033	327675	1126760
880400 PARACHUTES AND ROTOCHUTES,PART		1679		270
880510 AIRCRA LAUN GEAR,DECK ARRESTOR	65	65		
880521 AIR COMBAT SIMULATORS & PARTS		10199		7066
880529 OTH GROUND FLYING TRAINER PART		4535		15419
890190 OTH VESSELS FOR PERSONS/GOODS	115	182952		
890310 INFLATABLE YATCHS,VESL PLE/SPO		449	335	738
890391 SAILBOATS,WITH/W-OUT AUX-MOTOR		792		1856
890392 MOTORBOAT,O/THN OUTBOARD M-BO		10675		
890399 OTH INFLTABLE YATCHTS	27254	36373		2377
890510 DREDGERS		1010559		
890520 SUBMERSIBLE DRILLING PLATFORMS				46591
890590 OTH LIGHT VESSELS,FLO-CRANES		12858		
890710 OTH FLOATING INFLATABLE RAFTS			85	85
890790 OTH FLOATING STRUCTURES,TANKS	718	5470		5748
900490 OTH SPECT,GOGGLE&THE LIKE CORR	2315	28617	50016	75367
900510 BINOCULARS	582	15874	480	4534
900580 OTH ASTRONOMICAL INSTRUMENTS	351	4778	216	3213
900699 O-PART,AC P-GRAPHIC F-LIGH APP	91	609	91	1737
900720 CINEMATOGRAPH PROJECTOR.S-R/RE	352	9362	4002	10038
900791 PAR,ACC-CINEMATOGRAPHIC CAMERA	115	541		151
900792 PART,ACCE-CINEMATOGR PROJECTOR	44	1968	1337	4223
900850 PROJECTORS,ENLARGERS&REDUCERS	619	1358		3067
900890 PARTS/ACCE OF IMAGE PROJECTORS		869	21	547
901010 APPA,EQUI AUTOMATC DEVELO FILM	1692	56337	15764	515942
901050 OTH APP EQU PHO-GRAPHIC LAB	2377	57066	1592	34629
901060 PROJECTION SCREENS	485	25767	1450	13411
901090 PART ACCE OF APP/EUIP H-90.10		9051	1182	7137
901110 STEREOSCOPIIC MICROSCOPES	57	468		1500
901120 OTH MICROSCOPE P-MICROGRAPHY	83	537		6416
901180 OTHER MICROSCOPES	24642	96817	4332	115861
901190 PART,ACCE OF OPTCAL MICROSCOPE	528	4772	2873	51860
901210 M-SCOPE O/THN OPTIC M-SCOP APP	10986	23149		15865
901290 PART,ACC M-SCOPE O/THN OPTICAL	119	2774		879
901310 TELESCOPIC SIGHTS FITT TO ARMS		5917		50
901320 LASERS OTHER THAN LASER DIODS	7104	11138	1349	12550
901380 OTH DEVICES APPLI&INSTRUMENTS	34578	147150	84910	190963
901390 PARTS,ACCE OF SUB GROUP-90.13		32888	3887	46659
901410 DIRECTION FINDING COMPASSES		831	51	186
901420 INST/APPLI AERONAUTIC NAVIGATO		10610		531
901480 OTH INS/APPLI(NAVIGATIONAL)	594	11593	53	2401
901490 PART,ACCE OF SUB GROUP OF90.14	47	2144	4895	6050
901510 RANGEFINDERS	384	1280	377	5282
901520 THEODOLITES AND TACHEOMETERS	1428	10234	315	9624
901530 SURVEYING LEVELS	3307	14495	1306	10010
901540 PH-GRAMMETRICAL SURVEY INS/APP		3569		
901580 OTH INS AND APPLIANC-SURVEYING	493490	4312002	633983	2635548
901590 PARTS&ACCE OF SURVEYING INSTRU	969778	1437608	234976	753216
901600 BALANCE SENSITIVITY 5CG/BETTER	2081	29737	1707	24663
901710 DRAFTING TABLE MACH W/NOT AUTO		25324	1284	16849
901720 O-DRAWING MARK/MATH CALC INSTR	8612	32816	1472	26953

Contd.

10.11 Imports by Economic Categories (Detail)

(In Thousand Rupees)

ITEMS	FEBRUARY, 2015	FROM JULY, 2014	FEBRUARY, 2014	FROM JULY, 2013
901730 MICROMETERS/CALLIPERS & GUAGES	3733	20058	3118	23319
901780 OTHER INSTRUMENTS	19658	99789	11332	105196
901790 PARTS/ACCE OF MEASURING INSTRU	50	5951		9813
901811 ELECTRO-CARDIOGRAPHS	4038	44984	16037	69344
901812 ULTRASONIC SCANNING APPARATUS	66248	443507	6626	125719
901813 MAGNETC RESONANCE IMAGING APPA	73111	678498		654352
901814 SCINTIGRAPHIC APPARATUS	20713	21302		20561
901819 OTH ELECTRO-DIAGNOSTIC APPARAT	146926	1660571	85305	1146464
901820 ULTRA VOILET/INFRA-RED RAY APP	437	11577		538
901831 SYRINGES,WITH/WITHOUT NEEDLES	151720	1105379	106851	1061662
901832 TUBULAR METAL NEEDLE/NEDL SUTU	5694	152784	30441	202774
901839 OTH NEDLES,CATHERS,CANNULA	526115	3615662	429306	2854689
901841 DENTAL DRILL ENGINES,W/C-D-EQU		1311		
901849 OTH;INS/APPLI, DENTAL SCIENCE	11480	49172	4431	39388
901850 OTH,OPHTHALMIC INST&APPLIANCE	51257	370446	35159	207307
901890 OTH INSTRUMENT & APPLIANCE.	608460	6864684	475516	4085471
901910 MECHANO-THERPY,MESSAGE/PSY APP	9209	88864	10514	209754
901920 OZONE,OXYGEN ,AEROSOL THERAPY,	104317	649949	103940	427793
902190 OTH;APP,WORN CARY,IMPL IN BODY	17150	156302	24522	303518
902212 COMPUTED TOMOGRAPHY APPARATUS	84225	822130	179650	829175
902213 OTH X-RAY APPA FOR DENTAL USES	446	11236	340	1765
902214 OTH,X-RAY APP FOR MEDICAL SURG	80527	973272	14531	360510
902219 X-RAY APPA FOR OTHER USES	18565	653937	10009	375401
902221 APP BASE ON ALP,BETA GAMA RADI		13880		35847
902229 APP ALPHA-BE-GA RADI-OTHER USE		173956		19116
902230 X-RAY TUBES		7091		36702
902290 O-APP AL-B-G RADI INCL PA/ACCE	13502	164942	6001	183675
902300 APPA DESIGNED F-DEMANSTRATION	124203	555651	52776	425225
902410 MACH&APPLI FOR TESTING METALS	6729	106697	21	50897
902480 O-MACH-TESTING HARDNESS/STREN	31804	263240	162723	437836
902490 PARTS&ACC-HARD/STREN TEST MACH	6962	36854	4021	35181
902511 LIQUID-FILLED THERMOMETER/PYRO	2674	43211	5625	60866
902519 OTHER THERMOMETERS/PYROMETERS	9373	98764	6603	61923
902580 OTHER INSTRUMENTS	24599	180147	61611	207915
902590 PARTS ACCE INSTRUMENTS H-9025	2930	50623	898	34636
902610 APP,MEASUR/CHECK FLOW/ LEVEL.	28056	219926	28810	149179
902620 APP, MEASUR/CHECK PRESSURE.	72245	726403	112871	402831
902680 OTH,APP,MEASUR VARIATION LIQ/G	197302	1740768	85068	1180335
902690 PARTS,ACCE OF SUB GROUP 90.26.	17748	128775	10794	220693
902710 GAS/SMOKE ANALYSIS APPARATUS.	39743	231824	17775	156951
902720 CHROMATOGRAPHS/ELECTROPHOR INS	23241	271228	19841	318687
902730 SPECTRO,SPECTROPHOT-METER RADI	8904	193969	21608	181949
902750 OTH,INS.USING OPTCAL RADIATION	64513	405166	45156	430485
902780 OTH,INST FOR PHYSICAL CHEM ANA	151425	1564596	161078	1525391
902790 MICROTOMES;PART ACCE APP-90.27	28213	313861	34812	315654
902810 GAS METERS	34357	869969	102531	302696
902820 LIQUID METERS	809	9093	373	25930
902830 ELECTRICITY METERS	11688	102647	8964	70192
902890 PART,ACCE OF SUB GROUP 90.26	39508	444294	76799	943103
902910 REVOL/PROD COUNTRS,TAXIMETERS,	2774	12312	1112	6003
902920 SPEED INDICATORS/TACHOMETERS	2557	22048	3307	19357
902990 PARTS ACCE OF METERS-H-90.29	8865	113680	13432	92816

Contd.

10.11 Imports by Economic Categories (Detail)

(In Thousand Rupees)

ITEMS	FEBRUARY, 2015	FROM JULY, 2014	FEBRUARY, 2014	FROM JULY, 2013
903010 INS,MEASUR IONISING RADIATIONS	1341	249554	15585	90080
903020 OSCILLOSCOPE&OSCILLOGRAPH	789	23777	1201	18592
903031 O-INSTR MEASUR VOLTAGE,CURRENT	6422	34510	3218	26678
903032 MULTIMETER WITH RECORD DEVICE	3321	14906	18	7340
903033 O-METER WITH OUT RECOED DEVICE	24141	128996	10134	131260
903039 O-OSCILLOSCOPE W-RECOD DEVICE	6126	20864		32466
903040 OTH,INS,SPE DESI FOR TELECOMMU	134	76454	5905	124682
903082 OTH,INS,MEASUR SEMICONDUCTOR		398		5956
903084 OTH,APPA,WITH RECORDING DEVIC	2194	29294		1537
903089 OTH,INS,MEASUR ELECTRICAL QTY.	17743	627886	66050	217801
903090 PARTS ACCE OF SUB GROUP 90.30	946	25487	11494	70673
903110 MACH BALANCING MECHANICAL PARTS	4285	40951		1117
903120 TEST BENCHES		61165		142524
903141 OTH,OPTICAL INS CHECK SEMICODU		223		
903149 OTH,OPTICAL INS & APPLIACES.	2902	71194	1072	122991
903180 OTH,INS APPLIANCES & MACHINES.	124596	1177330	196097	1358805
903190 PART,ACCE OF ARTICLE H- 90.31	9883	143824	7084	104390
903210 THERMOSTAT	41487	303948	42681	253851
903220 MANOSTAT(PRESSURE REGULATORS)	457	6556	265	7015
903281 OTH,INS HYDRAULIC OR PNEUMATIC	1696	18739	6696	18856
903289 OTH,REGULATING,CONTROLLING INS	234998	1427215	104214	919241
903290 PARTS,ACCE OF ARTICLE H- 90.32	11006	193153	16515	125353
940210 DENTISTS,BARBER CHAIRS, PARTS	2071	28107	498	76393
940290 OTH;OPE TABLES,EXAM TABLE MECH	74292	716433	25967	200174
940560 ILLUMINATED SIGN,NAMPLATES,LIK	78685	191346	6805	11845
940591 PARTS OF LAMP LIGHT FIT GLASS.	25844	138294	6631	54420
940599 OTH PARTS H-NO.94.05,N.E.S.	6034	36757	8474	30296

10.12 Exports by Areas and Countries/Territories

(In Thousand Rupees)

COMMODITIES	FEBRUARY, 2015	CUMULATIVE FROM JULY,2014	FEBRUARY, 2014	CUMULATIVE FROM JULY,2013
GRAND TOTALS	190,530,214	1,616,801,369	227,292,739	1,767,453,120
LATIN AMERICA	197,875	2,214,560	374,162	1,968,447
Antigua and Barbuda	323	958	379	617
Aruba		14,997	849	1,235
Bahamas	474	2,111	143	778
Barbados	127	6,007	1,012	41,206
British Virgin Is.		544		221
Cayman Islands	718	6,340	296	2,909
Cuba		200,577	29,194	224,460
Dominica		1,383		
Dominican Republic	89,753	762,789	127,353	606,125
Grenada	5,396	11,180	4,609	8,940
Guadeloupe	121	4,274		40,334
Haiti	24,632	328,143	13,076	154,628
Jamaica	22,361	93,684	60,810	143,784
Martinique		45,421	7,462	40,807
Netherlands Antilles	4,051	4,132	378	378
Puerto Rico	13,163	186,204	13,677	248,390
St.Kitts and Nevis		429		247
St. Lucia		10,691		13,465
St.Vincent/Grenadine	1,088	8,764	276	6,161
Trinidad and Tobago	35,667	525,824	114,542	433,654
US.Virgin Islands		110	107	107
CENTRAL AMERICA	994,068	9,697,207	1,269,038	11,015,350
Belize	112	5,064		1,944
Costa Rica	35,116	247,246	43,350	222,117
El Salvador	21,603	139,935	17,355	91,756
Guatemala	33,050	361,660	46,882	513,176
Honduras	28,009	241,181	23,176	170,862
Mexico	713,196	7,602,867	788,332	7,309,447
Nicaragua	78,772	422,229	256,858	1,884,098
Panama	84,210	677,027	93,085	821,950
SOUTH AMERICA	2,416,224	20,554,330	3,056,348	24,672,527
Argentina	515,405	2,601,236	627,450	3,963,194
Bolivia		27,790	13,582	42,581
Brazil	519,125	4,762,929	832,001	6,666,724
Chile	553,215	5,334,300	692,996	5,931,069
Colombia	420,634	3,274,539	499,065	3,508,652
Ecuador	87,614	612,301	93,639	703,045
Guyana	4,283	41,406	13,410	47,506
Paraguay	39,853	686,900	55,680	280,903
Peru	184,207	1,942,697	136,659	1,792,640
Suriname		68,023	1,247	52,639
Uruguay	53,801	584,927	63,401	981,143
Venezuela,Bolivar. R	38,088	617,281	27,217	702,432
NORTH AMERICA	30,704,479	262,866,073	31,146,756	275,555,276
Bermuda	37	3,505	216	4,204
Canada	1,550,732	15,200,917	1,831,609	16,990,185
Greenland				137
St.Pierre & Miquelon		1,536		
U.S.America	29,153,710	247,660,115	29,314,932	258,560,751
EASTERN EUROPE	4,456,275	34,559,473	5,561,555	35,550,550
Belarus	11,594	35,502	8,676	40,696
Bulgaria	46,183	1,302,994	115,524	979,865
Czech Republic	265,390	2,384,993	256,628	2,230,632
Hungary	94,754	765,170	84,424	819,501

Contd.

10.12 Exports by Areas and Countries/Territories

(In Thousand Rupees)

COMMODITIES	FEBRUARY, 2015	CUMULATIVE FROM JULY,2014	FEBRUARY, 2014	CUMULATIVE FROM JULY,2013
Poland	897,900	9,440,808	1,278,151	8,589,196
Republic of Moldova	4,418	24,587	8,353	23,565
Romania	107,566	1,716,958	172,412	1,908,455
Russian Federation	2,592,811	14,047,828	2,578,279	14,355,555
Slovakia/Slovak R.	18,092	229,855	23,221	233,656
Ukraine	417,566	4,610,778	1,035,886	6,369,427
NORTHERN EUROPE	16,010,014	139,832,478	19,564,729	140,611,220
Denmark	821,567	6,648,131	872,414	6,887,545
Estonia	131,044	1,242,247	248,569	1,784,424
Faeroe Islands				136
Finland	277,845	3,275,457	581,310	5,053,397
Iceland	1,585	5,686	298	7,426
Ireland	394,037	3,487,484	438,575	3,367,001
Latvia	101,211	1,640,973	238,573	1,565,538
Lithuania	246,926	2,935,653	475,529	3,742,354
Norway	359,155	3,563,131	366,897	3,645,697
Sweden	1,136,377	8,785,253	1,085,449	8,221,483
United Kingdom	12,540,266	108,248,462	15,257,114	106,336,218
SOUTHERN EUROPE	15,004,957	120,388,730	15,855,120	110,677,487
Albania	35,491	243,043	152	165,968
Andorra			143	143
Bosnia & Herzegovina	1,707	11,777	291	5,006
Croatia	83,690	808,241	133,133	588,514
Fr.Yugoslav R.Macedo		1,039		1,138
Gibraltar				632
Greece	602,438	4,940,364	686,249	4,517,314
Holy See				4,090
Italy	5,506,356	45,573,784	6,426,847	45,303,758
Malta	28,405	407,925	113,109	436,907
Portugal	1,296,798	10,202,977	1,689,316	11,404,433
Slovenia	431,894	3,288,473	434,130	3,003,771
Spain	7,009,570	54,758,450	6,333,439	45,024,651
Serbia	8,609	152,656	38,312	221,163
WESTERN EUROPE	22,968,034	195,638,995	26,598,880	198,032,701
Austria	162,357	1,264,247	156,834	1,436,485
Belgium	4,998,457	41,567,289	6,257,020	43,439,909
France	2,781,983	25,850,986	3,376,735	28,158,338
Germany	9,384,778	80,995,518	10,552,115	77,111,249
Liechtenstein				136
Luxembourg		3,201	284	16,733
Netherlands	5,517,513	45,122,623	6,149,693	47,043,178
Switzerland	122,946	835,130	106,199	826,673
EASTERN AFRICA	6,597,068	54,265,684	9,146,166	60,780,874
Burundi	3,215	9,469	3,531	11,055
Comoros	341,939	2,185,987	122,306	2,281,398
Djibouti	547,953	2,076,962	590,138	2,631,349
Eritrea		342,785	4,020	28,240
Ethiopia	16,970	69,422	6,688	90,928
Kenya	1,758,867	21,498,106	3,317,202	20,958,199
Madagascar	1,037,044	6,302,960	1,549,219	11,694,440
Malawi	14,548	107,528	11,492	114,864
Mauritius	166,395	1,734,895	265,856	2,132,255
Mayotte	12,915	127,027	2,790	8,687
Mozambique	1,212,682	8,743,087	1,186,196	8,063,078
Reunion	67,843	424,989	88,580	520,087
Rwanda		17,583	9,763	25,860
Seychelles	27,803	253,863	30,047	159,443

Contd.

10.12 Exports by Areas and Countries/Territories

(In Thousand Rupees)

COMMODITIES	FEBRUARY, 2015	CUMULATIVE FROM JULY,2014	FEBRUARY, 2014	CUMULATIVE FROM JULY,2013
Somalia	99,286	1,168,202	460,548	2,683,048
Uganda	7,639	53,923	10,210	83,281
U.R.of Tanzania	1,129,743	8,277,762	1,436,797	8,874,509
Zambia	14,084	119,750	7,199	51,617
Zimbabwe	138,143	751,383	43,582	368,536
MIDDLE AFRICA	604,350	5,570,804	477,598	5,376,522
Angola	108,251	3,066,762	164,244	2,407,934
Cameroon	453,743	1,883,788	182,705	1,336,251
Central African R.			5,609	5,609
Chad		1,926		3,462
Congo, Republic of	2,191	160,470	10,222	60,365
D.R.of Congo	29,753	275,519	88,635	1,261,246
Equatorial G.(Ri.Mi)		30,668		112,493
Gabon	10,411	151,672	26,182	188,844
Sao Tome & Principe				317
NORTHERN AFRICA	2,553,466	18,880,008	2,776,770	20,517,754
Algeria	292,737	1,883,916	292,094	2,486,910
Egypt(U.A.R.)	1,399,600	10,329,898	1,523,805	10,537,865
Libya	50,980	543,963	141,792	808,755
Morocco	122,484	1,018,286	170,621	1,152,411
Sudan	489,033	3,232,028	397,850	3,587,655
Tunisia	198,631	1,871,917	250,608	1,943,429
Western Sahara(Ri.De)				729
SOUTHERN AFRICA	2,107,704	19,478,466	2,596,076	21,356,748
Botswana	883	223,204	22,627	292,532
Lesotho	52,554	290,709	100,713	696,308
Namibia	20,077	93,043	220	66,917
South Africa	2,032,523	18,866,940	2,472,438	20,297,010
Swaziland	1,666	4,570	78	3,980
WESTERN AFRICA	3,170,722	24,713,801	4,012,730	24,671,331
Benin	308,876	2,729,785	463,030	5,450,809
Burkina Faso(Fr.Up.V)		2,554	1,356	1,356
Cape Verde		5,051		7,179
Co.te d'Ivoire(Fr.Iv)	1,122,518	5,129,199	1,227,297	4,502,643
Gambia	168,399	1,263,825	90,928	824,696
Ghana	17,986	1,937,573	190,204	857,229
Guinea	99,964	2,487,718	327,082	3,032,375
Guinea-Bissau	153,580	839,299	48,686	103,703
Liberia	60,473	203,646	6,548	95,562
Mali	1,591	3,594		1,900
Mauritania	281,281	2,277,057	627,487	2,972,015
Niger	504	2,048	1,084	19,533
Nigeria	143,638	3,567,003	278,468	3,812,174
Senegal	210,736	2,778,053	46,653	462,829
Sierra Leone	491,503	1,209,003	655,144	1,269,150
Togo	109,673	278,393	48,762	1,258,180
EASTERN ASIA	25,270,365	219,641,809	31,834,512	260,451,656
China	19,271,405	153,002,708	21,259,983	176,188,981
Hong Kong S.A.Re.Chi	2,252,052	19,713,957	3,233,594	25,422,384
Japan	1,469,932	12,539,269	1,664,866	14,139,610
Korea D.P.Republic		1,564		7,210
Korea, Republic of	1,585,693	22,714,823	4,987,680	31,185,794
Macao.China		9,593	340	5,764
Mongolia	167	10,664	143	8,417
O.Asia(Tai.For.Pe.Ki)	691,117	11,649,230	687,906	13,493,495
SOUTH-CENTRAL ASIA	27,121,211	221,648,282	29,024,099	233,873,831
Afghanistan	15,309,923	124,892,029	16,433,563	130,470,882

Contd.

10.12 Exports by Areas and Countries/Territories

(In Thousand Rupees)

COMMODITIES	FEBRUARY, 2015	CUMULATIVE FROM JULY,2014	FEBRUARY, 2014	CUMULATIVE FROM JULY,2013
Bangladesh	5,808,302	46,648,590	6,399,007	49,492,396
India	2,953,257	27,160,642	3,176,843	30,434,464
Iran (Islamic R.)	259,111	1,863,443	514,092	3,366,588
Kazakstan	45,154	412,386	138,558	412,600
Kyrgyzstan/Kyrgyz R.	1,210	91,941	2,016	26,550
Maldives	50,963	575,352	55,565	580,031
Nepal	8,244	79,198	5,222	39,556
Sri Lanka	2,536,533	18,484,917	2,181,383	18,010,214
Tajikistan	63,101	628,862	53,654	668,728
Turkmenistan	78,294	739,548	12,250	117,417
Uzbekistan	7,116	71,374	51,946	254,405
SOUTH-EASTERN ASIA	9,803,927	80,645,068	9,212,074	66,233,295
Brunei Darussalam	11,461	47,860	5,150	23,954
Cambodia Fr.Kampuche	325,237	2,333,423	273,295	3,210,115
Timor Leste				416
Indonesia	1,310,898	10,316,370	993,537	8,597,199
Lao People's D.R.	5,421	66,003		46,999
Malaysia	2,107,970	14,718,795	3,477,464	15,113,475
Myanmar	101,031	1,267,120	133,961	978,971
Philippines	510,371	3,518,529	694,637	7,340,510
Singapore	2,033,136	20,674,546	942,296	5,685,723
Thailand	1,149,586	7,850,440	964,213	7,305,135
Viet Nam	2,248,816	19,851,982	1,727,521	17,930,798
WESTERN ASIA	18,766,669	171,985,248	32,996,334	252,759,267
Armenia	714	22,235	129	7,232
Azerbaijan	424,111	2,499,675	189,070	3,289,089
Bahrain	655,767	5,057,474	858,166	7,460,871
Cyprus	44,426	273,756	34,114	206,320
Georgia	87,783	545,363	156,590	619,625
Iraq	401,394	3,111,662	205,078	1,923,208
Jordan	488,336	3,816,417	467,033	3,047,360
Kuwait	791,607	6,324,530	930,877	7,360,162
Lebanon	117,338	2,125,854	158,455	2,235,270
Oman	1,518,240	11,956,128	1,163,175	12,394,276
Qatar	670,575	4,452,891	668,353	5,493,006
Saudi Arabia	3,418,119	30,622,454	5,154,453	33,259,292
Syrian Arab Republic	176,898	1,095,735	295,601	2,052,930
Turkey	2,131,347	22,765,311	4,217,822	27,864,389
United Arab Emirates	6,933,919	71,509,182	16,791,821	136,566,472
Yemen	906,095	5,806,579	1,705,597	8,979,766
AUSTRALIA AND NEW ZEALAN	1,762,333	14,007,532	1,774,754	23,142,235
Australia	1,315,696	11,143,510	1,440,350	20,406,464
Cocos (Keeling) Is.			284	284
New Zealand	446,637	2,864,023	334,120	2,734,789
Norfolk Island				699
MELANESIA	19,152	202,682	13,281	173,140
Fiji	14,557	145,478	6,468	139,214
New Caledonia	1,541	4,172		3,205
Papua New Guinea	1,046	50,241	6,813	25,509
Solomon Islands	2,008	2,318		
Vanuatu		473		5,211
MICRONESIA	17	333	508	2,134
Guam	17	333	508	2,134
POLYNESIA	1,306	9,806	1,251	30,774
Cook Islands	427	444	1,251	1,953
French Polynesia	879	9,362		9,550
Niue				16,442
Pitcairn				1,303
Samoa				1,525

10.13 Re-Exports by Areas and Countries/Territories

(In Thousand Rupees)

COMMODITIES	FEBRUARY, 2015	CUMULATIVE FROM JULY,2014	FEBRUARY, 2014	CUMULATIVE FROM JULY,2013
GRAND TOTALS	2,308,851	13,331,425	1,226,359	5,322,000
LATIN AMERICA		29		
Barbados		10		
US.Virgin Islands		20		
CENTRAL AMERICA	20,428	35,722		
Mexico		15,293		
Panama	20,428	20,428		
SOUTH AMERICA	1,970	6,315	1,559	14,503
Argentina		411	1,559	1,559
Bolivia		2,759		
Brazil	1,208	2,073		10
Colombia		215		529
Ecuador		95		12,406
Venezuela,Bolivar. R	762	762		
NORTH AMERICA	45,347	894,455	34,794	713,838
Canada	1,810	29,402	4,842	6,871
St.Pierre & Miquelon				254
U.S.America	43,536	865,053	29,952	706,713
EASTERN EUROPE	3,282	33,502	22,929	220,856
Bulgaria			892	2,158
Czech Republic	1	13,289		508
Hungary			21,781	74,747
Poland	487	12,359	256	142,688
Romania		10		10
Russian Federation	2,168	3,195		727
Slovakia/Slovak R.		151		
Ukraine	625	4,497		19
NORTHERN EUROPE	26,982	951,222	32,500	89,367
Denmark		11,051	108	11,955
Finland		12,889	1,636	1,648
Iceland		20		
Ireland		111		8,047
Latvia		2,920		
Lithuania	449	3,086		
Norway		69,108	332	1,127
Sweden	7,147	255,033	8,628	20,927
United Kingdom	19,386	597,003	21,797	45,662
SOUTHERN EUROPE	14,029	719,495	11,183	120,441
Croatia		224		
Greece	30	30		
Italy	13,999	713,461	9,468	80,135
Portugal				13
Slovenia		7		
Spain		5,773	1,714	40,293
WESTERN EUROPE	1,052,160	2,980,895	154,908	666,830
Austria	14,088	14,327		578
Belgium	2,653	164,553	5	3,588
France	20,084	125,590	40,904	176,582
Germany	545,306	1,387,991	59,953	354,364
Luxembourg	10	1,014	18,396	21,516
Netherlands	468,303	1,136,386	16,281	60,426
Switzerland	1,717	151,034	19,368	49,777
EASTERN AFRICA		992	6,925	6,925
Ethiopia			6,925	6,925
Kenya		992		

Contd.

10.13 Re-Exports by Areas and Countries/Territories

(In Thousand Rupees)

COMMODITIES	FEBRUARY, 2015	CUMULATIVE FROM JULY,2014	FEBRUARY, 2014	CUMULATIVE FROM JULY,2013
MIDDLE AFRICA	1,524	2,244	1,051	1,051
Angola		721		
Congo, Republic of			1,051	1,051
Gabon	1,524	1,524		
NORTHERN AFRICA	47,488	61,887		901
Egypt(U.A.R.)	47,208	60,057		901
Libya		1,382		
Tunisia	279	448		
SOUTHERN AFRICA	8,350	25,745	341	342
South Africa	8,350	25,730	339	339
Swaziland		15	1	2
WESTERN AFRICA		4,704		434
Co,te d,Ivoire(Fr.Iv		91		
Guinea		106		
Liberia		302		
Mauritania				415
Nigeria		4,088		
Senegal		118		19
EASTERN ASIA	122,150	1,494,312	181,559	837,171
China	35,139	803,106	13,826	348,757
Hong Kong S.A.Re.Chi	24,877	302,015	50,592	308,250
Japan	60,510	254,610	46,224	99,362
Korea, Republic of	1,454	130,421	61,494	62,465
O.Asia(Tai.For.Pe.Ki	170	4,160	9,423	18,337
SOUTH-CENTRAL ASIA	56,985	134,377	13,018	106,356
Afghanistan	7,774	12,536		17,945
Bangladesh		10,963	9,600	14,576
India	18,010	51,551	2,564	69,271
Iran (Islamic R.)		10,661		
Kazakstan	502	599		86
Kyrgyzstan/Kyrgyz R.			743	743
Sri Lanka	30,698	48,067	111	3,736
SOUTH-EASTERN ASIA	90,698	1,350,025	136,172	500,155
Indonesia		1,362		6,688
Malaysia	20,152	155,860	15,048	58,900
Philippines	3,244	12,823	1,587	6,599
Singapore	64,467	1,024,347	50,222	354,515
Thailand	2,835	155,631	28,707	32,843
Viet Nam		1	40,609	40,609
WESTERN ASIA	814,187	4,607,856	629,118	2,032,496
Azerbaijan		12,019	704	10,033
Bahrain	66	16,284	1,003	13,658
Iraq		2,777	33,458	43,577
Jordan	1,372	94,564	12	101,832
Kuwait	77,475	281,750	8,548	11,165
Oman		7,962	99,118	124,549
Qatar	1,604	111,086	6,880	11,432
Saudi Arabia	7,714	1,065,124	1,455	16,683
Turkey	71,131	255,407	2,185	9,362
United Arab Emirates	645,611	2,728,193	455,576	1,629,799
Yemen	9,214	32,688	20,179	60,406
AUSTRALIA AND NEW ZEALAND	3,271	27,648	302	10,333
Australia	3,271	27,553	302	10,333
New Zealand		94		

10.14 Imports by Areas and Countries / Territories

(In Thousand Rupees)				
TERRITORIES/COUNTRIES	FEBRUARY, 2015	CUMULATIVE FROM JULY,2014	FEBRUARY, 2014	CUMULATIVE FROM JULY,2013
GRAND TOTALS	334,335,321	3,083,029,551	377,909,236	3,085,761,115
LATIN AMERICA	44,291	430,521	17,725	162,896
Anguilla	21	874		8
Aruba				25
Bahamas	1,298	7,076		6,272
Barbados	981	4,019	116	2,157
British Virgin Is.		6,257	4,748	8,620
Cayman Islands	41	51	478	478
Cuba	1,528	3,584	527	23,309
Dominica		1,279		3,536
Dominican Republic	10,014	33,080	1,402	18,259
Grenada	651	651		6
Guadeloupe				2
Haiti	34	6,116		224
Jamaica	105	30,691	9	9,118
Montserrat	132	1,028	430	1,338
Netherlands Antilles	422	48,847	15	7,269
Puerto Rico	17,921	204,181	4,454	44,123
St.Kitts and Nevis	731	944		118
Trinidad and Tobago	10,415	78,342	5,547	37,511
Turks & Caicos Is.		309		
US.Virgin Islands		3,192		520
CENTRAL AMERICA	709,180	3,581,292	477,880	3,231,727
Belize	164,469	274,740	4,527	126,506
Costa Rica	13,019	55,099	23,534	33,236
El Salvador		54,043		2,490
French West Indies	22	1,267		1,932
Guatemala	83,924	378,504	109,490	341,219
Honduras	362	21,326	57	18,897
Mexico	447,383	2,788,043	340,271	2,701,872
Nicaragua		5,980		493
Panama		2,290		5,082
SOUTH AMERICA	1,442,335	40,788,676	1,450,133	17,021,792
Argentina	257,202	22,725,490	327,788	6,243,683
Bolivia	9	11,316		1,085
Bouvet Island		1,745		84
Brazil	1,057,435	13,318,722	721,373	7,599,854
Chile	59,337	2,976,662	310,505	2,645,807
Colombia	13,462	863,700	7,760	83,963
Ecuador		17,197	13,362	45,761
Falkland Is.Malvinas				19
French Guiana		7,253		1
Guyana		7,480	51,777	55,297
Paraguay		163,215	1,231	4,922
Peru	41,854	461,394	13,218	159,779
S.Georgia S.Sandw.Is	4,063	4,063		5,155
Suriname	3,032	4,579		3,593
Uruguay	5,551	220,222	2,958	172,056
Venezuela,Bolivar. R	390	5,639	162	733
NORTH AMERICA	14,989,659	140,286,350	22,541,942	135,757,559
Bermuda				702
Canada	3,093,997	26,628,583	1,812,881	9,215,016
Greenland		26,828		225

Contd.

10.14 Imports by Areas and Countries / Territories

(In Thousand Rupees)				
TERRITORIES/COUNTRIES	FEBRUARY, 2015	CUMULATIVE FROM JULY,2014	FEBRUARY, 2014	CUMULATIVE FROM JULY,2013
St.Pierre & Miquelon				25,567
U.S.America	11,895,663	113,630,939	20,729,061	126,516,049
EASTERN EUROPE	4,280,180	87,901,017	3,603,600	58,662,971
Belarus	301,600	3,067,480	56,299	1,661,841
Bulgaria	84,756	798,563	56,971	966,962
Czech Republic	826,160	3,767,114	222,178	1,620,308
Hungary	248,179	1,686,610	508,042	2,164,030
Poland	673,596	5,496,687	331,063	3,612,013
Republic of Moldova	50,140	997,600	275,313	649,323
Romania	244,403	17,765,159	179,272	7,131,991
Russian Federation	1,015,271	15,599,601	1,091,764	17,197,550
Slovakia/Slovak R.	184,283	1,330,930	547,829	2,369,842
Ukraine	651,792	37,391,273	334,869	21,289,111
NORTHERN EUROPE	6,987,588	84,519,106	10,741,700	80,170,353
Denmark	581,905	16,840,755	1,102,498	14,212,712
Estonia	9,929	125,837	69,968	167,267
Faeroe Islands	2,708	3,154		828
Finland	327,432	5,033,585	314,268	3,915,634
Iceland	8,752	15,564	33,865	74,401
Ireland	375,963	3,942,650	255,376	3,317,137
Latvia	140,905	1,649,376	48,989	287,490
Lithuania	34,060	505,735	82,093	2,488,629
Norway	57,797	858,060	58,234	808,402
Svalbard/Jan May.Is.		414		64
Sweden	1,372,536	17,052,635	4,195,592	15,358,448
United Kingdom	4,075,602	38,491,341	4,580,818	39,539,341
SOUTHERN EUROPE	4,879,012	42,454,390	5,785,345	52,009,615
Albania		2,386	4,747	4,756
Andorra				4
Bosnia & Herzegovina	658	6,422	23	8,189
Croatia	455	9,553	1,272	12,008
Fr.Yugoslav R.Macedo		95		8,106
Gibraltar	248	3,859		1,778
Greece	17,309	497,308	74,555	1,797,307
Holy See				926
Italy	3,442,380	28,179,715	3,847,568	33,455,233
Malta		3,446		16,128
Portugal	67,340	642,335	188,644	955,175
San Marino		29,609		4,492
Slovenia	5,992	216,138	13,849	165,882
Spain	937,815	9,557,913	1,388,051	13,136,576
Serbia	406,814	3,305,611	266,636	2,443,054
WESTERN EUROPE	19,867,654	180,157,112	24,993,973	205,116,794
Austria	942,015	8,119,112	1,344,794	7,963,939
Belgium	1,477,284	13,867,639	2,034,742	15,685,130
Europien Union	2,819,671	31,047,856	2,112,722	27,462,578
France	2,560,644	25,582,735	3,543,817	24,827,616
Germany	7,315,410	63,145,189	6,977,048	87,680,326
Liechtenstein	35	2,163	2,778	2,870
Luxembourg	203,211	618,688	358,899	632,144
Monaco	2	597	560	725,579
Netherlands	2,696,352	20,400,169	6,830,838	20,241,089
Switzerland	1,853,031	17,372,963	1,787,773	19,895,523
EASTERN AFRICA	3,912,239	30,955,164	4,035,632	27,491,595

Contd.

10.14 Imports by Areas and Countries / Territories

(In Thousand Rupees)

TERRITORIES/COUNTRIES	FEBRUARY, 2015	CUMULATIVE FROM JULY,2014	FEBRUARY, 2014	CUMULATIVE FROM JULY,2013
B.Indian Ocean Terr.		234		
Burundi	65,971	775,665	76,992	613,763
Comoros	7,174	80,190	2,331	53,800
Djibouti	18,982	90,267	24,588	83,625
Eritrea		3,606		8,077
Ethiopia	485,653	2,418,203	208,335	2,285,776
Kenya	2,039,893	18,921,169	2,551,183	16,693,509
Madagascar	6,768	403,324	19,902	362,798
Malawi	2,724	202,966	7,062	211,232
Mauritius	22,767	660,818	439,982	1,627,063
Mayotte		5,241		3,903
Mozambique	11,961	120,379	4,588	36,743
Reunion		3,792	2,484	84,231
Rwanda	239,098	1,379,573	201,307	991,396
Seychelles		8,050		
Somalia	308,434	793,981	67,309	458,844
Uganda	44,591	513,362	136,863	534,442
U.R.of Tanzania	83,107	1,416,528	39,758	499,434
Zambia	571,357	3,035,674	242,064	2,768,551
Zimbabwe	3,758	122,142	10,883	174,407
MIDDLE AFRICA	27,221	273,084	8,504	256,219
Angola		33,112		13,227
Cameroon	9,121	77,935		31,391
Central African R.		72	1,065	2,440
Chad	263	37,847	6,240	163,545
Congo, Republic of	13,438	87,069		25,330
D.R.of Congo		2,330		9,941
Equatorial G.(Ri.Mi)		515		82
Gabon	4,399	34,173	1,200	8,863
Sao Tome & Principe		31		1,401
NORTHERN AFRICA	3,679,371	31,958,340	1,618,860	23,666,307
Algeria	1,184	38,846	13,907	39,504
Egypt(U.A.R.)	840,785	11,133,036	728,209	7,263,905
Libya	53,718	237,217	16,097	29,752
Morocco	2,728,796	19,923,614	746,808	15,596,525
Sudan	4,684	63,347	8,009	166,640
Tunisia	50,203	562,163	105,829	569,605
Western Sahara(Ri.De)		117		375
SOUTHERN AFRICA	2,982,536	31,660,673	1,740,105	18,151,153
Botswana	1,775	2,278		9,656
Canary Islands	9,608	18,886		2,152
French Southern Terr		1,412		
Lesotho				3,211
Namibia	91	7,132	13,939	58,238
South Africa	2,922,425	31,185,682	1,631,001	17,289,873
Swaziland	48,638	445,283	95,165	788,022
WESTERN AFRICA	203,922	4,258,844	123,764	1,886,651
Benin		10,637	179	8,877
Burkina Faso(Fr.Up.V		58,902		1,335
Cape Verde		3,588		1,009
Co,te d,Ivoire(Fr.Iv	51,391	139,640		126,771
Gambia	23,150	104,678		334
Ghana	22,588	345,089	40,171	230,595
Guinea	7,477	63,008		37,432

Contd.

10.14 Imports by Areas and Countries / Territories

(In Thousand Rupees)				
TERRITORIES/COUNTRIES	FEBRUARY, 2015	CUMULATIVE FROM JULY,2014	FEBRUARY, 2014	CUMULATIVE FROM JULY,2013
Guinea-Bissau				4,097
Liberia		2,104		475
Mali		1,218		158,490
Mauritania	20,372	1,249,532		3,928
Niger			5,571	5,571
Nigeria	360	1,506,195	15,937	483,970
Senegal	36,243	343,090	42,280	616,110
Sierra Leone	6,498	27,030	5,417	20,974
St. Helena		13	2,630	2,812
Togo	35,844	404,121	11,579	183,870
EASTERN ASIA	115,121,621	890,295,017	81,933,130	703,648,347
China	95,791,563	703,651,152	59,166,284	505,563,501
Hong Kong S.A.Re.Chi	466,809	6,231,180	680,574	7,364,808
Japan	10,945,991	109,896,076	12,683,217	115,941,375
Korea D.P.Republic	227,689	2,498,832	495,045	2,750,765
Korea, Republic of	4,956,925	43,265,568	5,157,020	46,565,383
Macao.China		6,432		574
Mongolia	1,100	4,301	1,245	1,310
O.Asia(Tai.For.Pe.Ki	2,731,544	24,741,475	3,749,746	25,460,632
SOUTH-CENTRAL ASIA	20,006,282	165,209,117	36,756,205	190,600,009
Afghanistan	1,826,828	23,562,341	3,947,845	24,340,425
Bangladesh	667,577	4,290,920	425,938	3,762,883
Bhutan		736		165
India	14,453,911	117,919,896	29,085,902	144,721,007
Iran (Islamic R.)	2,523,395	14,343,546	2,396,498	12,059,681
Kazakstan	31,818	432,761	57,004	205,105
Kyrgyzstan/Kyrgyz R.		10,266	35	4,210
Maldives		349		2,074
Nepal	2,008	59,891	11,233	42,848
Sri Lanka	454,892	3,769,403	545,585	4,286,211
Tajikistan		2,370	861	5,264
Turkmenistan	12,403	730,447	280,741	1,124,232
Uzbekistan	33,450	86,191	4,564	45,906
SOUTH-EASTERN ASIA	39,330,197	327,731,799	43,150,595	314,881,753
Brunei Darussalam			601	756
Cambodia Fr.Kampuche	4,544	23,992	4,372	52,453
Indonesia	15,871,048	139,584,079	14,457,002	93,657,559
Lao People's D.R.	5,781	6,301		9,089
Malaysia	6,336,922	61,854,338	13,860,901	122,186,863
Myanmar	71,720	376,077	195,915	776,123
Philippines	299,255	3,108,739	269,348	2,270,642
Singapore	9,800,500	60,897,836	7,859,811	42,468,547
Thailand	5,438,041	50,759,680	5,452,635	44,948,628
Viet Nam	1,502,387	11,120,758	1,050,010	8,511,092
WESTERN ASIA	90,964,944	993,838,291	132,883,313	1,230,109,821
Armenia	2	3,207		118
Azerbaijan		9,596		
Bahrain	138,984	3,533,589	6,015,427	9,234,592
Cyprus	5,240	98,508	7,382	77,798
Dubai		6,754		
Georgia		17,046		12,700
Iraq	134,865	916,622	47,152	376,658
Jordan	190,384	1,993,108	75,908	1,180,936
Kuwait	13,630,414	183,642,329	18,714,644	243,198,100

Contd.

10.14 Imports by Areas and Countries / Territories

(In Thousand Rupees)

TERRITORIES/COUNTRIES	FEBRUARY, 2015	CUMULATIVE FROM JULY,2014	FEBRUARY, 2014	CUMULATIVE FROM JULY,2013
Lebanon	15,342	300,837	39,999	222,246
Oman	9,611,524	75,350,500	12,365,926	108,616,996
Qatar	1,269,003	12,014,545	1,477,094	13,783,061
Saudi Arabia	20,774,921	236,818,276	44,062,490	300,777,433
Syrian Arab Republic	2,510	67,189	23,396	79,375
Turkey	1,665,598	12,873,322	1,538,602	11,628,644
United Arab Emirates	43,494,288	465,455,439	48,502,203	540,734,738
Yemen	31,870	737,423	13,088	186,426
AUSTRALIA AND NEW ZEALAND	4,906,234	26,690,152	6,044,129	22,812,418
Australia	4,545,816	23,034,651	5,574,110	19,800,649
Christmas Islands	2	12,703	5,917	21,376
Cocos (Keeling) Is.		1,601		10,881
Heard/Mac Donald Is.		751	3	1,530
New Zealand	356,219	3,619,102	461,530	2,956,222
Norfolk Island	4,197	18,319	495	10,488
US.Minor Outlying Is		3,024	2,073	11,272
MELANESIA		6,176	124	58,643
Fiji				124
New Caledonia		6,051		
Papua New Guinea		41		1,275
Solomon Islands		63	124	51,610
Vanuatu		21		5,635
MICRONESIA	364	1,469	1,240	14,054
Kiribati	311	1,411		28
Marshall Islands				8,086
Micronesia,F.States			1,240	3,994
Northern Mariana Is.	53	53		1,943
Palau(Fr.pacific Is)		5		3
POLYNESIA	488	32,961	1,337	50,440
American Samoa	418	25,058		33,183
Cook Islands				812
French Polynesia	70	2,339	1,337	1,349
Johnston Island		4,945		2,924
Pitcairn		188		11,529
Samoa		18		
Tokelau		11		55
Tonga				322
Tuvalu		349		265
Wallis & Futuna Is.		52		

10.15 Re-imports by Areas and Countries / Territories

(In Thousand Rupees)

TERRITORIES/COUNTRIES	FEBRUARY, 2015	CUMULATIVE FROM JULY,2014	FEBRUARY, 2014	CUMULATIVE FROM JULY,2013
G R A N D T O T A L S	1,854,137	14,759,250	22,377	22,377
L A T I N A M E R I C A		5,666		
British Virgin Is.		5,584		
Dominican Republic		82		
C E N T R A L A M E R I C A	4,593	36,868		
Belize		3,539		
Guatemala	4,593	32,591		
Mexico		739		
S O U T H A M E R I C A		21,130		
Argentina		227		
Brazil		19,720		
Uruguay		1,183		
N O R T H A M E R I C A	392,223	4,514,766		
Canada	73,374	923,542		
U.S.America	318,849	3,591,223		
E A S T E R N E U R O P E	6,974	81,528		
Hungary		205		
Poland	5,746	63,823		
Romania	1,228	1,707		
Russian Federation		9,544		
Ukraine		6,248		
N O R T H E R N E U R O P E	37,752	479,033		
Denmark	1,937	28,602		
Finland		3,642		
Ireland		7,921		
Norway		12,802		
Svalbard/Jan May.Is.		1,585		
Sweden	13,734	123,296		
United Kingdom	22,081	301,186		
S O U T H E R N E U R O P E	12,637	399,273		
Greece		1,357		
Italy	8,738	355,458		
Spain	3,899	42,458		
W E S T E R N E U R O P E	59,100	583,071		
Austria		2,969		
Belgium	1,628	40,822		
France	5,010	104,769		
Germany	50,983	353,950		
Netherlands	421	44,339		
Switzerland	1,058	36,222		
E A S T E R N A F R I C A	8,110	80,662		
Ethiopia	8,110	72,625		
Madagascar		7,060		
Uganda		977		
N O R T H E R N A F R I C A		10,997		
Algeria		2,160		
Morocco		6,946		
Tunisia		1,891		
S O U T H E R N A F R I C A		7,569		
South Africa		2,645		

Contd.

10.15 Re-imports by Areas and Countries / Territories

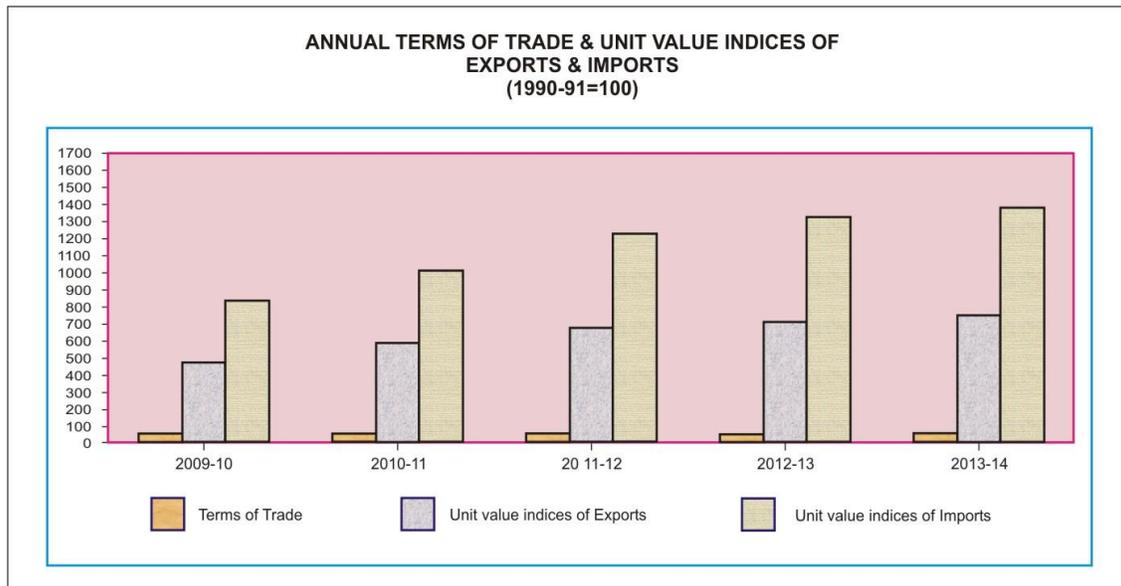
(In Thousand Rupees)

TERRITORIES/COUNTRIES	FEBRUARY, 2015	CUMULATIVE FROM JULY,2014	FEBRUARY, 2014	CUMULATIVE FROM JULY,2013
Swaziland		4,924		
EASTERN ASIA	725,517	4,761,625	21,463	21,463
China	412,787	2,430,149	21,463	21,463
Hong Kong S.A.Re.Chi	54,885	224,784		
Japan	209,314	1,319,179		
Korea D.P.Republic		58,644		
Korea, Republic of	15,298	259,254		
O.Asia(Tai.For.Pe.Ki	33,233	469,616		
SOUTH-CENTRAL ASIA	110,753	935,680	452	452
Afghanistan		811	452	452
Bangladesh	844	44,355		
India	92,117	700,790		
Iran (Islamic R.)	1,457	11,361		
Sri Lanka	16,334	178,362		
SOUTH-EASTERN ASIA	97,081	1,260,411		
Brunei Darussalam		268		
Indonesia	57,682	861,773		
Malaysia	22,673	164,959		
Philippines		334		
Singapore	13,108	107,688		
Thailand	381	101,374		
Viet Nam	3,237	24,016		
WESTERN ASIA	341,350	1,236,467	462	462
Bahrain	4,600	8,559		
Kuwait		225		
Oman	790	4,860		
Saudi Arabia	19,276	205,238		
Syrian Arab Republic		2,354		
Turkey	28,063	98,078		
United Arab Emirates	288,622	917,152	462	462
AUSTRALIA AND NEW ZEALAND	58,048	344,505		
Australia	58,048	344,156		
US.Minor Outlying Is		350		

10.16 Annual and Quarterly Terms of Trade and Unit Value Indices of Exports and Imports (1990-91=100)

Year/ Quarter	Terms of Trade	Unit Value Indices of Exports	Unit Value Indices of Imports
2009-10	56.94	478.07	839.60
2010-11	58.55	593.19	1013.10
2011-12	55.08	679.44	1233.49
2012-13	53.81	715.45	1329.56
2013-14	54.27	752.86	1387.15
2010-11 Jul-Sep	59.91	552.97	923.01
Oct-Dec	60.25	584.51	970.12
Jan-Mar	57.34	596.46	1040.23
Apr-Jun	57.08	638.81	1119.05
2011-12 Jul-Sep	56.28	653.84	1161.73
Oct-Dec	54.96	673.48	1225.37
Jan-Mar	54.95	680.39	1238.16
Apr-Jun	54.26	710.06	1308.71
2012-13 Jul-Sep	53.94	684.66	1269.28
Oct-Dec	53.43	709.08	1327.23
Jan-Mar	53.91	728.42	1351.28
Apr-Jun	53.97	739.63	1370.44
2013-14 Jul-Sep	54.54	745.76	1367.33
Oct-Dec	54.61	745.57	1365.33
Jan-Mar	54.80	771.50	1407.91
Apr-Jun	53.17	748.62	1408.02
2014-15 Jul-Sep	52.24	753.27	1441.98
Oct-Dec*	54.41	762.69	1401.74

* Provisional



10.17 Index Numbers of Unit Values of Exports by Groups (1990-91=100)

Year /Quarter	All groups	Food and Live animals	Beverages & Tobacco	Crude materials inedible except fuels	Mineral fuels & Lubricants	Chemicals	Manufactured goods	Machinery & Transport equipment	Misc. Manufactured articles	
2009-10	478.07	693.35	629.08	573.05	1115.54	534.75	411.00	988.72	498.40	
2010-11	593.19	747.72	804.61	647.55	1333.56	620.91	559.56	1286.13	558.25	
2011-12	679.44	800.09	935.29	848.74	1500.63	739.66	641.15	1517.96	650.31	
2012-13	715.45	884.48	1052.54	958.74	1615.08	876.11	689.62	1603.48	657.15	
2013-14	752.86	954.07	1127.89	1009.57	1682.81	939.50	698.49	1650.17	700.75	
2010-11	Jul-Sep	552.97	711.81	719.61	634.81	1330.51	571.93	504.00	1168.32	533.66
	Oct-Dec	584.51	751.75	790.66	636.36	1351.72	592.57	548.28	1263.12	543.21
	Jan-Mar	596.46	755.41	850.66	639.27	1297.10	651.58	575.38	1317.01	545.45
	Apr-Jun	638.81	771.90	857.51	679.75	1354.90	667.54	610.58	1396.06	610.67
2011-12	Jul-Sep	653.84	803.38	897.76	758.78	1429.38	678.24	617.90	1431.44	635.65
	Oct-Dec	673.48	780.21	923.77	818.80	1492.20	714.47	645.22	1523.11	645.05
	Jan-Mar	680.39	787.46	953.20	904.77	1528.82	766.15	648.83	1549.50	652.21
	Apr-Jun	710.06	829.32	966.43	912.66	1552.12	799.77	652.65	1567.78	668.31
2012-13	Jul-Sep	684.66	867.43	999.22	924.18	1562.79	809.02	656.98	1584.13	636.74
	Oct-Dec	709.08	869.95	1036.60	944.56	1653.04	851.48	685.86	1590.79	658.79
	Jan-Mar	728.42	899.09	1086.12	982.32	1620.06	921.14	705.07	1618.96	666.01
	Apr-Jun	739.63	901.46	1088.20	983.88	1624.41	922.80	710.57	1620.03	667.06
2013-14	Jul-Sep	745.46	919.57	1098.87	1017.68	1634.63	934.11	713.43	1624.52	674.82
	Oct-Dec	745.57	952.49	1154.15	1023.78	1640.93	928.01	698.36	1631.05	723.57
	Jan-Mar	771.50	970.48	1164.01	1042.41	1659.59	941.60	719.23	1664.20	729.32
	Apr-Jun	748.62	973.74	1094.54	954.39	1796.09	954.26	659.51	1680.90	675.29
2014-15	Jul-Sep	753.27	1027.99	1123.85	988.05	1853.14	929.85	676.38	1722.41	692.43
	Oct-Dec*	762.69	1071.97	1171.54	1000.56	1862.62	935.86	677.14	1781.57	740.31

* Provisional

10.18 Index Numbers of Unit Values of Imports by Groups (1990-91=100)

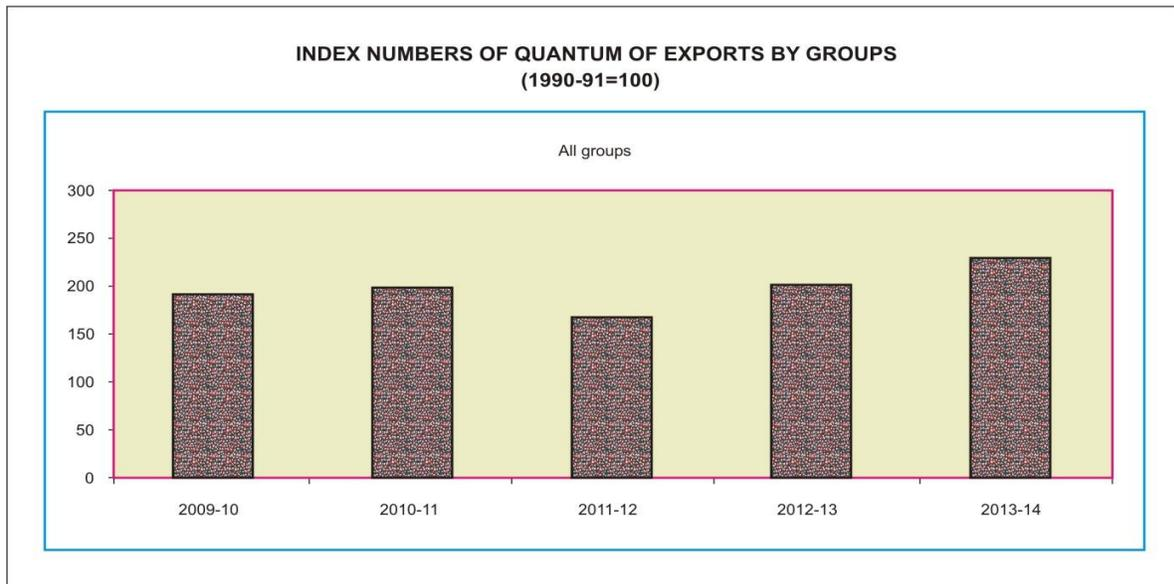
Year/Quarter	All groups	Food and Live animals	Beverages & Tobacco	Crude materials inedible except fuels	Mineral fuels & Lubricants	Animal or Veg. oils & Fats	Chemicals	Manufactured goods	Machinery & Transport equipment	Misc. manufactured articles
2009-10	839.60	689.76	961.43	677.43	975.40	881.02	725.54	612.77	965.15	964.44
2010-11	1013.10	743.82	1060.35	803.59	1255.86	1005.72	796.89	747.32	1183.62	1174.99
2011-12	1233.49	791.79	1230.10	881.00	1651.93	1240.29	897.56	823.33	1407.29	1274.46
2012-13	1329.56	802.28	1339.47	995.65	1720.77	1103.29	994.50	887.02	1738.91	1342.66
2013-14	1387.15	838.74	1446.20	1046.35	1757.91	1054.13	1098.60	899.66	1866.32	1458.63
2010-11 Jul-Sep	923.01	695.80	897.28	759.48	1085.96	867.68	770.08	675.64	1113.89	1097.68
Oct-Dec	970.12	727.87	1026.20	771.05	1128.38	956.15	773.31	727.65	1171.21	1170.63
Jan-Mar	1040.23	792.24	1104.22	841.89	1290.04	1085.82	814.67	791.58	1173.28	1197.23
Apr-Jun	1119.05	759.37	1123.70	841.94	1519.07	1113.24	829.51	794.40	1276.10	1234.40
2011-12 Jul-Sep	1161.73	780.37	1174.28	886.35	1546.57	1209.58	836.74	807.84	1297.42	1248.30
Oct-Dec	1225.37	786.64	1201.86	889.48	1674.49	1185.85	907.70	818.38	1350.77	1264.77
Jan-Mar	1238.16	819.33	1254.74	846.69	1651.53	1277.05	922.54	830.85	1386.86	1282.00
Apr-Jun	1308.71	780.82	1289.52	901.49	1735.14	1288.69	923.26	836.23	1594.10	1302.76
2012-13 Jul-Sep	1269.28	791.42	1310.88	925.57	1623.49	1189.26	939.61	875.46	1610.53	1323.94
Oct-Dec	1327.23	794.08	1328.36	995.64	1764.03	1111.45	1009.58	881.11	1680.20	1327.27
Jan-Mar	1351.28	800.25	1350.09	1017.46	1761.13	1048.35	989.23	877.44	1804.52	1345.00
Apr-Jun	1370.44	823.38	1368.54	1043.92	1734.43	1064.11	1039.59	914.05	1860.39	1374.43
2013-14 Jul-Sep	1367.33	839.00	1390.72	1064.30	1688.69	1075.42	1064.27	859.80	1865.31	1381.34
Oct-Dec	1365.33	840.48	1425.20	1052.01	1711.56	1054.23	1083.40	873.38	1875.71	1391.17
Jan-Mar	1407.91	849.44	1463.98	1072.34	1784.71	1061.03	1104.26	930.61	1937.80	1487.18
Apr-Jun	1408.02	826.03	1504.91	996.75	1846.69	1025.83	1142.45	934.85	1786.47	1574.82
2014-15 Jul-Sep	1441.98	882.91	1551.52	1050.88	1810.84	1040.06	1218.48	993.38	1889.96	1701.41
Oct-Dec*	1401.74	893.21	1590.81	1065.79	1530.17	1056.54	1254.97	#####	1969.44	1807.08

* Provisional

10.19 Index Numbers of Quantum of Exports by Groups (1990-91=100)

Year/Quarter	All groups	Food and Live animals	Beverages & Tobacco	Crude materials inedible except fuels	Mineral fuels & Lubricants	Chemicals	Manufactured goods	Machinery & Transport equipment	Misc. manufactured articles
2009-10	191.74	259.95	271.16	198.39	348.10	963.70	185.42	1307.03	173.53
2010-11	198.41	286.92	314.18	199.10	333.36	1033.09	180.52	2806.15	198.34
2011-12	167.36	264.12	367.35	282.00	410.62	1301.40	157.00	2077.59	164.87
2012-13	202.86	242.21	238.64	343.79	37.89	992.45	191.87	2014.32	181.50
2013-14	229.80	280.96	175.45	447.47	409.09	1010.41	189.96	2056.66	226.38
2010-11 Jul-Sep	171.90	234.32	274.00	48.34	310.57	1052.36	168.17	2713.18	190.87
Oct-Dec	190.23	257.32	182.25	105.16	394.62	1244.86	181.35	2986.54	196.39
Jan-Mar	208.47	300.04	354.70	324.40	309.57	882.63	181.02	3404.45	203.65
Apr-Jun	223.05	356.00	445.76	318.50	318.66	952.51	191.55	2120.43	202.43
2011-12 Jul-Sep	123.61	226.97	338.73	258.06	397.91	1195.14	153.61	1693.48	168.03
2011-12 Jul-Sep	123.61	226.97	338.73	258.06	397.91	1195.14	153.61	1693.48	168.03
Oct-Dec	169.87	245.98	350.96	342.16	405.61	1260.20	146.42	1741.42	145.37
Jan-Mar	181.51	273.36	342.68	403.10	392.32	1443.70	151.76	2986.15	158.70
Apr-Jun	194.44	310.16	437.04	124.69	446.65	1306.54	176.19	1889.30	187.37
2012-13 Jul-Sep	182.10	193.42	203.51	300.83	29.33	962.68	175.53	2240.25	165.88
Oct-Dec	201.62	219.24	268.01	357.97	6.46	948.78	196.72	2835.50	174.64
Jan-Mar	208.98	289.31	307.37	350.05	53.72	840.47	192.71	1390.01	179.90
Apr-Jun	218.73	266.88	175.65	366.29	62.03	1217.85	202.51	1591.51	205.57
2013-14 Jul-Sep	242.65	254.75	215.28	392.89	1298.61	1052.88	213.28	1226.96	241.61
Oct-Dec	220.69	279.96	59.50	463.12	4.22	691.05	190.14	911.18	229.81
Jan-Mar	218.37	336.65	69.11	350.89	247.03	1153.88	186.44	4061.10	208.14
Apr-Jun	237.48	252.47	357.92	582.97	86.50	1143.82	170.28	2027.38	225.97
2014-15 Jul-Sep	201.64	189.93	90.87	389.05	361.14	952.31	183.05	4343.64	202.72
Oct-Dec*	205.65	266.45	51.38	333.54	123.62	1240.35	187.56	3283.23	194.18

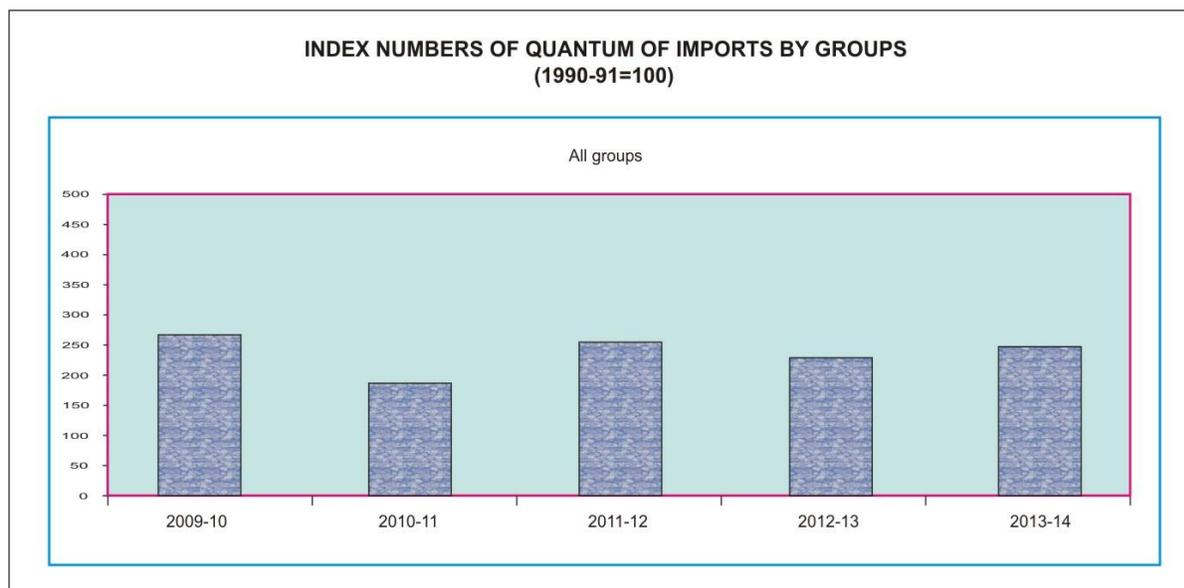
*Provisional



10.20 Index Numbers of Quantum of Imports by Groups (1990-91=100)

Year/Quarter	All groups	Food and Live animals	Beverages & Tobacco	Crude materials inedible except fuels	Mineral fuels & Lubricants	Animal or Veg. oils & Fats	Chemicals	Manufactured goods	Machinery & Transport equipment	Misc. manufactured articles
2009-10	273.50	161.65	372.35	535.52	228.17	154.83	257.08	228.29	363.58	283.04
2010-11	191.60	164.44	279.53	372.91	154.15	90.93	202.59	180.73	232.67	194.23
2011-12	256.47	321.01	371.65	473.88	197.46	121.87	290.92	241.91	280.01	288.73
2012-13	234.02	186.86	275.65	413.29	190.89	141.68	240.54	249.49	266.44	261.26
2013-14	249.40	162.10	317.18	491.04	185.66	182.37	253.03	312.32	283.06	286.91
2010-11 Jul-Sep	248.97	158.42	296.08	524.15	182.44	144.57	276.67	221.66	312.20	297.65
Oct-Dec	261.69	326.59	310.45	368.01	241.54	118.61	261.06	259.08	299.36	220.06
Jan-Mar	255.72	172.75	511.57	599.46	192.62	100.52	272.62	242.19	319.12	259.22
Apr-Jun	243.83	142.78	560.71	388.27	231.20	127.06	271.01	221.30	290.85	285.27
2011-12 Jul-Sep	240.84	277.16	347.08	300.55	194.84	114.21	304.19	247.39	261.99	225.28
Oct-Dec	265.20	330.05	344.55	647.69	194.63	119.56	315.83	235.90	261.50	260.87
Jan-Mar	246.02	383.47	403.56	497.72	188.47	102.72	277.36	223.66	241.95	398.43
Apr-Jun	273.80	293.36	391.41	449.55	211.89	151.00	266.31	260.67	354.59	270.34
2012-13 Jul-Sep	233.97	153.48	320.06	335.17	199.90	165.49	246.32	226.37	289.12	221.18
Oct-Dec	229.54	203.59	244.78	355.04	192.53	115.62	250.79	260.53	247.53	297.57
Jan-Mar	223.34	205.75	273.94	531.28	168.62	148.57	209.02	245.75	221.78	281.19
Apr-Jun	249.22	184.62	263.80	431.66	202.50	137.03	256.03	265.29	307.32	245.10
2013-14 Jul-Sep	218.67	122.34	261.56	396.94	181.66	174.34	244.11	206.78	263.81	229.50
Oct-Dec	268.58	171.23	341.53	584.51	196.34	167.22	261.77	508.73	227.47	235.11
Jan-Mar	257.81	167.02	354.12	578.98	169.03	175.06	258.74	280.99	321.79	278.09
Apr-Jun *	252.54	187.81	311.51	403.73	195.60	212.84	247.49	252.77	319.16	305.94
2014-15 Jul-Sep	302.77	322.99	416.31	354.13	197.29	189.47	275.38	273.72	521.40	302.25
Oct-Dec*	303.82	229.82	369.89	685.69	185.39	167.77	270.55	274.76	470.31	296.49

*Provisional



10.21 Trade in Services (Summary)

December, 2014

Rs. In Million
Dollars in Thousands

Description	* December, 2014		** November, 2014		% Change in December, 2014 over November, 2014	
	Rs	\$	Rs	\$	Rs	\$
Export of Services (TOTAL)	43,872.22	435,140.00	31,219.43	306,712.00	40.53	41.87
1. Manufacturing services on physical inputs owned by others	0.00	0.00	0.00	0.00	0.00	0.00
2. Maintenance and repair services n.i.e.	107.88	1,070.00	33.59	330.00	221.17	224.24
3. Transport	11,082.51	109,920.00	11,387.99	111,880.00	-2.68	-1.75
4. Travel	2,861.36	28,380.00	1,795.53	17,640.00	59.36	60.88
5. Construction services	633.17	6,280.00	189.32	1,860.00	234.44	237.63
6. Insurance and Pension services	1,066.71	10,580.00	494.69	4,860.00	115.63	117.70
7. Financial services	995.13	9,870.00	323.68	3,180.00	207.44	210.38
8. Charges for the use of intellectual services	47.39	470.00	29.52	290.00	60.54	62.07
9. Telecommunication, Computer and information services	7,750.28	76,870.00	6,106.21	59,990.00	26.92	28.14
10. Other business services	7,849.96	77,859.00	5,601.57	55,032.00	40.14	41.48
11. Personal, cultural, and recreational services	82.77	821.00	89.58	880.00	-7.60	-6.70
12. Government services, n.i.e.	11,395.06	113,020.00	5,167.75	50,770.00	120.50	122.61
Import of Services (TOTAL)	64,054.20	635,311.00	59,216.19	581,763.00	8.17	9.20
1. Manufacturing services on physical inputs owned by others	0.00	0.00	0.00	0.00	0.00	0.00
2. Maintenance and repair services n.i.e.	502.10	4,980.00	506.90	4,980.00	-0.95	0.00
3. Transport	26,795.93	265,771.00	26,477.97	260,130.00	1.20	2.17
4. Travel	10,935.30	108,460.00	9,927.34	97,530.00	10.15	11.21
5. Construction services	31.26	310.00	1.02	10.00	2964.71	3000.00
6. Insurance and Pension services	2,620.40	25,990.00	2,341.42	23,003.00	11.91	12.99
7. Financial services	1,288.52	12,780.00	842.80	8,280.00	52.89	54.35
8. Charges for the use of intellectual services	1,103.01	10,940.00	926.27	9,100.00	19.08	20.22
9. Telecommunication, Computer and information services	4,135.78	41,020.00	4,010.42	39,400.00	3.13	4.11
10. Other business services	11,989.92	118,920.00	10,872.94	106,820.00	10.27	11.33
11. Personal, cultural, and recreational services	93.76	930.00	72.27	710.00	29.74	30.99
12. Government services, n.i.e.	4,558.22	45,210.00	3,236.84	31,800.00	40.82	42.17

Description	* July - December, 2014		July - December, 2013		% Change in July - December, 2014 over July - December, 2013	
	Rs	\$	Rs	\$	Rs	\$
Export of Services (TOTAL)	285,262.74	2,822,282.00	254,662.22	2,427,935.00	12.02	16.24
1. Manufacturing services on physical inputs owned by others	0.00	0.00	0.00	0.00	0.00	0.00
2. Maintenance and repair services n.i.e.	503.35	4,980.00	159.74	1,523.00	215.11	226.99
3. Transport	65,092.41	644,000.00	66,667.25	635,602.00	-2.36	1.32
4. Travel	13,962.53	138,140.00	14,899.70	142,053.00	-6.29	-2.75
5. Construction services	1,854.73	18,350.00	975.99	9,305.00	90.04	97.21
6. Insurance and Pension services	3,599.28	35,610.00	3,577.22	34,105.00	0.62	4.41
7. Financial services	3,127.27	30,940.00	4,337.34	41,352.00	-27.90	-25.18
8. Charges for the use of intellectual services	336.58	3,330.00	376.02	3,585.00	-10.49	-7.11
9. Telecommunication, Computer and information services	40,154.14	397,270.00	42,929.88	409,291.00	-6.47	-2.94
10. Other business services	39,645.91	392,241.00	36,853.87	351,362.00	7.58	11.63
11. Personal, cultural, and recreational services	574.21	5,681.00	548.15	5,226.00	4.75	8.71
12. Government services, n.i.e.	116,412.33	1,151,740.00	83,337.06	794,531.00	39.69	44.96
Import of Services (TOTAL)	406,038.71	4,017,195.00	412,714.12	3,934,794.00	-1.62	2.09
1. Manufacturing services on physical inputs owned by others	0.00	0.00	0.00	0.00	0.00	0.00
2. Maintenance and repair services n.i.e.	3,121.20	30,880.00	5,515.34	52,583.00	-43.41	-41.27
3. Transport	197,794.13	1,956,901.00	196,596.36	1,874,339.00	0.61	4.40
4. Travel	60,970.57	603,220.00	55,979.55	533,706.00	8.92	13.02
5. Construction services	421.48	4,170.00	922.91	8,799.00	-54.33	-52.61
6. Insurance and Pension services	14,600.61	144,453.00	12,481.19	118,995.00	16.98	21.39
7. Financial services	11,122.31	110,040.00	12,620.38	120,322.00	-11.87	-8.55
8. Charges for the use of intellectual services	6,207.03	61,410.00	6,107.23	58,226.00	1.63	5.47
9. Telecommunication, Computer and information services	20,214.03	199,990.00	18,724.56	178,519.00	7.95	12.03
10. Other business services	66,660.09	659,510.00	78,146.46	745,044.00	-14.70	-11.48
11. Personal, cultural, and recreational services	460.00	4,551.00	226.98	2,164.00	102.66	110.30
12. Government services, n.i.e.	24,467.26	242,070.00	25,393.16	242,097.00	-3.65	-0.01

* Provisional figures based on figures provided by the State Bank of Pakistan.

** Revised by SBP

Note:- SBP has switched over from BPM- to BPM 6th addition from July, 2014.

Note:- Dollar value is converted into Rupees on monthly average exchange rate provided by SBP.

December, 2014 (1\$=Rs. 100.823395), November, 2014 (1\$=Rs. 101.787426) and December, 2013 (1\$=Rs. 106.970956) respectively.

10.22 Export of Services by Sectors (Detail) (Monthly)

Description	Rs. in Millions Dollars in Thousands									
	* December, 2014		** November, 2014		December, 2013		% Change in December, 2014 over			
							November, 2014		December, 2013	
	Rs	\$	Rs	\$	Rs	\$	Rs	\$	Rs	\$
Services	43,872.22	435,140.00	31,219.43	306,712.00	45,437.50	424,765.00	40.53	41.87	-3.44	2.44
1.Manufacturing services on physical inputs owned by others	0.00	0.00	0.00	0.00	0.00	0.00	0.00	0.00	0.00	0.00
1.1 Goods for processing in reporting economy	0.00	0.00	0.00	0.00	0.00	0.00	0.00	0.00	0.00	0.00
1.2 Goods for processing abroad	0.00	0.00	0.00	0.00	0.00	0.00	0.00	0.00	0.00	0.00
2.Maintenance and repair services n.i.e.	107.88	1,070.00	33.59	330.00	58.73	549.00	221.17	224.24	83.69	94.90
3. Transport	11,082.51	109,920.00	11,387.99	111,880.00	11,758.89	109,926.00	-2.68	-1.75	-5.75	-0.01
3.1 Sea transport	2,116.28	20,990.00	2,411.34	23,690.00	2,989.84	27,950.00	-12.24	-11.40	-29.22	-24.90
3.1.1 Passenger	0.00	0.00	0.00	0.00	0.00	0.00	0.00	0.00	0.00	0.00
3.1.2 Freight	106.87	1,060.00	107.89	1,060.00	286.04	2,674.00	-0.95	0.00	-62.64	-60.36
3.1.3 Other	2,009.41	19,930.00	2,303.45	22,630.00	2,703.80	25,276.00	-12.77	-11.93	-25.68	-21.15
3.2 Air transport	8,893.63	88,210.00	8,906.41	87,500.00	8,728.08	81,593.00	-0.14	0.81	1.90	8.11
3.1.1 Passenger	6,711.81	66,570.00	6,787.19	66,680.00	5,627.53	52,608.00	-1.11	-0.16	19.27	26.54
3.1.2 Freight	514.20	5,100.00	519.12	5,100.00	514.53	4,810.00	-0.95	0.00	-0.06	6.03
3.1.3 Other	1,667.62	16,540.00	1,600.10	15,720.00	2,586.02	24,175.00	4.22	5.22	-35.51	-31.58
3.3 Road transport	70.58	700.00	69.22	680.00	39.69	371.00	1.96	2.94	77.83	88.68
3.3.1 Passenger	0.00	0.00	0.00	0.00	0.00	0.00	0.00	0.00	0.00	0.00
3.3.2 Freight	70.58	700.00	69.22	680.00	39.69	371.00	1.96	2.94	77.83	88.68
3.3.3 Other	0.00	0.00	0.00	0.00	0.00	0.00	0.00	0.00	0.00	0.00
3.4 Rail transport	0.00	0.00	0.00	0.00	0.00	0.00	0.00	0.00	0.00	0.00
3.4.1 Passenger	0.00	0.00	0.00	0.00	0.00	0.00	0.00	0.00	0.00	0.00
3.4.2 Freight	0.00	0.00	0.00	0.00	0.00	0.00	0.00	0.00	0.00	0.00
3.4.3 Other	0.00	0.00	0.00	0.00	0.00	0.00	0.00	0.00	0.00	0.00
3.5 Postal and courier services	2.02	20.00	1.02	10.00	1.28	12.00	98.04	100.00	57.81	66.67
3.6 Electricity transmission	0.00	0.00	0.00	0.00	0.00	0.00	0.00	0.00	0.00	0.00
3.7 Other supporting and auxiliary transport service	0.00	0.00	0.00	0.00	0.00	0.00	0.00	0.00	0.00	0.00
4. Travel	2,861.36	28,380.00	1,795.53	17,640.00	2,893.88	27,053.00	59.36	60.88	-1.12	4.91
4.1 Business and services by border, seasonal, and other short-term workers	32.26	320.00	70.23	690.00	69.53	650.00	-54.07	-53.62	-53.60	-50.77
4.1.1 Business	0.00	0.00	0.00	0.00	0.00	0.00	0.00	0.00	0.00	0.00
4.1.2 Other	32.26	320.00	70.23	690.00	69.53	650.00	-54.07	-53.62	-53.60	-50.77
4.2 Personal expenditure	2,829.10	28,060.00	1,725.30	16,950.00	2,824.35	26,403.00	63.98	65.55	0.17	6.28
4.2.1 Personal expenditure	5.04	50.00	42.75	420.00	3.53	33.00	-88.21	-88.10	42.78	51.52
4.2.2 Education-related expenditure	66.54	660.00	83.47	820.00	97.34	910.00	-20.28	-19.51	-31.64	-27.47
4.2.3 Other	2,757.52	27,350.00	1,599.08	15,710.00	2,723.48	25,460.00	72.44	74.09	1.25	7.42
4.2.3.1 Religious travel	9.58	94.97	12.72	124.97	0.06	0.60	-24.69	-24.01	15866.67	15728.33
4.2.3.2 Other	2,747.94	27,255.03	1,586.36	15,585.03	2,723.42	25,459.40	73.22	74.88	0.90	7.05
5.Construction services	633.17	6,280.00	189.32	1,860.00	262.29	2,452.00	234.44	237.63	141.40	156.12
5.1 Construction abroad	633.17	6,280.00	189.32	1,860.00	262.29	2,452.00	234.44	237.63	141.40	156.12
5.2 Construction in the compiling economy	0.00	0.00	0.00	0.00	0.00	0.00	0.00	0.00	0.00	0.00
6. Insurance and Pension services	1,066.71	10,580.00	494.69	4,860.00	505.33	4,724.00	115.63	117.70	111.09	123.96
6.1 Direct Insurance	788.77	7,823.29	399.12	3,921.06	317.61	2,969.17	97.63	99.52	148.35	163.48
6.1.1 Life insurance	3.36	33.29	0.11	1.06	0.02	0.17	2954.55	3037.61	16700.00	19834.13
6.1.2 Freight insurance	5.04	50.00	1.02	10.00	4.17	39.00	394.12	400.00	20.86	28.21
6.1.3 Other direct insurance	780.37	7,740.00	397.99	3,910.00	313.42	2,930.00	96.08	97.95	148.99	164.16
6.2 Reinsurance	270.44	2,682.32	95.49	938.15	187.67	1,754.41	183.21	185.92	44.10	52.89
6.3 Auxiliary insurance services	7.50	74.39	0.08	0.79	0.05	0.42	9275.00	9268.89	14900.00	17527.73
6.4 Pension and standardized guarantee services	0.00	0.00	0.00	0.00	0.00	0.00	0.00	0.00	0.00	0.00

Contd.

10.22 Export of Services by Sectors (Detail) (Monthly)

Description	Rs. in Millions Dollars in Thousands									
	* December, 2014		** November, 2014		December, 2013		% Change in December, 2014 over			
							November, 2014		December, 2013	
	Rs	\$	Rs	\$	Rs	\$	Rs	\$	Rs	\$
7. Financial services	995.13	9,870.00	323.68	3,180.00	1,283.87	12,002.00	207.44	210.38	-22.49	-17.76
7.1 Explicitly charged and other financial services	995.13	9,870.00	323.68	3,180.00	1,283.87	12,002.00	207.44	210.38	-22.49	-17.76
7.2 Financial intermediation service charges indirectly measured (FISIM) services	0.00	0.00	0.00	0.00	0.00	0.00	0.00	0.00	0.00	0.00
9. Telecommunication, Computer and information services	47.39	470.00	29.52	290.00	77.45	724.00	60.54	62.07	-38.81	-35.08
9.1 Telecommunications services	7,750.28	76,870.00	6,106.21	59,990.00	9,007.48	84,205.00	26.92	28.14	-13.96	-8.71
9.1.1 Call centres services	3,618.55	35,890.00	3,364.07	33,050.00	5,624.75	52,582.00	7.56	8.59	-35.67	-31.74
9.1.1.1 Call centres services	462.18	4,584.08	343.82	3,377.83	301.80	2,821.32	34.42	35.71	53.14	62.48
9.1.1.2 Other call centres services	3,156.37	31,305.92	3,020.25	29,672.17	5,322.95	49,760.68	4.51	5.51	-40.70	-37.09
9.2 Computer services	4,101.49	40,680.00	2,735.02	26,870.00	3,366.47	31,471.00	49.96	51.40	21.83	29.26
9.2.1 Computer services	10.95	108.65	9.22	90.58	1.18	11.06	18.76	19.95	827.97	882.59
9.2.2 Maintenance & repairs of computer	978.55	9,705.60	628.32	6,172.88	677.82	6,336.50	55.74	57.23	44.37	53.17
9.2.3 Export / Import of Computer Software	1.36	13.48	3.00	29.51	2.85	26.69	-54.67	-54.32	-52.28	-49.48
9.2.4 Other Computer services	2,618.07	25,966.91	1,767.28	17,362.48	2,376.64	22,217.63	48.14	49.56	10.16	16.88
9.3 Information services	492.56	4,885.37	327.20	3,214.56	307.98	2,879.13	50.54	51.98	59.93	69.68
9.3.1 News agency services	30.24	300.00	7.12	70.00	16.26	152.00	324.72	328.57	85.98	97.37
9.3.1.1 News agency services	20.55	203.87	1.17	11.53	3.33	31.16	1656.41	1667.98	517.12	554.30
9.3.1.2 Other news agency services	9.69	96.13	5.95	58.47	12.93	120.84	62.86	64.42	-25.06	-20.45
10. Other business services	7,849.96	77,859.00	5,601.57	55,032.00	6,516.33	60,917.00	40.14	41.48	20.47	27.81
10.2 Professional and management consulting services	84.69	840.00	38.68	380.00	72.10	674.00	118.95	121.05	17.46	24.63
10.2.1 Legal, accounting, management consulting, and public relations	2,078.98	20,620.00	1,476.94	14,510.00	1,654.31	15,465.00	40.76	42.11	25.67	33.33
10.2.1.1 Legal services	1,839.02	18,240.00	1,298.81	12,760.00	1,312.10	12,266.00	41.59	42.95	40.16	48.70
10.2.1.2 Accounting, auditing, bookkeeping, and tax consulting management consulting and public relations services	99.82	990.00	62.09	610.00	112.32	1,050.00	60.77	62.30	-11.13	-5.71
10.2.1.3 research, and public opinion polling	79.65	790.00	95.68	940.00	56.69	530.00	-16.75	-15.96	40.50	49.06
10.2.1.4 research, and public opinion polling	1,659.55	16,460.00	1,141.04	11,210.00	1,143.09	10,686.00	45.44	46.83	45.18	54.03
10.3 Technical, trade-related and other business services	239.96	2,380.00	178.13	1,750.00	342.20	3,199.00	34.71	36.00	-29.88	-25.60
10.3.1 Architectural, engineering, scientific and	5,686.29	56,399.00	4,085.95	40,142.00	4,789.92	44,778.00	39.17	40.50	18.71	25.95
10.3.2 Waste treatment and de-pollution, agricultural and mining services	535.37	5,310.00	121.13	1,190.00	229.02	2,141.00	341.98	346.22	133.77	148.01
10.3.3 Trade-related services	3.02	30.00	19.34	190.00	1.28	12.00	-84.38	-84.21	135.94	150.00
10.3.4 Trade-related services n.i.e.	2.02	20.00	7.13	70.00	5.67	53.00	-71.67	-71.43	-64.37	-62.26
10.3.5 Trade-related services n.i.e.	57.74	573.00	45.41	446.00	17.46	163.00	27.15	28.48	230.70	251.53
11. Personal, cultural, and recreational services	5,088.14	50,466.00	3,892.94	38,246.00	4,536.49	42,409.00	30.70	31.95	12.16	19.00
11.1 Audiovisual and related services	82.77	821.00	89.58	880.00	130.62	1,221.00	-7.60	-6.70	-36.63	-32.76
11.1.1 Audiovisual services	62.61	621.00	83.47	820.00	28.78	269.00	-24.99	-24.27	117.55	130.86
11.1.2 Artistic related services	62.64	621.26	83.13	816.67	28.74	268.65	-24.65	-23.93	117.95	131.26
11.1.2.1 Artistic related services	-0.03	-0.26	0.34	3.33	0.04	0.36	-108.82	-107.71	-175.00	-172.39
11.2 Other personal, cultural, and recreational services	20.16	200.00	6.11	60.00	101.84	952.00	229.95	233.33	-80.20	-78.99
12. Government services, n.i.e.	11,395.06	113,020.00	5,167.75	50,770.00	12,942.63	120,992.00	120.50	122.61	-11.96	-6.59
12.1 Embassies and consulates	3,140.65	31,150.00	2,044.91	20,090.00	5,177.07	48,397.00	53.58	55.05	-39.34	-35.64
12.2 Military units and agencies	4,735.67	46,970.00	2.04	20.00	4,746.52	44,372.00	232040.69	234750.00	-0.23	5.86
12.3 Other	3,518.74	34,900.00	3,120.80	30,660.00	3,019.04	28,223.00	12.75	13.83	16.55	23.66

* Provisional ** Revised

Note: 1. The data are presented as per 6(EBOPS0.002010) classification aligned with MSITS0.00 2010 classification

10.23 Export of Services by Sectors (Detail) (Cumulative)

Description	Rs. in Millions Dollars in Thousands					
	* July - December, 2014		July - December, 2013		% Change in July - December, 2014 over July - December, 2013	
	Rs	\$	Rs	\$	Rs	\$
Services	285,262.74	2,822,282.00	254,662.22	2,427,935.00	12.02	16.24
1. Manufacturing services on physical inputs owned by others	0.00	0.00	0.00	0.00	0.00	0.00
1.1 Goods for processing in reporting economy	0.00	0.00	0.00	0.00	0.00	0.00
1.2 Goods for processing abroad	0.00	0.00	0.00	0.00	0.00	0.00
2. Maintenance and repair services n.i.e.	503.35	4,980.00	159.74	1,523.00	215.11	226.99
3. Transport	65,092.41	644,000.00	66,667.25	635,602.00	-2.36	1.32
3.1 Sea transport	13,671.43	135,260.00	11,761.24	112,131.00	16.24	20.63
3.1.1 Passenger	0.00	0.00	0.00	0.00	0.00	0.00
3.1.2 Freight	1,178.54	11,660.00	1,205.80	11,496.00	-2.26	1.43
3.1.3 Other	12,492.89	123,600.00	10,555.44	100,635.00	18.35	22.82
3.2 Air transport	51,207.71	506,630.00	54,740.29	521,891.00	-6.45	-2.92
3.1.1 Passenger	35,306.57	349,310.00	34,004.28	324,195.00	3.83	7.75
3.1.2 Freight	4,561.52	45,130.00	5,011.36	47,778.00	-8.98	-5.54
3.1.3 Other	11,339.62	112,190.00	15,724.65	149,918.00	-27.89	-25.17
3.3 Road transport	195.08	1,930.00	129.53	1,235.00	50.61	56.28
3.3.1 Passenger	0.00	0.00	0.00	0.00	0.00	0.00
3.3.2 Freight	195.08	1,930.00	128.17	1,222.00	52.20	57.94
3.3.3 Other	0.00	0.00	1.36	13.00	-100.00	-100.00
3.4 Rail transport	0.00	0.00	0.00	0.00	0.00	0.00
3.4.1 Passenger	0.00	0.00	0.00	0.00	0.00	0.00
3.4.2 Freight	0.00	0.00	0.00	0.00	0.00	0.00
3.4.3 Other	0.00	0.00	0.00	0.00	0.00	0.00
3.5 Postal and courier services	18.19	180.00	36.19	345.00	-49.74	-47.83
3.6 Electricity transmission	0.00	0.00	0.00	0.00	0.00	0.00
3.7 Other supporting and auxiliary transport service	0.00	0.00	0.00	0.00	0.00	0.00
4. Travel	13,962.53	138,140.00	14,899.70	142,053.00	-6.29	-2.75
4.1 Business	355.78	3,520.00	271.45	2,588.00	31.07	36.01
4.1.1 Acquisition of goods and services by border, seasonal, and other short-term workers	0.00	0.00	0.00	0.00	0.00	0.00
4.1.2 Other	355.78	3,520.00	271.45	2,588.00	31.07	36.01
4.2 Personal	13,606.75	134,620.00	14,628.25	139,465.00	-6.98	-3.47
4.2.1 Health-related expenditure	115.23	1,140.00	55.49	529.00	107.66	115.50
4.2.2 Other	275.94	2,730.00	212.71	2,028.00	29.73	34.62
4.2.3 Other	13,215.58	130,750.00	14,360.05	136,908.00	-7.97	-4.50
4.2.3.1 Religious travel	33.53	331.73	0.16	1.56	20856.25	21164.81
4.2.3.2 Other	13,182.05	130,418.27	14,359.89	136,906.44	-8.20	-4.74
5. Construction services	1,854.73	18,350.00	975.99	9,305.00	90.04	97.21
5.1 Construction abroad	1,854.73	18,350.00	975.99	9,305.00	90.04	97.21
5.2 Construction in the compiling economy	0.00	0.00	0.00	0.00	0.00	0.00
6. Insurance and Pension services	3,599.28	35,610.00	3,577.22	34,105.00	0.62	4.41
6.1 Direct Insurance	1,753.37	17,347.25	1,504.25	14,341.39	16.56	20.96
6.1.1 Life insurance	13.87	137.25	1.09	10.39	1172.48	1221.13
6.1.2 Freight insurance	29.31	290.00	25.91	247.00	13.12	17.41
6.1.3 Other direct insurance	1,710.19	16,920.00	1,477.25	14,084.00	15.77	20.14
6.2 Reinsurance	1,832.90	18,133.99	2,072.46	19,758.71	-11.56	-8.22
6.3 Auxiliary insurance services	13.01	128.76	0.51	4.91	2450.98	2524.99
6.4 Pension and standardized guarantee services	0.00	0.00	0.00	0.00	0.00	0.00

Contd.

10.23 Export of Services by Sectors (Detail) (Cumulative)

Description	Rs. in Millions Dollars in Thousands					
	* July - December, 2014		July - December, 2013		% Change in July - December, 2014 over July - December, 2013	
	Rs	\$	Rs	\$	Rs	\$
7. Financial services	3,127.27	30,940.00	4,337.34	41,352.00	-27.90	-25.18
7.1 Explicitly charged and other financial services	3,127.27	30,940.00	3,581.83	34,149.00	-12.69	-9.40
7.2 Financial intermediation service charges indirectly measured (FISIM)	0.00	0.00	755.51	7,203.00	-100.00	-100.00
8. Charges for the use of intellectual services	336.58	3,330.00	376.02	3,585.00	-10.49	-7.11
9. Telecommunication, Computer and information services	40,154.14	397,270.00	42,929.88	409,291.00	-6.47	-2.94
9.1 Telecommunications services	19,761.21	195,510.00	26,357.09	251,287.00	-25.03	-22.20
9.1.1 Call centres services	2,694.63	26,659.62	1,775.81	16,930.43	51.74	57.47
9.1.2 Other telecommunications services	17,066.58	168,850.38	24,581.28	234,356.57	-30.57	-27.95
9.2 Computer services	20,335.32	201,190.00	16,527.27	157,570.00	23.04	27.68
9.2.1 Computer services	27.35	270.60	98.99	943.74	-72.37	-71.33
9.2.2 Computer services	4,378.04	43,314.68	3,167.55	30,199.25	38.22	43.43
9.2.3 Maintenance & repairs of computer	45.07	445.86	24.91	237.46	80.93	87.76
9.2.4 Export / Import of Computer Software	13,352.51	132,104.76	11,466.04	109,316.59	16.45	20.85
9.2.5 Other Computer services	2,532.35	25,054.10	1,769.78	16,872.96	43.09	48.49
9.3 Information services	57.61	570.00	45.52	434.00	26.56	31.34
9.3.1 News agency services	31.31	309.80	19.04	181.53	64.44	70.66
9.3.2 Other information services	26.30	260.20	26.48	252.47	-0.68	3.06
10. Other business services	39,645.91	392,241.00	36,853.87	351,362.00	7.58	11.63
10.1 Business services	425.53	4,210.00	310.36	2,959.00	37.11	42.28
10.2 Professional and management consulting services	10,954.53	108,380.00	8,796.36	83,864.00	24.53	29.23
10.2.1 Legal, accounting, management consulting, and public relations	9,603.15	95,010.00	7,082.06	67,520.00	35.60	40.71
10.2.1.1 Legal services	632.73	6,260.00	590.73	5,632.00	7.11	11.15
10.2.1.2 Accounting, auditing, bookkeeping, and tax consulting services	350.73	3,470.00	317.50	3,027.00	10.47	14.63
10.2.1.3 Business and management consulting and public relations	8,619.69	85,280.00	6,173.83	58,861.00	39.62	44.88
10.2.2 Advertising, market research, and public opinion	1,351.38	13,370.00	1,714.30	16,344.00	-21.17	-18.20
10.3 Technical, trade-related and other business services	28,265.85	279,651.00	27,747.15	264,539.00	1.87	5.71
10.3.1 Engineering, scientific and other technical services	2,198.39	21,750.00	2,506.20	23,894.00	-12.28	-8.97
10.3.2 Waste treatment and depollution, agricultural and mining services	48.52	480.00	4.51	43.00	975.83	1016.28
10.3.3 Operating leasing	13.14	130.00	15.21	145.00	-13.61	-10.34
10.3.4 Trade-related services	304.06	3,008.00	256.92	2,449.00	18.35	22.83
10.3.5 n.i.e.	25,701.74	254,283.00	24,964.31	238,008.00	2.95	6.84
11. Personal, cultural, and recreational services	574.21	5,681.00	548.15	5,226.00	4.75	8.71
11.1 Audiovisual and related services	509.52	5,041.00	246.70	2,352.00	106.53	114.33
11.1.1 Audiovisual services	428.80	4,242.34	214.84	2,048.24	99.59	107.12
11.1.2 Artistic related services	80.72	798.66	31.86	303.77	153.36	162.92
11.2 Other personal, cultural, and recreational services	64.69	640.00	301.45	2,874.00	-78.54	-77.73
12. Government services, n.i.e.	116,412.33	1,151,740.00	83,337.06	794,531.00	39.69	44.96
12.1 Embassies and consulates	14,408.27	142,550.00	23,791.20	226,824.00	-39.44	-37.15
12.2 Military units and agencies	49,092.21	485,700.00	12,349.98	117,744.00	297.51	312.51
12.3 Other	52,911.85	523,490.00	47,195.88	449,963.00	12.11	16.34

* Provisional ** Revised

Note: 1. The data are presented as per 6(EBOPS0.002010) classification aligned with MSITS0.00 2010 classification

10.24 Import of Services by Sectors (Detail) (Monthly)

Description	Rs. in Millions Dollars in Thousands									
	* December, 2014		** November, 2014		December, 2013		% Change in December, 2014 over			
							November, 2014		December, 2013	
	Rs	\$	Rs	\$	Rs	\$	Rs	\$	Rs	\$
Services	64,054.20	635,311.00	59,216.19	581,763.00	66,777.16	624,255.00	8.17	9.20	-4.08	1.77
1.Manufacturing services on physical inputs owned by others	0.00	0.00	0.00	0.00	0.00	0.00	0.00	0.00	0.00	0.00
1.1 Goods for processing in reporting economy	0.00	0.00	0.00	0.00	0.00	0.00	0.00	0.00	0.00	0.00
1.2 Goods for processing abroad	0.00	0.00	0.00	0.00	0.00	0.00	0.00	0.00	0.00	0.00
2.Maintenance and repair services n.i.e.	502.10	4,980.00	506.90	4,980.00	648.67	6,064.00	-0.95	0.00	-22.60	-17.88
3. Transport	26,795.93	265,771.00	26,477.97	260,130.00	34,265.37	320,324.00	1.20	2.17	-21.80	-17.03
3.1 Sea transport	21,171.90	209,990.00	19,392.55	190,520.00	23,167.99	216,582.00	9.18	10.22	-8.62	-3.04
3.1.1 Passenger	0.00	0.00	0.00	0.00	0.00	0.00	0.00	0.00	0.00	0.00
3.1.2 Freight	19,724.08	195,630.00	18,284.08	179,630.00	21,978.47	205,462.00	7.88	8.91	-10.26	-4.79
3.1.3 Other	1,447.82	14,360.00	1,108.47	10,890.00	1,189.52	11,120.00	30.61	31.86	21.71	29.14
3.2 Air transport	5,165.18	51,230.00	6,680.31	65,630.00	10,726.95	100,279.00	-22.68	-21.94	-51.85	-48.91
3.2.1 Passenger	1,710.97	16,970.00	3,568.67	35,060.00	5,309.08	49,631.00	-52.06	-51.60	-67.77	-65.81
3.2.2 Freight	2,246.35	22,280.00	1,890.19	18,570.00	2,358.50	22,048.00	18.84	19.98	-4.76	1.05
3.2.3 Other	1,207.86	11,980.00	1,221.45	12,000.00	3,059.37	28,600.00	-1.11	-0.17	-60.52	-58.11
3.3 Road transport	193.38	1,918.00	207.85	2,042.00	188.05	1,758.00	-6.96	-6.07	2.83	9.10
3.3.1 Passenger	0.00	0.00	0.00	0.00	0.00	0.00	0.00	0.00	0.00	0.00
3.3.2 Freight	193.38	1,918.00	190.55	1,872.00	179.28	1,676.00	1.49	2.46	7.86	14.44
3.3.3 Other	0.00	0.00	17.30	170.00	8.77	82.00	-100.00	-100.00	-100.00	-100.00
3.4 Rail transport	104.15	1,033.00	102.60	1,008.00	96.59	903.00	1.51	2.48	7.83	14.40
3.4.1 Passenger	104.15	1,033.00	102.60	1,008.00	96.59	903.00	1.51	2.48	7.83	14.40
3.4.2 Freight	0.00	0.00	0.00	0.00	0.00	0.00	0.00	0.00	0.00	0.00
3.4.3 Other	0.00	0.00	0.00	0.00	0.00	0.00	0.00	0.00	0.00	0.00
3.5 Postal and courier services	161.32	1,600.00	94.66	930.00	85.79	802.00	70.42	72.04	88.04	99.50
3.6 Electricity transmission	0.00	0.00	0.00	0.00	0.00	0.00	0.00	0.00	0.00	0.00
3.7 Other supporting and auxiliary transport service	0.00	0.00	0.00	0.00	0.00	0.00	0.00	0.00	0.00	0.00
4. Travel	10,935.30	108,460.00	9,927.34	97,530.00	6,730.40	62,918.00	10.15	11.21	62.48	72.38
4.1 Business and services by border, seasonal, and other short-term workers	250.04	2,480.00	174.06	1,710.00	168.59	1,576.00	43.65	45.03	48.31	57.36
4.1.1 Business	0.00	0.00	0.00	0.00	0.00	0.00	0.00	0.00	0.00	0.00
4.1.2 Other	250.04	2,480.00	174.06	1,710.00	168.59	1,576.00	43.65	45.03	48.31	57.36
4.2 Personal expenditure	10,685.26	105,980.00	9,753.28	95,820.00	6,561.81	61,342.00	9.56	10.60	62.84	72.77
4.2.1 Personal	17.14	170.00	14.25	140.00	15.40	144.00	20.28	21.43	11.30	18.06
4.2.2 Education-related expenditure	1,311.71	13,010.00	1,361.92	13,380.00	1,179.46	11,026.00	-3.69	-2.77	11.21	17.99
4.2.3 Other	9,356.41	92,800.00	8,377.11	82,300.00	5,366.95	50,172.00	11.69	12.76	74.33	84.96
4.2.3.1 Religious travel	0.00	0.00	0.00	0.00	0.00	0.00	0.00	0.00	0.00	0.00
4.2.3.2 Other	9,356.41	92,800.00	8,377.11	82,300.00	5,366.95	50,172.00	11.69	12.76	74.33	84.96
5.Construction services	31.26	310.00	1.02	10.00	6.10	57.00	2964.71	3000.00	412.46	443.86
5.1 Construction abroad	0.00	0.00	0.00	0.00	0.00	0.00	0.00	0.00	0.00	0.00
5.2 Construction in the compiling economy	31.26	310.00	1.02	10.00	6.10	57.00	2964.71	3000.00	412.46	443.86
6. Insurance and Pension services	2,620.40	25,990.00	2,341.42	23,003.00	1,683.19	15,735.00	11.91	12.99	55.68	65.17
6.1 Direct Insurance	703.15	6,974.09	1,439.26	14,139.83	570.69	5,335.01	-51.15	-50.68	23.21	30.72
6.1.1 Life insurance	0.01	0.09	-0.02	-0.18	0.00	0.01	-150.00	-150.29	0.00	1157.14
6.1.2 Freight insurance	561.99	5,574.00	445.83	4,380.00	512.71	4,793.00	26.05	27.26	9.61	16.29
6.1.3 Other direct insurance	141.15	1,400.00	993.45	9,760.00	57.98	542.00	-85.79	-85.66	143.45	158.30
6.2 Reinsurance	1,894.47	18,790.02	902.13	8,862.91	1,100.09	10,283.96	110.00	112.01	72.21	82.71
6.3 Auxiliary insurance services	22.78	225.90	0.03	0.27	12.41	116.03	75833.33	85143.77	83.56	94.69
6.4 Pension and standardized guarantee services	0.00	0.00	0.00	0.00	0.00	0.00	0.00	0.00	0.00	0.00

Contd.

10.24 Import of Services by Sectors (Detail) (Monthly)

Description	Rs. in Millions Dollars in Thousands									
	* December, 2014		** November, 2014		December, 2013		% Change in December, 2014 over			
							November, 2014		December, 2013	
	Rs	\$	Rs	\$	Rs	\$	Rs	\$	Rs	\$
7. Financial services	1,288.52	12,780.00	842.80	8,280.00	2,793.55	26,115.00	52.89	54.35	-53.88	-51.06
7.1 Explicitly charged and other financial services	1,288.52	12,780.00	842.80	8,280.00	2,793.55	26,115.00	52.89	54.35	-53.88	-51.06
7.2 Financial intermediation service charges indirectly measured (FISIM)	0.00	0.00	0.00	0.00	0.00	0.00	0.00	0.00	0.00	0.00
services	1,103.01	10,940.00	926.27	9,100.00	524.91	4,907.00	19.08	20.22	110.13	122.95
9. Telecommunication, Computer and information services	4,135.78	41,020.00	4,010.42	39,400.00	2,872.17	26,850.00	3.13	4.11	43.99	52.77
9.1 Telecommunications services	2,412.70	23,930.00	2,993.57	29,410.00	1,266.22	11,837.00	-19.40	-18.63	90.54	102.16
9.1.1 Call centres services	0.00	0.00	1.77	17.40	0.00	0.00	-100.00	-100.00	0.00	0.00
services	2,412.70	23,930.00	2,991.80	29,392.60	1,266.22	11,837.00	-19.36	-18.58	90.54	102.16
9.2 Computer services	1,610.15	15,970.00	947.64	9,310.00	1,365.37	12,764.00	69.91	71.54	17.93	25.12
services	19.19	190.35	2.07	20.38	11.52	107.70	827.05	834.23	66.58	76.74
services	1,215.81	12,058.85	716.62	7,040.33	960.80	8,981.87	69.66	71.28	26.54	34.26
9.2.3 Maintenance & repairs of computer	94.52	937.45	77.71	763.47	68.30	638.52	21.63	22.79	38.39	46.82
9.2.4 Export / Import of Computer Software	150.50	1,492.69	102.15	1,003.55	139.61	1,305.15	47.33	48.74	7.80	14.37
9.2.5 Other Computer services	130.13	1,290.66	49.09	482.27	185.14	1,730.75	165.08	167.62	-29.71	-25.43
9.3 Information services	112.93	1,120.00	69.21	680.00	240.58	2,249.00	63.17	64.71	-53.06	-50.20
9.3.1 News agency services	70.62	700.40	31.91	313.50	110.00	1,028.28	121.31	123.41	-35.80	-31.89
services	42.31	419.60	37.30	366.50	130.58	1,220.72	13.43	14.49	-67.60	-65.63
10. Other business services	11,989.92	118,920.00	10,872.94	106,820.00	14,139.63	132,182.00	10.27	11.33	-15.20	-10.03
services	18.15	180.00	13.23	130.00	25.46	238.00	37.19	38.46	-28.71	-24.37
10.2 Professional and management consulting services	751.13	7,450.00	2,404.22	23,620.00	634.23	5,929.00	-68.76	-68.46	18.43	25.65
10.2.1 Legal, accounting, management consulting, and public relations	536.38	5,320.00	2,156.88	21,190.00	217.25	2,031.00	-75.13	-74.89	146.90	161.94
10.2.1.1 Legal services auditing, bookkeeping, and tax consulting services	299.45	2,970.00	303.33	2,980.00	44.71	418.00	-1.28	-0.34	569.76	610.53
management consulting and public relations services	5.04	50.00	2.04	20.00	0.21	2.00	147.06	150.00	2300.00	2400.00
research, and public opinion polling	231.89	2,300.00	1,851.51	18,190.00	172.33	1,611.00	-87.48	-87.36	34.56	42.77
10.2.1.1.1 Legal services	214.75	2,130.00	247.34	2,430.00	416.97	3,898.00	-13.18	-12.35	-48.50	-45.36
10.3 Technical, trade-related and other business services	11,220.64	111,290.00	8,455.49	83,070.00	13,479.94	126,015.00	32.70	33.97	-16.76	-11.69
10.3.1 Architectural, engineering, scientific and	1,703.92	16,900.00	847.89	8,330.00	2,678.12	25,036.00	100.96	102.88	-36.38	-32.50
10.3.2 Waste treatment and de-pollution, agricultural and mining services	0.00	0.00	0.00	0.00	0.00	0.00	0.00	0.00	0.00	0.00
services	1,139.30	11,300.00	954.77	9,380.00	634.77	5,934.00	19.33	20.47	79.48	90.43
10.3.4 Trade-related services	113.39	1,124.59	12.99	127.59	5.56	51.99	772.90	781.43	1939.39	2063.22
services n.i.e.	8,264.03	81,965.41	6,639.84	65,232.41	10,161.49	94,993.01	24.46	25.65	-18.67	-13.71
11. Personal, cultural, and recreational services	93.76	930.00	72.27	710.00	12.51	117.00	29.74	30.99	649.48	694.87
services	44.36	440.00	66.16	650.00	6.63	62.00	-32.95	-32.31	569.08	609.68
11.1.1 Audiovisual services	43.97	436.09	66.01	648.49	6.60	61.72	-33.39	-32.75	566.21	606.53
11.1.2 Artistic related services	0.39	3.91	0.15	1.51	0.03	0.28	160.00	158.64	1200.00	1310.83
11.2 Other personal, cultural, and recreational services	49.40	490.00	6.11	60.00	5.88	55.00	708.51	716.67	740.14	790.91
12. Government services, n.i.e.	4,558.22	45,210.00	3,236.84	31,800.00	3,100.66	28,986.00	40.82	42.17	47.01	55.97
12.1 Embassies and consulates	695.68	6,900.00	811.25	7,970.00	1,690.03	15,799.00	-14.25	-13.43	-58.84	-56.33
12.2 Military units and agencies	16.13	160.00	0.00	0.00	60.76	568.00	100.00	100.00	-73.45	-71.83
12.3 Other	3,846.41	38,150.00	2,425.59	23,830.00	1,349.87	12,619.00	58.58	60.09	184.95	202.32

* Provisional ** Revised

Note: 1. The data are presented as per 6(EBOPS0.002010) classification aligned with MSITS0.00 2010 classification

10.25 Import of Services by Sectors (Detail) (Cumulative)

Description	Rs. in Millions Dollars in Thousands					
	* July - December, 2014		July - December, 2013		% Change in July - December, 2014 over July - December, 2013	
	Rs	\$	Rs	\$	Rs	\$
Services	406,038.71	4,017,195.00	412,714.12	3,934,794.00	-1.62	2.09
1.Manufacturing services on physical inputs owned by others	0.00	0.00	0.00	0.00	0.00	0.00
1.1 Goods for processing in reporting economy	0.00	0.00	0.00	0.00	0.00	0.00
1.2 Goods for processing abroad	0.00	0.00	0.00	0.00	0.00	0.00
2.Maintenance and repair services n.i.e.	3,121.20	30,880.00	5,515.34	52,583.00	-43.41	-41.27
3. Transport	197,794.13	1,956,901.00	196,596.36	1,874,339.00	0.61	4.40
3.1 Sea transport	137,881.71	1,364,150.00	131,167.62	1,250,545.00	5.12	9.08
3.1.1 Passenger	0.00	0.00	0.00	0.00	0.00	0.00
3.1.2 Freight	129,962.47	1,285,800.00	125,552.00	1,197,006.00	3.51	7.42
3.1.3 Other	7,919.24	78,350.00	5,615.62	53,539.00	41.02	46.34
3.2 Air transport	57,178.24	565,700.00	63,236.04	602,889.00	-9.58	-6.17
3.1.1 Passenger	31,873.05	315,340.00	37,854.42	360,902.00	-15.80	-12.62
3.1.2 Freight	14,406.25	142,530.00	12,976.05	123,713.00	11.02	15.21
3.1.3 Other	10,898.94	107,830.00	12,405.57	118,274.00	-12.14	-8.83
3.3 Road transport	1,353.50	13,391.00	1,184.30	11,291.00	14.29	18.60
3.3.1 Passenger	0.00	0.00	0.00	0.00	0.00	0.00
3.3.2 Freight	1,285.78	12,721.00	1,061.58	10,121.00	21.12	25.69
3.3.3 Other	67.72	670.00	122.72	1,170.00	-44.82	-42.74
3.4 Rail transport	692.36	6,850.00	571.75	5,451.00	21.09	25.67
3.4.1 Passenger	692.36	6,850.00	571.75	5,451.00	21.09	25.67
3.4.2 Freight	0.00	0.00	0.00	0.00	0.00	0.00
3.4.3 Other	0.00	0.00	0.00	0.00	0.00	0.00
3.5 Postal and courier services	688.32	6,810.00	436.65	4,163.00	57.64	63.58
3.6 Electricity transmission	0.00	0.00	0.00	0.00	0.00	0.00
3.7 Other supporting and auxiliary transport service	0.00	0.00	0.00	0.00	0.00	0.00
4. Travel	60,970.57	603,220.00	55,979.55	533,706.00	8.92	13.02
4.1 Business	1,128.00	11,160.00	1,708.95	16,293.00	-33.99	-31.50
4.1.1 Acquisition of goods and services by border, seasonal, and other short-term workers	0.00	0.00	0.00	0.00	0.00	0.00
4.1.2 Other	1,128.00	11,160.00	1,708.95	16,293.00	-33.99	-31.50
4.2 Personal	59,842.57	592,060.00	54,270.60	517,413.00	10.27	14.43
4.2.1 Health-related expenditure	78.84	780.00	71.85	685.00	9.73	13.87
4.2.2 Other	8,822.85	87,290.00	6,382.77	60,853.00	38.23	43.44
4.2.3 Other	50,940.88	503,990.00	47,815.98	455,875.00	6.54	10.55
4.2.3.1 Religious travel	2,001.56	19,802.66	0.63	6.00	317607.94	329944.27
4.2.3.2 Other	48,939.32	484,187.34	47,815.35	455,869.00	2.35	6.21
5.Construction services	421.48	4,170.00	922.91	8,799.00	-54.33	-52.61
5.1 Construction abroad	0.00	0.00	0.00	0.00	0.00	0.00
5.2 Construction in the compiling economy	421.48	4,170.00	922.91	8,799.00	-54.33	-52.61
6. Insurance and Pension services	14,600.61	144,453.00	12,481.19	118,995.00	16.98	21.39
6.1 Direct Insurance	5,542.78	54,838.22	5,494.39	52,383.20	0.88	4.69
6.1.1 Life insurance	0.02	0.22	5.79	55.20	-99.65	-99.60
6.1.2 Freight insurance	3,459.30	34,225.00	3,267.90	31,156.00	5.86	9.85
6.1.3 Other direct insurance	2,083.46	20,613.00	2,220.70	21,172.00	-6.18	-2.64
6.2 Reinsurance	8,489.73	83,994.19	6,387.81	60,901.04	32.91	37.92
6.3 Auxiliary insurance services	568.10	5,620.59	598.99	5,710.77	-5.16	-1.58
6.4 Pension and standardized guarantee services	0.00	0.00	0.00	0.00	0.00	0.00

Contd.

10.25 Import of Services by Sectors (Detail) (Cumulative)

Description	Rs. in Millions Dollars in Thousands					
	* July - December, 2014		July - December, 2013		% Change in July - December, 2014 over July - December, 2013	
	Rs	\$	Rs	\$	Rs	\$
7. Financial services	11,122.31	110,040.00	12,620.38	120,322.00	-11.87	-8.55
7.1 Explicitly charged and other financial services	11,122.31	110,040.00	12,090.59	115,271.00	-8.01	-4.54
7.2 Financial intermediation service charges indirectly measured (FISIM)	0.00	0.00	529.79	5,051.00	-100.00	-100.00
8. Charges for the use of intellectual services	6,207.03	61,410.00	6,107.23	58,226.00	1.63	5.47
8.1 Telecommunication, computer and information services	20,214.03	199,990.00	18,724.56	178,519.00	7.95	12.03
9.1 Telecommunications services	11,370.96	112,500.00	10,548.52	100,569.00	7.80	11.86
9.1.1 Call centres services	1.93	19.12	0.00	0.00	100.00	100.00
	11,369.03	112,480.88	10,548.52	100,569.00	7.78	11.84
9.2 Computer services	7,636.23	75,550.00	7,216.42	68,801.00	5.82	9.81
	23.70	234.49	118.59	1,130.66	-80.02	-79.26
9.2.3 maintenance & repairs of computer	5,660.93	56,007.11	5,372.55	51,221.64	5.37	9.34
9.2.4 Export / import of Computer Software	400.70	3,964.36	351.06	3,346.95	14.14	18.45
9.2.5 Other Computer services	587.48	5,812.34	753.47	7,183.56	-22.03	-19.09
9.3 Information services	963.42	9,531.70	620.75	5,918.19	55.20	61.06
9.3.1 News agency services	1,206.84	11,940.00	959.62	9,149.00	25.76	30.51
9.3.2 Other information services	944.85	9,347.99	504.47	4,809.61	87.30	94.36
	261.99	2,592.02	455.15	4,339.39	-42.44	-40.27
10. Other business services	66,660.09	659,510.00	78,146.46	745,044.00	-14.70	-11.48
10.1 services	55.59	550.00	72.16	688.00	-22.96	-20.06
10.2 Professional and management consulting services	6,401.09	63,330.00	3,173.40	30,255.00	101.71	109.32
10.2.1 Legal, accounting, management consulting, and public relations	5,464.13	54,060.00	1,179.36	11,244.00	363.31	380.79
10.2.1.1 Legal services	4,244.15	41,990.00	1,025.60	9,778.00	313.82	329.43
10.2.1.2 Accounting, auditing, bookkeeping, and tax consulting services	1,074.43	10,630.00	148.10	1,412.00	625.48	652.83
10.2.1.3 Business and management consulting and public relations	145.55	1,440.00	5.66	54.00	2471.55	2566.67
10.2.2 Advertising, market research, and public opinion	3,024.17	29,920.00	871.83	8,312.00	246.88	259.96
10.3 Technical, trade-related and other business services	60,203.41	595,630.00	74,900.90	714,101.00	-19.62	-16.59
10.3.1 engineering, scientific and other technical services	6,952.96	68,790.00	21,280.49	202,887.00	-67.33	-66.09
10.3.2 Waste treatment and de-pollution, agricultural and mining services	9.10	90.00	172.33	1,643.00	-94.72	-94.52
10.3.3 services	6,123.13	60,580.00	5,078.28	48,416.00	20.57	25.12
10.3.4 Trade-related services	270.77	2,678.86	43.39	413.65	524.04	547.62
n.i.e.	46,847.45	463,491.15	48,326.41	460,741.35	-3.06	0.60
11. Personal, cultural, and recreational services	460.00	4,551.00	226.98	2,164.00	102.66	110.30
11.1 Audiovisual and related services	356.70	3,529.00	129.54	1,235.00	175.36	185.75
11.1.1 Audiovisual services	315.99	3,126.25	87.02	829.64	263.12	276.82
11.1.2 Artistic related services	40.71	402.75	42.52	405.36	-4.26	-0.64
11.2 Other personal, cultural, and recreational services	103.30	1,022.00	97.44	929.00	6.01	10.01
12. Government services, n.i.e.	24,467.26	242,070.00	25,393.16	242,097.00	-3.65	-0.01
12.1 Embassies and consulates	6,996.42	69,220.00	10,091.62	96,213.00	-30.67	-28.06
12.2 Military units and agencies	135.44	1,340.00	185.55	1,769.00	-27.01	-24.25
12.3 Other	17,335.40	171,510.00	15,115.99	144,115.00	14.68	19.01

* Provisional ** Revised

Note: 1. The data are presented as per 6(EBOPS0.002010) classification aligned with MSITS0.00 2010 classification

REGIONAL AND FIELD OFFICES OF PAKISTAN BUREAU OF STATISTICS

PUNJAB

Chief Statistical Officer,
Regional Office,
Pakistan Bureau of Statistics,
Gul Plaza, (1st & 2nd Floor),
I.J. Principal Road,
Near Pindora Chungi,
Rawalpindi
Phone: 051- 4411528)
Fax 051 - 4410474

Statistical Officer (I/C),
Regional Office,
Pakistan Bureau of Statistics,
USAID Building,
Gurumangat Road,
Gulberg-III,
Lahore.
Phone & Fax:042-99263266
Email:lhrfbs@lhr.comsats.net.pk

Statistical Officer (I/C),
Regional Office,
Pakistan Bureau of Statistics,
House # 20, Block-T,
New Multan Colony, Rahim Chowk,
Masoom Shah Road,
Multan.
Phone & Fax:061-9220177
E-mail:muxfbs@brain.net.pk

Chief Statistical Officer,
Regional Office,
Pakistan Bureau of Statistics,
51-A, Satellite Town,
Gujranwala.
Phone & Fax: 055-9200418

Chief Statistical Officer,
Regional Office,
Pakistan Bureau of Statistics,
House # 04, Rehman Town,
Satyana Road,
Faisalabad.
Phone & Fax: 041-9220049
E-mail:fsdfbs@fsd.comsats.net.pk

Chief Statistical Officer,
Regional Office,
Pakistan Bureau of Statistics,
House # 100/27-C, Zaidi Road,
Satellite Town,
Sargodha
Phone & Fax:048-3220004

Chief Statistical Officer,
Regional Office,
Pakistan Bureau of Statistics,
House # 25/B.K.,
Satellite Town,
Bahawalpur.
Phone & Fax: 062-9250026

Statistical Officer(I/C),
Field Office,
Pakistan Bureau of Statistics,
Capital Road,
Near Masjid Abdur Rashid
Jinnah Town,
Sialkot.
Phone & Fax: 052 - 4262644
E-mail:sktfbs@skt.comsats.net.pk

Statistical Officer(I/C),
Field Office,
Pakistan Bureau of Statistics,
Building # 09-D-3(X)
Amar Colony,
Jhang Saddar.
Phone & Fax: 047-9200194

Statistical Officer(I/C),
Field Office.
Pakistan Bureau of Statistics,
House at Khasra #51/11/1/3/2
(G.F), Chak#9/W.B.(Behind
Cooperative Workshop),
Burawala Road,
Vehari.
Phone & Fax: 067-3364219

Statistical Officer (I/C),
Field Office,
Pakistan Bureau of Statistics,
House # 213/ D,
Mohallah Mir Abdullah Khan Rokri,
Mianwali.
Phone: 045-9231626
Fax: 045-9233700

Statistical Officer (I/C),
Field Office,
Pakistan Bureau of Statistics
House # H 224-c, Ground Floor
Street # 4, Khyaban-e-Sarwar,
Dera Ghazi Khan.
Phone: 064-2401850

Statistical Officer(I/C),
Field Office,
Pakistan Bureau of Statistics,
House # 7, (G.F.), Street #1,
Azam Town, Mud Darbari,
Rahim Yar Khan.
Phone & Fax: 068-5871754

Statistical Officer (I/C),
Field Office,
Pakistan Bureau of Statistics,
House # 43 B-7, Gulistan Colony,
Near Govt. Girls College
Sahiwal.
Phone: 040-9200242

Statistical Officer(I/C),
Field Office,
Pakistan Bureau of Statistics,
Building # 192, Khan Baba Road,
Bahawalnagar.
Phone & Fax: 063-9240049

SINDH:

Chief Statistical Officer,
Regional Office,
Pakistan Bureau of Statistics,
1-B, S.M.C.H. Society
Karachi.
Phone & Fax: 021- 34557933
Email:khifbs@khi.comsats.net.pk

Chief Statistical Officer,
Regional Office,
Pakistan Bureau of Statistics,
Bungalow # A-46, G.O.R. Colony,
Unit # 1, Latifabad,
Hyderabad.
Fax & Phone: 022-9200641

Chief Statistical Officer,
Regional Office,
Pakistan Bureau of Statistics,
Bungalow # 10-A,
Professor Housing Society,
Shikarpur Road,
Sukkur.
Phone & Fax: 071-5807132

Chief Statistical Officer,
Regional Office,
Pakistan Bureau of Statistics,
Building # 45/17, Ward "C",
Near Shah Latif Market,
Lohari Mohallah,
Larkana.
(Phone: 074-9410010)
Fax:074-4054438

Statistical Officer(I/C),
Field Office,
Pakistan Bureau of Statistics,
House # 180,
Um-e-Hain, Near satari
Cotton Factory, Ring Road
Mirpur Khas.
Phone & Fax: -0233-923096

Statistical Officer(I/C),
Field Office,
Pakistan Bureau of Statistics,
House # 68, Mubariak Colony,
Jam sahib Road,
Nawabshah.
Phone & Fax: 0244-9370311

Statistical Officer(I/C),
Field Office,
Pakistan Bureau of Statistics,
House # 199 Marakhpur,
Opp. DHO Office,
Sehwan Road, Dadu Town,
Dadu.
Phone & Fax: 025-9200345

Statistical Officer(I/C),
Field Office,
Pakistan Bureau of Statistics,
House # 292-I, 1st Family line,
Shah Abdul Latif Road,
Near Rifil Naka,
Jacobabad.
Phone : 0722-653403

KHYBER PAKHTOON KHWA

Chief Statistical Officer,
Regional Office,
Pakistan Bureau of Statistics,
State Life Insurance Building,
2nd Floor, 34-The Mall,
Peshawar Cantt.
Phone: 091-9213097
Fax – 091-9213098
E-mail:pshfbs@pes.comsats.net.pk

Chief Statistical Officer,
Regional Office,
Pakistan Bureau of Statistics,
Building #558-D,
Mohallah Ghazni Khel,
Bannu.
Phone & Fax: 0928-9270191

Statistical Officer (I/C),
Regional Office,
Pakistan Bureau of Statistics,
Shams-ur-Rehman Building,
Near Nadra Office, Rahimabad,
G.T. Road,
Mingora/Swat.
Phone: 0946-9240283

Chief Statistical Officer,
Regional Office,
Pakistan Bureau of Statistics,
Bungalow # 896, Mansehra Road,
Post office Jhangi,
Abbottabad.
Phone & Fax: 0992-9310231

Chief Statistical Officer,
Regional Office,
Pakistan Bureau of Statistics,
House # A-3,
Shah Jhan Sheed Town,
Near Coach Adda of Bannu
Dera Ismail Khan.
Phone:0966-9280279

BALOCHISTAN:

Chief Statistical Officer,
Regional Office,
Pakistan Bureau of Statistics,
Chandio House No.2,
Arbab Karam Khan Road,
Near Elementary College,
Quetta.
Phone: 081-9239804
Fax:081-2471126

Statistical Officer(I/C),
Field Office,
Pakistan Bureau of Statistics,
Dak Khana Road, Near Civil Hospital,
Singani Sar,
Turbat.
Phone: 0852-412267
Fax:0852-413383

Statistical Officer (I/C),
Field Office,
Pakistan Bureau of Statistics,
Haroon Market,
Opp:Girls High School,
Hospital Road,
Khuzdar.
Phone & Fax: 0848-412760

Statistical Officer (I/C),
Field Office,
Pakistan Bureau of Statistics,
Building # 2-II/E,
Hazara Mohallah,
Loralai.
Phone & Fax: 0824-660560

NORTHERN AREAS:

Statistical Officer (I/C),
Field Office,
Pakistan Bureau of Statistics,
Madina Supper Market,
Near Taj Hotel,
Gilgit.
Phone & Fax: 05811-920762

AZAD KASHMIR:

Chief Statistical officer,
Regional Office,
Pakistan Bureau of Statistics,
Street # 13, D-38,
Upper Chattar Housing Scheme
Muzaffarabad.
Phone & Fax: 05822-921113

SYMBOLS, ABBREVIATIONS AND CONVERSION

<p>E Estimated P/* Provisional, Preliminary R/r Revised - Nil .. Negligible ... Not available % Percentage Admn Administration ALOOCHA A kind of fruit ARVI A type of root vegetable AV. Average BABUL A kind of fire wood BBLs. Barrels BIRYANI A dish of rice prepared BOT. Bottle CAP. Capsule CFT. Cubic feet CH. Charge CHAPATI A kind of bread CIG. Cigarette Comm. Communication CRT. Carton / Crate CUM./CM. Cubic meter DESI. Indigenous Distt. Distribution DOZ Dozen ENG. English EX. Exercise GLS. Glass GM. Gram H.OP. Hand operated HP. Horse power INJ. Injection KHADDI Hand-loom KIKAR A kind of fire wood KG. Kilogram KM. Kilometer KORMA A variety of meat curry KWH. Kilowatt / hour LB. Pound</p>	<p>LTR. Litre LUNGI A kind of cloth MALTA & MOSAMBI A variety of Orange MED. Medium MG. Milligram MMCFT. Million cubic feet MN. Million M/o. Ministry of MTR. Meter MT. Metric Ton ML. Milliliter NES. Not else where specified NO. Number NR. Not reported N.S. Not specified PKT. Packet PC. Piece QLTY. Quality QTY. Quantity RASGULLA A form of sweetmeat R.P.M. Revolution per minute RS. Rupees SAMOSA A form of patty SHAL. Shalwar SHEESHAM A variety of sup. Qty. Wood. Sq. Square SQM. Square meter SUP. Superior STND. Standard SQFT. Square feet SYN. Synthetic THNO. Thousand number TAB. Table TANDOORI Oven-Baked TKT. Ticket TL. Tube light TOTA. Broken rice UNI. Uniform Urd. Urdu VEG. Vegetable W. Watt</p>	<p>One Metric Ton 2004 Lbs. 1000 Kgs One Ton 1.0160 M.Tons (2240 Lbs.) 27.22 Maunds 1016.04 Kgs. 1.0610 M. Tons 20 Hundred weight One Pound 0.4536 Kg. 16 Oz. 0.4861 Seer One Ounce 28.35 Gms. One Kilogram 2.2046 Lbs. 0.0197 Hundred weight 0.0268 Maund 1.0717 Seers One Hundred weight (112 Lbs.) 50.8932 Kgs. 1.3610 Maunds One Gram 0.0857 Tola One Tonne 0.9842 Long Ton 1.1023 Short Ton One Bale (Cotton) 170.0971 Kilograms (375 Lbs.) 4.5571 Maunds</p>
LIQUID		
<p>One Imperial (Gallon) 4.5435 Ltrs. One Litre 0.2199 Imperial Gallon</p>		
LENGTH		
<p>One Mile 1.6093 Kms. 1760 Yards One Yard 0.9144 Meter One Foot 0.3048 Meter One Kilometer 0.6214 mile One Meter 1.0936 Yards One Square Mile 2.5899 Sq. Kilometer 640 Acres 258.9984 Hectares One Acre .4074 Hectare 4840 Sq. Yards. One Square Kilometer 0.3861 Sq. Mile 100 Hectares One Hectare 2.4711 Acres One Square Yards 0.8361 Sq. meter. One Cubic Meter 35.3147 Cubic feet</p>		

SELECTED PUBLICATIONS OF PAKISTAN BUREAU OF STATISTICS

01. **Monthly Bulletin of Statistics**
 02. **Review of Foreign Trade**
 03. **Pakistan Statistical Pocket Book**
 04. **Pakistan Statistical Yearbook**
 05. **Foreign Trade Statistics of Pakistan Imports (two volumes)**
 06. **Foreign Trade Statistics of Pakistan Exports (one volume)**
 07. **Labour Force Survey**
 08. **Brochure of National Accounts**
 09. **Pakistan Demographic Survey**
 10. **Census of Manufacturing Industries**
 11. **Survey of Small Household Manufacturing Industries**
 12. **Rent Survey of Dwellings**
 13. **Socio Economic Indicators at District Level
(Punjab, Sindh, Khyber Pakhtoon Khwa & Balochistan)**
 14. **Census of Private Educational Institutions in Pakistan**
 15. **Census of Software Industry and related services of Pakistan**
 16. **Supply & Use Table of Pakistan**
 17. **Mechanized Road Transport Survey**
 18. **Survey of Private Recreational, Cultural & Entertainment Services**
 19. **Survey of Private Laundry, Dry Cleaning & Dyeing Services**
 20. **Survey of Private Medical, Dental & Other Health Services**
 21. **Survey of Private Educational Services**
 22. **Pakistan, 2000 – An Official Hand Book on Statistics**
 23. **50 Years of Pakistan in Statistics (Four Volumes)**
 24. **Pakistan Social & Living Standard Measurement Survey National/Provincial**
 25. **Household Integrated Economic Survey (HIES) National/Provincial**
-

**SALE CENTERS WHERE PAKISTAN BUREAU OF STATISTICS
PUBLICATIONS ARE AVAILABLE**

ISLAMABAD

6 – Mauve Area, G-8/4.
Taleemi Chowk
Phone # 051 - 926 11 25
051 - 226 13 72

RAWALPINDI

NBF Book Shop
178-B, Sarwar Road,
Rawalpindi Cantt.
Phone # 051 – 927 25 30

WAH CANTT

NBF Book Shop
Central Library Premises
Phone # 051- 931 40 04

LAHORE

NBF Book Shop
56/57 Shadman Colony,
Shadman Market,
Phone # 042 – 755 01 61 &
753 03 29
Fax # 042 – 758 77 35

FAISALABAD

NBF Book Shop
Shop No.10,
Hashmi Hall Shopping Centre,
University of Agriculture,
Phone # 041 – 264 81 79

MULTAN

NBF Book Shop
Plot # 4-5-6, M.D.A. Road,
Near Multan Art Council
Phone # 061 – 920 12 81

BAHAWALPUR

NBF Book Shop
Quaid-e-Azam Medical College,
Near Library.
Cell # 0301 – 724 76 13

PESHAWAR

NBF Book Shop
Phase-V, Sector B-2,
Plot No.36-37,
Hayatabad.
Phone # 091 – 589 27 44
921 72 73
Fax # 091 921 72 73

NBF Book Shop

48/D, F-6, Jamrud Road,
University Town,
Phone # 091 – 921 69 03
Fax # 091 – 921 69 04

BANNU

Old Municipal Library Premises,
Near to Qazi Muhib Stadium,
Cell # 0346 – 915 50 18

KOHAT

3rd Block, 1st Floor,
Distt. Govt. Complex

D.I. KHAN

NBF Book Shop
C/o. Executive Distt. Officer,
Literacy, Sports and Education,
Phone # 0961 – 928 01 29

ABBOTABAD

Public Library
1st Floor, Jalal Baba Auditorium,
Phone # 0992 – 931 02 91

KARACHI

National Book Foundation
(Regional Office)
Liaquat Memorial Library Premises,
Ground Floor, Stadium Road,
Phone # 021– 923 18 06 & 923 10 88
Fax # 923 10 89

HYDERABAD

NBF Book Shop
GOR Colony,
C-22, Latifabad No.1,
Phone # 022 – 931 08 92

JAMSHORO

Shop No.14, Liaquat University of
Medical & Health Science

NAWABSHAH

M.H. Khawaja DC High School,
Opp. NMC Hospital Road
Cell # 0301 – 389 58 46

SUKKUR

Public Library
Old Sukkur,
Phone # 071 – 562 51 03

LARKANA

NBF Book Shop
Chandka Medical College
Main Gate
Phone # 0741-941 02 29

JACOBABAD

Red Crescent Building,
Near T.B. Hospital
Phone # 0722 – 65 08 17

QUETTA

NBF Book Shop
3-7/5, Faiz Muhammad Road,
Phone # 081 - 920 15 70
Fax # 081 - 920 18 69

**PUBLISHED ON BEHALF OF NATIONAL BOOK FOUNDATION
PRINTED AT REPRODUCTION & PRINTING UNIT, PBS, KARACHI**